

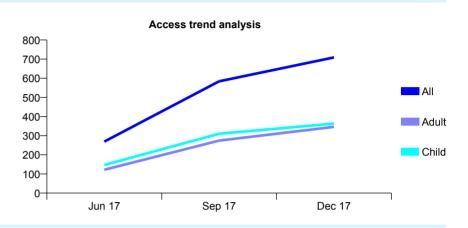
Q64 - Vital Signs At a Glance Contract Report for 100268/0000 - December 2017

Name or company name	Xeon Smiles UK Ltd
Contract type name	GDS Contract
Purpose of contract	General
Contract start date	01/04/2017
Contract end date	

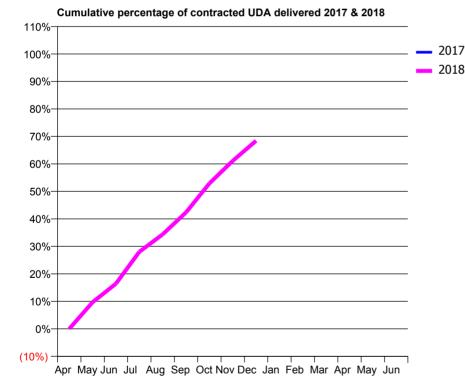
17/18 Contracted general activity (UDA)	2,000
Carry forward general activity (UDA)	0
17/18 Contracted orthodontic activity (UOA)	0
Carry forward orthodontic activity (UOA)	0
Baseline contract value	£43,539.20

ACCESS*

Patients seen in 24 months	Total	Change since previous quarter
Quarter ending December 2016	0	
Quarter ending March 2017	0	
Quarter ending June 2017	269	1
Quarter ending September 2017	584	1
Quarter ending December 2017	709	1
Variance since December 2016	N/A	



ACTIVITY



Adjusted Scheduled Activity (UDA)			
Month	2017	2018	
April	0	0	
May	0	194	
June	0	329	
July	0	560	
August	0	688	
September	0	847	
October	0	1,058	
November	0	1,222	
December	0	1,369	
January	0		
February	0		
March	0		
April	0		
May	0		
June	0		

44.						
	Quantity	Base Number	Contract	AT	Region	England
% of FP17s for the same patient ID Re-attending within 3 months - Children	11	478	2.3%	9.2%	11.5%	12.0%
% of FP17s for the same patient ID Re-attending within 3 months - Adults	11	407	2.7%	13.4%	15.8%	15.9%
% of FP17s for the same patient ID Re-attending between 3 & 9 months - Children	85	478	17.8%	61.6%	60.5%	58.0%
% of FP17s for the same patient ID Re-attending between 3 & 9 months - Adults	57	407	14.0%	52.1%	51.8%	50.5%
% of FP17s for Band 1 Urgent Courses	34	885	3.8%	8.0%	9.5%	9.0%
% of FP17s Relating to Free Repair or Replacements	0	885	0.0%	0.8%	0.7%	0.8%
% of FP17s Relating to Continuations	0	885	0.0%	1.0%	1.0%	1.1%
% of Patients satisfied with the dentistry they have received	0	0	N/A	92.7%	92.1%	91.5%
% of Patients satisfied with the time they had to wait for an appointment	0	0	N/A	87.6%	88.3%	87.9%

^{*} This is based on patients treated on this contract for their most recent course of treatment.
Figures in italics indicate the base number of FP17s or Patient Questionnaire responses are less than 100. N/A is shown where the base number of responses is less than 10 during the period. % is calculated as Quantity/Base number*100



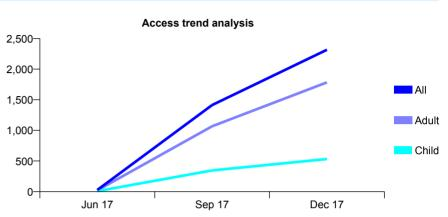
Q64 - Vital Signs At a Glance Contract Report for 100426/0000 - December 2017

Name or company name	OASIS DENTAL CARE LTD
Contract type name	PDS Contract
Purpose of contract	General
Contract start date	01/04/2017
Contract end date	31/03/2022

17/18 Contracted general activity (UDA)	22,359
Carry forward general activity (UDA)	0
17/18 Contracted orthodontic activity (UOA)	0
Carry forward orthodontic activity (UOA)	0
Baseline contract value	£530,985.00

ACCESS*

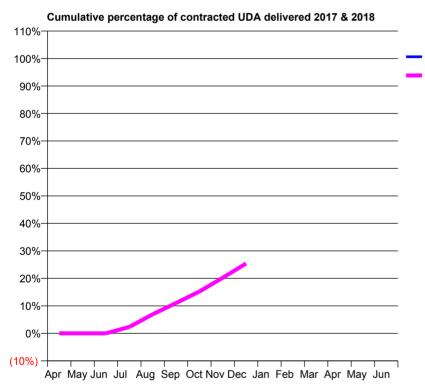




2017

2018

ACTIVITY



Adjusted Scheduled Activity (UDA)			
Month	2017	2018	
April	0	0	
May	0	0	
June	0	0	
July	0	526	
August	0	1,547	
September	0	2,466	
October	0	3,406	
November	0	4,524	
December	0	5,683	
January	0		
February	0		
March	0		
April	0		
May	0		
June	0		

	Quantity	Base Number	Contract	AT	Region	England
% of FP17s for the same patient ID Re-attending within 3 months - Children	32	594	5.4%	9.2%	11.5%	12.0%
% of FP17s for the same patient ID Re-attending within 3 months - Adults	209	2,149	9.7%	13.4%	15.8%	15.9%
% of FP17s for the same patient ID Re-attending between 3 & 9 months - Children	18	594	3.0%	61.6%	60.5%	58.0%
% of FP17s for the same patient ID Re-attending between 3 & 9 months - Adults	77	2,149	3.6%	52.1%	51.8%	50.5%
% of FP17s for Band 1 Urgent Courses	262	2,743	9.6%	8.0%	9.5%	9.0%
% of FP17s Relating to Free Repair or Replacements	1	2,743	0.0%	0.8%	0.7%	0.8%
% of FP17s Relating to Continuations	32	2,743	1.2%	1.0%	1.0%	1.1%
% of Patients satisfied with the dentistry they have received	3	4	N/A	92.7%	92.1%	91.5%
% of Patients satisfied with the time they had to wait for an appointment	4	4	N/A	87.6%	88.3%	87.9%

^{*} This is based on patients treated on this contract for their most recent course of treatment.
Figures in italics indicate the base number of FP17s or Patient Questionnaire responses are less than 100. N/A is shown where the base number of responses is less than 10 during the period. % is calculated as Quantity/Base number*100

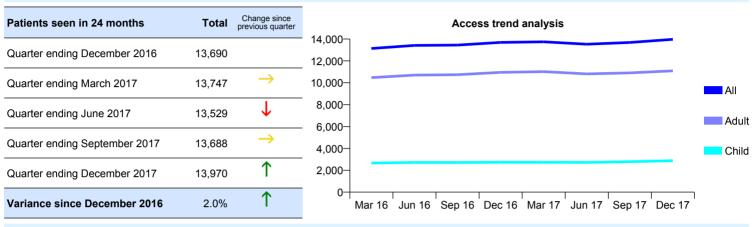


Q64 - Vital Signs At a Glance Contract Report for 101192/0008 - December 2017

Name or company name	Community Dental Centres Ltd
Contract type name	GDS Contract
Purpose of contract	General
Contract start date	01/04/2006
Contract end date	

17/18 Contracted general activity (UDA)	35,500
Carry forward general activity (UDA)	-264
17/18 Contracted orthodontic activity (UOA)	0
Carry forward orthodontic activity (UOA)	0
Baseline contract value	£849,666.77

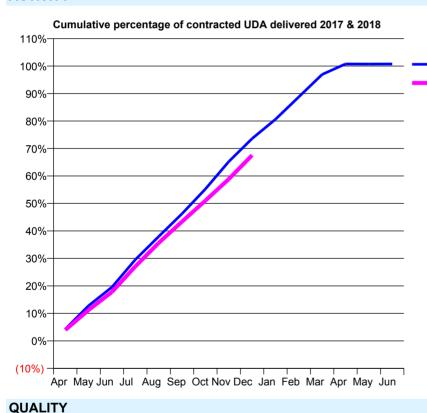
ACCESS*



2017

2018

ACTIVITY



	Adjusted Scheduled Acti	ivity (UDA)
Month	2017	2018
April	1,522	1,412
May	4,550	3,995
June	6,944	6,315
July	10,494	9,616
August	13,476	12,649
September	16,426	15,411
October	19,611	18,111
November	23,155	20,894
December	26,127	23,979
January	28,610	
February	31,504	
March	34,416	
April	35,761	
May	35,759	
June	35,764	

AT

Region

England

Quantity **Base Number** Contract % of FP17s for the same patient ID Re-attending within 3 months - Children 144 2,880 % of FP17s for the same patient ID Re-attending within 3 months - Adults 1,142 9,373 % of FP17s for the same patient ID Re-attending between 3 & 9 months - Children 1,626 2,880

5.0% 9.2% 11.5% 12.0% 12.2% 13.4% 15.8% 15.9% 56.5% 61.6% 60.5% 58.0% 9,373 % of FP17s for the same patient ID Re-attending between 3 & 9 months - Adults 4,258 45.4% 52.1% 51.8% 50.5% % of FP17s for Band 1 Urgent Courses 955 11,624 8.2% 8.0% 9.5% 9.0% % of FP17s Relating to Free Repair or Replacements 64 11,624 0.6% 0.8% 0.7% 0.8% % of FP17s Relating to Continuations 169 11.624 1.5% 1.0% 1.0% 1.1% % of Patients satisfied with the dentistry they have received 86.7% 92.7% 92.1% 91.5% 13 15 % of Patients satisfied with the time they had to wait for an appointment 80.0% 87.6% 88.3% 87.9%

^{*} This is based on patients treated on this contract for their most recent course of treatment. Figures in italics indicate the base number of FP17s or Patient Questionnaire responses are less than 100. N/A is shown where the base number of responses is less than 10 during the period. % is calculated as Quantity/Base number*100



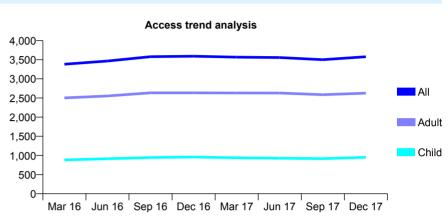
Q64 - Vital Signs At a Glance Contract Report for 101192/0010 - December 2017

Name or company name	Community Dental Centres Ltd
Contract type name	GDS Contract
Purpose of contract	General
Contract start date	01/11/2008
Contract end date	

17/18 Contracted general activity (UDA)	12,044
Carry forward general activity (UDA)	0
17/18 Contracted orthodontic activity (UOA)	0
Carry forward orthodontic activity (UOA)	0
Baseline contract value	£286,286.20

ACCESS*

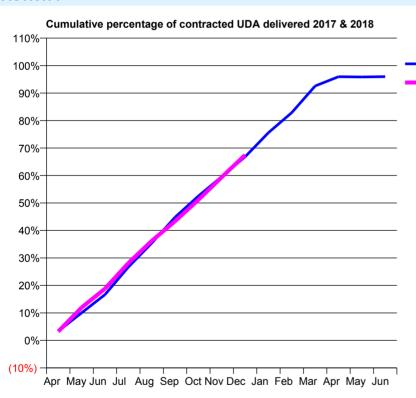




2017

2018

ACTIVITY



	Adjusted Scheduled Acti	ivity (UDA)
Month	2017	2018
April	404	393
May	1,209	1,442
June	2,007	2,268
July	3,215	3,389
August	4,260	4,359
September	5,397	5,222
October	6,328	6,160
November	7,178	7,154
December	8,044	8,126
January	9,103	
February	9,983	
March	11,149	
April	11,554	
May	11,544	
June	11,557	

COALITI						
	Quantity	Base Number	Contract	AT	Region	England
% of FP17s for the same patient ID Re-attending within 3 months - Children	71	928	7.7%	9.2%	11.5%	12.0%
% of FP17s for the same patient ID Re-attending within 3 months - Adults	329	2,385	13.8%	13.4%	15.8%	15.9%
% of FP17s for the same patient ID Re-attending between 3 & 9 months - Children	537	928	57.9%	61.6%	60.5%	58.0%
% of FP17s for the same patient ID Re-attending between 3 & 9 months - Adults	1,163	2,385	48.8%	52.1%	51.8%	50.5%
% of FP17s for Band 1 Urgent Courses	324	3,159	10.3%	8.0%	9.5%	9.0%
% of FP17s Relating to Free Repair or Replacements	6	3,159	0.2%	0.8%	0.7%	0.8%
% of FP17s Relating to Continuations	40	3,159	1.3%	1.0%	1.0%	1.1%
% of Patients satisfied with the dentistry they have received	8	8	N/A	92.7%	92.1%	91.5%
% of Patients satisfied with the time they had to wait for an appointment	7	8	N/A	87.6%	88.3%	87.9%



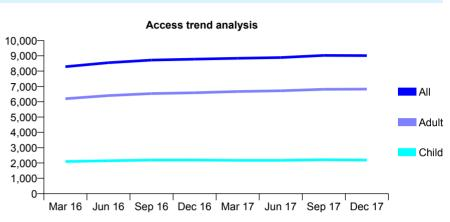
Q64 - Vital Signs At a Glance Contract Report for 101281/0022 - December 2017

Name or company name	OASIS DENTAL CARE LTD
Contract type name	PDS Contract
Purpose of contract	General
Contract start date	01/04/2006
Contract end date	17/05/2020

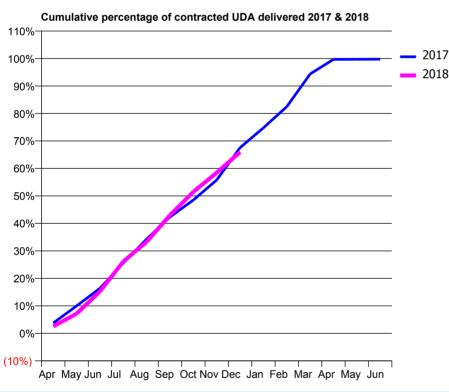
17/18 Contracted general activity (UDA)	26,000
Carry forward general activity (UDA)	67
17/18 Contracted orthodontic activity (UOA)	0
Carry forward orthodontic activity (UOA)	0
Baseline contract value	£607,598.21

ACCESS*





ACTIVITY



	Adjusted Scheduled Ac	tivity (UDA)
Month	2017	2018
April	981	659
May	2,596	1,863
June	4,268	3,973
July	6,654	6,797
August	8,922	8,651
September	11,007	11,183
October	12,616	13,383
November	14,511	15,201
December	17,568	17,144
January	19,440	
February	21,445	
March	24,536	
April	25,917	
May	25,921	
June	25,933	

QUALITY

Q0/12/11						
	Quantity	Base Number	Contract	AT	Region	England
% of FP17s for the same patient ID Re-attending within 3 months - Children	159	2,319	6.9%	9.2%	11.5%	12.0%
% of FP17s for the same patient ID Re-attending within 3 months - Adults	1,101	7,011	15.7%	13.4%	15.8%	15.9%
% of FP17s for the same patient ID Re-attending between 3 & 9 months - Children	1,315	2,319	56.7%	61.6%	60.5%	58.0%
% of FP17s for the same patient ID Re-attending between 3 & 9 months - Adults	3,625	7,011	51.7%	52.1%	51.8%	50.5%
% of FP17s for Band 1 Urgent Courses	960	8,753	11.0%	8.0%	9.5%	9.0%
% of FP17s Relating to Free Repair or Replacements	48	8,753	0.5%	0.8%	0.7%	0.8%
% of FP17s Relating to Continuations	83	8,753	0.9%	1.0%	1.0%	1.1%
% of Patients satisfied with the dentistry they have received	27	27	100.0%	92.7%	92.1%	91.5%
% of Patients satisfied with the time they had to wait for an appointment	24	27	88.9%	87.6%	88.3%	87.9%

* This is based on patients treated on this contract for their most recent course of treatment.
Figures in italics indicate the base number of FP17s or Patient Questionnaire responses are less than 100. N/A is shown where the base number of responses is less than 10 during the period. % is calculated as Quantity/Base number*100



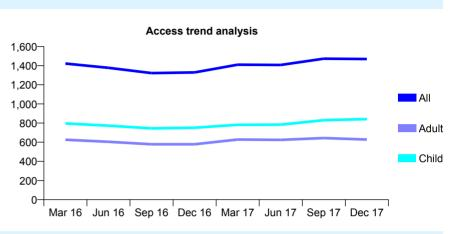
Q64 - Vital Signs At a Glance Contract Report for 101281/0110 - December 2017

Name or company name	OASIS DENTAL CARE LTD
Contract type name	PDS Contract
Purpose of contract	General
Contract start date	01/04/2006
Contract end date	30/09/2018

17/18 Contracted general activity (UDA)	3,915
Carry forward general activity (UDA)	-78
17/18 Contracted orthodontic activity (UOA)	0
Carry forward orthodontic activity (UOA)	0
Baseline contract value	£91,542.23

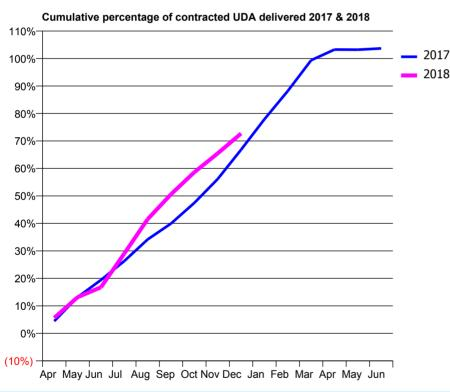
ACCESS*





2017

ACTIVITY



Adjusted Scheduled Acti	vity (UDA)
2017	2018
175	221
516	516
761	657
1,031	1,138
1,339	1,627
1,564	1,982
1,859	2,296
2,199	2,564
2,616	2,847
3,050	
3,452	_
3,890	
4,042	
4,040	
4,058	
	2017 175 516 761 1,031 1,339 1,564 1,859 2,199 2,616 3,050 3,452 3,890 4,042 4,040

Q0/12.1.						
	Quantity	Base Number	Contract	AT	Region	England
% of FP17s for the same patient ID Re-attending within 3 months - Children	82	954	8.6%	9.2%	11.5%	12.0%
% of FP17s for the same patient ID Re-attending within 3 months - Adults	121	611	19.8%	13.4%	15.8%	15.9%
% of FP17s for the same patient ID Re-attending between 3 & 9 months - Children	529	954	55.5%	61.6%	60.5%	58.0%
% of FP17s for the same patient ID Re-attending between 3 & 9 months - Adults	278	611	45.5%	52.1%	51.8%	50.5%
% of FP17s for Band 1 Urgent Courses	165	1,488	11.1%	8.0%	9.5%	9.0%
% of FP17s Relating to Free Repair or Replacements	9	1,488	0.6%	0.8%	0.7%	0.8%
% of FP17s Relating to Continuations	0	1,488	0.0%	1.0%	1.0%	1.1%
% of Patients satisfied with the dentistry they have received	0	0	N/A	92.7%	92.1%	91.5%
% of Patients satisfied with the time they had to wait for an appointment	0	0	N/A	87.6%	88.3%	87.9%

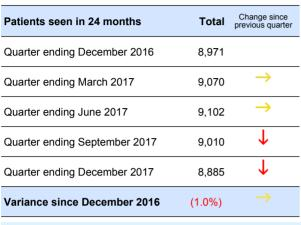


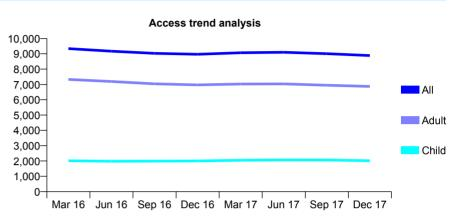
Q64 - Vital Signs At a Glance Contract Report for 101281/0188 - December 2017

Name or company name	OASIS DENTAL CARE LTD
Contract type name	GDS Contract
Purpose of contract	General
Contract start date	23/10/2008
Contract end date	

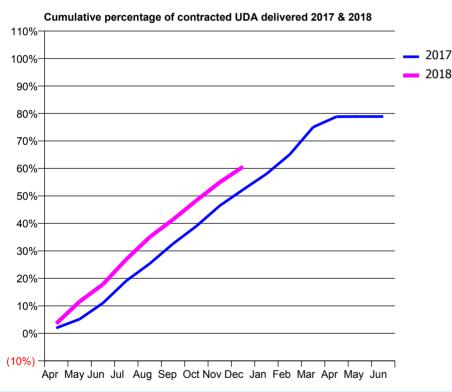
17/18 Contracted general activity (UDA)	32,000
Carry forward general activity (UDA)	0
17/18 Contracted orthodontic activity (UOA)	0
Carry forward orthodontic activity (UOA)	0
Baseline contract value	£755,296.07

ACCESS*





ACTIVITY



	Adjusted Scheduled Ac	tivity (UDA)
Month	2017	2018
April	627	1,140
May	1,656	3,711
June	3,526	5,709
July	6,126	8,620
August	8,109	11,201
September	10,436	13,251
October	12,481	15,467
November	14,860	17,584
December	16,729	19,399
January	18,560	
February	20,834	
March	24,010	
April	25,226	
May	25,244	
June	25,244	

40 71 2 111						
	Quantity	Base Number	Contract	AT	Region	England
% of FP17s for the same patient ID Re-attending within 3 months - Children	213	2,227	9.6%	9.2%	11.5%	12.0%
% of FP17s for the same patient ID Re-attending within 3 months - Adults	1,228	7,707	15.9%	13.4%	15.8%	15.9%
% of FP17s for the same patient ID Re-attending between 3 & 9 months - Children	1,397	2,227	62.7%	61.6%	60.5%	58.0%
% of FP17s for the same patient ID Re-attending between 3 & 9 months - Adults	4,656	7,707	60.4%	52.1%	51.8%	50.5%
% of FP17s for Band 1 Urgent Courses	767	9,429	8.1%	8.0%	9.5%	9.0%
% of FP17s Relating to Free Repair or Replacements	226	9,429	2.4%	0.8%	0.7%	0.8%
% of FP17s Relating to Continuations	199	9,429	2.1%	1.0%	1.0%	1.1%
% of Patients satisfied with the dentistry they have received	27	33	81.8%	92.7%	92.1%	91.5%
% of Patients satisfied with the time they had to wait for an appointment	29	33	87.9%	87.6%	88.3%	87.9%

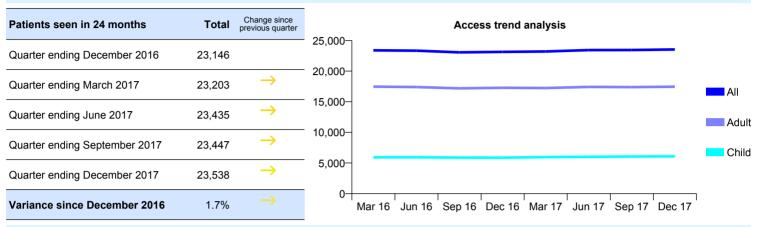


Q64 - Vital Signs At a Glance Contract Report for 101338/0028 - December 2017

Name or company name	Whitecross Dental Care Limited
Contract type name	GDS Contract
Purpose of contract	General
Contract start date	01/04/2006
Contract end date	

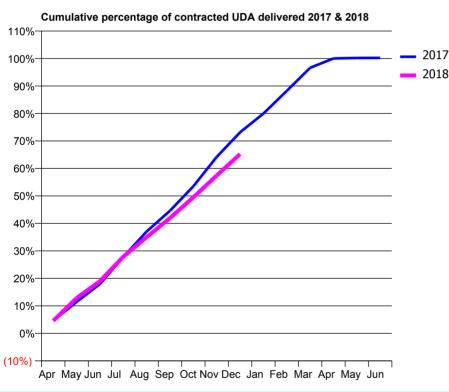
17/18 Contracted general activity (UDA)	64,500
Carry forward general activity (UDA)	-137
17/18 Contracted orthodontic activity (UOA)	0
Carry forward orthodontic activity (UOA)	0
Baseline contract value	£1,496,865.31

ACCESS*



2017

ACTIVITY



	Adjusted Scheduled Ac	tivity (UDA)
Month	2017	2018
April	2,987	2,954
May	7,386	8,289
June	11,596	12,257
July	17,926	17,989
August	23,904	22,582
September	28,780	27,053
October	34,527	31,935
November	41,415	37,055
December	47,177	42,060
January	51,587	
February	56,897	_
March	62,326	
April	64,508	
May	64,615	
June	64,637	

COALITI						
	Quantity	Base Number	Contract	AT	Region	England
% of FP17s for the same patient ID Re-attending within 3 months - Children	429	6,376	6.7%	9.2%	11.5%	12.0%
% of FP17s for the same patient ID Re-attending within 3 months - Adults	1,357	14,177	9.6%	13.4%	15.8%	15.9%
% of FP17s for the same patient ID Re-attending between 3 & 9 months - Children	3,824	6,376	60.0%	61.6%	60.5%	58.0%
% of FP17s for the same patient ID Re-attending between 3 & 9 months - Adults	6,657	14,177	47.0%	52.1%	51.8%	50.5%
% of FP17s for Band 1 Urgent Courses	831	19,666	4.2%	8.0%	9.5%	9.0%
% of FP17s Relating to Free Repair or Replacements	143	19,666	0.7%	0.8%	0.7%	0.8%
% of FP17s Relating to Continuations	338	19,666	1.7%	1.0%	1.0%	1.1%
% of Patients satisfied with the dentistry they have received	49	53	92.5%	92.7%	92.1%	91.5%
% of Patients satisfied with the time they had to wait for an appointment	47	53	88.7%	87.6%	88.3%	87.9%

^{*} This is based on patients treated on this contract for their most recent course of treatment.
Figures in italics indicate the base number of FP17s or Patient Questionnaire responses are less than 100. N/A is shown where the base number of responses is less than 10 during the period. % is calculated as Quantity/Base number*100

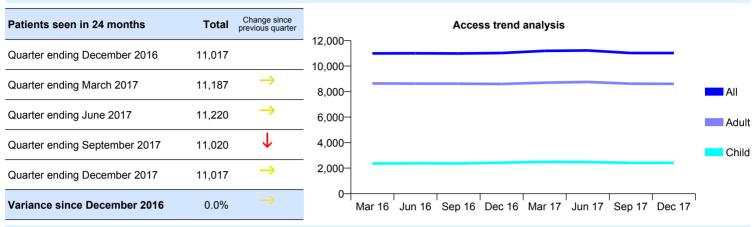


Q64 - Vital Signs At a Glance Contract Report for 101338/0031 - December 2017

Name or company name	Whitecross Dental Care Limited
Contract type name	GDS Contract
Purpose of contract	General
Contract start date	01/04/2006
Contract end date	

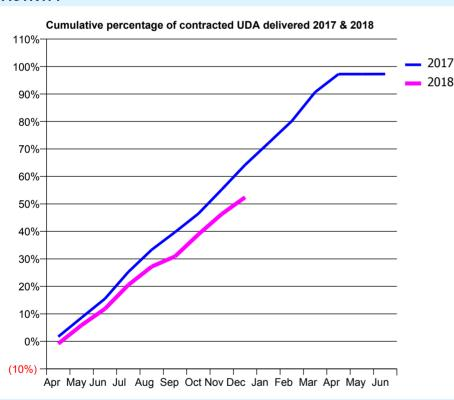
17/18 Contracted general activity (UDA)	33,300
Carry forward general activity (UDA)	920
17/18 Contracted orthodontic activity (UOA)	0
Carry forward orthodontic activity (UOA)	0
Baseline contract value	£798,873.43

ACCESS*



2017

ACTIVITY



	Adjusted Scheduled Ac	tivity (UDA)
Month	2017	2018
April	571	-286
May	2,878	1,968
June	5,164	3,949
July	8,405	6,835
August	11,102	9,052
September	13,229	10,288
October	15,470	12,959
November	18,399	15,424
December	21,376	17,458
January	24,024	
February	26,686	
March	30,196	
April	32,377	
May	32,378	
June	32,380	

40712111						
	Quantity	Base Number	Contract	AT	Region	England
% of FP17s for the same patient ID Re-attending within 3 months - Children	162	1,911	8.5%	9.2%	11.5%	12.0%
% of FP17s for the same patient ID Re-attending within 3 months - Adults	787	6,335	12.4%	13.4%	15.8%	15.9%
% of FP17s for the same patient ID Re-attending between 3 & 9 months - Children	704	1,911	36.8%	61.6%	60.5%	58.0%
% of FP17s for the same patient ID Re-attending between 3 & 9 months - Adults	2,125	6,335	33.5%	52.1%	51.8%	50.5%
% of FP17s for Band 1 Urgent Courses	556	7,652	7.3%	8.0%	9.5%	9.0%
% of FP17s Relating to Free Repair or Replacements	135	7,652	1.8%	0.8%	0.7%	0.8%
% of FP17s Relating to Continuations	144	7,652	1.9%	1.0%	1.0%	1.1%
% of Patients satisfied with the dentistry they have received	20	20	100.0%	92.7%	92.1%	91.5%
% of Patients satisfied with the time they had to wait for an appointment	20	20	100.0%	87.6%	88.3%	87.9%

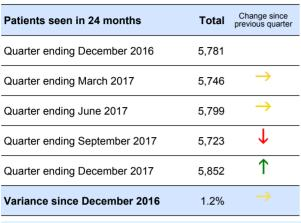


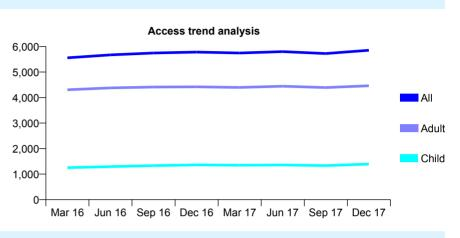
Q64 - Vital Signs At a Glance Contract Report for 101338/0109 - December 2017

Name or company name	Whitecross Dental Care Limited
Contract type name	GDS Contract
Purpose of contract	General
Contract start date	18/01/2010
Contract end date	

17/18 Contracted general activity (UDA)	13,023
Carry forward general activity (UDA)	-261
17/18 Contracted orthodontic activity (UOA)	0
Carry forward orthodontic activity (UOA)	0
Baseline contract value	£343,221.36

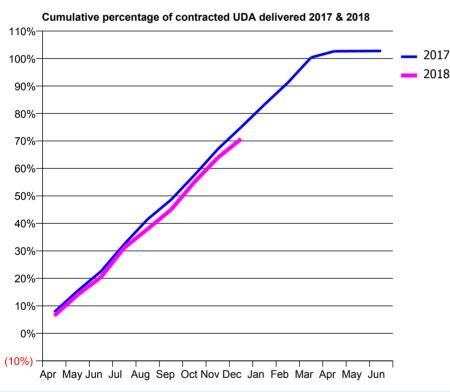
ACCESS*





2017

ACTIVITY



	Adjusted Scheduled Acti	vity (UDA)
Month	2017	2018
April	1,006	832
May	2,010	1,827
June	2,938	2,665
July	4,231	4,059
August	5,409	4,948
September	6,329	5,858
October	7,493	7,165
November	8,725	8,320
December	9,768	9,207
January	10,837	
February	11,874	_
March	13,072	
April	13,365	
May	13,374	
June	13,378	

Q0/12.1.						
	Quantity	Base Number	Contract	AT	Region	England
% of FP17s for the same patient ID Re-attending within 3 months - Children	100	1,527	6.5%	9.2%	11.5%	12.0%
% of FP17s for the same patient ID Re-attending within 3 months - Adults	504	4,125	12.2%	13.4%	15.8%	15.9%
% of FP17s for the same patient ID Re-attending between 3 & 9 months - Children	1,019	1,527	66.7%	61.6%	60.5%	58.0%
% of FP17s for the same patient ID Re-attending between 3 & 9 months - Adults	1,453	4,125	35.2%	52.1%	51.8%	50.5%
% of FP17s for Band 1 Urgent Courses	400	5,471	7.3%	8.0%	9.5%	9.0%
% of FP17s Relating to Free Repair or Replacements	33	5,471	0.6%	0.8%	0.7%	0.8%
% of FP17s Relating to Continuations	121	5,471	2.2%	1.0%	1.0%	1.1%
% of Patients satisfied with the dentistry they have received	18	20	90.0%	92.7%	92.1%	91.5%
% of Patients satisfied with the time they had to wait for an appointment	17	20	85.0%	87.6%	88.3%	87.9%

^{*} This is based on patients treated on this contract for their most recent course of treatment.
Figures in italics indicate the base number of FP17s or Patient Questionnaire responses are less than 100. N/A is shown where the base number of responses is less than 10 during the period. % is calculated as Quantity/Base number*100

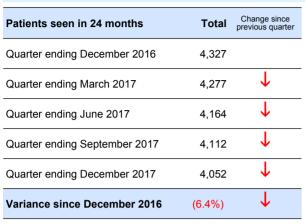


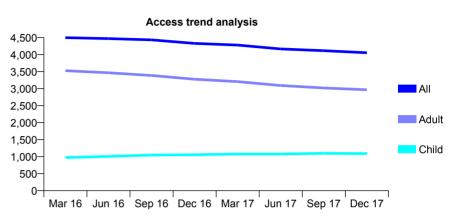
Q64 - Vital Signs At a Glance Contract Report for 101338/0110 - December 2017

Name or company name	Whitecross Dental Care Limited
Contract type name	GDS Contract
Purpose of contract	General
Contract start date	18/01/2010
Contract end date	

17/18 Contracted general activity (UDA)	11,079
Carry forward general activity (UDA)	0
17/18 Contracted orthodontic activity (UOA)	0
Carry forward orthodontic activity (UOA)	0
Baseline contract value	£291,978.81

ACCESS*

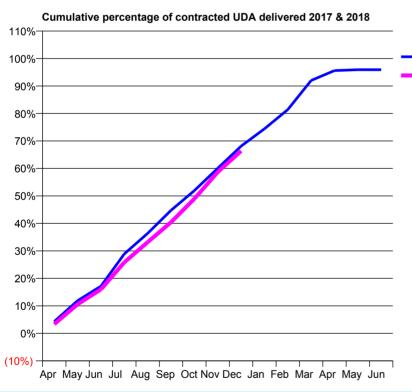




2017

2018

ACTIVITY



	Adjusted Scheduled Acti	vity (UDA)
Month	2017	2018
April	478	373
May	1,320	1,174
June	1,906	1,776
July	3,204	2,861
August	4,032	3,676
September	4,959	4,480
October	5,754	5,425
November	6,655	6,499
December	7,546	7,351
January	8,245	
February	9,019	
March	10,192	
April	10,591	
May	10,627	
June	10,627	

40712111						
	Quantity	Base Number	Contract	AT	Region	England
% of FP17s for the same patient ID Re-attending within 3 months - Children	53	1,183	4.5%	9.2%	11.5%	12.0%
% of FP17s for the same patient ID Re-attending within 3 months - Adults	231	3,026	7.6%	13.4%	15.8%	15.9%
% of FP17s for the same patient ID Re-attending between 3 & 9 months - Children	702	1,183	59.3%	61.6%	60.5%	58.0%
% of FP17s for the same patient ID Re-attending between 3 & 9 months - Adults	1,926	3,026	63.6%	52.1%	51.8%	50.5%
% of FP17s for Band 1 Urgent Courses	48	4,010	1.2%	8.0%	9.5%	9.0%
% of FP17s Relating to Free Repair or Replacements	9	4,010	0.2%	0.8%	0.7%	0.8%
% of FP17s Relating to Continuations	66	4,010	1.6%	1.0%	1.0%	1.1%
% of Patients satisfied with the dentistry they have received	29	30	96.7%	92.7%	92.1%	91.5%
% of Patients satisfied with the time they had to wait for an appointment	27	30	90.0%	87.6%	88.3%	87.9%

^{*} This is based on patients treated on this contract for their most recent course of treatment.
Figures in italics indicate the base number of FP17s or Patient Questionnaire responses are less than 100. N/A is shown where the base number of responses is less than 10 during the period. % is calculated as Quantity/Base number*100

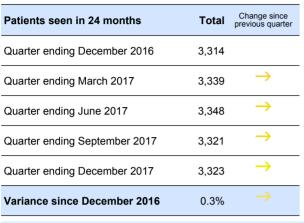


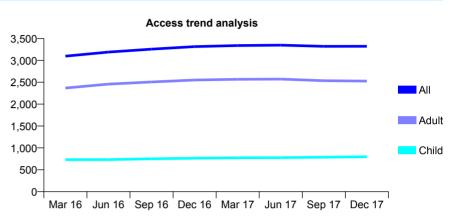
Q64 - Vital Signs At a Glance Contract Report for 101338/0112 - December 2017

Name or company name	Whitecross Dental Care Limited
Contract type name	GDS Contract
Purpose of contract	General
Contract start date	23/02/2010
Contract end date	

17/18 Contracted general activity (UDA)	8,000
Carry forward general activity (UDA)	0
17/18 Contracted orthodontic activity (UOA)	0
Carry forward orthodontic activity (UOA)	0
Baseline contract value	£210,868.94

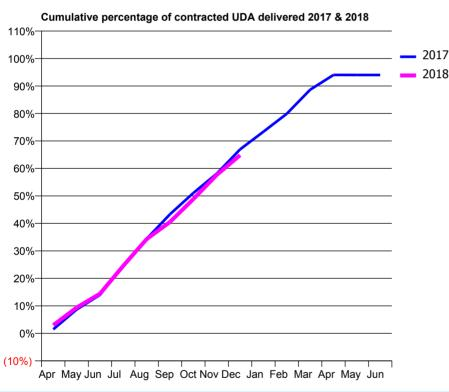
ACCESS*





2017

ACTIVITY



	Adjusted Scheduled Activ	vity (UDA)
Month	2017	2018
April	118	238
May	695	750
June	1,119	1,155
July	1,971	1,968
August	2,754	2,744
September	3,469	3,244
October	4,086	3,908
November	4,648	4,612
December	5,355	5,187
January	5,869	
February	6,392	_
March	7,091	
April	7,522	
May	7,521	
June	7,521	

40712111						
	Quantity	Base Number	Contract	AT	Region	England
% of FP17s for the same patient ID Re-attending within 3 months - Children	36	795	4.5%	9.2%	11.5%	12.0%
% of FP17s for the same patient ID Re-attending within 3 months - Adults	293	2,460	11.9%	13.4%	15.8%	15.9%
% of FP17s for the same patient ID Re-attending between 3 & 9 months - Children	432	795	54.3%	61.6%	60.5%	58.0%
% of FP17s for the same patient ID Re-attending between 3 & 9 months - Adults	1,312	2,460	53.3%	52.1%	51.8%	50.5%
% of FP17s for Band 1 Urgent Courses	279	3,082	9.1%	8.0%	9.5%	9.0%
% of FP17s Relating to Free Repair or Replacements	5	3,082	0.2%	0.8%	0.7%	0.8%
% of FP17s Relating to Continuations	44	3,082	1.4%	1.0%	1.0%	1.1%
% of Patients satisfied with the dentistry they have received	5	5	N/A	92.7%	92.1%	91.5%
% of Patients satisfied with the time they had to wait for an appointment	5	5	N/A	87.6%	88.3%	87.9%



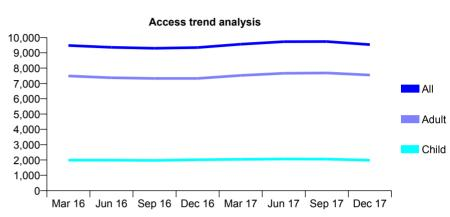
Q64 - Vital Signs At a Glance Contract Report for 101362/0040 - December 2017

Name or company name	Rodericks Dental Limited
Contract type name	PDS Plus Contract
Purpose of contract	General
Contract start date	12/09/2011
Contract end date	11/09/2021

17/18 Contracted general activity (UDA)	24,000
Carry forward general activity (UDA)	-243
17/18 Contracted orthodontic activity (UOA)	0
Carry forward orthodontic activity (UOA)	0
Baseline contract value	£320,779.52

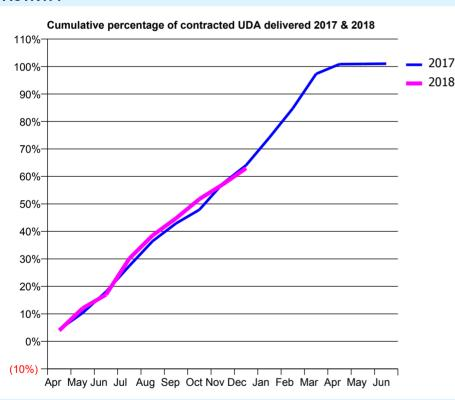
ACCESS*





2017

ACTIVITY



	Adjusted Scheduled Ac	tivity (UDA)
Month	2017	2018
April	1,028	955
May	2,484	2,893
June	4,325	4,072
July	6,590	7,233
August	8,757	9,259
September	10,301	10,740
October	11,492	12,428
November	13,776	13,698
December	15,380	15,114
January	17,801	
February	20,338	_
March	23,359	
April	24,200	
May	24,217	
June	24,243	

40/12/1						
	Quantity	Base Number	Contract	AT	Region	England
% of FP17s for the same patient ID Re-attending within 3 months - Children	69	1,586	4.4%	9.2%	11.5%	12.0%
% of FP17s for the same patient ID Re-attending within 3 months - Adults	686	5,718	12.0%	13.4%	15.8%	15.9%
% of FP17s for the same patient ID Re-attending between 3 & 9 months - Children	690	1,586	43.5%	61.6%	60.5%	58.0%
% of FP17s for the same patient ID Re-attending between 3 & 9 months - Adults	1,576	5,718	27.6%	52.1%	51.8%	50.5%
% of FP17s for Band 1 Urgent Courses	911	6,979	13.1%	8.0%	9.5%	9.0%
% of FP17s Relating to Free Repair or Replacements	107	6,979	1.5%	0.8%	0.7%	0.8%
% of FP17s Relating to Continuations	19	6,979	0.3%	1.0%	1.0%	1.1%
% of Patients satisfied with the dentistry they have received	7	9	N/A	92.7%	92.1%	91.5%
% of Patients satisfied with the time they had to wait for an appointment	8	9	N/A	87.6%	88.3%	87.9%



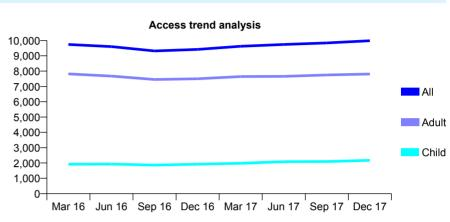
Q64 - Vital Signs At a Glance Contract Report for 101362/0042 - December 2017

Name or company name	Rodericks Dental Limited
Contract type name	PDS Plus Contract
Purpose of contract	General
Contract start date	03/01/2012
Contract end date	02/01/2022

17/18 Contracted general activity (UDA)	24,000
Carry forward general activity (UDA)	943
17/18 Contracted orthodontic activity (UOA)	0
Carry forward orthodontic activity (UOA)	0
Baseline contract value	£320,779.52

ACCESS*

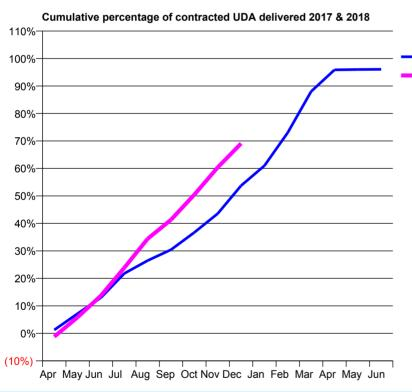




2017

2018

ACTIVITY



	Adjusted Scheduled A	Activity (UDA)
Month	2017	2018
April	298	-292
May	1,728	1,407
June	3,116	3,301
July	5,233	5,725
August	6,355	8,262
September	7,305	9,920
October	8,814	12,117
November	10,459	14,493
December	12,899	16,579
January	14,639	
February	17,534	
March	21,124	
April	23,009	
May	23,036	
June	23,057	

40712111						
	Quantity	Base Number	Contract	AT	Region	England
% of FP17s for the same patient ID Re-attending within 3 months - Children	174	2,238	7.8%	9.2%	11.5%	12.0%
% of FP17s for the same patient ID Re-attending within 3 months - Adults	1,043	6,484	16.1%	13.4%	15.8%	15.9%
% of FP17s for the same patient ID Re-attending between 3 & 9 months - Children	1,097	2,238	49.0%	61.6%	60.5%	58.0%
% of FP17s for the same patient ID Re-attending between 3 & 9 months - Adults	1,774	6,484	27.4%	52.1%	51.8%	50.5%
% of FP17s for Band 1 Urgent Courses	1,382	7,680	18.0%	8.0%	9.5%	9.0%
% of FP17s Relating to Free Repair or Replacements	75	7,680	1.0%	0.8%	0.7%	0.8%
% of FP17s Relating to Continuations	59	7,680	0.8%	1.0%	1.0%	1.1%
% of Patients satisfied with the dentistry they have received	12	13	92.3%	92.7%	92.1%	91.5%
% of Patients satisfied with the time they had to wait for an appointment	10	13	76.9%	87.6%	88.3%	87.9%

^{*} This is based on patients treated on this contract for their most recent course of treatment.
Figures in italics indicate the base number of FP17s or Patient Questionnaire responses are less than 100. N/A is shown where the base number of responses is less than 10 during the period. % is calculated as Quantity/Base number*100

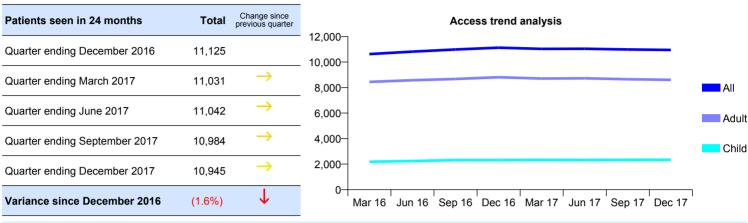


Q64 - Vital Signs At a Glance Contract Report for 101370/0075 - December 2017

Name or company name	Petrie Tucker and Partners Ltd
Contract type name	GDS Contract
Purpose of contract	General
Contract start date	01/04/2007
Contract end date	

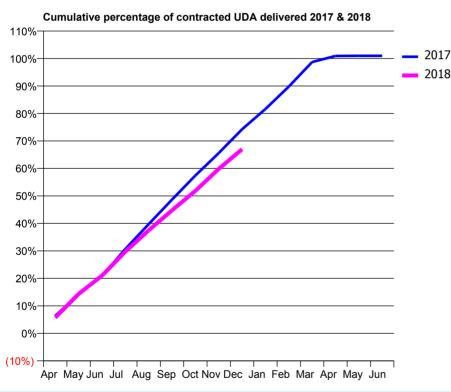
17/18 Contracted general activity (UDA)	32,500
Carry forward general activity (UDA)	-309
17/18 Contracted orthodontic activity (UOA)	0
Carry forward orthodontic activity (UOA)	0
Baseline contract value	£692.776.19

ACCESS*



2017

ACTIVITY



Adjusted Scheduled A	ctivity (UDA)
2017	2018
2,075	1,855
4,591	4,663
6,759	6,822
9,973	9,660
12,915	12,178
15,813	14,544
18,662	16,851
21,318	19,444
24,130	21,772
26,524	
29,178	
32,080	
32,793	
32,809	
32,809	
	2017 2,075 4,591 6,759 9,973 12,915 15,813 18,662 21,318 24,130 26,524 29,178 32,080 32,793 32,809

COALITI						
	Quantity	Base Number	Contract	AT	Region	England
% of FP17s for the same patient ID Re-attending within 3 months - Children	105	2,252	4.7%	9.2%	11.5%	12.0%
% of FP17s for the same patient ID Re-attending within 3 months - Adults	766	7,454	10.3%	13.4%	15.8%	15.9%
% of FP17s for the same patient ID Re-attending between 3 & 9 months - Children	1,309	2,252	58.1%	61.6%	60.5%	58.0%
% of FP17s for the same patient ID Re-attending between 3 & 9 months - Adults	3,382	7,454	45.4%	52.1%	51.8%	50.5%
% of FP17s for Band 1 Urgent Courses	274	9,355	2.9%	8.0%	9.5%	9.0%
% of FP17s Relating to Free Repair or Replacements	40	9,355	0.4%	0.8%	0.7%	0.8%
% of FP17s Relating to Continuations	196	9,355	2.1%	1.0%	1.0%	1.1%
% of Patients satisfied with the dentistry they have received	30	34	88.2%	92.7%	92.1%	91.5%
% of Patients satisfied with the time they had to wait for an appointment	26	34	76.5%	87.6%	88.3%	87.9%

^{*} This is based on patients treated on this contract for their most recent course of treatment.
Figures in italics indicate the base number of FP17s or Patient Questionnaire responses are less than 100. N/A is shown where the base number of responses is less than 10 during the period. % is calculated as Quantity/Base number*100



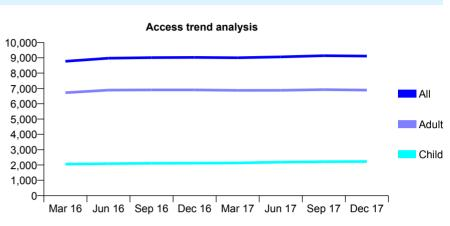
Q64 - Vital Signs At a Glance Contract Report for 101435/0034 - December 2017

Name or company name	IDH Limited
Contract type name	GDS Contract
Purpose of contract	General
Contract start date	01/04/2006
Contract end date	

17/18 Contracted general activity (UDA)	27,180
Carry forward general activity (UDA)	0
17/18 Contracted orthodontic activity (UOA)	0
Carry forward orthodontic activity (UOA)	0
Baseline contract value	£627,533.14

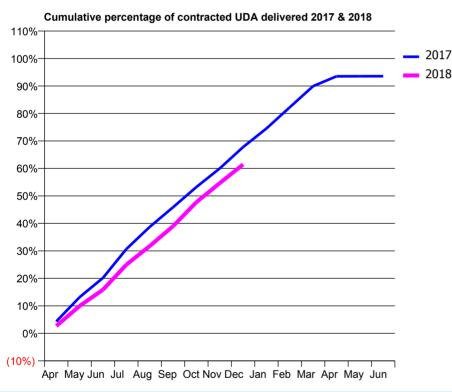
ACCESS*





2017

ACTIVITY



	Adjusted Scheduled Ac	tivity (UDA)
Month	2017	2018
April	1,178	726
May	3,577	2,708
June	5,484	4,318
July	8,335	6,791
August	10,526	8,628
September	12,470	10,593
October	14,466	12,968
November	16,310	14,857
December	18,416	16,704
January	20,256	
February	22,357	_
March	24,447	
April	25,415	
May	25,424	
June	25,427	

Q0/12.1.						
	Quantity	Base Number	Contract	AT	Region	England
% of FP17s for the same patient ID Re-attending within 3 months - Children	87	1,998	4.4%	9.2%	11.5%	12.0%
% of FP17s for the same patient ID Re-attending within 3 months - Adults	517	5,685	9.1%	13.4%	15.8%	15.9%
% of FP17s for the same patient ID Re-attending between 3 & 9 months - Children	927	1,998	46.4%	61.6%	60.5%	58.0%
% of FP17s for the same patient ID Re-attending between 3 & 9 months - Adults	2,573	5,685	45.3%	52.1%	51.8%	50.5%
% of FP17s for Band 1 Urgent Courses	299	7,324	4.1%	8.0%	9.5%	9.0%
% of FP17s Relating to Free Repair or Replacements	22	7,324	0.3%	0.8%	0.7%	0.8%
% of FP17s Relating to Continuations	114	7,324	1.6%	1.0%	1.0%	1.1%
% of Patients satisfied with the dentistry they have received	14	15	93.3%	92.7%	92.1%	91.5%
% of Patients satisfied with the time they had to wait for an appointment	12	15	80.0%	87.6%	88.3%	87.9%

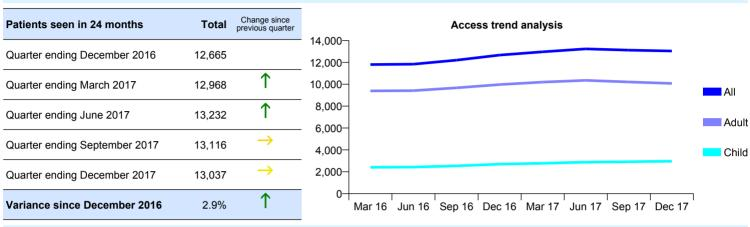


Q64 - Vital Signs At a Glance Contract Report for 101435/0068 - December 2017

Name or company name	IDH Limited
Contract type name	GDS Contract
Purpose of contract	General
Contract start date	20/08/2007
Contract end date	

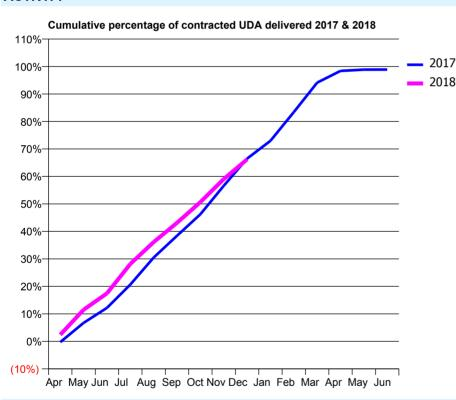
17/18 Contracted general activity (UDA)	32,000
Carry forward general activity (UDA)	360
17/18 Contracted orthodontic activity (UOA)	0
Carry forward orthodontic activity (UOA)	0
Baseline contract value	£641,669.42

ACCESS*



2017

ACTIVITY



	Adjusted Scheduled	Activity (UDA)
Month	2017	2018
April	-97	769
May	2,155	3,681
June	3,905	5,585
July	6,610	9,014
August	9,756	11,562
September	12,300	13,805
October	14,801	16,213
November	18,115	18,895
December	21,274	21,184
January	23,350	
February	26,682	
March	30,122	
April	31,487	
May	31,634	
June	31,640	

40712111						
	Quantity	Base Number	Contract	AT	Region	England
% of FP17s for the same patient ID Re-attending within 3 months - Children	151	2,494	6.1%	9.2%	11.5%	12.0%
% of FP17s for the same patient ID Re-attending within 3 months - Adults	893	7,893	11.3%	13.4%	15.8%	15.9%
% of FP17s for the same patient ID Re-attending between 3 & 9 months - Children	1,101	2,494	44.1%	61.6%	60.5%	58.0%
% of FP17s for the same patient ID Re-attending between 3 & 9 months - Adults	3,319	7,893	42.0%	52.1%	51.8%	50.5%
% of FP17s for Band 1 Urgent Courses	818	9,833	8.3%	8.0%	9.5%	9.0%
% of FP17s Relating to Free Repair or Replacements	59	9,833	0.6%	0.8%	0.7%	0.8%
% of FP17s Relating to Continuations	122	9,833	1.2%	1.0%	1.0%	1.1%
% of Patients satisfied with the dentistry they have received	29	30	96.7%	92.7%	92.1%	91.5%
% of Patients satisfied with the time they had to wait for an appointment	25	30	83.3%	87.6%	88.3%	87.9%

^{*} This is based on patients treated on this contract for their most recent course of treatment.
Figures in italics indicate the base number of FP17s or Patient Questionnaire responses are less than 100. N/A is shown where the base number of responses is less than 10 during the period. % is calculated as Quantity/Base number*100

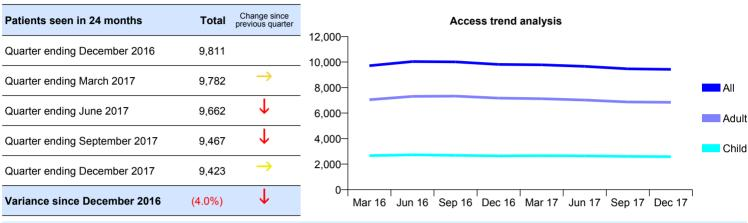


Q64 - Vital Signs At a Glance Contract Report for 101435/0145 - December 2017

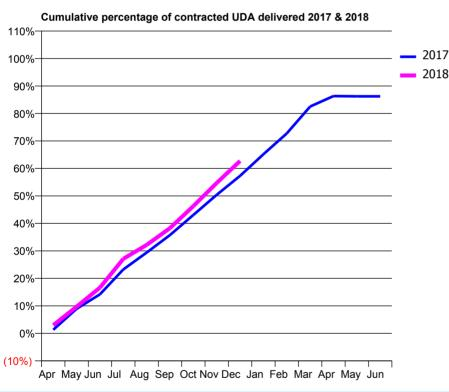
Name or company name	IDH Limited
Contract type name	GDS Contract
Purpose of contract	General
Contract start date	01/08/2014
Contract end date	

17/18 Contracted general activity (UDA)	27,780
Carry forward general activity (UDA)	0
17/18 Contracted orthodontic activity (UOA)	0
Carry forward orthodontic activity (UOA)	0
Baseline contract value	£773,153.53

ACCESS*



ACTIVITY



	Adjusted Scheduled Ad	tivity (UDA)
Month	2017	2018
April	368	825
May	2,484	2,702
June	3,944	4,625
July	6,461	7,537
August	8,165	8,943
September	9,943	10,641
October	11,969	12,869
November	14,006	15,205
December	15,921	17,424
January	18,104	
February	20,208	_
March	22,922	
April	23,979	
May	23,958	
June	23,953	

40712111						
	Quantity	Base Number	Contract	AT	Region	England
% of FP17s for the same patient ID Re-attending within 3 months - Children	151	2,613	5.8%	9.2%	11.5%	12.0%
% of FP17s for the same patient ID Re-attending within 3 months - Adults	675	6,244	10.8%	13.4%	15.8%	15.9%
% of FP17s for the same patient ID Re-attending between 3 & 9 months - Children	1,527	2,613	58.4%	61.6%	60.5%	58.0%
% of FP17s for the same patient ID Re-attending between 3 & 9 months - Adults	3,351	6,244	53.7%	52.1%	51.8%	50.5%
% of FP17s for Band 1 Urgent Courses	477	8,400	5.7%	8.0%	9.5%	9.0%
% of FP17s Relating to Free Repair or Replacements	76	8,400	0.9%	0.8%	0.7%	0.8%
% of FP17s Relating to Continuations	138	8,400	1.6%	1.0%	1.0%	1.1%
% of Patients satisfied with the dentistry they have received	14	17	82.4%	92.7%	92.1%	91.5%
% of Patients satisfied with the time they had to wait for an appointment	15	17	88.2%	87.6%	88.3%	87.9%

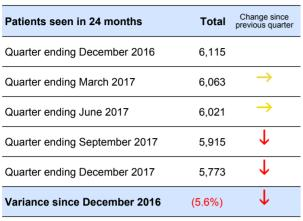


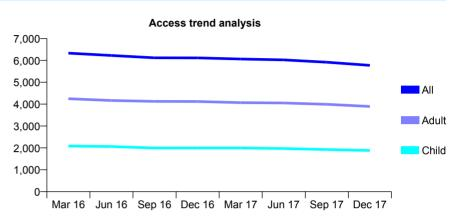
Q64 - Vital Signs At a Glance Contract Report for 101958/0001 - December 2017

Name or company name	Priory Road Dental Practice
Contract type name	GDS Contract
Purpose of contract	General
Contract start date	01/08/2010
Contract end date	

17/18 Contracted general activity (UDA)	22,667
Carry forward general activity (UDA)	0
17/18 Contracted orthodontic activity (UOA)	0
Carry forward orthodontic activity (UOA)	0
Baseline contract value	£627,869.37

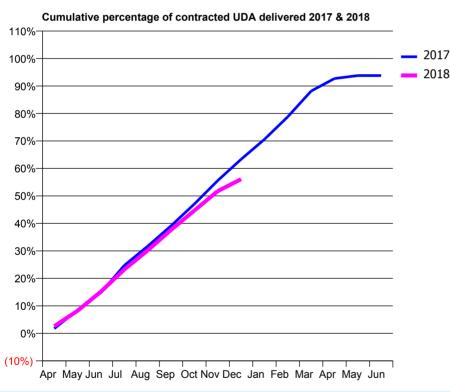
ACCESS*





2017

ACTIVITY



	Adjusted Scheduled Ac	tivity (UDA)
Month	2017	2018
April	392	590
May	1,919	1,870
June	3,371	3,448
July	5,610	5,266
August	7,185	6,841
September	8,870	8,528
October	10,667	10,132
November	12,598	11,732
December	14,355	12,717
January	15,997	
February	17,862	
March	19,981	
April	21,017	
May	21,259	
June	21,259	

40 7 (201)						
	Quantity	Base Number	Contract	AT	Region	England
% of FP17s for the same patient ID Re-attending within 3 months - Children	133	2,148	6.2%	9.2%	11.5%	12.0%
% of FP17s for the same patient ID Re-attending within 3 months - Adults	482	4,397	11.0%	13.4%	15.8%	15.9%
% of FP17s for the same patient ID Re-attending between 3 & 9 months - Children	1,676	2,148	78.0%	61.6%	60.5%	58.0%
% of FP17s for the same patient ID Re-attending between 3 & 9 months - Adults	3,002	4,397	68.3%	52.1%	51.8%	50.5%
% of FP17s for Band 1 Urgent Courses	245	6,132	4.0%	8.0%	9.5%	9.0%
% of FP17s Relating to Free Repair or Replacements	24	6,132	0.4%	0.8%	0.7%	0.8%
% of FP17s Relating to Continuations	45	6,132	0.7%	1.0%	1.0%	1.1%
% of Patients satisfied with the dentistry they have received	13	17	76.5%	92.7%	92.1%	91.5%
% of Patients satisfied with the time they had to wait for an appointment	14	17	82.4%	87.6%	88.3%	87.9%

^{*} This is based on patients treated on this contract for their most recent course of treatment.

Figures in italics indicate the base number of FP17s or Patient Questionnaire responses are less than 100. N/A is shown where the base number of responses is less than 10 during the period. % is calculated as Quantity/Base number*100



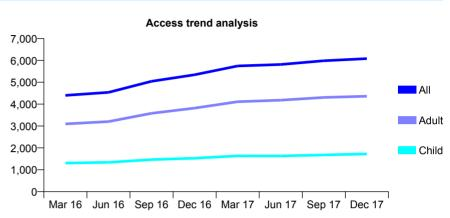
Q64 - Vital Signs At a Glance Contract Report for 105783/0001 - December 2017

Name or company name	Fisherton House Partnership
Contract type name	GDS Contract
Purpose of contract	General
Contract start date	01/04/2015
Contract end date	

17/18 Contracted general activity (UDA)	15,102
Carry forward general activity (UDA)	426
17/18 Contracted orthodontic activity (UOA)	0
Carry forward orthodontic activity (UOA)	0
Baseline contract value	£382,242.22

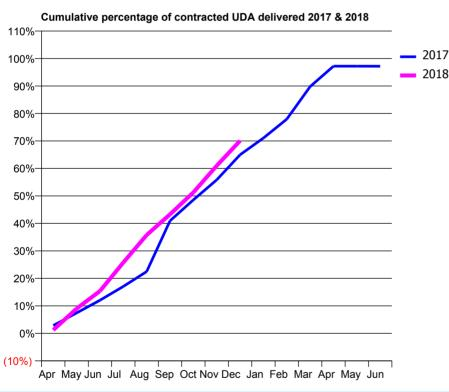
ACCESS*





2017

ACTIVITY



	Adjusted Scheduled Act	ivity (UDA)
Month	2017	2018
April	430	182
May	1,122	1,363
June	1,818	2,325
July	2,579	3,895
August	3,395	5,404
September	6,185	6,540
October	7,334	7,745
November	8,436	9,211
December	9,812	10,582
January	10,734	
February	11,769	
March	13,559	
April	14,680	
May	14,679	
June	14,676	

Q0/12.1.						
	Quantity	Base Number	Contract	AT	Region	England
% of FP17s for the same patient ID Re-attending within 3 months - Children	157	2,073	7.6%	9.2%	11.5%	12.0%
% of FP17s for the same patient ID Re-attending within 3 months - Adults	480	4,628	10.4%	13.4%	15.8%	15.9%
% of FP17s for the same patient ID Re-attending between 3 & 9 months - Children	1,202	2,073	58.0%	61.6%	60.5%	58.0%
% of FP17s for the same patient ID Re-attending between 3 & 9 months - Adults	2,666	4,628	57.6%	52.1%	51.8%	50.5%
% of FP17s for Band 1 Urgent Courses	229	6,111	3.7%	8.0%	9.5%	9.0%
% of FP17s Relating to Free Repair or Replacements	58	6,111	0.9%	0.8%	0.7%	0.8%
% of FP17s Relating to Continuations	22	6,111	0.4%	1.0%	1.0%	1.1%
% of Patients satisfied with the dentistry they have received	21	25	84.0%	92.7%	92.1%	91.5%
% of Patients satisfied with the time they had to wait for an appointment	20	25	80.0%	87.6%	88.3%	87.9%

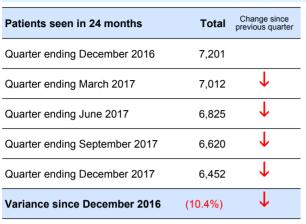


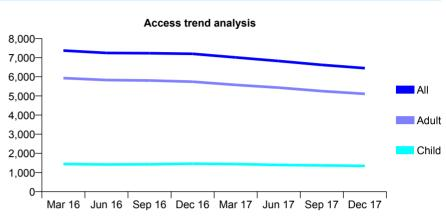
Q64 - Vital Signs At a Glance Contract Report for 107115/0001 - December 2017

Name or company name	IDH 324 & 325 Ltd
Contract type name	GDS Contract
Purpose of contract	General
Contract start date	01/10/2008
Contract end date	

17/18 Contracted general activity (UDA)	22,226
Carry forward general activity (UDA)	0
17/18 Contracted orthodontic activity (UOA)	0
Carry forward orthodontic activity (UOA)	0
Baseline contract value	£630,659.35

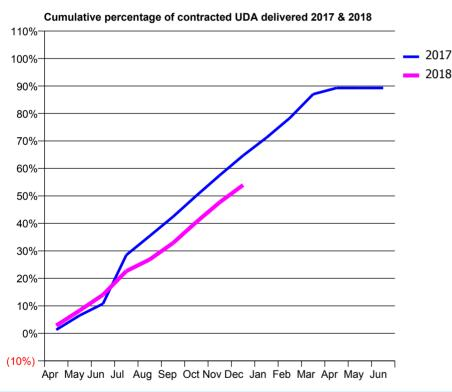
ACCESS*





2017

ACTIVITY



	Adjusted Scheduled Act	tivity (UDA)
Month	2017	2018
April	290	635
May	1,448	1,845
June	2,392	3,121
July	6,333	5,034
August	7,870	5,976
September	9,429	7,308
October	11,134	9,003
November	12,786	10,601
December	14,374	11,991
January	15,824	
February	17,415	_
March	19,338	
April	19,840	
May	19,839	
June	19,843	

40/12/1						
	Quantity	Base Number	Contract	AT	Region	England
% of FP17s for the same patient ID Re-attending within 3 months - Children	65	1,441	4.5%	9.2%	11.5%	12.0%
% of FP17s for the same patient ID Re-attending within 3 months - Adults	676	5,460	12.4%	13.4%	15.8%	15.9%
% of FP17s for the same patient ID Re-attending between 3 & 9 months - Children	932	1,441	64.7%	61.6%	60.5%	58.0%
% of FP17s for the same patient ID Re-attending between 3 & 9 months - Adults	3,564	5,460	65.3%	52.1%	51.8%	50.5%
% of FP17s for Band 1 Urgent Courses	505	6,621	7.6%	8.0%	9.5%	9.0%
% of FP17s Relating to Free Repair or Replacements	21	6,621	0.3%	0.8%	0.7%	0.8%
% of FP17s Relating to Continuations	40	6,621	0.6%	1.0%	1.0%	1.1%
% of Patients satisfied with the dentistry they have received	15	16	93.8%	92.7%	92.1%	91.5%
% of Patients satisfied with the time they had to wait for an appointment	12	16	75.0%	87.6%	88.3%	87.9%

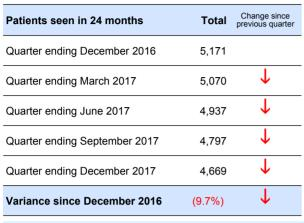


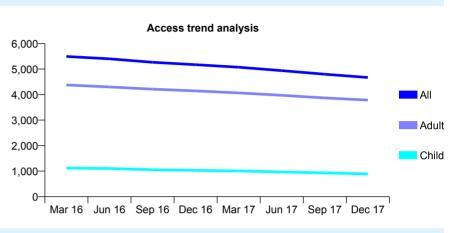
Q64 - Vital Signs At a Glance Contract Report for 107115/0002 - December 2017

Name or company name	IDH 324 & 325 Ltd
Contract type name	GDS Contract
Purpose of contract	General
Contract start date	01/10/2008
Contract end date	

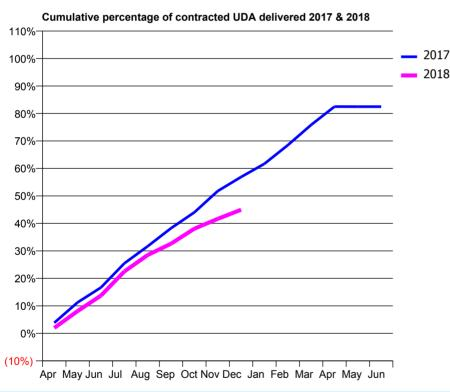
17/18 Contracted general activity (UDA)	15,000
Carry forward general activity (UDA)	0
17/18 Contracted orthodontic activity (UOA)	0
Carry forward orthodontic activity (UOA)	0
Baseline contract value	£389,750.60

ACCESS*





ACTIVITY



Adjusted Scheduled Activity (UDA				
2017	2018			
576	295			
1,690	1,218			
2,501	2,062			
3,821	3,375			
4,751	4,274			
5,738	4,894			
6,604	5,713			
7,765	6,248			
8,533	6,748			
9,255				
10,271				
11,378				
12,373				
12,371				
12,370				
	2017 576 1,690 2,501 3,821 4,751 5,738 6,604 7,765 8,533 9,255 10,271 11,378 12,373 12,371			

40/12/1						
	Quantity	Base Number	Contract	AT	Region	England
% of FP17s for the same patient ID Re-attending within 3 months - Children	48	784	6.1%	9.2%	11.5%	12.0%
% of FP17s for the same patient ID Re-attending within 3 months - Adults	469	3,268	14.4%	13.4%	15.8%	15.9%
% of FP17s for the same patient ID Re-attending between 3 & 9 months - Children	437	784	55.7%	61.6%	60.5%	58.0%
% of FP17s for the same patient ID Re-attending between 3 & 9 months - Adults	1,675	3,268	51.3%	52.1%	51.8%	50.5%
% of FP17s for Band 1 Urgent Courses	301	3,529	8.5%	8.0%	9.5%	9.0%
% of FP17s Relating to Free Repair or Replacements	38	3,529	1.1%	0.8%	0.7%	0.8%
% of FP17s Relating to Continuations	62	3,529	1.8%	1.0%	1.0%	1.1%
% of Patients satisfied with the dentistry they have received	12	15	80.0%	92.7%	92.1%	91.5%
% of Patients satisfied with the time they had to wait for an appointment	10	15	66.7%	87.6%	88.3%	87.9%



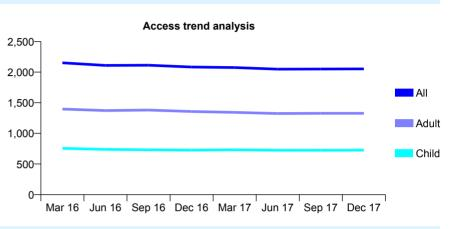
Q64 - Vital Signs At a Glance Contract Report for 108448/0001 - December 2017

Name or company name	Lyndhurst Dental Practice
Contract type name	GDS Contract
Purpose of contract	General
Contract start date	01/04/2006
Contract end date	_

17/18 Contracted general activity (UDA)	4,400
Carry forward general activity (UDA)	-10
17/18 Contracted orthodontic activity (UOA)	0
Carry forward orthodontic activity (UOA)	0
Baseline contract value	£94,234.59

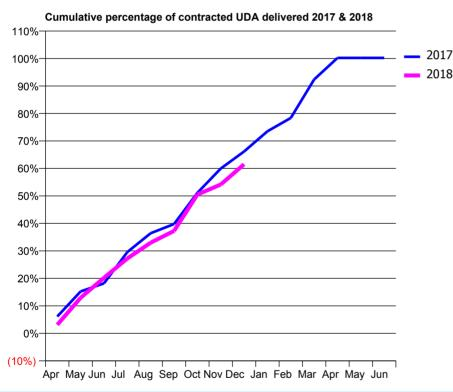
ACCESS*





2017

ACTIVITY



	Adjusted Scheduled Activ	vity (UDA)
Month	2017	2018
April	309	137
May	769	570
June	917	889
July	1,492	1,199
August	1,838	1,451
September	2,005	1,639
October	2,578	2,222
November	3,024	2,382
December	3,337	2,706
January	3,709	
February	3,953	
March	4,659	
April	5,054	
May	5,054	
June	5,054	

Q0/12/11						
	Quantity	Base Number	Contract	AT	Region	England
% of FP17s for the same patient ID Re-attending within 3 months - Children	39	811	4.8%	9.2%	11.5%	12.0%
% of FP17s for the same patient ID Re-attending within 3 months - Adults	81	1,271	6.4%	13.4%	15.8%	15.9%
% of FP17s for the same patient ID Re-attending between 3 & 9 months - Children	520	811	64.1%	61.6%	60.5%	58.0%
% of FP17s for the same patient ID Re-attending between 3 & 9 months - Adults	822	1,271	64.7%	52.1%	51.8%	50.5%
% of FP17s for Band 1 Urgent Courses	102	1,889	5.4%	8.0%	9.5%	9.0%
% of FP17s Relating to Free Repair or Replacements	0	1,889	0.0%	0.8%	0.7%	0.8%
% of FP17s Relating to Continuations	0	1,889	0.0%	1.0%	1.0%	1.1%
% of Patients satisfied with the dentistry they have received	1	1	N/A	92.7%	92.1%	91.5%
% of Patients satisfied with the time they had to wait for an appointment	1	1	N/A	87.6%	88.3%	87.9%

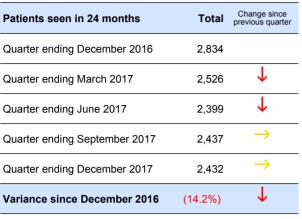


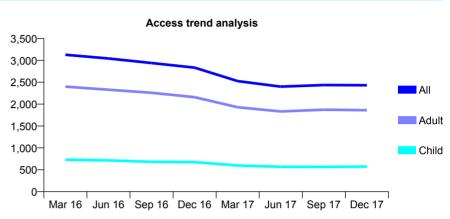
Q64 - Vital Signs At a Glance Contract Report for 108898/0001 - December 2017

Name or company name	MA Surgeries Limited
Contract type name	GDS Contract
Purpose of contract	General
Contract start date	01/04/2013
Contract end date	

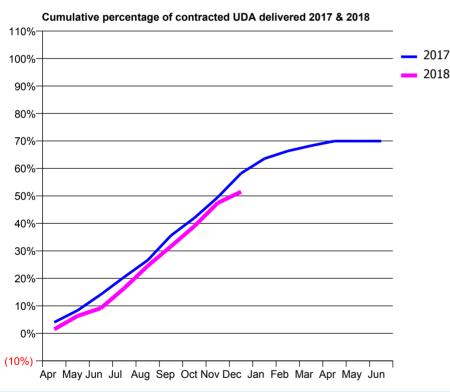
17/18 Contracted general activity (UDA)	9,900
Carry forward general activity (UDA)	0
17/18 Contracted orthodontic activity (UOA)	0
Carry forward orthodontic activity (UOA)	0
Baseline contract value	£233,781.42

ACCESS*





ACTIVITY



2017 399 827	2018 148
	148
827	
321	629
1,404	909
2,030	1,629
2,635	2,427
3,525	3,136
4,157	3,859
4,903	4,697
5,764	5,100
6,292	
6,567	
6,758	
6,925	
6,925	
6,925	
	2,030 2,635 3,525 4,157 4,903 5,764 6,292 6,567 6,758 6,925

Q0/12.1.						
	Quantity	Base Number	Contract	AT	Region	England
% of FP17s for the same patient ID Re-attending within 3 months - Children	26	602	4.3%	9.2%	11.5%	12.0%
% of FP17s for the same patient ID Re-attending within 3 months - Adults	235	1,939	12.1%	13.4%	15.8%	15.9%
% of FP17s for the same patient ID Re-attending between 3 & 9 months - Children	304	602	50.5%	61.6%	60.5%	58.0%
% of FP17s for the same patient ID Re-attending between 3 & 9 months - Adults	922	1,939	47.6%	52.1%	51.8%	50.5%
% of FP17s for Band 1 Urgent Courses	93	2,431	3.8%	8.0%	9.5%	9.0%
% of FP17s Relating to Free Repair or Replacements	2	2,431	0.1%	0.8%	0.7%	0.8%
% of FP17s Relating to Continuations	50	2,431	2.1%	1.0%	1.0%	1.1%
% of Patients satisfied with the dentistry they have received	7	7	N/A	92.7%	92.1%	91.5%
% of Patients satisfied with the time they had to wait for an appointment	7	7	N/A	87.6%	88.3%	87.9%

^{*} This is based on patients treated on this contract for their most recent course of treatment.
Figures in italics indicate the base number of FP17s or Patient Questionnaire responses are less than 100. N/A is shown where the base number of responses is less than 10 during the period. % is calculated as Quantity/Base number*100



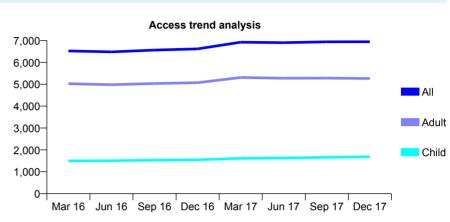
Q64 - Vital Signs At a Glance Contract Report for 108936/0001 - December 2017

Name or company name	Mrs J Starkey
Contract type name	GDS Contract
Purpose of contract	General
Contract start date	01/08/2012
Contract end date	

17/18 Contracted general activity (UDA)	20,000
Carry forward general activity (UDA)	-236
17/18 Contracted orthodontic activity (UOA)	0
Carry forward orthodontic activity (UOA)	0
Baseline contract value	£527,622.59

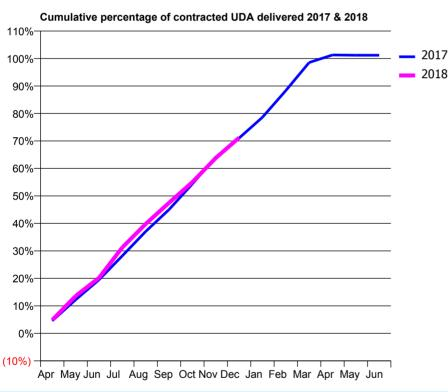
ACCESS*





2017

ACTIVITY



Adjusted Scheduled Activity (UDA)			
Month	2017	2018	
April	912	973	
May	2,442	2,719	
June	3,893	4,042	
July	5,640	6,253	
August	7,413	7,960	
September	9,005	9,499	
October	10,876	11,006	
November	12,820	12,756	
December	14,209	14,240	
January	15,723		
February	17,665		
March	19,708		
April	20,255		
May	20,235		
June	20,236		

4071-77						
	Quantity	Base Number	Contract	AT	Region	England
% of FP17s for the same patient ID Re-attending within 3 months - Children	110	2,011	5.5%	9.2%	11.5%	12.0%
% of FP17s for the same patient ID Re-attending within 3 months - Adults	713	6,022	11.8%	13.4%	15.8%	15.9%
% of FP17s for the same patient ID Re-attending between 3 & 9 months - Children	1,358	2,011	67.5%	61.6%	60.5%	58.0%
% of FP17s for the same patient ID Re-attending between 3 & 9 months - Adults	3,945	6,022	65.5%	52.1%	51.8%	50.5%
% of FP17s for Band 1 Urgent Courses	401	7,736	5.2%	8.0%	9.5%	9.0%
% of FP17s Relating to Free Repair or Replacements	45	7,736	0.6%	0.8%	0.7%	0.8%
% of FP17s Relating to Continuations	37	7,736	0.5%	1.0%	1.0%	1.1%
% of Patients satisfied with the dentistry they have received	22	23	95.7%	92.7%	92.1%	91.5%
% of Patients satisfied with the time they had to wait for an appointment	20	23	87.0%	87.6%	88.3%	87.9%

^{*} This is based on patients treated on this contract for their most recent course of treatment. Figures in italics indicate the base number of FP17s or Patient Questionnaire responses are less than 100. N/A is shown where the base number of responses is less than 10 during the period. % is calculated as Quantity/Base number*100



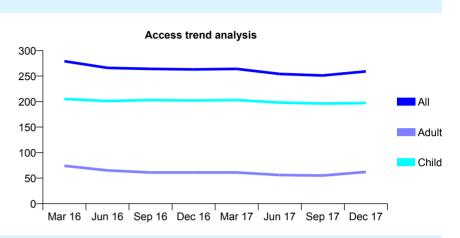
Q64 - Vital Signs At a Glance Contract Report for 109002/0001 - December 2017

Name or company name	Dr Dominic Killian Ltd
Contract type name	GDS Contract
Purpose of contract	General
Contract start date	01/10/2008
Contract end date	

17/18 Contracted general activity (UDA)	600
Carry forward general activity (UDA)	0
17/18 Contracted orthodontic activity (UOA)	0
Carry forward orthodontic activity (UOA)	0
Baseline contract value	£16,516.10

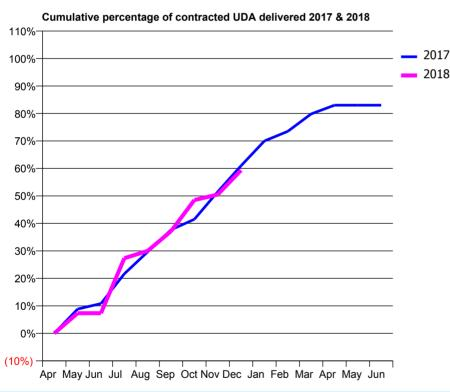
ACCESS*

Patients seen in 24 months	Total	Change since previous quarter
Quarter ending December 2016	263	
Quarter ending March 2017	264	\rightarrow
Quarter ending June 2017	254	1
Quarter ending September 2017	251	1
Quarter ending December 2017	259	1
Variance since December 2016	(1.5%)	Ţ



2017

ACTIVITY



	Adjusted Scheduled Acti	vity (UDA)
Month	2017	2018
April	0	0
May	53	44
June	65	44
July	130	164
August	178	180
September	226	223
October	249	291
November	309	303
December	366	356
January	420	
February	441	_
March	479	
April	498	
May	498	
June	498	

40/12/1						
	Quantity	Base Number	Contract	AT	Region	England
% of FP17s for the same patient ID Re-attending within 3 months - Children	10	246	4.1%	9.2%	11.5%	12.0%
% of FP17s for the same patient ID Re-attending within 3 months - Adults	0	15	0.0%	13.4%	15.8%	15.9%
% of FP17s for the same patient ID Re-attending between 3 & 9 months - Children	162	246	65.9%	61.6%	60.5%	58.0%
% of FP17s for the same patient ID Re-attending between 3 & 9 months - Adults	12	15	80.0%	52.1%	51.8%	50.5%
% of FP17s for Band 1 Urgent Courses	0	243	0.0%	8.0%	9.5%	9.0%
% of FP17s Relating to Free Repair or Replacements	0	243	0.0%	0.8%	0.7%	0.8%
% of FP17s Relating to Continuations	0	243	0.0%	1.0%	1.0%	1.1%
% of Patients satisfied with the dentistry they have received	0	0	N/A	92.7%	92.1%	91.5%
% of Patients satisfied with the time they had to wait for an appointment	0	0	N/A	87.6%	88.3%	87.9%



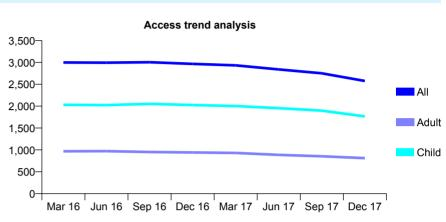
Q64 - Vital Signs At a Glance Contract Report for 113387/0001 - December 2017

Name or company name	Hanlon, Gardner Dental Surgeons	
Contract type name	GDS Contract	
Purpose of contract General and Orthodontic		
Contract start date	01/04/2006	
Contract end date		

17/10 Contracted conoral activity (LIDA)	E 402
17/18 Contracted general activity (UDA)	5,483
Carry forward general activity (UDA)	0
17/18 Contracted orthodontic activity (UOA)	896
Carry forward orthodontic activity (UOA)	0
Baseline contract value	£179,473.63

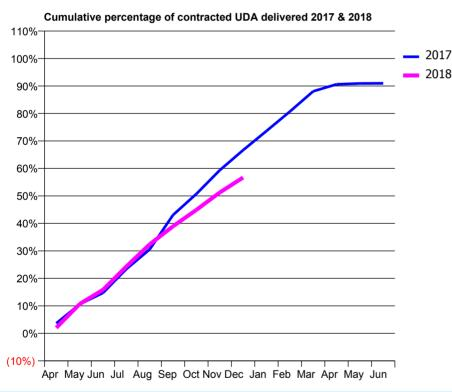
ACCESS*





2017

ACTIVITY



	Adjusted Scheduled Activ	vity (UDA)
Month	2017	2018
April	220	111
May	636	585
June	883	869
July	1,403	1,333
August	1,833	1,776
September	2,584	2,137
October	3,044	2,463
November	3,561	2,809
December	3,999	3,109
January	4,416	
February	4,841	
March	5,283	
April	5,435	
May	5,454	
June	5,457	

4071211						
	Quantity	Base Number	Contract	AT	Region	England
% of FP17s for the same patient ID Re-attending within 3 months - Children	279	1,998	14.0%	9.2%	11.5%	12.0%
% of FP17s for the same patient ID Re-attending within 3 months - Adults	86	571	15.1%	13.4%	15.8%	15.9%
% of FP17s for the same patient ID Re-attending between 3 & 9 months - Children	1,254	1,998	62.8%	61.6%	60.5%	58.0%
% of FP17s for the same patient ID Re-attending between 3 & 9 months - Adults	318	571	55.7%	52.1%	51.8%	50.5%
% of FP17s for Band 1 Urgent Courses	97	2,361	4.1%	8.0%	9.5%	9.0%
% of FP17s Relating to Free Repair or Replacements	0	2,361	0.0%	0.8%	0.7%	0.8%
% of FP17s Relating to Continuations	64	2,361	2.7%	1.0%	1.0%	1.1%
% of Patients satisfied with the dentistry they have received	4	5	N/A	92.7%	92.1%	91.5%
% of Patients satisfied with the time they had to wait for an appointment	5	5	N/A	87.6%	88.3%	87.9%

^{*} This is based on patients treated on this contract for their most recent course of treatment.
Figures in italics indicate the base number of FP17s or Patient Questionnaire responses are less than 100. N/A is shown where the base number of responses is less than 10 during the period. % is calculated as Quantity/Base number*100



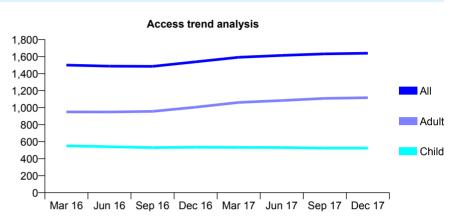
Q64 - Vital Signs At a Glance Contract Report for 114588/0001 - December 2017

Name or company name	Ferndale Dental Clinic Limited
Contract type name	GDS Contract
Purpose of contract	General
Contract start date	01/04/2008
Contract end date	

17/18 Contracted general activity (UDA)	6,764
Carry forward general activity (UDA)	0
17/18 Contracted orthodontic activity (UOA)	0
Carry forward orthodontic activity (UOA)	0
Baseline contract value	£165,327.52

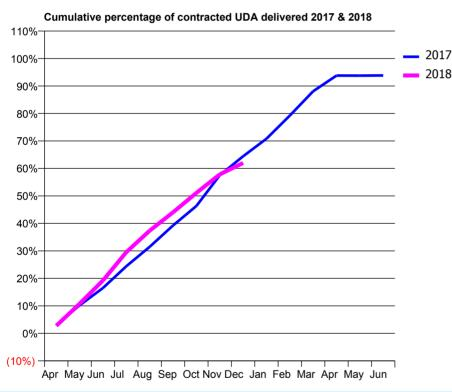
ACCESS*

Patients seen in 24 months	Total	Change since previous quarter
Quarter ending December 2016	1,538	
Quarter ending March 2017	1,591	1
Quarter ending June 2017	1,613	\rightarrow
Quarter ending September 2017	1,631	\rightarrow
Quarter ending December 2017	1,639	\rightarrow
Variance since December 2016	6.6%	1



2017

ACTIVITY



Adjusted Scheduled Activity (UDA)				
Month	2017	2018		
April	205	186		
May	689	730		
June	1,118	1,303		
July	1,652	1,998		
August	2,129	2,527		
September	2,656	2,978		
October	3,134	3,455		
November	3,889	3,913		
December	4,358	4,193		
January	4,789			
February	5,359			
March	5,958			
April	6,343			
May	6,341			
June	6,346			

40712111						
	Quantity	Base Number	Contract	AT	Region	England
% of FP17s for the same patient ID Re-attending within 3 months - Children	38	632	6.0%	9.2%	11.5%	12.0%
% of FP17s for the same patient ID Re-attending within 3 months - Adults	151	1,262	12.0%	13.4%	15.8%	15.9%
% of FP17s for the same patient ID Re-attending between 3 & 9 months - Children	478	632	75.6%	61.6%	60.5%	58.0%
% of FP17s for the same patient ID Re-attending between 3 & 9 months - Adults	813	1,262	64.4%	52.1%	51.8%	50.5%
% of FP17s for Band 1 Urgent Courses	95	1,754	5.4%	8.0%	9.5%	9.0%
% of FP17s Relating to Free Repair or Replacements	8	1,754	0.5%	0.8%	0.7%	0.8%
% of FP17s Relating to Continuations	9	1,754	0.5%	1.0%	1.0%	1.1%
% of Patients satisfied with the dentistry they have received	5	5	N/A	92.7%	92.1%	91.5%
% of Patients satisfied with the time they had to wait for an appointment	5	5	N/A	87.6%	88.3%	87.9%

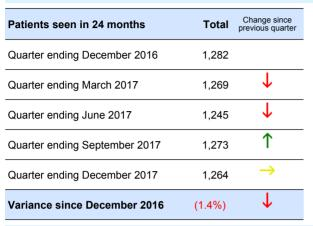


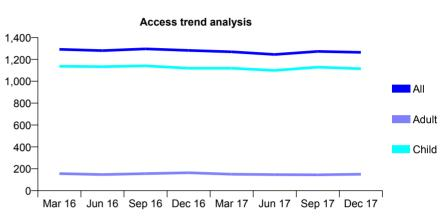
Q64 - Vital Signs At a Glance Contract Report for 117617/0001 - December 2017

Name or company name	Barley Mow Dental Care
Contract type name	GDS Contract
Purpose of contract	General
Contract start date	01/04/2006
Contract end date	

17/18 Contracted general activity (UDA)	3,100
Carry forward general activity (UDA)	0
17/18 Contracted orthodontic activity (UOA)	0
Carry forward orthodontic activity (UOA)	0
Baseline contract value	£74.670.61

ACCESS*

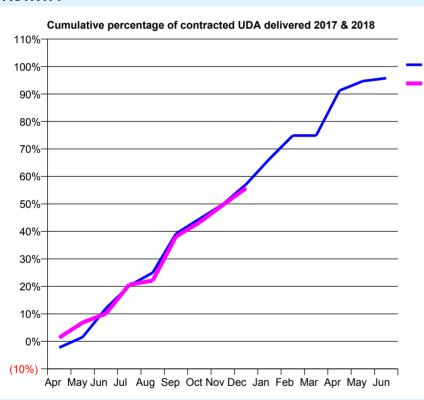




2017

2018

ACTIVITY



	Adjusted Scheduled Activity (UDA)				
Month	2017	2018			
April	-71	41			
May	48	212			
June	372	313			
July	629	641			
August	774	685			
September	1,215	1,183			
October	1,381	1,341			
November	1,545	1,537			
December	1,771	1,728			
January	2,057				
February	2,321				
March	2,321				
April	2,828				
May	2,935				
June	2,968				

G0712111						
	Quantity	Base Number	Contract	AT	Region	England
% of FP17s for the same patient ID Re-attending within 3 months - Children	193	1,739	11.1%	9.2%	11.5%	12.0%
% of FP17s for the same patient ID Re-attending within 3 months - Adults	2	72	2.8%	13.4%	15.8%	15.9%
% of FP17s for the same patient ID Re-attending between 3 & 9 months - Children	1,072	1,739	61.6%	61.6%	60.5%	58.0%
% of FP17s for the same patient ID Re-attending between 3 & 9 months - Adults	43	72	59.7%	52.1%	51.8%	50.5%
% of FP17s for Band 1 Urgent Courses	27	1,351	2.0%	8.0%	9.5%	9.0%
% of FP17s Relating to Free Repair or Replacements	0	1,351	0.0%	0.8%	0.7%	0.8%
% of FP17s Relating to Continuations	0	1,351	0.0%	1.0%	1.0%	1.1%
% of Patients satisfied with the dentistry they have received	2	2	N/A	92.7%	92.1%	91.5%
% of Patients satisfied with the time they had to wait for an appointment	2	2	N/A	87.6%	88.3%	87.9%

^{*} This is based on patients treated on this contract for their most recent course of treatment.
Figures in italics indicate the base number of FP17s or Patient Questionnaire responses are less than 100. N/A is shown where the base number of responses is less than 10 during the period. % is calculated as Quantity/Base number*100

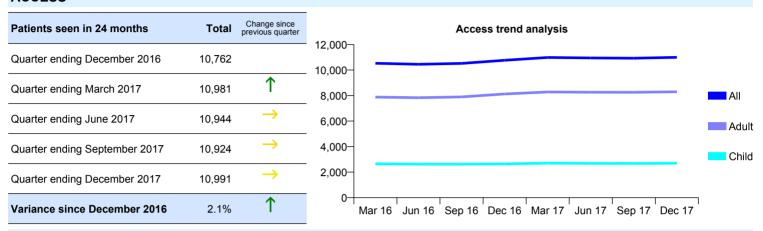


Q64 - Vital Signs At a Glance Contract Report for 117811/0001 - December 2017

Name or company name	Chipping Manor Dental Practice Ltd.
Contract type name	GDS Contract
Purpose of contract	General
Contract start date	01/04/2008
Contract end date	

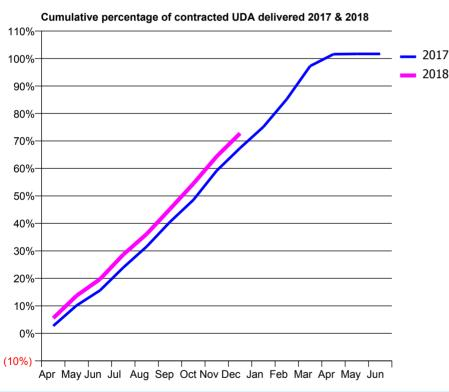
17/18 Contracted general activity (UDA)	33,004
Carry forward general activity (UDA)	-549
17/18 Contracted orthodontic activity (UOA)	0
Carry forward orthodontic activity (UOA)	0
Baseline contract value	£904,756.99

ACCESS*



2017

ACTIVITY



	Adjusted Scheduled A	ctivity (UDA)
Month	2017	2018
April	893	1,830
May	3,355	4,533
June	5,153	6,509
July	7,907	9,465
August	10,422	11,928
September	13,389	14,931
October	16,024	17,978
November	19,538	21,252
December	22,249	24,013
January	24,800	
February	28,122	_
March	32,099	
April	33,524	
May	33,557	
June	33,553	

QUALITY

Q0/12.1.						
	Quantity	Base Number	Contract	AT	Region	England
% of FP17s for the same patient ID Re-attending within 3 months - Children	210	3,195	6.6%	9.2%	11.5%	12.0%
% of FP17s for the same patient ID Re-attending within 3 months - Adults	1,233	8,540	14.4%	13.4%	15.8%	15.9%
% of FP17s for the same patient ID Re-attending between 3 & 9 months - Children	2,119	3,195	66.3%	61.6%	60.5%	58.0%
% of FP17s for the same patient ID Re-attending between 3 & 9 months - Adults	4,171	8,540	48.8%	52.1%	51.8%	50.5%
% of FP17s for Band 1 Urgent Courses	1,073	10,592	10.1%	8.0%	9.5%	9.0%
% of FP17s Relating to Free Repair or Replacements	174	10,592	1.6%	0.8%	0.7%	0.8%
% of FP17s Relating to Continuations	68	10,592	0.6%	1.0%	1.0%	1.1%
% of Patients satisfied with the dentistry they have received	22	24	91.7%	92.7%	92.1%	91.5%
% of Patients satisfied with the time they had to wait for an appointment	18	24	75.0%	87.6%	88.3%	87.9%

* This is based on patients treated on this contract for their most recent course of treatment.
Figures in italics indicate the base number of FP17s or Patient Questionnaire responses are less than 100. N/A is shown where the base number of responses is less than 10 during the period. % is calculated as Quantity/Base number*100



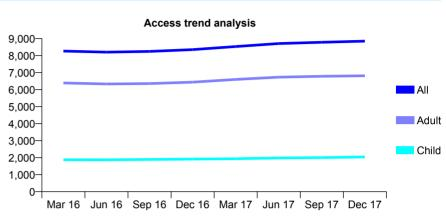
Q64 - Vital Signs At a Glance Contract Report for 117811/0002 - December 2017

Name or company name	Chipping Manor Dental Practice Ltd.
Contract type name	GDS Contract
Purpose of contract	General
Contract start date	17/09/2008
Contract end date	

17/18 Contracted general activity (UDA)	26,100
Carry forward general activity (UDA)	-326
17/18 Contracted orthodontic activity (UOA)	0
Carry forward orthodontic activity (UOA)	0
Baseline contract value	£683,910.14

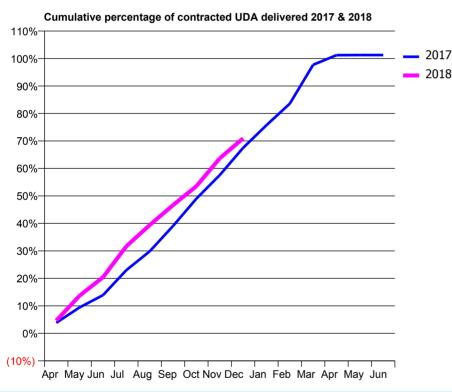
ACCESS*





2017

ACTIVITY



	Adjusted Scheduled Act	tivity (UDA)
Month	2017	2018
April	1,006	1,212
May	2,468	3,584
June	3,629	5,323
July	5,999	8,268
August	7,790	10,283
September	10,191	12,178
October	12,791	13,978
November	15,027	16,616
December	17,608	18,516
January	19,762	
February	21,808	
March	25,506	
April	26,417	
May	26,429	
June	26,426	

Q0/12.1.						
	Quantity	Base Number	Contract	AT	Region	England
% of FP17s for the same patient ID Re-attending within 3 months - Children	153	2,371	6.5%	9.2%	11.5%	12.0%
% of FP17s for the same patient ID Re-attending within 3 months - Adults	810	7,074	11.5%	13.4%	15.8%	15.9%
% of FP17s for the same patient ID Re-attending between 3 & 9 months - Children	1,649	2,371	69.5%	61.6%	60.5%	58.0%
% of FP17s for the same patient ID Re-attending between 3 & 9 months - Adults	3,485	7,074	49.3%	52.1%	51.8%	50.5%
% of FP17s for Band 1 Urgent Courses	473	9,031	5.2%	8.0%	9.5%	9.0%
% of FP17s Relating to Free Repair or Replacements	194	9,031	2.1%	0.8%	0.7%	0.8%
% of FP17s Relating to Continuations	106	9,031	1.2%	1.0%	1.0%	1.1%
% of Patients satisfied with the dentistry they have received	18	18	100.0%	92.7%	92.1%	91.5%
% of Patients satisfied with the time they had to wait for an appointment	17	18	94.4%	87.6%	88.3%	87.9%



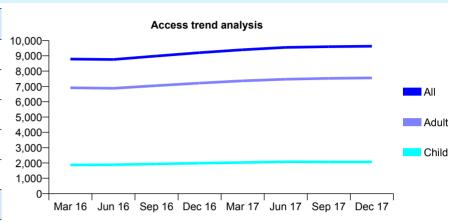
Q64 - Vital Signs At a Glance Contract Report for 118060/0029 - December 2017

Name or company name	Genix Healthcare Ltd
Contract type name	PDS Plus Contract
Purpose of contract	General
Contract start date	15/09/2011
Contract end date	14/09/2018

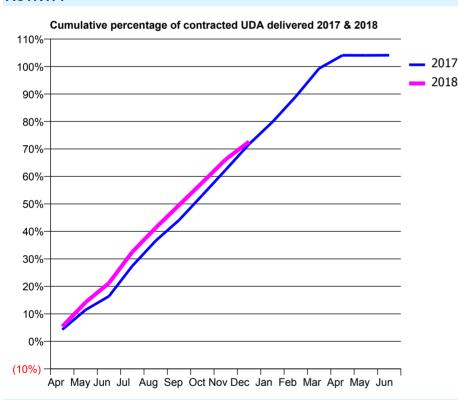
17/18 Contracted general activity (UDA)	24,000
Carry forward general activity (UDA)	-480
17/18 Contracted orthodontic activity (UOA)	0
Carry forward orthodontic activity (UOA)	0
Baseline contract value	£333,872.56

ACCESS*





ACTIVITY



	Adjusted Scheduled Act	tivity (UDA)
Month	2017	2018
April	1,028	1,297
May	2,751	3,412
June	3,938	5,094
July	6,582	7,815
August	8,780	9,908
September	10,585	11,897
October	12,767	13,874
November	14,981	15,889
December	17,218	17,437
January	19,153	
February	21,375	
March	23,830	
April	24,974	
May	24,973	
June	24,981	

Q0/12.1.						
	Quantity	Base Number	Contract	AT	Region	England
% of FP17s for the same patient ID Re-attending within 3 months - Children	87	2,140	4.1%	9.2%	11.5%	12.0%
% of FP17s for the same patient ID Re-attending within 3 months - Adults	806	7,046	11.4%	13.4%	15.8%	15.9%
% of FP17s for the same patient ID Re-attending between 3 & 9 months - Children	1,373	2,140	64.2%	61.6%	60.5%	58.0%
% of FP17s for the same patient ID Re-attending between 3 & 9 months - Adults	3,197	7,046	45.4%	52.1%	51.8%	50.5%
% of FP17s for Band 1 Urgent Courses	409	8,737	4.7%	8.0%	9.5%	9.0%
% of FP17s Relating to Free Repair or Replacements	76	8,737	0.9%	0.8%	0.7%	0.8%
% of FP17s Relating to Continuations	106	8,737	1.2%	1.0%	1.0%	1.1%
% of Patients satisfied with the dentistry they have received	24	25	96.0%	92.7%	92.1%	91.5%
% of Patients satisfied with the time they had to wait for an appointment	24	25	96.0%	87.6%	88.3%	87.9%

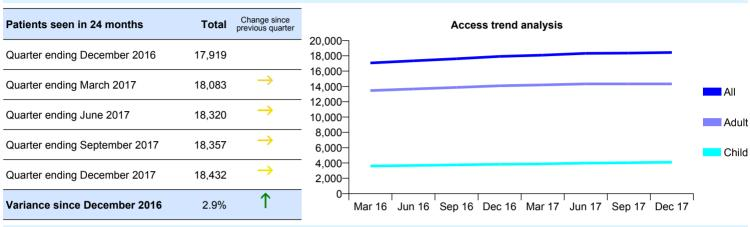


Q64 - Vital Signs At a Glance Contract Report for 118060/0030 - December 2017

Name or company name	Genix Healthcare Ltd
Contract type name	PDS Plus Contract
Purpose of contract	General
Contract start date	03/11/2011
Contract end date	02/11/2018

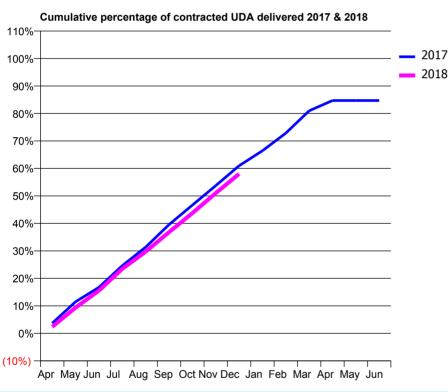
17/18 Contracted general activity (UDA)	58,000
Carry forward general activity (UDA)	0
17/18 Contracted orthodontic activity (UOA)	0
Carry forward orthodontic activity (UOA)	0
Baseline contract value	£743,575.66

ACCESS*



2017

ACTIVITY



	Adjusted Scheduled A	ctivity (UDA)
Month	2017	2018
April	2,150	1,392
May	6,676	5,439
June	9,726	9,032
July	14,288	13,613
August	18,190	17,230
September	22,950	21,353
October	27,054	25,371
November	31,169	29,593
December	35,370	33,641
January	38,524	
February	42,248	_
March	46,960	
April	49,128	
May	49,127	
June	49,123	

40712111						
	Quantity	Base Number	Contract	AT	Region	England
% of FP17s for the same patient ID Re-attending within 3 months - Children	280	4,054	6.9%	9.2%	11.5%	12.0%
% of FP17s for the same patient ID Re-attending within 3 months - Adults	1,496	12,255	12.2%	13.4%	15.8%	15.9%
% of FP17s for the same patient ID Re-attending between 3 & 9 months - Children	2,316	4,054	57.1%	61.6%	60.5%	58.0%
% of FP17s for the same patient ID Re-attending between 3 & 9 months - Adults	6,015	12,255	49.1%	52.1%	51.8%	50.5%
% of FP17s for Band 1 Urgent Courses	1,667	15,407	10.8%	8.0%	9.5%	9.0%
% of FP17s Relating to Free Repair or Replacements	118	15,407	0.8%	0.8%	0.7%	0.8%
% of FP17s Relating to Continuations	47	15,407	0.3%	1.0%	1.0%	1.1%
% of Patients satisfied with the dentistry they have received	32	34	94.1%	92.7%	92.1%	91.5%
% of Patients satisfied with the time they had to wait for an appointment	33	34	97.1%	87.6%	88.3%	87.9%

^{*} This is based on patients treated on this contract for their most recent course of treatment.
Figures in italics indicate the base number of FP17s or Patient Questionnaire responses are less than 100. N/A is shown where the base number of responses is less than 10 during the period. % is calculated as Quantity/Base number*100



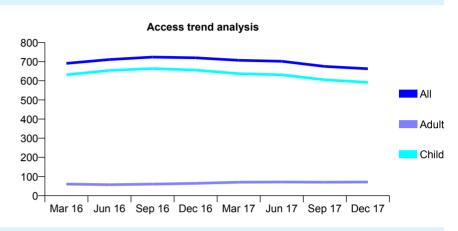
Q64 - Vital Signs At a Glance Contract Report for 118222/0002 - December 2017

Name or company name	Long Street Dental
Contract type name	GDS Contract
Purpose of contract	General
Contract start date	01/05/2006
Contract end date	

17/18 Contracted general activity (UDA)	1,300
Carry forward general activity (UDA)	-26
17/18 Contracted orthodontic activity (UOA)	0
Carry forward orthodontic activity (UOA)	0
Baseline contract value	£34,477.66

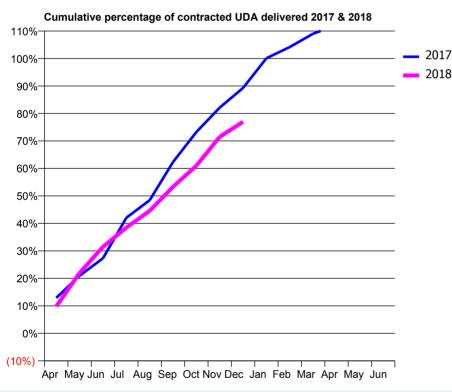
ACCESS*

Patients seen in 24 months	Total	Change since previous quarter
Quarter ending December 2016	720	
Quarter ending March 2017	707	1
Quarter ending June 2017	702	\rightarrow
Quarter ending September 2017	675	→
Quarter ending December 2017	663	→
Variance since December 2016	(7.9%)	1



2017

ACTIVITY



	Adjusted Scheduled Activ	ity (UDA)
Month	2017	2018
April	168	127
May	273	286
June	355	409
July	547	500
August	630	579
September	810	693
October	952	793
November	1,068	930
December	1,161	1,000
January	1,301	
February	1,354	_
March	1,417	
April	1,457	
May	1,461	
June	1,462	

4071211						
	Quantity	Base Number	Contract	AT	Region	England
% of FP17s for the same patient ID Re-attending within 3 months - Children	46	858	5.4%	9.2%	11.5%	12.0%
% of FP17s for the same patient ID Re-attending within 3 months - Adults	0	0	N/A	13.4%	15.8%	15.9%
% of FP17s for the same patient ID Re-attending between 3 & 9 months - Children	686	858	80.0%	61.6%	60.5%	58.0%
% of FP17s for the same patient ID Re-attending between 3 & 9 months - Adults	0	0	N/A	52.1%	51.8%	50.5%
% of FP17s for Band 1 Urgent Courses	17	824	2.1%	8.0%	9.5%	9.0%
% of FP17s Relating to Free Repair or Replacements	0	824	0.0%	0.8%	0.7%	0.8%
% of FP17s Relating to Continuations	11	824	1.3%	1.0%	1.0%	1.1%
% of Patients satisfied with the dentistry they have received	2	2	N/A	92.7%	92.1%	91.5%
% of Patients satisfied with the time they had to wait for an appointment	1	2	N/A	87.6%	88.3%	87.9%

^{*} This is based on patients treated on this contract for their most recent course of treatment.
Figures in italics indicate the base number of FP17s or Patient Questionnaire responses are less than 100. N/A is shown where the base number of responses is less than 10 during the period. % is calculated as Quantity/Base number*100



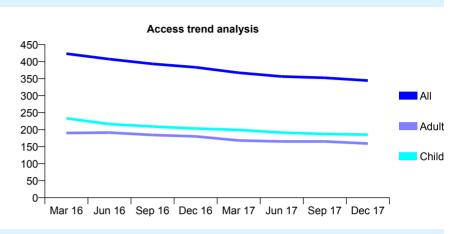
Q64 - Vital Signs At a Glance Contract Report for 119504/0001 - December 2017

Name or company name	Mr CS Lambert-Rose
Contract type name	GDS Contract
Purpose of contract	General
Contract start date	18/05/2012
Contract end date	_

17/18 Contracted general activity (UDA)	650
Carry forward general activity (UDA)	-6
17/18 Contracted orthodontic activity (UOA)	0
Carry forward orthodontic activity (UOA)	0
Baseline contract value	£14,451.72

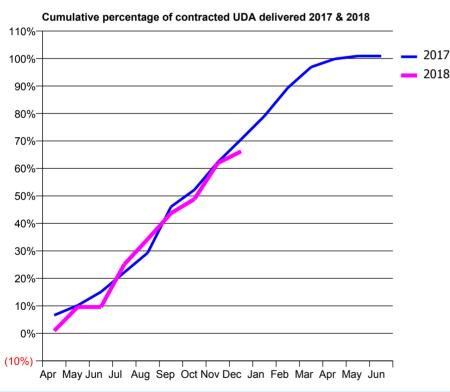
ACCESS*

Patients seen in 24 months	Total	Change since previous quarter
Quarter ending December 2016	383	
Quarter ending March 2017	367	1
Quarter ending June 2017	356	→
Quarter ending September 2017	352	→
Quarter ending December 2017	344	→
Variance since December 2016	(10.2%)	\



2017

ACTIVITY



Adjusted Scheduled Activ	ity (UDA)
2017	2018
43	6
66	62
98	62
144	163
190	223
299	284
339	317
405	402
459	430
514	
581	
630	
649	
656	
656	
	2017 43 66 98 144 190 299 339 405 459 514 581 630 649 656

Q0712111						
	Quantity	Base Number	Contract	AT	Region	England
% of FP17s for the same patient ID Re-attending within 3 months - Children	5	181	2.8%	9.2%	11.5%	12.0%
% of FP17s for the same patient ID Re-attending within 3 months - Adults	10	128	7.8%	13.4%	15.8%	15.9%
% of FP17s for the same patient ID Re-attending between 3 & 9 months - Children	58	181	32.0%	61.6%	60.5%	58.0%
% of FP17s for the same patient ID Re-attending between 3 & 9 months - Adults	33	128	25.8%	52.1%	51.8%	50.5%
% of FP17s for Band 1 Urgent Courses	22	291	7.6%	8.0%	9.5%	9.0%
% of FP17s Relating to Free Repair or Replacements	0	291	0.0%	0.8%	0.7%	0.8%
% of FP17s Relating to Continuations	4	291	1.4%	1.0%	1.0%	1.1%
% of Patients satisfied with the dentistry they have received	1	1	N/A	92.7%	92.1%	91.5%
% of Patients satisfied with the time they had to wait for an appointment	1	1	N/A	87.6%	88.3%	87.9%

^{*} This is based on patients treated on this contract for their most recent course of treatment.
Figures in italics indicate the base number of FP17s or Patient Questionnaire responses are less than 100. N/A is shown where the base number of responses is less than 10 during the period. % is calculated as Quantity/Base number*100



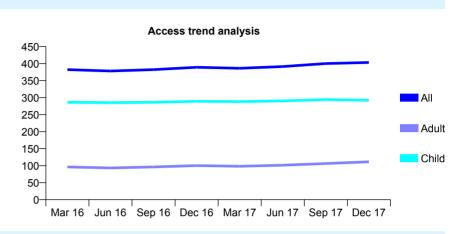
Q64 - Vital Signs At a Glance Contract Report for 119733/0001 - December 2017

Name or company name	CD Rosser Dental Practice Ltd
Contract type name	GDS Contract
Purpose of contract	General
<u> </u>	
Contract start date	01/07/2012
Contract end date	

17/18 Contracted general activity (UDA)	1,187
Carry forward general activity (UDA)	0
17/18 Contracted orthodontic activity (UOA)	0
Carry forward orthodontic activity (UOA)	0
Baseline contract value	£26.834.13

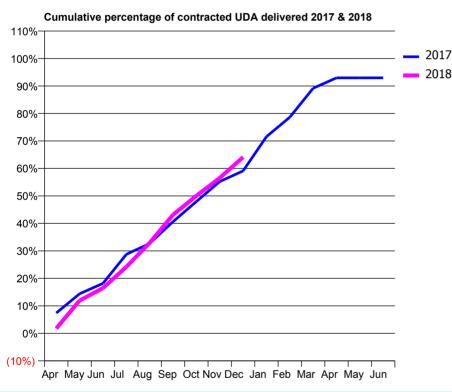
ACCESS*

Patients seen in 24 months	Total	Change since previous quarter
Quarter ending December 2016	389	
Quarter ending March 2017	386	\rightarrow
Quarter ending June 2017	391	\rightarrow
Quarter ending September 2017	400	1
Quarter ending December 2017	403	\rightarrow
Variance since December 2016	3.6%	1



2017

ACTIVITY



	Adjusted Scheduled Activity (UDA)				
Month	2017	2018			
April	88	21			
May	171	142			
June	216	195			
July	341	287			
August	388	391			
September	482	512			
October	569	594			
November	655	671			
December	701	761			
January	849				
February	933				
March	1,058				
April	1,103				
May	1,103				
June	1,103				

40712111						
	Quantity	Base Number	Contract	AT	Region	England
% of FP17s for the same patient ID Re-attending within 3 months - Children		364	4.4%	9.2%	11.5%	12.0%
% of FP17s for the same patient ID Re-attending within 3 months - Adults	14	88	15.9%	13.4%	15.8%	15.9%
% of FP17s for the same patient ID Re-attending between 3 & 9 months - Children	253	364	69.5%	61.6%	60.5%	58.0%
% of FP17s for the same patient ID Re-attending between 3 & 9 months - Adults	59	88	67.0%	52.1%	51.8%	50.5%
% of FP17s for Band 1 Urgent Courses	5	424	1.2%	8.0%	9.5%	9.0%
% of FP17s Relating to Free Repair or Replacements	0	424	0.0%	0.8%	0.7%	0.8%
% of FP17s Relating to Continuations	0	424	0.0%	1.0%	1.0%	1.1%
% of Patients satisfied with the dentistry they have received	0	0	N/A	92.7%	92.1%	91.5%
% of Patients satisfied with the time they had to wait for an appointment	0	0	N/A	87.6%	88.3%	87.9%

^{*} This is based on patients treated on this contract for their most recent course of treatment.
Figures in italics indicate the base number of FP17s or Patient Questionnaire responses are less than 100. N/A is shown where the base number of responses is less than 10 during the period. % is calculated as Quantity/Base number*100



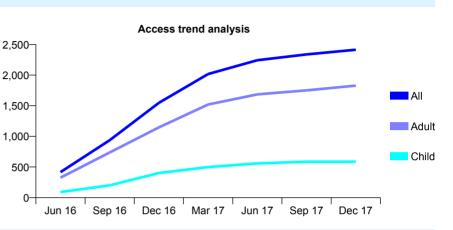
Q64 - Vital Signs At a Glance Contract Report for 121851/0001 - December 2017

Name or company name	Dharwar Moller Partnership
Contract type name	GDS Contract
Purpose of contract	General
Contract start date	01/02/2016
Contract end date	

17/18 Contracted general activity (UDA)	6,500
Carry forward general activity (UDA)	162
17/18 Contracted orthodontic activity (UOA)	0
Carry forward orthodontic activity (UOA)	0
Baseline contract value	£137,128.44

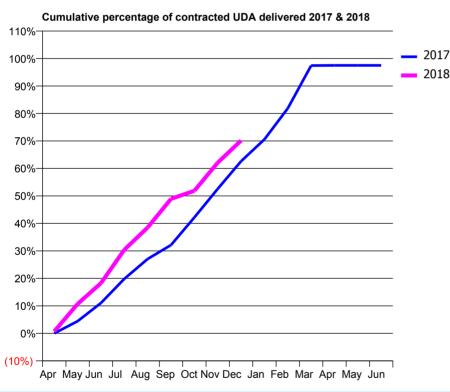
ACCESS*





2017

ACTIVITY



Adjusted Scheduled Activity (UDA)		
Month	2017	2018
April	0	47
May	287	697
June	718	1,189
July	1,290	1,977
August	1,759	2,504
September	2,089	3,180
October	2,742	3,372
November	3,418	4,037
December	4,071	4,559
January	4,588	
February	5,321	
March	6,333	
April	6,338	
May	6,338	
June	6,338	

Q0/12.1.						
	Quantity	Base Number	Contract	AT	Region	England
% of FP17s for the same patient ID Re-attending within 3 months - Children	46	653	7.0%	9.2%	11.5%	12.0%
% of FP17s for the same patient ID Re-attending within 3 months - Adults	239	2,047	11.7%	13.4%	15.8%	15.9%
% of FP17s for the same patient ID Re-attending between 3 & 9 months - Children	344	653	52.7%	61.6%	60.5%	58.0%
% of FP17s for the same patient ID Re-attending between 3 & 9 months - Adults	1,128	2,047	55.1%	52.1%	51.8%	50.5%
% of FP17s for Band 1 Urgent Courses	181	2,699	6.7%	8.0%	9.5%	9.0%
% of FP17s Relating to Free Repair or Replacements	43	2,699	1.6%	0.8%	0.7%	0.8%
% of FP17s Relating to Continuations	23	2,699	0.9%	1.0%	1.0%	1.1%
% of Patients satisfied with the dentistry they have received	7	7	N/A	92.7%	92.1%	91.5%
% of Patients satisfied with the time they had to wait for an appointment	7	7	N/A	87.6%	88.3%	87.9%



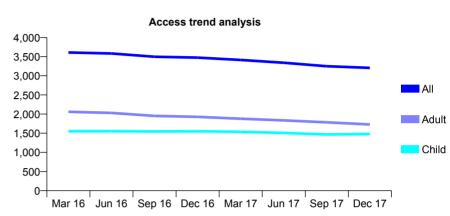
Q64 - Vital Signs At a Glance Contract Report for 122157/0001 - December 2017

Name or company name	Care Dental
Contract type name	GDS Contract
Purpose of contract	General
Contract start date	01/04/2013
Contract end date	

17/18 Contracted general activity (UDA)	9,000
Carry forward general activity (UDA)	-50
17/18 Contracted orthodontic activity (UOA)	0
Carry forward orthodontic activity (UOA)	0
Baseline contract value	£239,668.18

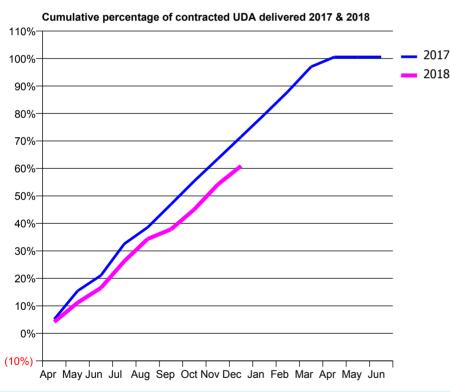
ACCESS*





2017

ACTIVITY



Adjusted Scheduled Activity (UDA)		
Month	2017	2018
April	462	373
May	1,390	1,005
June	1,899	1,490
July	2,931	2,364
August	3,471	3,092
September	4,227	3,409
October	4,992	4,061
November	5,713	4,871
December	6,438	5,483
January	7,167	
February	7,913	
March	8,731	
April	9,050	
May	9,050	
June	9,050	

Q0/12.1.						
	Quantity	Base Number	Contract	AT	Region	England
% of FP17s for the same patient ID Re-attending within 3 months - Children	45	1,508	3.0%	9.2%	11.5%	12.0%
% of FP17s for the same patient ID Re-attending within 3 months - Adults	116	1,527	7.6%	13.4%	15.8%	15.9%
% of FP17s for the same patient ID Re-attending between 3 & 9 months - Children	977	1,508	64.8%	61.6%	60.5%	58.0%
% of FP17s for the same patient ID Re-attending between 3 & 9 months - Adults	885	1,527	58.0%	52.1%	51.8%	50.5%
% of FP17s for Band 1 Urgent Courses	98	2,894	3.4%	8.0%	9.5%	9.0%
% of FP17s Relating to Free Repair or Replacements	3	2,894	0.1%	0.8%	0.7%	0.8%
% of FP17s Relating to Continuations	29	2,894	1.0%	1.0%	1.0%	1.1%
% of Patients satisfied with the dentistry they have received	5	6	N/A	92.7%	92.1%	91.5%
% of Patients satisfied with the time they had to wait for an appointment	5	6	N/A	87.6%	88.3%	87.9%



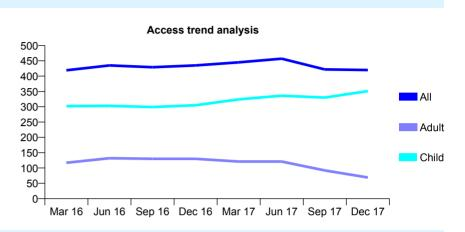
Q64 - Vital Signs At a Glance Contract Report for 123455/0001 - December 2017

Name or company name	The Corsham Dental Partnership
Contract type name	GDS Contract
Purpose of contract	General
Contract start date	29/08/2014
Contract end date	

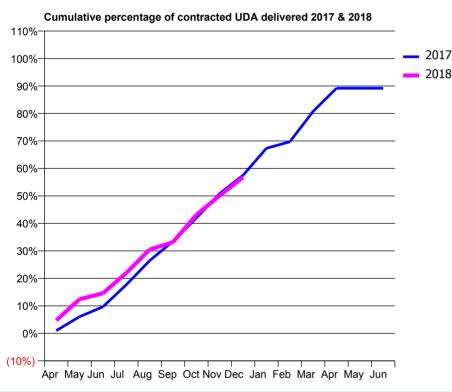
17/18 Contracted general activity (UDA)	1,085
Carry forward general activity (UDA)	0
17/18 Contracted orthodontic activity (UOA)	0
Carry forward orthodontic activity (UOA)	0
Baseline contract value	£23,278.91

ACCESS*

Patients seen in 24 months	Total	Change since previous quarter
Quarter ending December 2016	435	
Quarter ending March 2017	445	1
Quarter ending June 2017	457	1
Quarter ending September 2017	422	→
Quarter ending December 2017	420	\rightarrow
Variance since December 2016	(3.4%)	\



ACTIVITY



	Adjusted Scheduled Activi	ty (UDA)
Month	2017	2018
April	11	51
May	66	135
June	105	158
July	192	239
August	287	331
September	363	360
October	456	468
November	552	544
December	624	616
January	731	
February	756	_
March	876	
April	967	
May	967	
June	967	

Q0/12.1.						
	Quantity	Base Number	Contract	AT	Region	England
% of FP17s for the same patient ID Re-attending within 3 months - Children	30	459	6.5%	9.2%	11.5%	12.0%
% of FP17s for the same patient ID Re-attending within 3 months - Adults	1	28	3.6%	13.4%	15.8%	15.9%
% of FP17s for the same patient ID Re-attending between 3 & 9 months - Children	302	459	65.8%	61.6%	60.5%	58.0%
% of FP17s for the same patient ID Re-attending between 3 & 9 months - Adults	21	28	75.0%	52.1%	51.8%	50.5%
% of FP17s for Band 1 Urgent Courses	22	442	5.0%	8.0%	9.5%	9.0%
% of FP17s Relating to Free Repair or Replacements	1	442	0.2%	0.8%	0.7%	0.8%
% of FP17s Relating to Continuations	4	442	0.9%	1.0%	1.0%	1.1%
% of Patients satisfied with the dentistry they have received	2	2	N/A	92.7%	92.1%	91.5%
% of Patients satisfied with the time they had to wait for an appointment	2	2	N/A	87.6%	88.3%	87.9%

^{*} This is based on patients treated on this contract for their most recent course of treatment.
Figures in italics indicate the base number of FP17s or Patient Questionnaire responses are less than 100. N/A is shown where the base number of responses is less than 10 during the period. % is calculated as Quantity/Base number*100

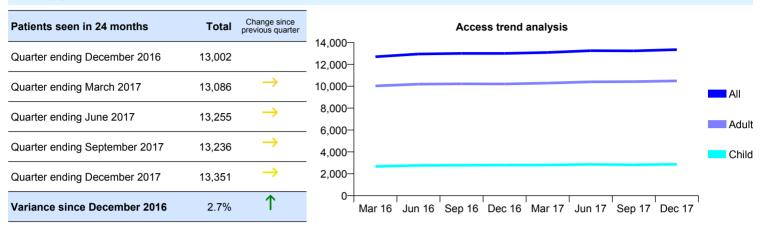


Q64 - Vital Signs At a Glance Contract Report for 125385/0001 - December 2017

Name or company name	Dr Michael Frain Ltd
Contract type name	GDS Contract
Purpose of contract	General
Contract start date	01/04/2008
Contract end date	

17/18 Contracted general activity (UDA)	35,732
Carry forward general activity (UDA)	898
17/18 Contracted orthodontic activity (UOA)	0
Carry forward orthodontic activity (UOA)	0
Baseline contract value	£808,552.76

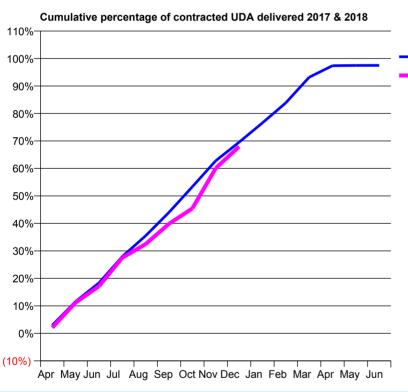
ACCESS*



2017

2018

ACTIVITY



	Adjusted Scheduled Ad	ctivity (UDA)
Month	2017	2018
April	1,058	754
May	4,145	4,012
June	6,558	6,124
July	9,995	9,836
August	12,689	11,608
September	15,732	14,240
October	19,064	16,241
November	22,439	21,463
December	24,843	24,271
January	27,361	
February	29,962	_
March	33,296	
April	34,794	
May	34,831	
June	34,834	

COALITI						
	Quantity	Base Number	Contract	AT	Region	England
% of FP17s for the same patient ID Re-attending within 3 months - Children	183	3,313	5.5%	9.2%	11.5%	12.0%
% of FP17s for the same patient ID Re-attending within 3 months - Adults	1,362	11,796	11.5%	13.4%	15.8%	15.9%
% of FP17s for the same patient ID Re-attending between 3 & 9 months - Children	2,147	3,313	64.8%	61.6%	60.5%	58.0%
% of FP17s for the same patient ID Re-attending between 3 & 9 months - Adults	7,146	11,796	60.6%	52.1%	51.8%	50.5%
% of FP17s for Band 1 Urgent Courses	403	14,298	2.8%	8.0%	9.5%	9.0%
% of FP17s Relating to Free Repair or Replacements	228	14,298	1.6%	0.8%	0.7%	0.8%
% of FP17s Relating to Continuations	142	14,298	1.0%	1.0%	1.0%	1.1%
% of Patients satisfied with the dentistry they have received	45	46	97.8%	92.7%	92.1%	91.5%
% of Patients satisfied with the time they had to wait for an appointment	38	46	82.6%	87.6%	88.3%	87.9%



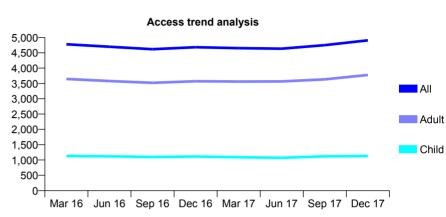
Q64 - Vital Signs At a Glance Contract Report for 125385/0002 - December 2017

Name or company name	Dr Michael Frain Ltd
Contract type name	GDS Contract
Purpose of contract	General and Orthodontic
Contract start date	01/04/2008
Contract end date	

17/18 Contracted general activity (UDA)	14,500
Carry forward general activity (UDA)	-21
17/18 Contracted orthodontic activity (UOA)	5,228
Carry forward orthodontic activity (UOA)	1
Baseline contract value	£677,456.33

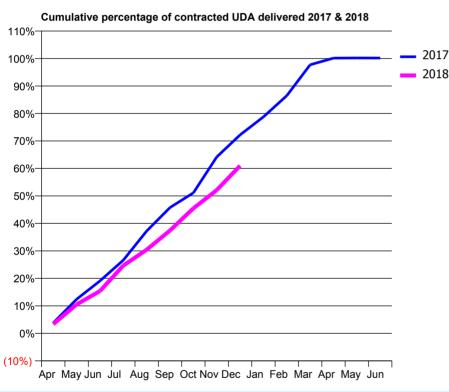
ACCESS*





2017

ACTIVITY



	Adjusted Scheduled Acti	vity (UDA)
Month	2017	2018
April	474	483
May	1,551	1,524
June	2,387	2,234
July	3,330	3,577
August	4,654	4,415
September	5,721	5,427
October	6,391	6,594
November	8,022	7,558
December	9,027	8,843
January	9,846	
February	10,810	
March	12,213	
April	12,517	
May	12,522	
June	12,521	

Q0/12.1.						
	Quantity	Base Number	Contract	AT	Region	England
% of FP17s for the same patient ID Re-attending within 3 months - Children	282	1,819	15.5%	9.2%	11.5%	12.0%
% of FP17s for the same patient ID Re-attending within 3 months - Adults	413	4,268	9.7%	13.4%	15.8%	15.9%
% of FP17s for the same patient ID Re-attending between 3 & 9 months - Children	731	1,819	40.2%	61.6%	60.5%	58.0%
% of FP17s for the same patient ID Re-attending between 3 & 9 months - Adults	2,512	4,268	58.9%	52.1%	51.8%	50.5%
% of FP17s for Band 1 Urgent Courses	215	5,311	4.0%	8.0%	9.5%	9.0%
% of FP17s Relating to Free Repair or Replacements	43	5,311	0.8%	0.8%	0.7%	0.8%
% of FP17s Relating to Continuations	15	5,311	0.3%	1.0%	1.0%	1.1%
% of Patients satisfied with the dentistry they have received	14	14	100.0%	92.7%	92.1%	91.5%
% of Patients satisfied with the time they had to wait for an appointment	13	14	92.9%	87.6%	88.3%	87.9%

^{*} This is based on patients treated on this contract for their most recent course of treatment.
Figures in italics indicate the base number of FP17s or Patient Questionnaire responses are less than 100. N/A is shown where the base number of responses is less than 10 during the period. % is calculated as Quantity/Base number*100

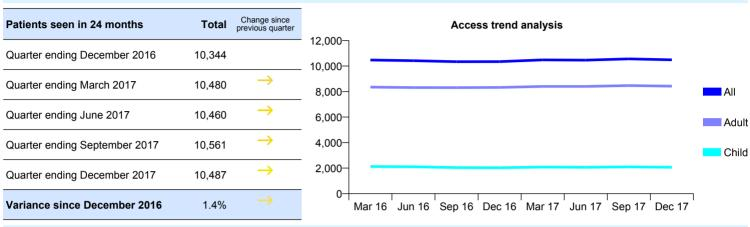


Q64 - Vital Signs At a Glance Contract Report for 125385/0003 - December 2017

Name or company name	Dr Michael Frain Ltd
Contract type name	GDS Contract
Purpose of contract	General
Contract start date	01/04/2008
Contract end date	

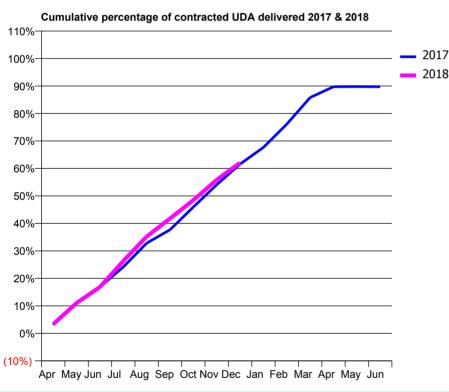
17/18 Contracted general activity (UDA)	32,680
Carry forward general activity (UDA)	0
17/18 Contracted orthodontic activity (UOA)	0
Carry forward orthodontic activity (UOA)	0
Baseline contract value	£907,853.19

ACCESS*



2017

ACTIVITY



	Adjusted Scheduled Act	ivity (UDA)
Month	2017	2018
April	1,007	1,095
May	3,576	3,623
June	5,512	5,519
July	7,893	8,608
August	10,727	11,508
September	12,319	13,653
October	15,023	15,841
November	17,673	18,263
December	20,123	20,283
January	22,111	
February	24,873	
March	28,034	
April	29,326	
May	29,340	
June	29,320	

Q0/12.1.						
	Quantity	Base Number	Contract	AT	Region	England
% of FP17s for the same patient ID Re-attending within 3 months - Children	86	2,098	4.1%	9.2%	11.5%	12.0%
% of FP17s for the same patient ID Re-attending within 3 months - Adults	1,116	8,506	13.1%	13.4%	15.8%	15.9%
% of FP17s for the same patient ID Re-attending between 3 & 9 months - Children	1,167	2,098	55.6%	61.6%	60.5%	58.0%
% of FP17s for the same patient ID Re-attending between 3 & 9 months - Adults	3,495	8,506	41.1%	52.1%	51.8%	50.5%
% of FP17s for Band 1 Urgent Courses	669	10,038	6.7%	8.0%	9.5%	9.0%
% of FP17s Relating to Free Repair or Replacements	135	10,038	1.3%	0.8%	0.7%	0.8%
% of FP17s Relating to Continuations	105	10,038	1.0%	1.0%	1.0%	1.1%
% of Patients satisfied with the dentistry they have received	18	19	94.7%	92.7%	92.1%	91.5%
% of Patients satisfied with the time they had to wait for an appointment	17	19	89.5%	87.6%	88.3%	87.9%

^{*} This is based on patients treated on this contract for their most recent course of treatment.
Figures in italics indicate the base number of FP17s or Patient Questionnaire responses are less than 100. N/A is shown where the base number of responses is less than 10 during the period. % is calculated as Quantity/Base number*100



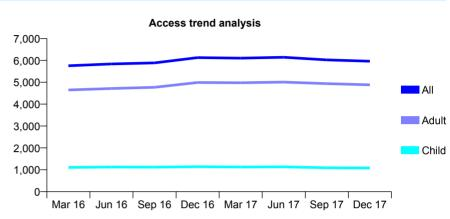
Q64 - Vital Signs At a Glance Contract Report for 125385/0004 - December 2017

Name or company name	Dr Michael Frain Ltd
Contract type name	GDS Contract
Purpose of contract	General
Contract start date	01/04/2008
Contract end date	

17/18 Contracted general activity (UDA)	19,937
Carry forward general activity (UDA)	-340
17/18 Contracted orthodontic activity (UOA)	0
Carry forward orthodontic activity (UOA)	0
Baseline contract value	£531,328.83

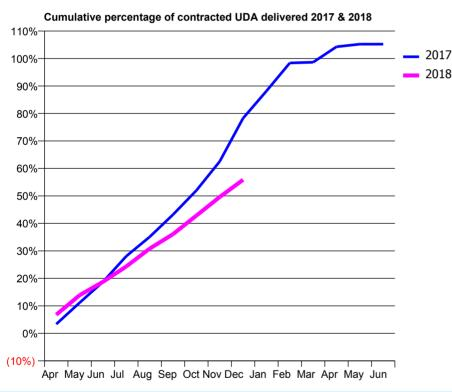
ACCESS*





2017

ACTIVITY



	Adjusted Scheduled Act	tivity (UDA)
Month	2017	2018
April	573	1,351
May	1,896	2,768
June	3,185	3,738
July	4,775	4,855
August	5,966	6,144
September	7,345	7,199
October	8,840	8,541
November	10,634	9,894
December	13,308	11,139
January	14,984	
February	16,721	_
March	16,766	
April	17,726	
May	17,884	
June	17,884	

4071211						
	Quantity	Base Number	Contract	AT	Region	England
% of FP17s for the same patient ID Re-attending within 3 months - Children	85	1,291	6.6%	9.2%	11.5%	12.0%
% of FP17s for the same patient ID Re-attending within 3 months - Adults	784	5,275	14.9%	13.4%	15.8%	15.9%
% of FP17s for the same patient ID Re-attending between 3 & 9 months - Children	769	1,291	59.6%	61.6%	60.5%	58.0%
% of FP17s for the same patient ID Re-attending between 3 & 9 months - Adults	2,561	5,275	48.5%	52.1%	51.8%	50.5%
% of FP17s for Band 1 Urgent Courses	614	6,148	10.0%	8.0%	9.5%	9.0%
% of FP17s Relating to Free Repair or Replacements	160	6,148	2.6%	0.8%	0.7%	0.8%
% of FP17s Relating to Continuations	1	6,148	0.0%	1.0%	1.0%	1.1%
% of Patients satisfied with the dentistry they have received	11	14	78.6%	92.7%	92.1%	91.5%
% of Patients satisfied with the time they had to wait for an appointment	12	14	85.7%	87.6%	88.3%	87.9%

^{*} This is based on patients treated on this contract for their most recent course of treatment.
Figures in italics indicate the base number of FP17s or Patient Questionnaire responses are less than 100. N/A is shown where the base number of responses is less than 10 during the period. % is calculated as Quantity/Base number*100

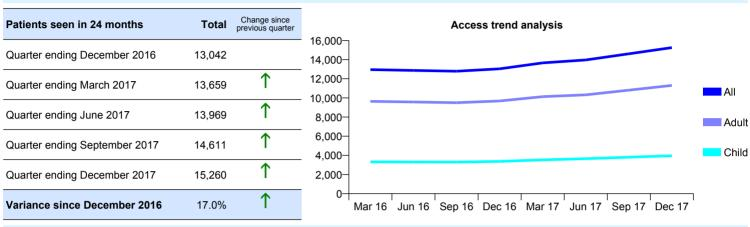


Q64 - Vital Signs At a Glance Contract Report for 125385/0007 - December 2017

Name or company name	Dr Michael Frain Ltd
Contract type name	GDS Contract
Purpose of contract	General
Contract start date	01/01/2010
Contract end date	_

17/18 Contracted general activity (UDA)	40,927
Carry forward general activity (UDA)	0
17/18 Contracted orthodontic activity (UOA)	0
Carry forward orthodontic activity (UOA)	0
Baseline contract value	£1,202,883.30

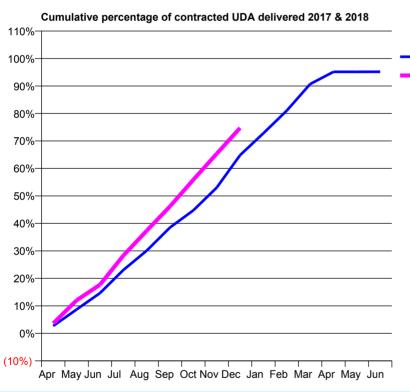
ACCESS*



2017

2018

ACTIVITY



	Adjusted Scheduled Act	tivity (UDA)
Month	2017	2018
April	1,107	1,499
May	3,562	4,922
June	5,996	7,249
July	9,431	11,577
August	12,313	15,276
September	15,769	18,917
October	18,322	22,875
November	21,705	26,753
December	26,534	30,581
January	29,801	
February	33,170	
March	37,117	
April	38,935	
May	38,942	
June	38,948	

COALITI						
	Quantity	Base Number	Contract	AT	Region	England
% of FP17s for the same patient ID Re-attending within 3 months - Children	265	4,686	5.7%	9.2%	11.5%	12.0%
% of FP17s for the same patient ID Re-attending within 3 months - Adults	1,148	11,628	9.9%	13.4%	15.8%	15.9%
% of FP17s for the same patient ID Re-attending between 3 & 9 months - Children	2,753	4,686	58.7%	61.6%	60.5%	58.0%
% of FP17s for the same patient ID Re-attending between 3 & 9 months - Adults	5,289	11,628	45.5%	52.1%	51.8%	50.5%
% of FP17s for Band 1 Urgent Courses	777	15,547	5.0%	8.0%	9.5%	9.0%
% of FP17s Relating to Free Repair or Replacements	117	15,547	0.8%	0.8%	0.7%	0.8%
% of FP17s Relating to Continuations	56	15,547	0.4%	1.0%	1.0%	1.1%
% of Patients satisfied with the dentistry they have received	48	52	92.3%	92.7%	92.1%	91.5%
% of Patients satisfied with the time they had to wait for an appointment	49	52	94.2%	87.6%	88.3%	87.9%



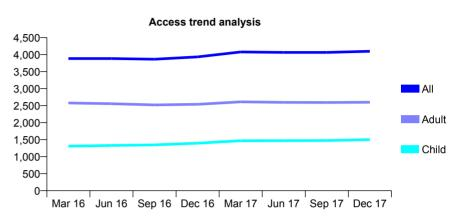
Q64 - Vital Signs At a Glance Contract Report for 125601/0001 - December 2017

Name or company name	Amesbury Dental Care
Contract type name	GDS Contract
Purpose of contract	General
Contract start date	01/04/2013
Contract end date	

17/18 Contracted general activity (UDA)	10,000
Carry forward general activity (UDA)	-144
17/18 Contracted orthodontic activity (UOA)	0
Carry forward orthodontic activity (UOA)	0
Baseline contract value	£263,586.17

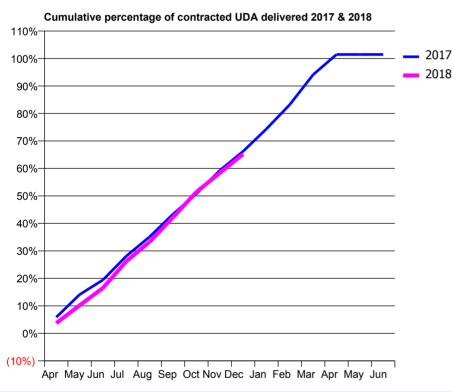
ACCESS*





2017

ACTIVITY



	Adjusted Scheduled Acti	vity (UDA)
Month	2017	2018
April	586	373
May	1,411	1,017
June	1,946	1,651
July	2,810	2,622
August	3,516	3,331
September	4,339	4,220
October	5,075	5,141
November	5,925	5,833
December	6,621	6,519
January	7,437	
February	8,323	
March	9,411	
April	10,144	
May	10,144	
June	10,144	

Q0712111						
	Quantity	Base Number	Contract	AT	Region	England
% of FP17s for the same patient ID Re-attending within 3 months - Children	50	1,419	3.5%	9.2%	11.5%	12.0%
% of FP17s for the same patient ID Re-attending within 3 months - Adults	126	2,016	6.3%	13.4%	15.8%	15.9%
% of FP17s for the same patient ID Re-attending between 3 & 9 months - Children	866	1,419	61.0%	61.6%	60.5%	58.0%
% of FP17s for the same patient ID Re-attending between 3 & 9 months - Adults	712	2,016	35.3%	52.1%	51.8%	50.5%
% of FP17s for Band 1 Urgent Courses	87	3,228	2.7%	8.0%	9.5%	9.0%
% of FP17s Relating to Free Repair or Replacements	9	3,228	0.3%	0.8%	0.7%	0.8%
% of FP17s Relating to Continuations	31	3,228	1.0%	1.0%	1.0%	1.1%
% of Patients satisfied with the dentistry they have received	5	6	N/A	92.7%	92.1%	91.5%
% of Patients satisfied with the time they had to wait for an appointment	6	6	N/A	87.6%	88.3%	87.9%

^{*} This is based on patients treated on this contract for their most recent course of treatment.
Figures in italics indicate the base number of FP17s or Patient Questionnaire responses are less than 100. N/A is shown where the base number of responses is less than 10 during the period. % is calculated as Quantity/Base number*100

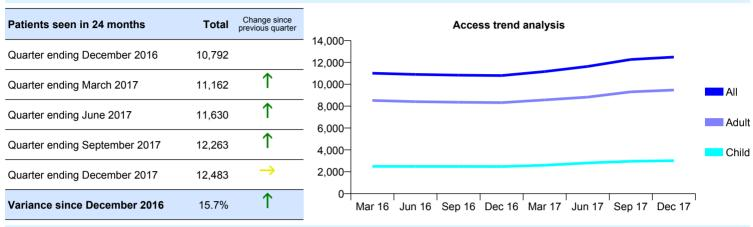


Q64 - Vital Signs At a Glance Contract Report for 126004/0001 - December 2017

Name or company name	Rodericks Dental Ltd
Contract type name	GDS Contract
Purpose of contract	General
Contract start date	23/10/2008
Contract end date	

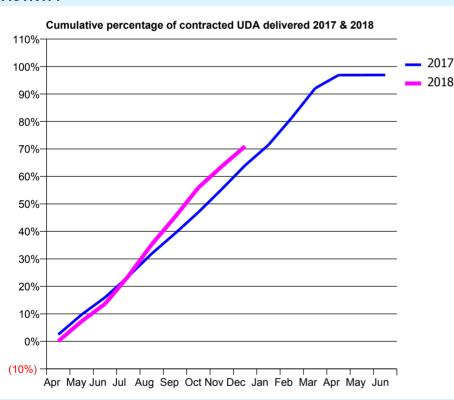
17/18 Contracted general activity (UDA)	32,000
Carry forward general activity (UDA)	987
17/18 Contracted orthodontic activity (UOA)	0
Carry forward orthodontic activity (UOA)	0
Baseline contract value	£737,312.85

ACCESS*



2017

ACTIVITY



	Adjusted Scheduled Activity (UDA)			
Month	2017	2018		
April	785	23		
May	3,117	2,332		
June	5,117	4,357		
July	7,549	7,587		
August	10,211	11,289		
September	12,563	14,490		
October	15,030	17,898		
November	17,709	20,362		
December	20,490	22,709		
January	22,863			
February	26,031			
March	29,457			
April	30,996			
May	31,006			
June	31,013			

QUALITY

COALITI						
	Quantity	Base Number	Contract	AT	Region	England
% of FP17s for the same patient ID Re-attending within 3 months - Children	244	3,215	7.6%	9.2%	11.5%	12.0%
% of FP17s for the same patient ID Re-attending within 3 months - Adults	1,426	9,546	14.9%	13.4%	15.8%	15.9%
% of FP17s for the same patient ID Re-attending between 3 & 9 months - Children	1,705	3,215	53.0%	61.6%	60.5%	58.0%
% of FP17s for the same patient ID Re-attending between 3 & 9 months - Adults	4,328	9,546	45.3%	52.1%	51.8%	50.5%
% of FP17s for Band 1 Urgent Courses	1,616	12,144	13.3%	8.0%	9.5%	9.0%
% of FP17s Relating to Free Repair or Replacements	99	12,144	0.8%	0.8%	0.7%	0.8%
% of FP17s Relating to Continuations	31	12,144	0.3%	1.0%	1.0%	1.1%
% of Patients satisfied with the dentistry they have received	21	21	100.0%	92.7%	92.1%	91.5%
% of Patients satisfied with the time they had to wait for an appointment	16	21	76.2%	87.6%	88.3%	87.9%

* This is based on patients treated on this contract for their most recent course of treatment.
Figures in italics indicate the base number of FP17s or Patient Questionnaire responses are less than 100. N/A is shown where the base number of responses is less than 10 during the period. % is calculated as Quantity/Base number*100



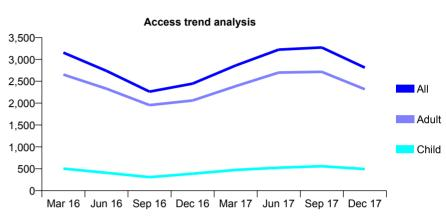
Q64 - Vital Signs At a Glance Contract Report for 126888/0001 - December 2017

Name or company name	Mr Jiten Doshi
Contract type name	GDS Contract
Purpose of contract	General
Contract start date	01/05/2013
Contract end date	

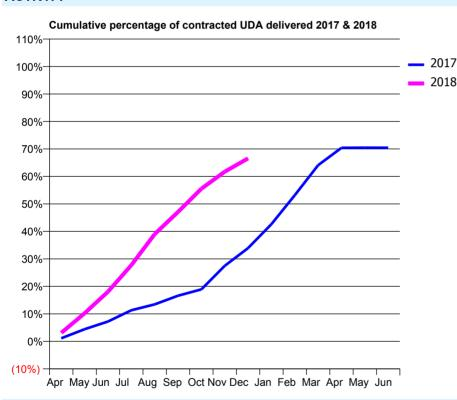
17/18 Contracted general activity (UDA)	8,294
Carry forward general activity (UDA)	0
17/18 Contracted orthodontic activity (UOA)	0
Carry forward orthodontic activity (UOA)	0
Baseline contract value	£177,632.93

ACCESS*





ACTIVITY



Adjusted Scheduled Activity (UDA)			
Month	2017	2018	
April	93	257	
May	367	848	
June	599	1,498	
July	938	2,299	
August	1,117	3,236	
September	1,379	3,906	
October	1,569	4,605	
November	2,279	5,119	
December	2,814	5,523	
January	3,538		
February	4,410		
March	5,317		
April	5,839		
May	5,844		
June	5,842		

Q0/12.1.						
	Quantity	Base Number	Contract	AT	Region	England
% of FP17s for the same patient ID Re-attending within 3 months - Children	34	607	5.6%	9.2%	11.5%	12.0%
% of FP17s for the same patient ID Re-attending within 3 months - Adults	342	2,879	11.9%	13.4%	15.8%	15.9%
% of FP17s for the same patient ID Re-attending between 3 & 9 months - Children	227	607	37.4%	61.6%	60.5%	58.0%
% of FP17s for the same patient ID Re-attending between 3 & 9 months - Adults	872	2,879	30.3%	52.1%	51.8%	50.5%
% of FP17s for Band 1 Urgent Courses	455	3,260	14.0%	8.0%	9.5%	9.0%
% of FP17s Relating to Free Repair or Replacements	7	3,260	0.2%	0.8%	0.7%	0.8%
% of FP17s Relating to Continuations	1	3,260	0.0%	1.0%	1.0%	1.1%
% of Patients satisfied with the dentistry they have received	7	7	N/A	92.7%	92.1%	91.5%
% of Patients satisfied with the time they had to wait for an appointment	7	7	N/A	87.6%	88.3%	87.9%

^{*} This is based on patients treated on this contract for their most recent course of treatment.
Figures in italics indicate the base number of FP17s or Patient Questionnaire responses are less than 100. N/A is shown where the base number of responses is less than 10 during the period. % is calculated as Quantity/Base number*100



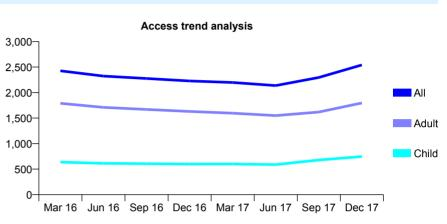
Q64 - Vital Signs At a Glance Contract Report for 132578/0001 - December 2017

Name or company name	The White Horse Dental Practice
Contract type name	PDS Contract
Purpose of contract	General
Contract start date	01/07/2009
Contract end date	26/06/2019

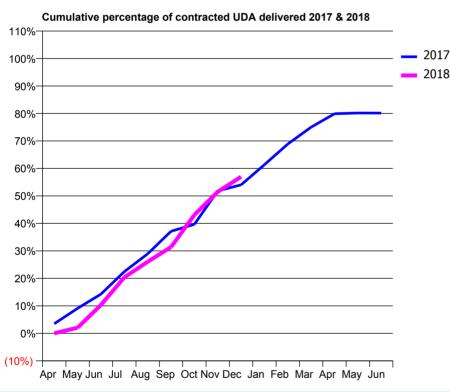
17/18 Contracted general activity (UDA)	9,483
Carry forward general activity (UDA)	0
17/18 Contracted orthodontic activity (UOA)	0
Carry forward orthodontic activity (UOA)	0
Baseline contract value	£239,180.04

ACCESS*





ACTIVITY



	Adjusted Scheduled Acti	vity (UDA)
Month	2017	2018
April	342	0
May	887	198
June	1,388	982
July	2,183	1,933
August	2,815	2,470
September	3,613	2,976
October	3,857	4,087
November	5,040	4,881
December	5,255	5,405
January	5,966	
February	6,698	
March	7,296	
April	7,768	
May	7,795	
June	7,792	

Q0/12.1.						
	Quantity	Base Number	Contract	AT	Region	England
% of FP17s for the same patient ID Re-attending within 3 months - Children	53	799	6.6%	9.2%	11.5%	12.0%
% of FP17s for the same patient ID Re-attending within 3 months - Adults	302	1,892	16.0%	13.4%	15.8%	15.9%
% of FP17s for the same patient ID Re-attending between 3 & 9 months - Children	406	799	50.8%	61.6%	60.5%	58.0%
% of FP17s for the same patient ID Re-attending between 3 & 9 months - Adults	935	1,892	49.4%	52.1%	51.8%	50.5%
% of FP17s for Band 1 Urgent Courses	176	2,506	7.0%	8.0%	9.5%	9.0%
% of FP17s Relating to Free Repair or Replacements	6	2,506	0.2%	0.8%	0.7%	0.8%
% of FP17s Relating to Continuations	9	2,506	0.4%	1.0%	1.0%	1.1%
% of Patients satisfied with the dentistry they have received	11	11	100.0%	92.7%	92.1%	91.5%
% of Patients satisfied with the time they had to wait for an appointment	10	11	90.9%	87.6%	88.3%	87.9%

^{*} This is based on patients treated on this contract for their most recent course of treatment.
Figures in italics indicate the base number of FP17s or Patient Questionnaire responses are less than 100. N/A is shown where the base number of responses is less than 10 during the period. % is calculated as Quantity/Base number*100

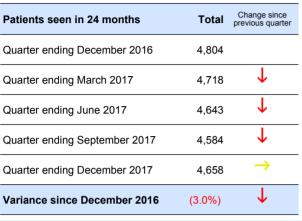


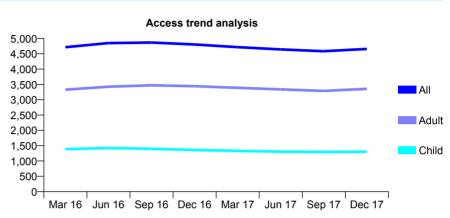
Q64 - Vital Signs At a Glance Contract Report for 134333/0001 - December 2017

Name or company name	Chantry Dental Practice
Contract type name	GDS Contract
Purpose of contract	General
Contract start date	01/04/2006
Contract end date	

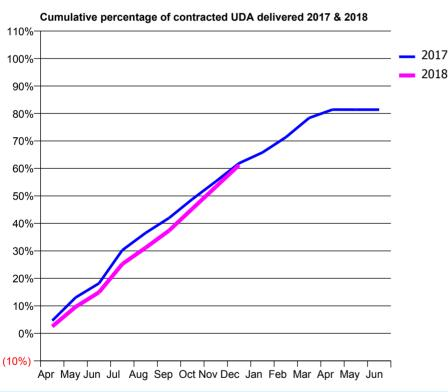
17/18 Contracted general activity (UDA)	13,445
Carry forward general activity (UDA)	0
17/18 Contracted orthodontic activity (UOA)	0
Carry forward orthodontic activity (UOA)	0
Baseline contract value	£361,911.76

ACCESS*





ACTIVITY



	Adjusted Scheduled Activ	ity (UDA)
Month	2017	2018
April	623	338
May	1,754	1,297
June	2,444	2,010
July	4,070	3,391
August	4,914	4,192
September	5,644	5,025
October	6,566	6,099
November	7,427	7,164
December	8,321	8,231
January	8,847	
February	9,591	_
March	10,537	
April	10,943	
May	10,940	
June	10,940	

40712111						
	Quantity	Base Number	Contract	AT	Region	England
% of FP17s for the same patient ID Re-attending within 3 months - Children	79	1,386	5.7%	9.2%	11.5%	12.0%
% of FP17s for the same patient ID Re-attending within 3 months - Adults	371	2,975	12.5%	13.4%	15.8%	15.9%
% of FP17s for the same patient ID Re-attending between 3 & 9 months - Children	707	1,386	51.0%	61.6%	60.5%	58.0%
% of FP17s for the same patient ID Re-attending between 3 & 9 months - Adults	1,227	2,975	41.2%	52.1%	51.8%	50.5%
% of FP17s for Band 1 Urgent Courses	296	4,169	7.1%	8.0%	9.5%	9.0%
% of FP17s Relating to Free Repair or Replacements	23	4,169	0.6%	0.8%	0.7%	0.8%
% of FP17s Relating to Continuations	82	4,169	2.0%	1.0%	1.0%	1.1%
% of Patients satisfied with the dentistry they have received	19	19	100.0%	92.7%	92.1%	91.5%
% of Patients satisfied with the time they had to wait for an appointment	18	19	94.7%	87.6%	88.3%	87.9%



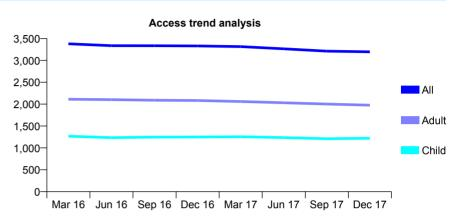
Q64 - Vital Signs At a Glance Contract Report for 135011/0001 - December 2017

Name or company name	Wylye Valley Dentistry Limited
Contract type name	GDS Contract
Purpose of contract	General
Contract start date	01/04/2008
Contract end date	

17/18 Contracted general activity (UDA)	7,374
Carry forward general activity (UDA)	27
17/18 Contracted orthodontic activity (UOA)	0
Carry forward orthodontic activity (UOA)	0
Baseline contract value	£171,050.40

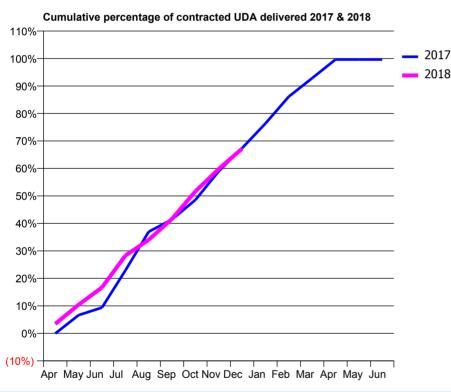
ACCESS*





2017

ACTIVITY



	Adjusted Scheduled Activ	rity (UDA)
Month	2017	2018
April	-6	254
May	490	769
June	691	1,230
July	1,684	2,085
August	2,727	2,508
September	3,055	3,072
October	3,579	3,808
November	4,350	4,410
December	4,969	4,956
January	5,630	
February	6,352	
March	6,846	
April	7,347	
May	7,347	
June	7,347	

4071211						
	Quantity	Base Number	Contract	AT	Region	England
% of FP17s for the same patient ID Re-attending within 3 months - Children	178	1,608	11.1%	9.2%	11.5%	12.0%
% of FP17s for the same patient ID Re-attending within 3 months - Adults	288	2,206	13.1%	13.4%	15.8%	15.9%
% of FP17s for the same patient ID Re-attending between 3 & 9 months - Children	1,076	1,608	66.9%	61.6%	60.5%	58.0%
% of FP17s for the same patient ID Re-attending between 3 & 9 months - Adults	1,537	2,206	69.7%	52.1%	51.8%	50.5%
% of FP17s for Band 1 Urgent Courses	181	2,741	6.6%	8.0%	9.5%	9.0%
% of FP17s Relating to Free Repair or Replacements	14	2,741	0.5%	0.8%	0.7%	0.8%
% of FP17s Relating to Continuations	15	2,741	0.5%	1.0%	1.0%	1.1%
% of Patients satisfied with the dentistry they have received	4	4	N/A	92.7%	92.1%	91.5%
% of Patients satisfied with the time they had to wait for an appointment	4	4	N/A	87.6%	88.3%	87.9%

^{*} This is based on patients treated on this contract for their most recent course of treatment.
Figures in italics indicate the base number of FP17s or Patient Questionnaire responses are less than 100. N/A is shown where the base number of responses is less than 10 during the period. % is calculated as Quantity/Base number*100

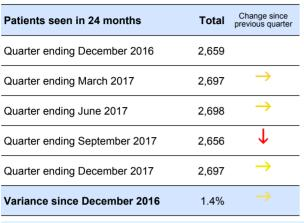


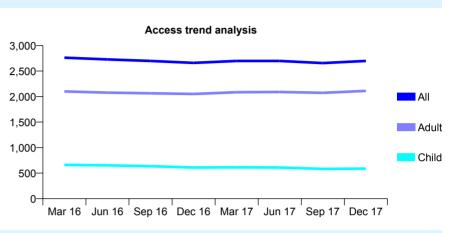
Q64 - Vital Signs At a Glance Contract Report for 135232/0001 - December 2017

Name or company name	Kennet River Dental Practice
Contract type name	PDS Contract
Purpose of contract	General
Contract start date	01/01/2009
Contract end date	01/01/2019

17/18 Contracted general activity (UDA)	7,696
Carry forward general activity (UDA)	153
17/18 Contracted orthodontic activity (UOA)	0
Carry forward orthodontic activity (UOA)	0
Baseline contract value	£176,326.93

ACCESS*

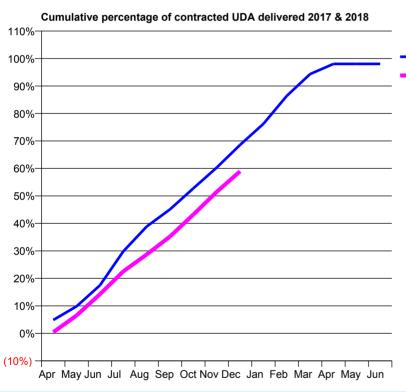




2017

2018

ACTIVITY



	Adjusted Scheduled Activ	vity (UDA)
Month	2017	2018
April	374	33
May	758	501
June	1,346	1,097
July	2,297	1,736
August	2,992	2,209
September	3,472	2,710
October	4,061	3,328
November	4,641	3,962
December	5,277	4,536
January	5,867	
February	6,650	
March	7,260	
April	7,544	
May	7,543	
June	7,543	

Q0/12/11						
	Quantity	Base Number	Contract	AT	Region	England
% of FP17s for the same patient ID Re-attending within 3 months - Children	45	707	6.4%	9.2%	11.5%	12.0%
% of FP17s for the same patient ID Re-attending within 3 months - Adults	192	2,105	9.1%	13.4%	15.8%	15.9%
% of FP17s for the same patient ID Re-attending between 3 & 9 months - Children	526	707	74.4%	61.6%	60.5%	58.0%
% of FP17s for the same patient ID Re-attending between 3 & 9 months - Adults	1,219	2,105	57.9%	52.1%	51.8%	50.5%
% of FP17s for Band 1 Urgent Courses	193	2,691	7.2%	8.0%	9.5%	9.0%
% of FP17s Relating to Free Repair or Replacements	24	2,691	0.9%	0.8%	0.7%	0.8%
% of FP17s Relating to Continuations	2	2,691	0.1%	1.0%	1.0%	1.1%
% of Patients satisfied with the dentistry they have received	7	7	N/A	92.7%	92.1%	91.5%
% of Patients satisfied with the time they had to wait for an appointment	6	7	N/A	87.6%	88.3%	87.9%



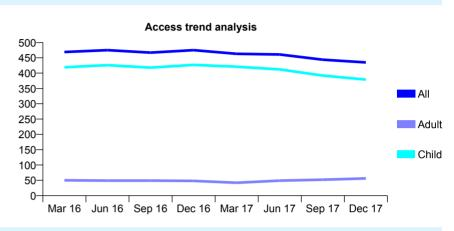
Q64 - Vital Signs At a Glance Contract Report for 135240/0001 - December 2017

Name or company name	Old College Dental Surgery
Contract type name	GDS Contract
Purpose of contract	General
Contract start date	01/04/2006
Contract end date	

17/18 Contracted general activity (UDA)	1,111
Carry forward general activity (UDA)	9
17/18 Contracted orthodontic activity (UOA)	0
Carry forward orthodontic activity (UOA)	0
Baseline contract value	£25,094.98

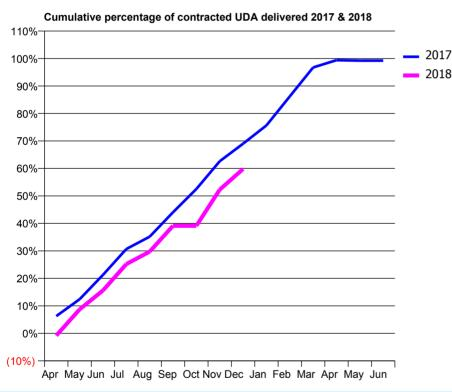
ACCESS*

Patients seen in 24 months	Total	Change since previous quarter
Quarter ending December 2016	475	
Quarter ending March 2017	463	1
Quarter ending June 2017	461	\rightarrow
Quarter ending September 2017	444	→
Quarter ending December 2017	435	→
Variance since December 2016	(8.4%)	\



2017

ACTIVITY



	Adjusted Scheduled Act	ivity (UDA)
Month	2017	2018
April	70	-9
May	138	97
June	236	174
July	341	280
August	391	330
September	489	435
October	584	435
November	696	581
December	767	664
January	840	
February	958	
March	1,075	
April	1,104	
May	1,102	
June	1,102	

	Quantity	Base Number	Contract	AT	Region	England
% of FP17s for the same patient ID Re-attending within 3 months - Children	40	571	7.0%	9.2%	11.5%	12.0%
% of FP17s for the same patient ID Re-attending within 3 months - Adults	0	2	0.0%	13.4%	15.8%	15.9%
% of FP17s for the same patient ID Re-attending between 3 & 9 months - Children	448	571	78.5%	61.6%	60.5%	58.0%
% of FP17s for the same patient ID Re-attending between 3 & 9 months - Adults	2	2	100.0%	52.1%	51.8%	50.5%
% of FP17s for Band 1 Urgent Courses	27	548	4.9%	8.0%	9.5%	9.0%
% of FP17s Relating to Free Repair or Replacements	0	548	0.0%	0.8%	0.7%	0.8%
% of FP17s Relating to Continuations	0	548	0.0%	1.0%	1.0%	1.1%
% of Patients satisfied with the dentistry they have received	2	2	N/A	92.7%	92.1%	91.5%
% of Patients satisfied with the time they had to wait for an appointment	2	2	N/A	87.6%	88.3%	87.9%

^{*} This is based on patients treated on this contract for their most recent course of treatment.
Figures in italics indicate the base number of FP17s or Patient Questionnaire responses are less than 100. N/A is shown where the base number of responses is less than 10 during the period. % is calculated as Quantity/Base number*100



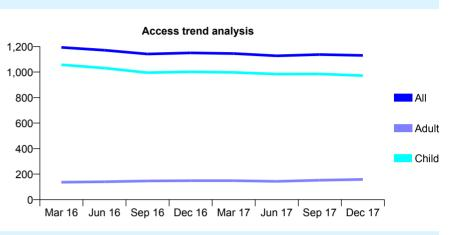
Q64 - Vital Signs At a Glance Contract Report for 135801/0001 - December 2017

Name or company name	Williams & Sanghera Dental Practice
Contract type name	GDS Contract
Purpose of contract	General
Contract start date	01/04/2006
Contract end date	

17/18 Contracted general activity (UDA)	2,487
Carry forward general activity (UDA)	0
17/18 Contracted orthodontic activity (UOA)	0
Carry forward orthodontic activity (UOA)	0
Baseline contract value	£60,132.45

ACCESS*

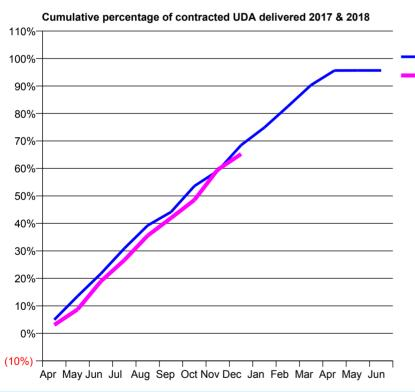




2017

2018

ACTIVITY



	Adjusted Scheduled Ac	tivity (UDA)
Month	2017	2018
April	123	76
May	337	217
June	541	472
July	769	662
August	976	884
September	1,098	1,044
October	1,333	1,207
November	1,470	1,481
December	1,703	1,623
January	1,863	
February	2,053	
March	2,247	
April	2,378	
May	2,379	
June	2,379	

40712111						
	Quantity	Base Number	Contract	AT	Region	England
% of FP17s for the same patient ID Re-attending within 3 months - Children	78	1,287	6.1%	9.2%	11.5%	12.0%
% of FP17s for the same patient ID Re-attending within 3 months - Adults	0	0	N/A	13.4%	15.8%	15.9%
% of FP17s for the same patient ID Re-attending between 3 & 9 months - Children	894	1,287	69.5%	61.6%	60.5%	58.0%
% of FP17s for the same patient ID Re-attending between 3 & 9 months - Adults	0	0	N/A	52.1%	51.8%	50.5%
% of FP17s for Band 1 Urgent Courses	29	1,196	2.4%	8.0%	9.5%	9.0%
% of FP17s Relating to Free Repair or Replacements	0	1,196	0.0%	0.8%	0.7%	0.8%
% of FP17s Relating to Continuations	0	1,196	0.0%	1.0%	1.0%	1.1%
% of Patients satisfied with the dentistry they have received	0	1	N/A	92.7%	92.1%	91.5%
% of Patients satisfied with the time they had to wait for an appointment	0	1	N/A	87.6%	88.3%	87.9%



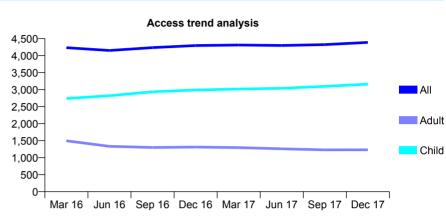
Q64 - Vital Signs At a Glance Contract Report for 136441/0001 - December 2017

Name or company name	Priory Vale Partnership
Contract type name	GDS Contract
Purpose of contract	General
Contract start date	01/03/2013
Contract end date	

17/18 Contracted general activity (UDA)	10,467
Carry forward general activity (UDA)	167
17/18 Contracted orthodontic activity (UOA)	0
Carry forward orthodontic activity (UOA)	0
Baseline contract value	£259,481.38

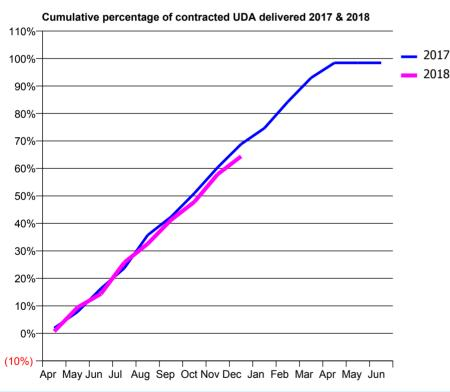
ACCESS*





2017

ACTIVITY



	Adjusted Scheduled Act	tivity (UDA)
Month	2017	2018
April	203	78
May	821	990
June	1,707	1,505
July	2,484	2,698
August	3,741	3,411
September	4,435	4,319
October	5,336	5,009
November	6,325	6,061
December	7,204	6,740
January	7,815	
February	8,817	
March	9,732	
April	10,301	
May	10,300	
June	10,300	

40712111						
	Quantity	Base Number	Contract	AT	Region	England
% of FP17s for the same patient ID Re-attending within 3 months - Children	174	3,186	5.5%	9.2%	11.5%	12.0%
% of FP17s for the same patient ID Re-attending within 3 months - Adults	147	908	16.2%	13.4%	15.8%	15.9%
% of FP17s for the same patient ID Re-attending between 3 & 9 months - Children	1,825	3,186	57.3%	61.6%	60.5%	58.0%
% of FP17s for the same patient ID Re-attending between 3 & 9 months - Adults	381	908	42.0%	52.1%	51.8%	50.5%
% of FP17s for Band 1 Urgent Courses	317	3,850	8.2%	8.0%	9.5%	9.0%
% of FP17s Relating to Free Repair or Replacements	0	3,850	0.0%	0.8%	0.7%	0.8%
% of FP17s Relating to Continuations	0	3,850	0.0%	1.0%	1.0%	1.1%
% of Patients satisfied with the dentistry they have received	6	8	N/A	92.7%	92.1%	91.5%
% of Patients satisfied with the time they had to wait for an appointment	7	8	N/A	87.6%	88.3%	87.9%

^{*} This is based on patients treated on this contract for their most recent course of treatment.
Figures in italics indicate the base number of FP17s or Patient Questionnaire responses are less than 100. N/A is shown where the base number of responses is less than 10 during the period. % is calculated as Quantity/Base number*100



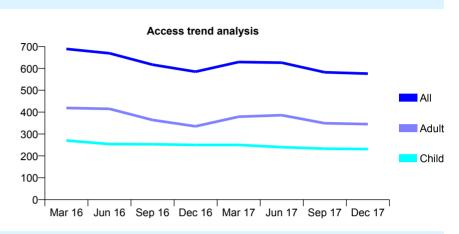
Q64 - Vital Signs At a Glance Contract Report for 136522/0001 - December 2017

Name or company name	Mr MJ Brown, Saltford Dental Practice
Contract type name	GDS Contract
Purpose of contract	General
Contract start date	30/05/2014
Contract end date	

17/18 Contracted general activity (UDA)	1,014
Carry forward general activity (UDA)	-20
17/18 Contracted orthodontic activity (UOA)	0
Carry forward orthodontic activity (UOA)	0
Baseline contract value	£26,253.70

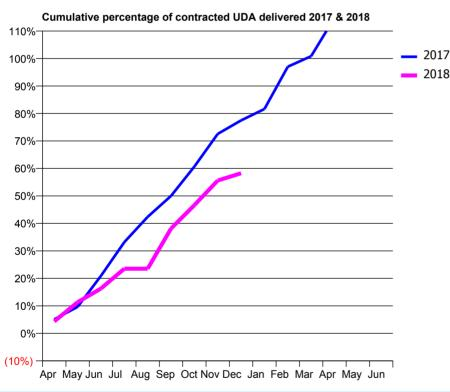
ACCESS*

Patients seen in 24 months	Total	Change since previous quarter
Quarter ending December 2016	585	
Quarter ending March 2017	629	1
Quarter ending June 2017	626	\rightarrow
Quarter ending September 2017	582	1
Quarter ending December 2017	576	1
Variance since December 2016	(1.5%)	1



2017

ACTIVITY



	Adjusted Scheduled A	ctivity (UDA)
Month	2017	2018
April	52	44
May	98	115
June	212	165
July	336	239
August	430	239
September	507	387
October	615	473
November	736	564
December	786	591
January	828	
February	984	
March	1,023	
April	1,164	
May	1,170	
June	1,171	

	Quantity	Base Number	Contract	AT	Region	England
% of FP17s for the same patient ID Re-attending within 3 months - Children	10	263	3.8%	9.2%	11.5%	12.0%
% of FP17s for the same patient ID Re-attending within 3 months - Adults	16	214	7.5%	13.4%	15.8%	15.9%
% of FP17s for the same patient ID Re-attending between 3 & 9 months - Children	165	263	62.7%	61.6%	60.5%	58.0%
% of FP17s for the same patient ID Re-attending between 3 & 9 months - Adults	112	214	52.3%	52.1%	51.8%	50.5%
% of FP17s for Band 1 Urgent Courses	19	387	4.9%	8.0%	9.5%	9.0%
% of FP17s Relating to Free Repair or Replacements	0	387	0.0%	0.8%	0.7%	0.8%
% of FP17s Relating to Continuations	0	387	0.0%	1.0%	1.0%	1.1%
% of Patients satisfied with the dentistry they have received	4	4	N/A	92.7%	92.1%	91.5%
% of Patients satisfied with the time they had to wait for an appointment	4	4	N/A	87.6%	88.3%	87.9%

^{*} This is based on patients treated on this contract for their most recent course of treatment.
Figures in italics indicate the base number of FP17s or Patient Questionnaire responses are less than 100. N/A is shown where the base number of responses is less than 10 during the period. % is calculated as Quantity/Base number*100

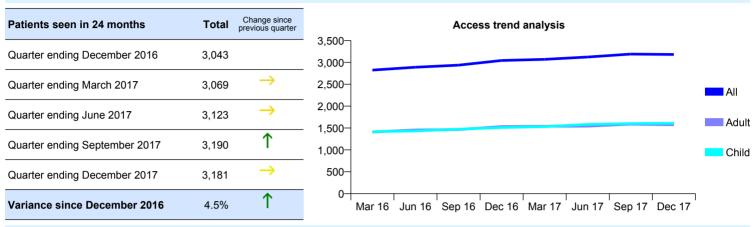


Q64 - Vital Signs At a Glance Contract Report for 137995/0001 - December 2017

Name or company name	Nelson Street Dental Practice Partnership
Contract type name	GDS Contract
Purpose of contract	General
Contract start date	01/04/2014
Contract end date	

17/18 Contracted general activity (UDA)	8.023
177 To Contracted general activity (ODA)	0,023
Carry forward general activity (UDA)	-86
17/18 Contracted orthodontic activity (UOA)	0
Carry forward orthodontic activity (UOA)	0
Baseline contract value	£187,355.52

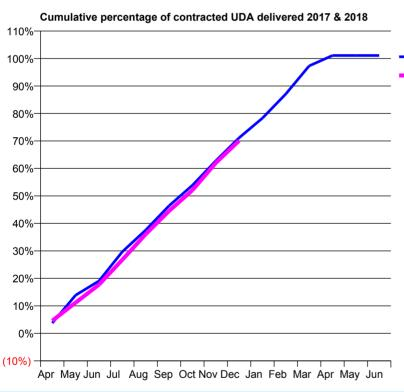
ACCESS*



2017

2018

ACTIVITY



Adjusted Scheduled Acti	vity (UDA)
2017	2018
301	368
1,114	897
1,529	1,420
2,382	2,148
3,015	2,893
3,724	3,573
4,321	4,176
5,034	4,972
5,707	5,624
6,282	
6,986	_
7,807	
8,109	
8,109	
8,109	
	301 1,114 1,529 2,382 3,015 3,724 4,321 5,034 5,707 6,282 6,986 7,807 8,109 8,109

COALITI						
	Quantity	Base Number	Contract	AT	Region	England
% of FP17s for the same patient ID Re-attending within 3 months - Children	108	1,870	5.8%	9.2%	11.5%	12.0%
% of FP17s for the same patient ID Re-attending within 3 months - Adults	290	1,448	20.0%	13.4%	15.8%	15.9%
% of FP17s for the same patient ID Re-attending between 3 & 9 months - Children	1,302	1,870	69.6%	61.6%	60.5%	58.0%
% of FP17s for the same patient ID Re-attending between 3 & 9 months - Adults	717	1,448	49.5%	52.1%	51.8%	50.5%
% of FP17s for Band 1 Urgent Courses	145	2,632	5.5%	8.0%	9.5%	9.0%
% of FP17s Relating to Free Repair or Replacements	0	2,632	0.0%	0.8%	0.7%	0.8%
% of FP17s Relating to Continuations	38	2,632	1.4%	1.0%	1.0%	1.1%
% of Patients satisfied with the dentistry they have received	3	3	N/A	92.7%	92.1%	91.5%
% of Patients satisfied with the time they had to wait for an appointment	3	3	N/A	87.6%	88.3%	87.9%



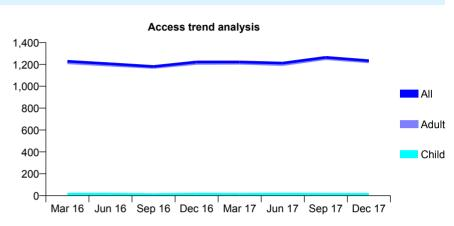
Q64 - Vital Signs At a Glance Contract Report for 138843/0001 - December 2017

Name or company name	BASDAC LLP
Contract type name	GDS Contract
Purpose of contract	General
Contract start date	01/04/2013
Contract end date	

17/18 Contracted general activity (UDA)	3,339
Carry forward general activity (UDA)	0
17/18 Contracted orthodontic activity (UOA)	0
Carry forward orthodontic activity (UOA)	0
Baseline contract value	£201,974.33

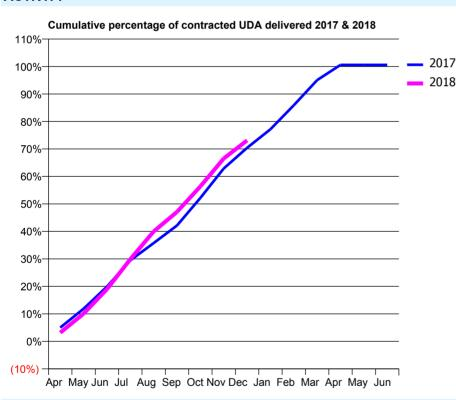
ACCESS*





2017

ACTIVITY



	Adjusted Scheduled Activ	ity (UDA)
Month	2017	2018
April	167	106
May	397	337
June	665	633
July	984	998
August	1,194	1,335
September	1,408	1,573
October	1,742	1,883
November	2,100	2,221
December	2,351	2,441
January	2,576	
February	2,868	
March	3,173	
April	3,358	
May	3,358	
June	3,358	

40712111						
	Quantity	Base Number	Contract	AT	Region	England
% of FP17s for the same patient ID Re-attending within 3 months - Children	0	11	0.0%	9.2%	11.5%	12.0%
% of FP17s for the same patient ID Re-attending within 3 months - Adults	2	877	0.2%	13.4%	15.8%	15.9%
% of FP17s for the same patient ID Re-attending between 3 & 9 months - Children	0	11	0.0%	61.6%	60.5%	58.0%
% of FP17s for the same patient ID Re-attending between 3 & 9 months - Adults	5	877	0.6%	52.1%	51.8%	50.5%
% of FP17s for Band 1 Urgent Courses	0	825	0.0%	8.0%	9.5%	9.0%
% of FP17s Relating to Free Repair or Replacements	0	825	0.0%	0.8%	0.7%	0.8%
% of FP17s Relating to Continuations	1	825	0.1%	1.0%	1.0%	1.1%
% of Patients satisfied with the dentistry they have received	3	3	N/A	92.7%	92.1%	91.5%
% of Patients satisfied with the time they had to wait for an appointment	2	3	N/A	87.6%	88.3%	87.9%

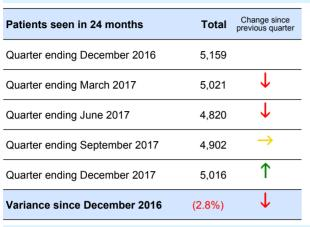


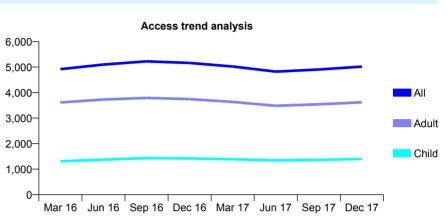
Q64 - Vital Signs At a Glance Contract Report for 141909/0001 - December 2017

Name or company name	Halton House Dental Centre
Contract type name	GDS Contract
Purpose of contract	General
Contract start date	01/04/2013
Contract end date	

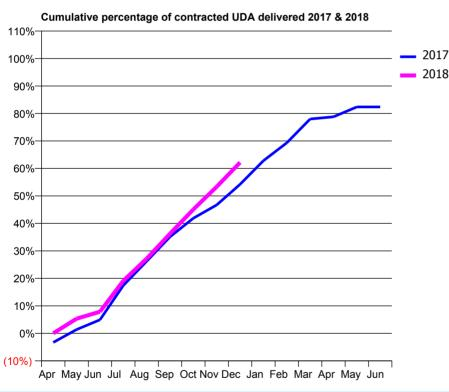
17/18 Contracted general activity (UDA)	14,628
Carry forward general activity (UDA)	0
17/18 Contracted orthodontic activity (UOA)	0
Carry forward orthodontic activity (UOA)	0
Baseline contract value	£384,015.63

ACCESS*





ACTIVITY



	Adjusted Scheduled Act	tivity (UDA)
Month	2017	2018
April	-486	0
May	204	784
June	721	1,152
July	2,551	2,800
August	3,840	3,979
September	5,137	5,306
October	6,127	6,598
November	6,835	7,805
December	7,933	9,095
January	9,190	
February	10,139	
March	11,407	
April	11,524	
May	12,049	
June	12,049	

Q0/12/11						
	Quantity	Base Number	Contract	AT	Region	England
% of FP17s for the same patient ID Re-attending within 3 months - Children	97	1,467	6.6%	9.2%	11.5%	12.0%
% of FP17s for the same patient ID Re-attending within 3 months - Adults	414	3,387	12.2%	13.4%	15.8%	15.9%
% of FP17s for the same patient ID Re-attending between 3 & 9 months - Children	795	1,467	54.2%	61.6%	60.5%	58.0%
% of FP17s for the same patient ID Re-attending between 3 & 9 months - Adults	1,693	3,387	50.0%	52.1%	51.8%	50.5%
% of FP17s for Band 1 Urgent Courses	410	4,606	8.9%	8.0%	9.5%	9.0%
% of FP17s Relating to Free Repair or Replacements	18	4,606	0.4%	0.8%	0.7%	0.8%
% of FP17s Relating to Continuations	38	4,606	0.8%	1.0%	1.0%	1.1%
% of Patients satisfied with the dentistry they have received	10	11	90.9%	92.7%	92.1%	91.5%
% of Patients satisfied with the time they had to wait for an appointment	9	11	81.8%	87.6%	88.3%	87.9%

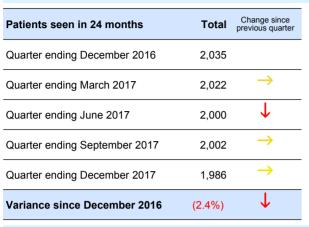


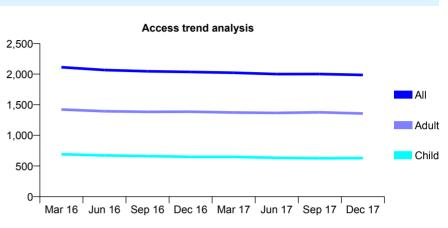
Q64 - Vital Signs At a Glance Contract Report for 146420/0001 - December 2017

Name or company name	North Way Dental Practice Ltd
Contract type name	GDS Contract
Purpose of contract	General
Contract start date	01/07/2012
Contract end date	

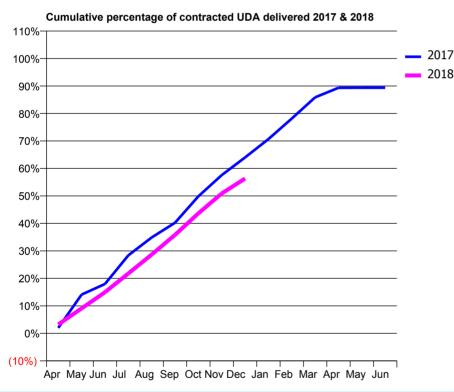
17/18 Contracted general activity (UDA)	6,184
Carry forward general activity (UDA)	0
17/18 Contracted orthodontic activity (UOA)	0
Carry forward orthodontic activity (UOA)	0
Baseline contract value	£223,604.32

ACCESS*





ACTIVITY



	Adjusted Scheduled Activi	ty (UDA)
Month	2017	2018
April	124	200
May	872	562
June	1,111	925
July	1,755	1,347
August	2,157	1,773
September	2,489	2,216
October	3,083	2,701
November	3,561	3,147
December	3,957	3,484
January	4,370	
February	4,832	
March	5,310	
April	5,525	
May	5,526	
June	5,527	

Q0/12.1.						
	Quantity	Base Number	Contract	AT	Region	England
% of FP17s for the same patient ID Re-attending within 3 months - Children	38	721	5.3%	9.2%	11.5%	12.0%
% of FP17s for the same patient ID Re-attending within 3 months - Adults	195	1,472	13.2%	13.4%	15.8%	15.9%
% of FP17s for the same patient ID Re-attending between 3 & 9 months - Children	507	721	70.3%	61.6%	60.5%	58.0%
% of FP17s for the same patient ID Re-attending between 3 & 9 months - Adults	974	1,472	66.2%	52.1%	51.8%	50.5%
% of FP17s for Band 1 Urgent Courses	74	2,061	3.6%	8.0%	9.5%	9.0%
% of FP17s Relating to Free Repair or Replacements	2	2,061	0.1%	0.8%	0.7%	0.8%
% of FP17s Relating to Continuations	9	2,061	0.4%	1.0%	1.0%	1.1%
% of Patients satisfied with the dentistry they have received	1	2	N/A	92.7%	92.1%	91.5%
% of Patients satisfied with the time they had to wait for an appointment	1	2	N/A	87.6%	88.3%	87.9%

^{*} This is based on patients treated on this contract for their most recent course of treatment.
Figures in italics indicate the base number of FP17s or Patient Questionnaire responses are less than 100. N/A is shown where the base number of responses is less than 10 during the period. % is calculated as Quantity/Base number*100



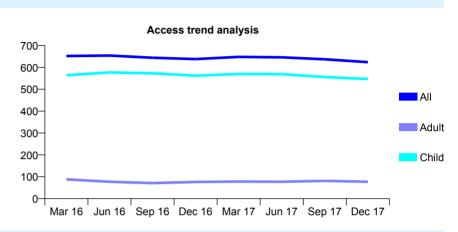
Q64 - Vital Signs At a Glance Contract Report for 147567/0001 - December 2017

Name or company name	Stonehouse Dental Practice
Contract type name	GDS Contract
Purpose of contract	General
Contract start date	01/11/2012
Contract end date	

17/18 Contracted general activity (UDA)	970
Carry forward general activity (UDA)	-19
17/18 Contracted orthodontic activity (UOA)	0
Carry forward orthodontic activity (UOA)	0
Baseline contract value	£22,169.05

ACCESS*

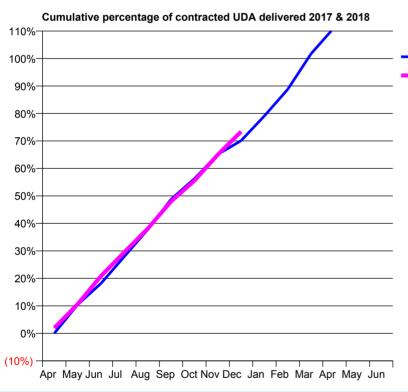
Patients seen in 24 months	Total	Change since previous quarter
Quarter ending December 2016	638	
Quarter ending March 2017	648	\rightarrow
Quarter ending June 2017	646	\rightarrow
Quarter ending September 2017	637	\
Quarter ending December 2017	624	\
Variance since December 2016	(2.2%)	1



2017

2018

ACTIVITY



Adjusted Scheduled Activity (UDA)			
Month	2017	2018	
April	0	19	
May	101	103	
June	176	202	
July	271	286	
August	366	369	
September	473	465	
October	546	539	
November	631	630	
December	680	712	
January	768		
February	861		
March	987		
April	1,080		
May	1,089		
June	1,089		

Q0712111						
	Quantity	Base Number	Contract	AT	Region	England
% of FP17s for the same patient ID Re-attending within 3 months - Children	39	601	6.5%	9.2%	11.5%	12.0%
% of FP17s for the same patient ID Re-attending within 3 months - Adults	2	32	6.3%	13.4%	15.8%	15.9%
% of FP17s for the same patient ID Re-attending between 3 & 9 months - Children	360	601	59.9%	61.6%	60.5%	58.0%
% of FP17s for the same patient ID Re-attending between 3 & 9 months - Adults	20	32	62.5%	52.1%	51.8%	50.5%
% of FP17s for Band 1 Urgent Courses	15	559	2.7%	8.0%	9.5%	9.0%
% of FP17s Relating to Free Repair or Replacements	0	559	0.0%	0.8%	0.7%	0.8%
% of FP17s Relating to Continuations	0	559	0.0%	1.0%	1.0%	1.1%
% of Patients satisfied with the dentistry they have received	1	1	N/A	92.7%	92.1%	91.5%
% of Patients satisfied with the time they had to wait for an appointment	1	1	N/A	87.6%	88.3%	87.9%

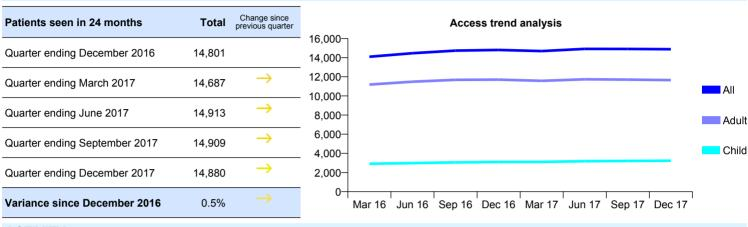


Q64 - Vital Signs At a Glance Contract Report for 147575/0001 - December 2017

Name or company name	Oriel Villas Dental Surgery
Contract type name	GDS Contract
Purpose of contract	General
Contract start date	01/09/2010
Contract end date	

17/18 Contracted general activity (UDA)	35,818
Carry forward general activity (UDA)	412
17/18 Contracted orthodontic activity (UOA)	0
Carry forward orthodontic activity (UOA)	0
Baseline contract value	£859,772.03

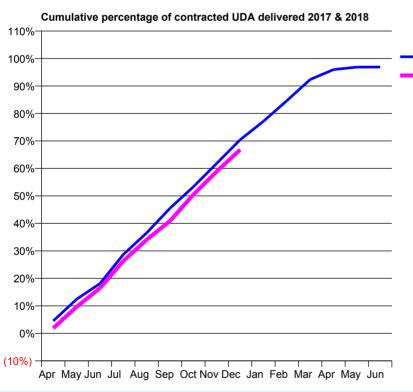
ACCESS*



2017

2018

ACTIVITY



Adjusted Scheduled Activity (UDA)			
Month	2017	2018	
April	1,625	677	
May	4,456	3,466	
June	6,487	5,889	
July	10,275	9,427	
August	13,094	12,198	
September	16,310	14,654	
October	19,097	18,083	
November	22,154	21,101	
December	25,223	23,933	
January	27,632		
February	30,313		
March	33,073		
April	34,373		
May	34,690		
June	34,706		

Q0/12.1.						
	Quantity	Base Number	Contract	AT	Region	England
% of FP17s for the same patient ID Re-attending within 3 months - Children	146	3,191	4.6%	9.2%	11.5%	12.0%
% of FP17s for the same patient ID Re-attending within 3 months - Adults	962	10,227	9.4%	13.4%	15.8%	15.9%
% of FP17s for the same patient ID Re-attending between 3 & 9 months - Children	1,718	3,191	53.8%	61.6%	60.5%	58.0%
% of FP17s for the same patient ID Re-attending between 3 & 9 months - Adults	4,678	10,227	45.7%	52.1%	51.8%	50.5%
% of FP17s for Band 1 Urgent Courses	615	12,166	5.1%	8.0%	9.5%	9.0%
% of FP17s Relating to Free Repair or Replacements	104	12,166	0.9%	0.8%	0.7%	0.8%
% of FP17s Relating to Continuations	51	12,166	0.4%	1.0%	1.0%	1.1%
% of Patients satisfied with the dentistry they have received	25	26	96.2%	92.7%	92.1%	91.5%
% of Patients satisfied with the time they had to wait for an appointment	21	26	80.8%	87.6%	88.3%	87.9%



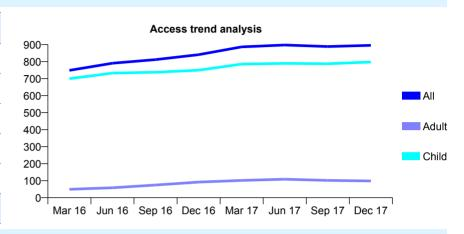
Q64 - Vital Signs At a Glance Contract Report for 148210/0001 - December 2017

Name or company name	Clarence House Partnership
Contract type name	GDS Contract
Purpose of contract	General
Contract start date	07/04/2015
Contract end date	

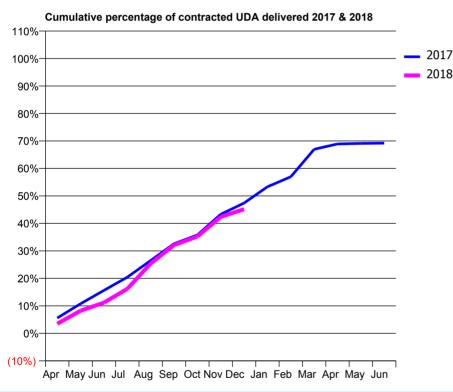
17/18 Contracted general activity (UDA)	3,051
Carry forward general activity (UDA)	0
17/18 Contracted orthodontic activity (UOA)	0
Carry forward orthodontic activity (UOA)	0
Baseline contract value	£80,172.49

ACCESS*

Patients seen in 24 months	Total	Change since previous quarter
Quarter ending December 2016	840	
Quarter ending March 2017	886	1
Quarter ending June 2017	897	\rightarrow
Quarter ending September 2017	888	1
Quarter ending December 2017	895	\rightarrow
Variance since December 2016	6.5%	1



ACTIVITY



Adjusted Scheduled Activity (UDA)			
Month	2017	2018	
April	171	106	
May	329	251	
June	477	341	
July	624	494	
August	808	775	
September	995	981	
October	1,092	1,075	
November	1,322	1,292	
December	1,446	1,378	
January	1,627		
February	1,738		
March	2,043		
April	2,102		
May	2,108		
June	2,111		

	Quantity	Base Number	Contract	AT	Region	England
% of FP17s for the same patient ID Re-attending within 3 months - Children	63	854	7.4%	9.2%	11.5%	12.0%
% of FP17s for the same patient ID Re-attending within 3 months - Adults	0	1	0.0%	13.4%	15.8%	15.9%
% of FP17s for the same patient ID Re-attending between 3 & 9 months - Children	522	854	61.1%	61.6%	60.5%	58.0%
% of FP17s for the same patient ID Re-attending between 3 & 9 months - Adults	1	1	100.0%	52.1%	51.8%	50.5%
% of FP17s for Band 1 Urgent Courses	0	822	0.0%	8.0%	9.5%	9.0%
% of FP17s Relating to Free Repair or Replacements	0	822	0.0%	0.8%	0.7%	0.8%
% of FP17s Relating to Continuations	0	822	0.0%	1.0%	1.0%	1.1%
% of Patients satisfied with the dentistry they have received	1	1	N/A	92.7%	92.1%	91.5%
% of Patients satisfied with the time they had to wait for an appointment	1	1	N/A	87.6%	88.3%	87.9%



Adult

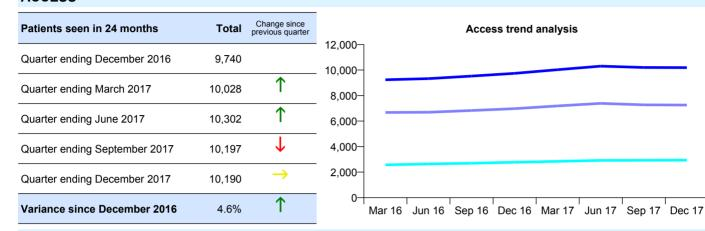
Child

Q64 - Vital Signs At a Glance Contract Report for 150401/0001 - December 2017

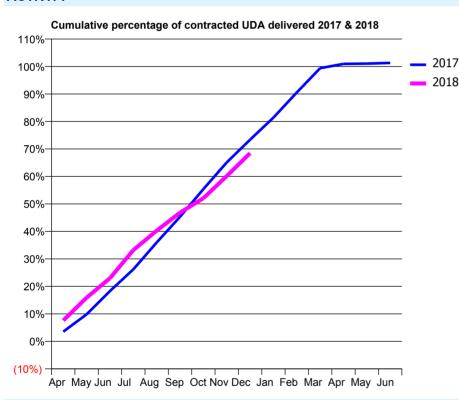
Name or company name	Whitecross Dental care Ltd
Contract type name	GDS Contract
Purpose of contract	General
Contract start date	13/10/2010
Contract end date	

17/18 Contracted general activity (UDA)	25,000
Carry forward general activity (UDA)	-328
17/18 Contracted orthodontic activity (UOA)	0
Carry forward orthodontic activity (UOA)	0
Baseline contract value	£622,180.22

ACCESS*



ACTIVITY



	Adjusted Scheduled Ac	tivity (UDA)
Month	2017	2018
April	885	1,900
May	2,460	3,979
June	4,575	5,745
July	6,548	8,304
August	8,994	10,067
September	11,332	11,703
October	13,849	13,019
November	16,271	15,039
December	18,341	17,115
January	20,351	
February	22,639	_
March	24,844	
April	25,237	
May	25,260	
June	25,328	

QUALITY

40712111						
	Quantity	Base Number	Contract	AT	Region	England
% of FP17s for the same patient ID Re-attending within 3 months - Children	217	2,942	7.4%	9.2%	11.5%	12.0%
% of FP17s for the same patient ID Re-attending within 3 months - Adults	516	5,335	9.7%	13.4%	15.8%	15.9%
% of FP17s for the same patient ID Re-attending between 3 & 9 months - Children	1,755	2,942	59.7%	61.6%	60.5%	58.0%
% of FP17s for the same patient ID Re-attending between 3 & 9 months - Adults	2,226	5,335	41.7%	52.1%	51.8%	50.5%
% of FP17s for Band 1 Urgent Courses	135	8,038	1.7%	8.0%	9.5%	9.0%
% of FP17s Relating to Free Repair or Replacements	24	8,038	0.3%	0.8%	0.7%	0.8%
% of FP17s Relating to Continuations	188	8,038	2.3%	1.0%	1.0%	1.1%
% of Patients satisfied with the dentistry they have received	16	18	88.9%	92.7%	92.1%	91.5%
% of Patients satisfied with the time they had to wait for an appointment	15	18	83.3%	87.6%	88.3%	87.9%

* This is based on patients treated on this contract for their most recent course of treatment.
Figures in italics indicate the base number of FP17s or Patient Questionnaire responses are less than 100. N/A is shown where the base number of responses is less than 10 during the period. % is calculated as Quantity/Base number*100



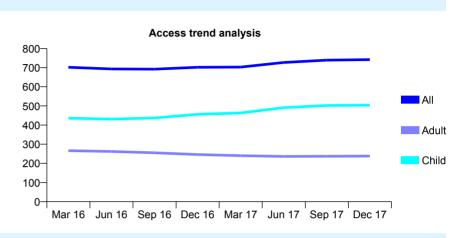
Q64 - Vital Signs At a Glance Contract Report for 152021/0001 - December 2017

Name or company name	Harptree Dental Surgery
Contract type name	GDS Contract
Purpose of contract	General
Contract start date	01/04/2006
Contract end date	

17/18 Contracted general activity (UDA)	1,646
Carry forward general activity (UDA)	-33
17/18 Contracted orthodontic activity (UOA)	0
Carry forward orthodontic activity (UOA)	0
Baseline contract value	£39.657.55

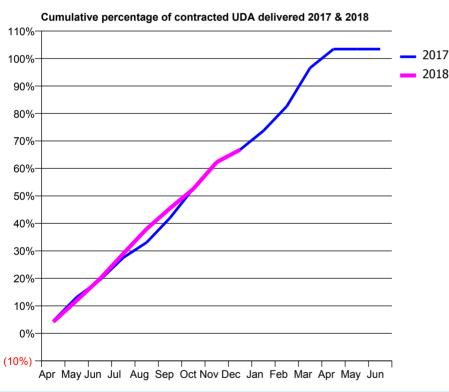
ACCESS*

Patients seen in 24 months	Total	Change since previous quarter
Quarter ending December 2016	702	
Quarter ending March 2017	703	\rightarrow
Quarter ending June 2017	727	1
Quarter ending September 2017	739	\rightarrow
Quarter ending December 2017	742	\rightarrow
Variance since December 2016	5.7%	1



2017

ACTIVITY



Adjusted Scheduled Activity (UD			
Month	2017	2018	
April	74	69	
May	216	196	
June	319	327	
July	453	477	
August	545	626	
September	692	749	
October	868	865	
November	1,022	1,026	
December	1,100	1,100	
January	1,213		
February	1,360		
March	1,590		
April	1,702		
May	1,702		
June	1,702		

40 7 (201)						
	Quantity	Base Number	Contract	AT	Region	England
% of FP17s for the same patient ID Re-attending within 3 months - Children	52	647	8.0%	9.2%	11.5%	12.0%
% of FP17s for the same patient ID Re-attending within 3 months - Adults	23	135	17.0%	13.4%	15.8%	15.9%
% of FP17s for the same patient ID Re-attending between 3 & 9 months - Children	429	647	66.3%	61.6%	60.5%	58.0%
% of FP17s for the same patient ID Re-attending between 3 & 9 months - Adults	72	135	53.3%	52.1%	51.8%	50.5%
% of FP17s for Band 1 Urgent Courses	13	733	1.8%	8.0%	9.5%	9.0%
% of FP17s Relating to Free Repair or Replacements	0	733	0.0%	0.8%	0.7%	0.8%
% of FP17s Relating to Continuations	16	733	2.2%	1.0%	1.0%	1.1%
% of Patients satisfied with the dentistry they have received	1	1	N/A	92.7%	92.1%	91.5%
% of Patients satisfied with the time they had to wait for an appointment	1	1	N/A	87.6%	88.3%	87.9%



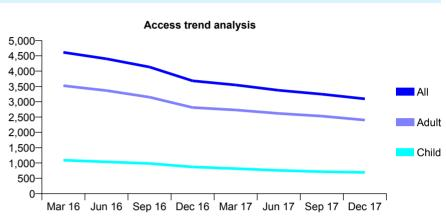
Q64 - Vital Signs At a Glance Contract Report for 153052/0001 - December 2017

Name or company name	Dentalcare (Southern) Limited
Contract type name	GDS Contract
Purpose of contract	General
Contract start date	01/08/2012
Contract end date	

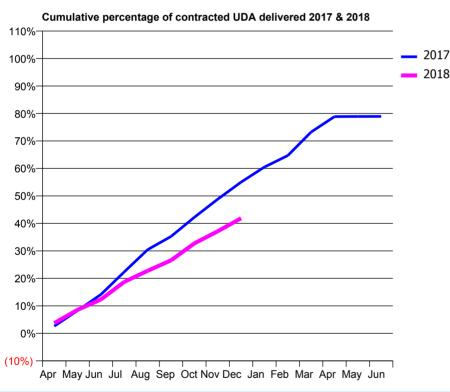
17/18 Contracted general activity (UDA)	12,257
Carry forward general activity (UDA)	0
17/18 Contracted orthodontic activity (UOA)	0
Carry forward orthodontic activity (UOA)	0
Baseline contract value	£306,580.92

ACCESS*





ACTIVITY



	Adjusted Scheduled Activ	vity (UDA)
Month	2017	2018
April	322	457
May	1,017	1,050
June	1,735	1,512
July	2,743	2,297
August	3,734	2,791
September	4,320	3,256
October	5,178	4,015
November	5,983	4,553
December	6,744	5,132
January	7,416	
February	7,929	
March	8,979	
April	9,665	
May	9,670	
June	9,673	

40712111						
	Quantity	Base Number	Contract	AT	Region	England
% of FP17s for the same patient ID Re-attending within 3 months - Children	20	674	3.0%	9.2%	11.5%	12.0%
% of FP17s for the same patient ID Re-attending within 3 months - Adults	224	2,509	8.9%	13.4%	15.8%	15.9%
% of FP17s for the same patient ID Re-attending between 3 & 9 months - Children	338	674	50.1%	61.6%	60.5%	58.0%
% of FP17s for the same patient ID Re-attending between 3 & 9 months - Adults	1,270	2,509	50.6%	52.1%	51.8%	50.5%
% of FP17s for Band 1 Urgent Courses	147	2,765	5.3%	8.0%	9.5%	9.0%
% of FP17s Relating to Free Repair or Replacements	29	2,765	1.0%	0.8%	0.7%	0.8%
% of FP17s Relating to Continuations	3	2,765	0.1%	1.0%	1.0%	1.1%
% of Patients satisfied with the dentistry they have received	10	14	71.4%	92.7%	92.1%	91.5%
% of Patients satisfied with the time they had to wait for an appointment	10	14	71.4%	87.6%	88.3%	87.9%

^{*} This is based on patients treated on this contract for their most recent course of treatment.
Figures in italics indicate the base number of FP17s or Patient Questionnaire responses are less than 100. N/A is shown where the base number of responses is less than 10 during the period. % is calculated as Quantity/Base number*100



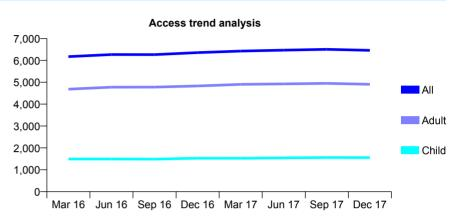
Q64 - Vital Signs At a Glance Contract Report for 155594/0001 - December 2017

Name or company name	The Parks Dental Practice
Contract type name	GDS Contract
Purpose of contract	General
Contract start date	21/03/2013
Contract end date	

17/18 Contracted general activity (UDA)	17,000
Carry forward general activity (UDA)	-43
17/18 Contracted orthodontic activity (UOA)	0
Carry forward orthodontic activity (UOA)	0
Baseline contract value	£420,156.28

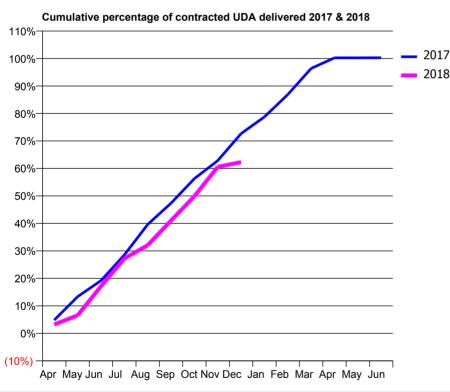
ACCESS*





2017

ACTIVITY



	Adjusted Scheduled Acti	vity (UDA)
Month	2017	2018
April	823	546
May	2,272	1,110
June	3,263	2,909
July	4,851	4,625
August	6,736	5,446
September	8,050	6,972
October	9,567	8,477
November	10,684	10,294
December	12,354	10,587
January	13,389	
February	14,772	
March	16,382	
April	17,040	
May	17,041	
June	17,043	

40712111						
	Quantity	Base Number	Contract	AT	Region	England
% of FP17s for the same patient ID Re-attending within 3 months - Children	202	1,864	10.8%	9.2%	11.5%	12.0%
% of FP17s for the same patient ID Re-attending within 3 months - Adults	625	4,537	13.8%	13.4%	15.8%	15.9%
% of FP17s for the same patient ID Re-attending between 3 & 9 months - Children	1,231	1,864	66.0%	61.6%	60.5%	58.0%
% of FP17s for the same patient ID Re-attending between 3 & 9 months - Adults	2,351	4,537	51.8%	52.1%	51.8%	50.5%
% of FP17s for Band 1 Urgent Courses	657	6,015	10.9%	8.0%	9.5%	9.0%
% of FP17s Relating to Free Repair or Replacements	85	6,015	1.4%	0.8%	0.7%	0.8%
% of FP17s Relating to Continuations	43	6,015	0.7%	1.0%	1.0%	1.1%
% of Patients satisfied with the dentistry they have received	7	10	70.0%	92.7%	92.1%	91.5%
% of Patients satisfied with the time they had to wait for an appointment	9	10	90.0%	87.6%	88.3%	87.9%



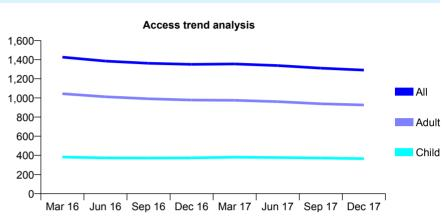
Q64 - Vital Signs At a Glance Contract Report for 155918/0001 - December 2017

Name or company name	Laser-Dent Ltd
Contract type name	GDS Contract
Purpose of contract	General
Contract start date	01/05/2011
Contract end date	

17/18 Contracted general activity (UDA)	5,100
Carry forward general activity (UDA)	-53
17/18 Contracted orthodontic activity (UOA)	0
Carry forward orthodontic activity (UOA)	0
Baseline contract value	£122,458.45

ACCESS*

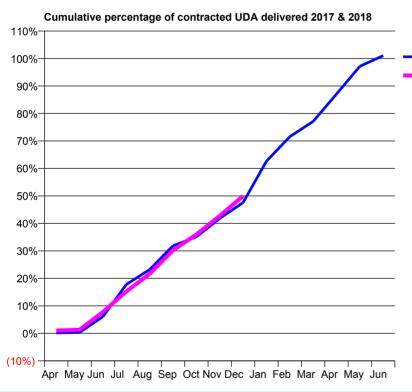




2017

2018

ACTIVITY



	Adjusted Scheduled Activ	ity (UDA)
Month	2017	2018
April	11	53
May	17	68
June	311	398
July	907	776
August	1,183	1,105
September	1,626	1,543
October	1,791	1,835
November	2,133	2,181
December	2,426	2,549
January	3,193	
February	3,650	
March	3,933	
April	4,440	
May	4,955	
June	5,153	

40712111						
	Quantity	Base Number	Contract	AT	Region	England
% of FP17s for the same patient ID Re-attending within 3 months - Children	34	447	7.6%	9.2%	11.5%	12.0%
% of FP17s for the same patient ID Re-attending within 3 months - Adults	216	1,150	18.8%	13.4%	15.8%	15.9%
% of FP17s for the same patient ID Re-attending between 3 & 9 months - Children	273	447	61.1%	61.6%	60.5%	58.0%
% of FP17s for the same patient ID Re-attending between 3 & 9 months - Adults	698	1,150	60.7%	52.1%	51.8%	50.5%
% of FP17s for Band 1 Urgent Courses	80	1,131	7.1%	8.0%	9.5%	9.0%
% of FP17s Relating to Free Repair or Replacements	5	1,131	0.4%	0.8%	0.7%	0.8%
% of FP17s Relating to Continuations	4	1,131	0.4%	1.0%	1.0%	1.1%
% of Patients satisfied with the dentistry they have received	8	8	N/A	92.7%	92.1%	91.5%
% of Patients satisfied with the time they had to wait for an appointment	8	8	N/A	87.6%	88.3%	87.9%



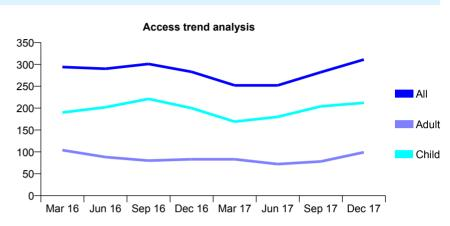
Q64 - Vital Signs At a Glance Contract Report for 156701/0001 - December 2017

Name or company name	Phoenix Orthodontics
Contract type name	GDS Contract
Purpose of contract	General and Orthodontic
Contract start date	01/06/2011
Contract end date	01/10/2018

17/18 Contracted general activity (UDA)	30
Carry forward general activity (UDA)	-1
17/18 Contracted orthodontic activity (UOA)	8,063
Carry forward orthodontic activity (UOA)	15
Baseline contract value	£541,159.96

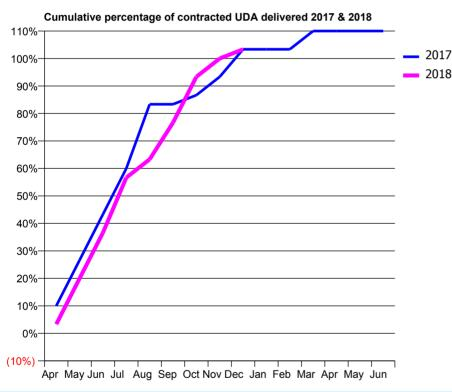
ACCESS*

Patients seen in 24 months	Total	Change since previous quarter
Quarter ending December 2016	283	
Quarter ending March 2017	252	1
Quarter ending June 2017	252	\rightarrow
Quarter ending September 2017	282	1
Quarter ending December 2017	311	1
Variance since December 2016	9.9%	↑



2017

ACTIVITY



	Adjusted Scheduled Activity	y (UDA)
Month	2017	2018
April	3	1
May	8	6
June	13	11
July	18	17
August	25	19
September	25	23
October	26	28
November	28	30
December	31	31
January	31	
February	31	
March	33	
April	33	
May	33	
June	33	

QUALITY

40712111						
	Quantity	Base Number	Contract	AT	Region	England
% of FP17s for the same patient ID Re-attending within 3 months - Children	2	721	0.3%	9.2%	11.5%	12.0%
% of FP17s for the same patient ID Re-attending within 3 months - Adults	0	86	0.0%	13.4%	15.8%	15.9%
% of FP17s for the same patient ID Re-attending between 3 & 9 months - Children	5	721	0.7%	61.6%	60.5%	58.0%
% of FP17s for the same patient ID Re-attending between 3 & 9 months - Adults	0	86	0.0%	52.1%	51.8%	50.5%
% of FP17s for Band 1 Urgent Courses	0	30	0.0%	8.0%	9.5%	9.0%
% of FP17s Relating to Free Repair or Replacements	0	30	0.0%	0.8%	0.7%	0.8%
% of FP17s Relating to Continuations	0	30	0.0%	1.0%	1.0%	1.1%
% of Patients satisfied with the dentistry they have received	0	0	N/A	92.7%	92.1%	91.5%
% of Patients satisfied with the time they had to wait for an appointment	0	0	N/A	87.6%	88.3%	87.9%

* This is based on patients treated on this contract for their most recent course of treatment.
Figures in italics indicate the base number of FP17s or Patient Questionnaire responses are less than 100. N/A is shown where the base number of responses is less than 10 during the period. % is calculated as Quantity/Base number*100

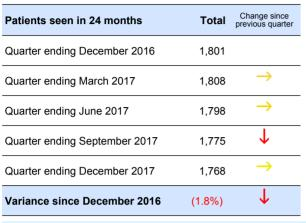


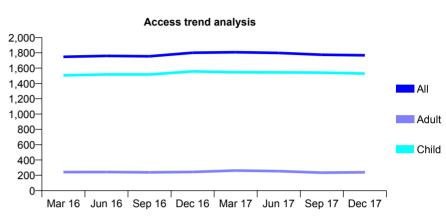
Q64 - Vital Signs At a Glance Contract Report for 157724/0001 - December 2017

Name or company name	MR AF WOOD
Contract type name	GDS Contract
Purpose of contract	General
Contract start date	23/12/2011
Contract end date	

17/18 Contracted general activity (UDA)	3,680
11/16 Contracted general activity (ODA)	3,000
Carry forward general activity (UDA)	-17
17/18 Contracted orthodontic activity (UOA)	0
Carry forward orthodontic activity (UOA)	0
Baseline contract value	£85,926.95

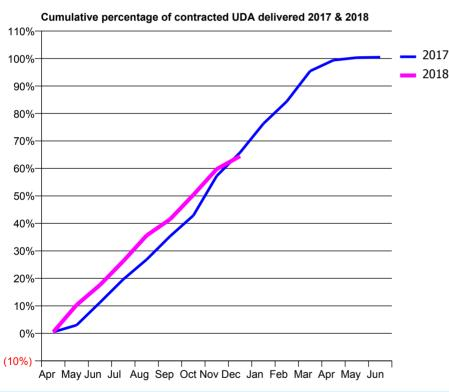
ACCESS*





2017

ACTIVITY



	Adjusted Scheduled A	ctivity (UDA)
Month	2017	2018
April	18	17
May	110	381
June	414	648
July	724	968
August	989	1,312
September	1,300	1,527
October	1,578	1,855
November	2,108	2,200
December	2,422	2,372
January	2,808	
February	3,106	_
March	3,511	
April	3,657	
May	3,692	
June	3,697	

40712111						
	Quantity	Base Number	Contract	AT	Region	England
% of FP17s for the same patient ID Re-attending within 3 months - Children	92	1,389	6.6%	9.2%	11.5%	12.0%
% of FP17s for the same patient ID Re-attending within 3 months - Adults	3	82	3.7%	13.4%	15.8%	15.9%
% of FP17s for the same patient ID Re-attending between 3 & 9 months - Children	738	1,389	53.1%	61.6%	60.5%	58.0%
% of FP17s for the same patient ID Re-attending between 3 & 9 months - Adults	55	82	67.1%	52.1%	51.8%	50.5%
% of FP17s for Band 1 Urgent Courses	53	1,367	3.9%	8.0%	9.5%	9.0%
% of FP17s Relating to Free Repair or Replacements	0	1,367	0.0%	0.8%	0.7%	0.8%
% of FP17s Relating to Continuations	0	1,367	0.0%	1.0%	1.0%	1.1%
% of Patients satisfied with the dentistry they have received	5	5	N/A	92.7%	92.1%	91.5%
% of Patients satisfied with the time they had to wait for an appointment	4	5	N/A	87.6%	88.3%	87.9%

^{*} This is based on patients treated on this contract for their most recent course of treatment.
Figures in italics indicate the base number of FP17s or Patient Questionnaire responses are less than 100. N/A is shown where the base number of responses is less than 10 during the period. % is calculated as Quantity/Base number*100



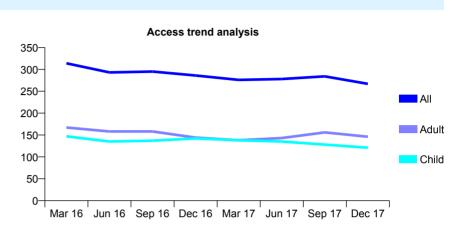
Q64 - Vital Signs At a Glance Contract Report for 158542/0001 - December 2017

Name or company name	Mr CS Lambert-Rose and Miss SL Watt
Contract type name	GDS Contract
Purpose of contract	General and Orthodontic
Contract start date	18/05/2012
Contract end date	

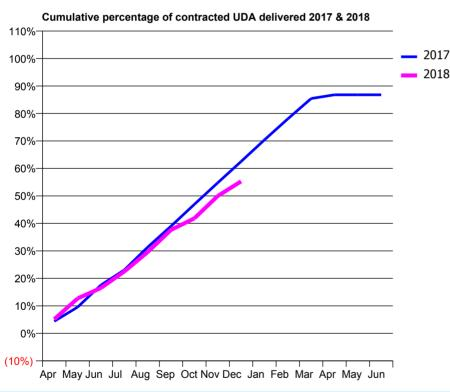
17/18 Contracted general activity (UDA)	680
Carry forward general activity (UDA)	0
17/18 Contracted orthodontic activity (UOA)	697
Carry forward orthodontic activity (UOA)	16
Baseline contract value	£84,175.62

ACCESS*

Patients seen in 24 months	Total	Change since previous quarter
Quarter ending December 2016	286	
Quarter ending March 2017	276	1
Quarter ending June 2017	278	\rightarrow
Quarter ending September 2017	284	1
Quarter ending December 2017	267	1
Variance since December 2016	(6.6%)	\



ACTIVITY



	Adjusted Scheduled Activi	ty (UDA)
Month	2017	2018
April	30	35
May	65	86
June	120	112
July	157	153
August	213	201
September	265	256
October	319	285
November	373	340
December	425	376
January	479	
February	531	
March	581	
April	590	
May	590	
June	590	

40712111						
	Quantity	Base Number	Contract	AT	Region	England
% of FP17s for the same patient ID Re-attending within 3 months - Children	10	214	4.7%	9.2%	11.5%	12.0%
% of FP17s for the same patient ID Re-attending within 3 months - Adults	8	116	6.9%	13.4%	15.8%	15.9%
% of FP17s for the same patient ID Re-attending between 3 & 9 months - Children	109	214	50.9%	61.6%	60.5%	58.0%
% of FP17s for the same patient ID Re-attending between 3 & 9 months - Adults	53	116	45.7%	52.1%	51.8%	50.5%
% of FP17s for Band 1 Urgent Courses	10	248	4.0%	8.0%	9.5%	9.0%
% of FP17s Relating to Free Repair or Replacements	0	248	0.0%	0.8%	0.7%	0.8%
% of FP17s Relating to Continuations	5	248	2.0%	1.0%	1.0%	1.1%
% of Patients satisfied with the dentistry they have received	0	0	N/A	92.7%	92.1%	91.5%
% of Patients satisfied with the time they had to wait for an appointment	0	0	N/A	87.6%	88.3%	87.9%



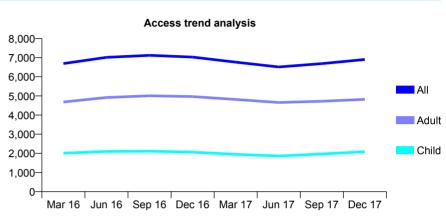
Q64 - Vital Signs At a Glance Contract Report for 160385/0001 - December 2017

Name or company name	Tidworth Dental Partnership
Contract type name	GDS Contract
Purpose of contract	General
Contract start date	03/11/2014
Contract end date	

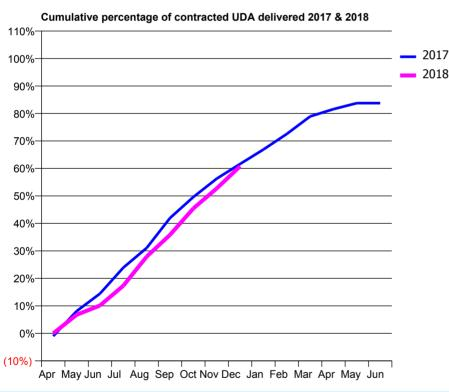
17/18 Contracted general activity (UDA)	19,081
Carry forward general activity (UDA)	0
17/18 Contracted orthodontic activity (UOA)	0
Carry forward orthodontic activity (UOA)	0
Baseline contract value	£450,278.09

ACCESS*





ACTIVITY



Adjusted Scheduled Activity (UDA)				
Month	2017	2018		
April	-198	0		
May	1,542	1,292		
June	2,758	1,934		
July	4,564	3,309		
August	5,931	5,327		
September	8,010	6,842		
October	9,465	8,675		
November	10,740	10,065		
December	11,759	11,597		
January	12,765			
February	13,842			
March	15,059			
April	15,567			
May	15,981			
June	15,981			

40712111						
	Quantity	Base Number	Contract	AT	Region	England
% of FP17s for the same patient ID Re-attending within 3 months - Children	176	2,333	7.5%	9.2%	11.5%	12.0%
% of FP17s for the same patient ID Re-attending within 3 months - Adults	662	5,008	13.2%	13.4%	15.8%	15.9%
% of FP17s for the same patient ID Re-attending between 3 & 9 months - Children	1,066	2,333	45.7%	61.6%	60.5%	58.0%
% of FP17s for the same patient ID Re-attending between 3 & 9 months - Adults	2,221	5,008	44.3%	52.1%	51.8%	50.5%
% of FP17s for Band 1 Urgent Courses	478	6,796	7.0%	8.0%	9.5%	9.0%
% of FP17s Relating to Free Repair or Replacements	51	6,796	0.8%	0.8%	0.7%	0.8%
% of FP17s Relating to Continuations	109	6,796	1.6%	1.0%	1.0%	1.1%
% of Patients satisfied with the dentistry they have received	9	9	N/A	92.7%	92.1%	91.5%
% of Patients satisfied with the time they had to wait for an appointment	7	9	N/A	87.6%	88.3%	87.9%

^{*} This is based on patients treated on this contract for their most recent course of treatment.
Figures in italics indicate the base number of FP17s or Patient Questionnaire responses are less than 100. N/A is shown where the base number of responses is less than 10 during the period. % is calculated as Quantity/Base number*100



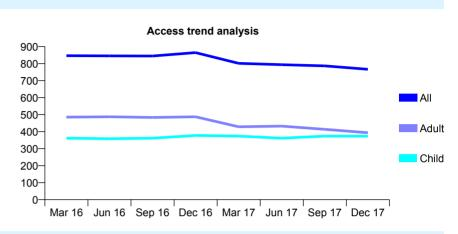
Q64 - Vital Signs At a Glance Contract Report for 160431/0001 - December 2017

Name or company name	Urchfont Dental Care
Contract type name	GDS Contract
Purpose of contract	General
Contract start date	17/02/2014
Contract end date	

17/18 Contracted general activity (UDA)	2,000
Carry forward general activity (UDA)	-40
17/18 Contracted orthodontic activity (UOA)	0
Carry forward orthodontic activity (UOA)	0
Baseline contract value	£46,224.09

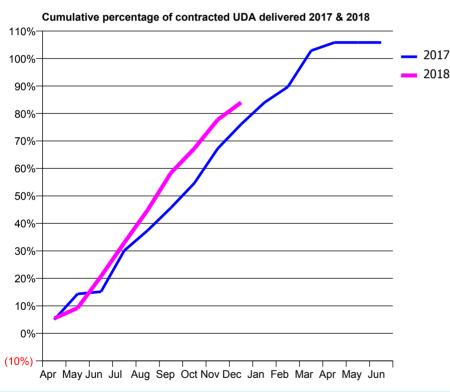
ACCESS*

Patients seen in 24 months	Total	Change since previous quarter
Quarter ending December 2016	864	
Quarter ending March 2017	801	1
Quarter ending June 2017	793	\rightarrow
Quarter ending September 2017	786	\rightarrow
Quarter ending December 2017	766	1
Variance since December 2016	(11.3%)	Ţ



2017

ACTIVITY



Adjusted Scheduled Activity (UDA)				
2017	2018			
100	109			
287	185			
303	415			
603	660			
749	897			
915	1,169			
1,093	1,346			
1,345	1,555			
1,521	1,680			
1,679				
1,793				
2,057				
2,116				
2,116				
2,116				
	2017 100 287 303 603 749 915 1,093 1,345 1,521 1,679 1,793 2,057 2,116 2,116			

Q0712111						
	Quantity	Base Number	Contract	AT	Region	England
% of FP17s for the same patient ID Re-attending within 3 months - Children	53	482	11.0%	9.2%	11.5%	12.0%
% of FP17s for the same patient ID Re-attending within 3 months - Adults	92	406	22.7%	13.4%	15.8%	15.9%
% of FP17s for the same patient ID Re-attending between 3 & 9 months - Children	302	482	62.7%	61.6%	60.5%	58.0%
% of FP17s for the same patient ID Re-attending between 3 & 9 months - Adults	221	406	54.4%	52.1%	51.8%	50.5%
% of FP17s for Band 1 Urgent Courses	56	857	6.5%	8.0%	9.5%	9.0%
% of FP17s Relating to Free Repair or Replacements	5	857	0.6%	0.8%	0.7%	0.8%
% of FP17s Relating to Continuations	5	857	0.6%	1.0%	1.0%	1.1%
% of Patients satisfied with the dentistry they have received	0	0	N/A	92.7%	92.1%	91.5%
% of Patients satisfied with the time they had to wait for an appointment	0	0	N/A	87.6%	88.3%	87.9%

^{*} This is based on patients treated on this contract for their most recent course of treatment.
Figures in italics indicate the base number of FP17s or Patient Questionnaire responses are less than 100. N/A is shown where the base number of responses is less than 10 during the period. % is calculated as Quantity/Base number*100



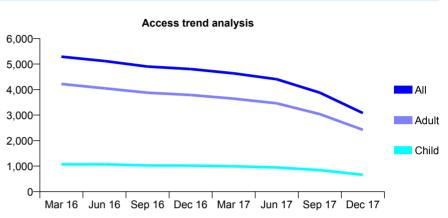
Q64 - Vital Signs At a Glance Contract Report for 160733/0001 - December 2017

Name or company name	Whitecross Dental Care Ltd
Contract type name	GDS Contract
Purpose of contract	General
Contract start date	01/10/2012
Contract end date	30/09/2017

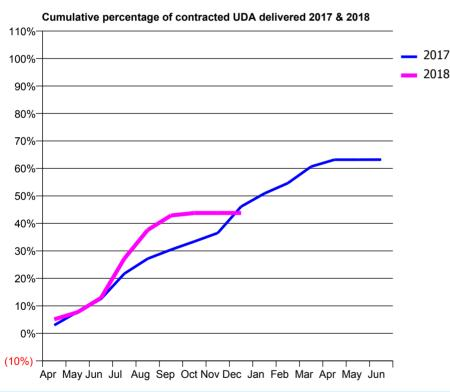
17/18 Contracted general activity (UDA)	7,400
Carry forward general activity (UDA)	0
17/18 Contracted orthodontic activity (UOA)	0
Carry forward orthodontic activity (UOA)	0
Baseline contract value	£178,994.39

ACCESS*





ACTIVITY



Adjusted Scheduled Activity (UDA			
Month	2017	2018	
April	440	377	
May	1,158	570	
June	1,850	955	
July	3,218	2,013	
August	4,022	2,783	
September	4,505	3,174	
October	4,946	3,240	
November	5,403	3,240	
December	6,825	3,240	
January	7,534		
February	8,086		
March	8,982		
April	9,349		
May	9,352		
June	9,353		

Q0/12.1.						
	Quantity	Base Number	Contract	AT	Region	England
% of FP17s for the same patient ID Re-attending within 3 months - Children	19	405	4.7%	9.2%	11.5%	12.0%
% of FP17s for the same patient ID Re-attending within 3 months - Adults	172	1,453	11.8%	13.4%	15.8%	15.9%
% of FP17s for the same patient ID Re-attending between 3 & 9 months - Children	233	405	57.5%	61.6%	60.5%	58.0%
% of FP17s for the same patient ID Re-attending between 3 & 9 months - Adults	731	1,453	50.3%	52.1%	51.8%	50.5%
% of FP17s for Band 1 Urgent Courses	89	1,652	5.4%	8.0%	9.5%	9.0%
% of FP17s Relating to Free Repair or Replacements	9	1,652	0.5%	0.8%	0.7%	0.8%
% of FP17s Relating to Continuations	38	1,652	2.3%	1.0%	1.0%	1.1%
% of Patients satisfied with the dentistry they have received	3	4	N/A	92.7%	92.1%	91.5%
% of Patients satisfied with the time they had to wait for an appointment	3	4	N/A	87.6%	88.3%	87.9%



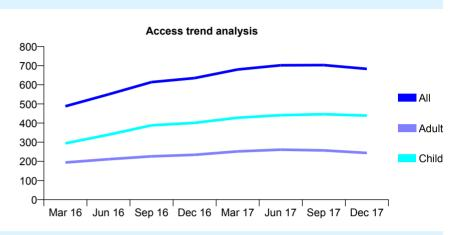
Q64 - Vital Signs At a Glance Contract Report for 162264/0001 - December 2017

Name or company name	Sarum Dental Centre
Contract type name	GDS Contract
Purpose of contract	General
Contract start date	01/07/2015
Contract end date	

17/18 Contracted general activity (UDA)	1,699
Carry forward general activity (UDA)	-34
17/18 Contracted orthodontic activity (UOA)	0
Carry forward orthodontic activity (UOA)	0
Baseline contract value	£46,016.11

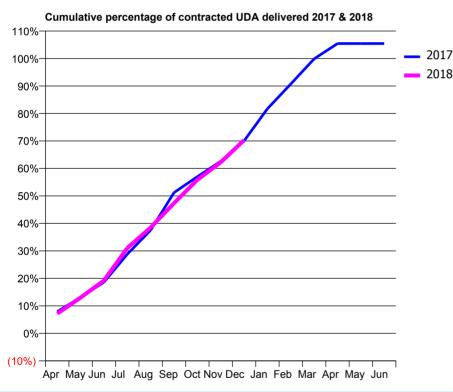
ACCESS*

Patients seen in 24 months	Total	Change since previous quarter
Quarter ending December 2016	635	
Quarter ending March 2017	680	1
Quarter ending June 2017	702	1
Quarter ending September 2017	703	\rightarrow
Quarter ending December 2017	683	1
Variance since December 2016	7.6%	1



2017

ACTIVITY



	Adjusted Scheduled Ac	tivity (UDA)
Month	2017	2018
April	135	122
May	223	221
June	316	327
July	490	528
August	638	655
September	870	804
October	969	949
November	1,064	1,057
December	1,190	1,195
January	1,388	
February	1,541	
March	1,697	
April	1,791	
May	1,791	
June	1,791	

4071211						
	Quantity	Base Number	Contract	AT	Region	England
% of FP17s for the same patient ID Re-attending within 3 months - Children	59	554	10.6%	9.2%	11.5%	12.0%
% of FP17s for the same patient ID Re-attending within 3 months - Adults	29	231	12.6%	13.4%	15.8%	15.9%
% of FP17s for the same patient ID Re-attending between 3 & 9 months - Children	368	554	66.4%	61.6%	60.5%	58.0%
% of FP17s for the same patient ID Re-attending between 3 & 9 months - Adults	143	231	61.9%	52.1%	51.8%	50.5%
% of FP17s for Band 1 Urgent Courses	34	741	4.6%	8.0%	9.5%	9.0%
% of FP17s Relating to Free Repair or Replacements	0	741	0.0%	0.8%	0.7%	0.8%
% of FP17s Relating to Continuations	2	741	0.3%	1.0%	1.0%	1.1%
% of Patients satisfied with the dentistry they have received	3	3	N/A	92.7%	92.1%	91.5%
% of Patients satisfied with the time they had to wait for an appointment	2	3	N/A	87.6%	88.3%	87.9%

^{*} This is based on patients treated on this contract for their most recent course of treatment.
Figures in italics indicate the base number of FP17s or Patient Questionnaire responses are less than 100. N/A is shown where the base number of responses is less than 10 during the period. % is calculated as Quantity/Base number*100



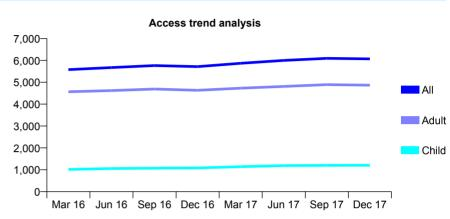
Q64 - Vital Signs At a Glance Contract Report for 165425/0001 - December 2017

Name or company name	Messenger Dental Practice
Contract type name	GDS Contract
Purpose of contract	General
Contract start date	01/12/2010
Contract end date	

17/18 Contracted general activity (UDA)	16,034
Carry forward general activity (UDA)	0
17/18 Contracted orthodontic activity (UOA)	0
Carry forward orthodontic activity (UOA)	0
Baseline contract value	£446,895.78

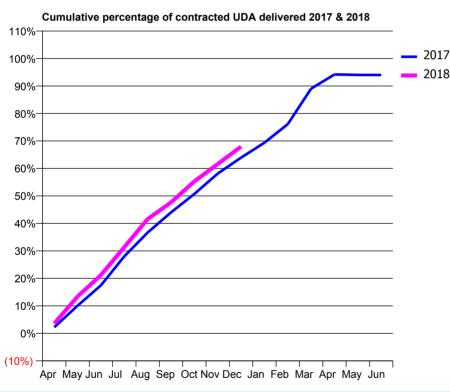
ACCESS*





2017

ACTIVITY



Adjusted Scheduled Activity (UDA			
Month	2017	2018	
April	356	574	
May	1,618	2,155	
June	2,803	3,406	
July	4,494	5,030	
August	5,882	6,671	
September	7,058	7,641	
October	8,135	8,871	
November	9,321	9,879	
December	10,250	10,896	
January	11,123		
February	12,206		
March	14,276		
April	15,101		
May	15,074		
June	15,071		

40712111						
	Quantity	Base Number	Contract	AT	Region	England
% of FP17s for the same patient ID Re-attending within 3 months - Children	122	1,338	9.1%	9.2%	11.5%	12.0%
% of FP17s for the same patient ID Re-attending within 3 months - Adults	579	4,555	12.7%	13.4%	15.8%	15.9%
% of FP17s for the same patient ID Re-attending between 3 & 9 months - Children	832	1,338	62.2%	61.6%	60.5%	58.0%
% of FP17s for the same patient ID Re-attending between 3 & 9 months - Adults	1,891	4,555	41.5%	52.1%	51.8%	50.5%
% of FP17s for Band 1 Urgent Courses	385	5,549	6.9%	8.0%	9.5%	9.0%
% of FP17s Relating to Free Repair or Replacements	35	5,549	0.6%	0.8%	0.7%	0.8%
% of FP17s Relating to Continuations	39	5,549	0.7%	1.0%	1.0%	1.1%
% of Patients satisfied with the dentistry they have received	12	14	85.7%	92.7%	92.1%	91.5%
% of Patients satisfied with the time they had to wait for an appointment	12	14	85.7%	87.6%	88.3%	87.9%

^{*} This is based on patients treated on this contract for their most recent course of treatment.
Figures in italics indicate the base number of FP17s or Patient Questionnaire responses are less than 100. N/A is shown where the base number of responses is less than 10 during the period. % is calculated as Quantity/Base number*100

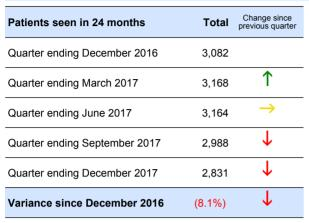


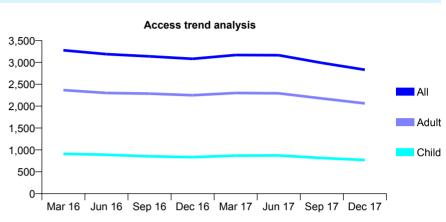
Q64 - Vital Signs At a Glance Contract Report for 167061/0001 - December 2017

Name or company name	Dentalcare Limited
Contract type name	GDS Contract
Purpose of contract	General
Contract start date	01/08/2009
Contract end date	

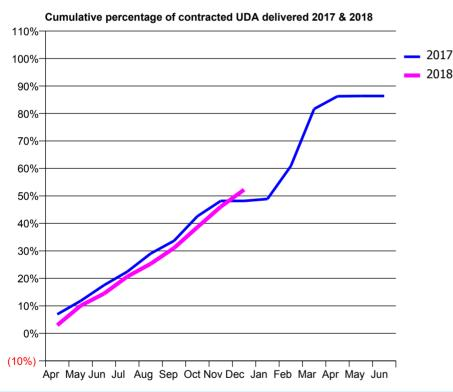
17/18 Contracted general activity (UDA)	9,000
Carry forward general activity (UDA)	0
17/18 Contracted orthodontic activity (UOA)	0
Carry forward orthodontic activity (UOA)	0
Baseline contract value	£234,689.33

ACCESS*





ACTIVITY



	Adjusted Scheduled Activ	ity (UDA)
Month	2017	2018
April	624	268
May	1,063	905
June	1,577	1,300
July	2,022	1,860
August	2,614	2,279
September	3,030	2,795
October	3,835	3,476
November	4,337	4,146
December	4,337	4,702
January	4,400	
February	5,474	
March	7,348	
April	7,764	
May	7,772	
June	7,773	

	Quantity	Base Number	Contract	AT	Region	England
% of FP17s for the same patient ID Re-attending within 3 months - Children	55	809	6.8%	9.2%	11.5%	12.0%
% of FP17s for the same patient ID Re-attending within 3 months - Adults	308	2,026	15.2%	13.4%	15.8%	15.9%
% of FP17s for the same patient ID Re-attending between 3 & 9 months - Children	496	809	61.3%	61.6%	60.5%	58.0%
% of FP17s for the same patient ID Re-attending between 3 & 9 months - Adults	1,205	2,026	59.5%	52.1%	51.8%	50.5%
% of FP17s for Band 1 Urgent Courses	307	2,617	11.7%	8.0%	9.5%	9.0%
% of FP17s Relating to Free Repair or Replacements	18	2,617	0.7%	0.8%	0.7%	0.8%
% of FP17s Relating to Continuations	2	2,617	0.1%	1.0%	1.0%	1.1%
% of Patients satisfied with the dentistry they have received	6	7	N/A	92.7%	92.1%	91.5%
% of Patients satisfied with the time they had to wait for an appointment	6	7	N/A	87.6%	88.3%	87.9%

^{*} This is based on patients treated on this contract for their most recent course of treatment.
Figures in italics indicate the base number of FP17s or Patient Questionnaire responses are less than 100. N/A is shown where the base number of responses is less than 10 during the period. % is calculated as Quantity/Base number*100

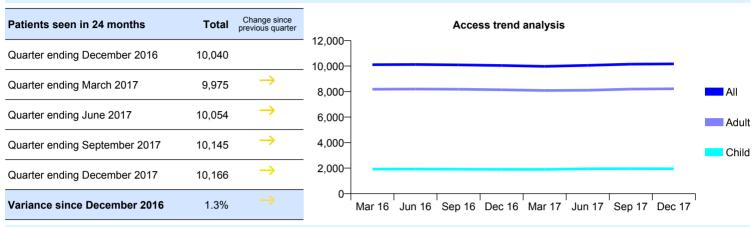


Q64 - Vital Signs At a Glance Contract Report for 168092/0001 - December 2017

Name or company name	Archway Dental Limited
Contract type name	GDS Contract
Purpose of contract	General
Contract start date	02/08/2010
Contract end date	

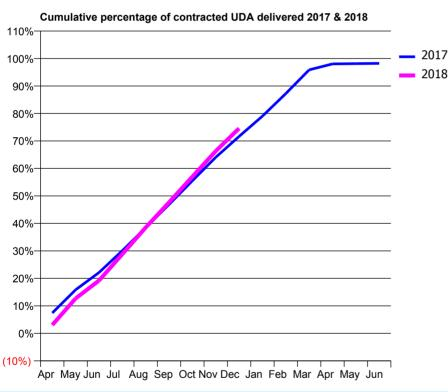
17/18 Contracted general activity (UDA)	24,200
Carry forward general activity (UDA)	429
17/18 Contracted orthodontic activity (UOA)	0
Carry forward orthodontic activity (UOA)	0
Baseline contract value	£546,336.05

ACCESS*



2017

ACTIVITY



	Adjusted Scheduled Ad	ctivity (UDA)
Month	2017	2018
April	1,793	736
May	3,835	3,074
June	5,353	4,649
July	7,282	6,976
August	9,303	9,319
September	11,341	11,531
October	13,433	13,796
November	15,498	16,046
December	17,338	18,048
January	19,123	
February	21,109	_
March	23,199	
April	23,724	
May	23,747	
June	23,771	

Q0/12/1						
	Quantity	Base Number	Contract	AT	Region	England
% of FP17s for the same patient ID Re-attending within 3 months - Children	179	2,581	6.9%	9.2%	11.5%	12.0%
% of FP17s for the same patient ID Re-attending within 3 months - Adults	1,214	10,122	12.0%	13.4%	15.8%	15.9%
% of FP17s for the same patient ID Re-attending between 3 & 9 months - Children	1,852	2,581	71.8%	61.6%	60.5%	58.0%
% of FP17s for the same patient ID Re-attending between 3 & 9 months - Adults	6,123	10,122	60.5%	52.1%	51.8%	50.5%
% of FP17s for Band 1 Urgent Courses	683	11,921	5.7%	8.0%	9.5%	9.0%
% of FP17s Relating to Free Repair or Replacements	161	11,921	1.4%	0.8%	0.7%	0.8%
% of FP17s Relating to Continuations	139	11,921	1.2%	1.0%	1.0%	1.1%
% of Patients satisfied with the dentistry they have received	22	22	100.0%	92.7%	92.1%	91.5%
% of Patients satisfied with the time they had to wait for an appointment	15	22	68.2%	87.6%	88.3%	87.9%



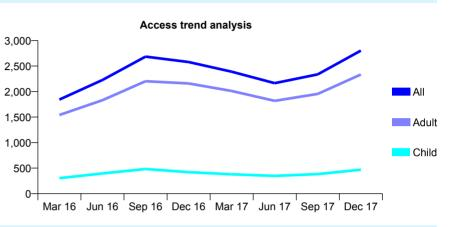
Q64 - Vital Signs At a Glance Contract Report for 168874/0001 - December 2017

Name or company name	Mr Jiten Doshi
Contract type name	GDS Contract
Purpose of contract	General
Contract start date	01/05/2013
Contract end date	

17/18 Contracted general activity (UDA)	8,940
Carry forward general activity (UDA)	0
17/18 Contracted orthodontic activity (UOA)	0
Carry forward orthodontic activity (UOA)	0
Baseline contract value	£188,638.24

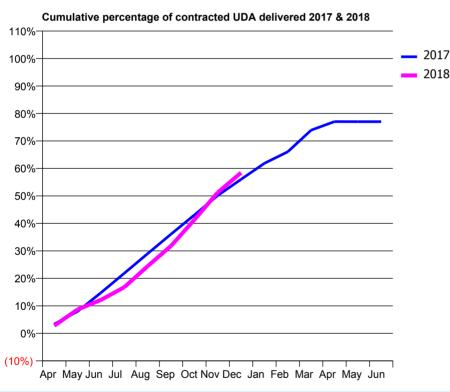
ACCESS*





2017

ACTIVITY



	Adjusted Scheduled Activ	vity (UDA)
Month	2017	2018
April	303	251
May	715	777
June	1,321	1,089
July	1,956	1,503
August	2,593	2,185
September	3,228	2,844
October	3,849	3,693
November	4,482	4,582
December	5,010	5,225
January	5,530	
February	5,905	_
March	6,609	
April	6,887	
May	6,885	
June	6,886	

40/12/1						
	Quantity	Base Number	Contract	AT	Region	England
% of FP17s for the same patient ID Re-attending within 3 months - Children	26	503	5.2%	9.2%	11.5%	12.0%
% of FP17s for the same patient ID Re-attending within 3 months - Adults	243	2,535	9.6%	13.4%	15.8%	15.9%
% of FP17s for the same patient ID Re-attending between 3 & 9 months - Children	131	503	26.0%	61.6%	60.5%	58.0%
% of FP17s for the same patient ID Re-attending between 3 & 9 months - Adults	613	2,535	24.2%	52.1%	51.8%	50.5%
% of FP17s for Band 1 Urgent Courses	429	2,893	14.8%	8.0%	9.5%	9.0%
% of FP17s Relating to Free Repair or Replacements	13	2,893	0.4%	0.8%	0.7%	0.8%
% of FP17s Relating to Continuations	0	2,893	0.0%	1.0%	1.0%	1.1%
% of Patients satisfied with the dentistry they have received	6	6	N/A	92.7%	92.1%	91.5%
% of Patients satisfied with the time they had to wait for an appointment	6	6	N/A	87.6%	88.3%	87.9%



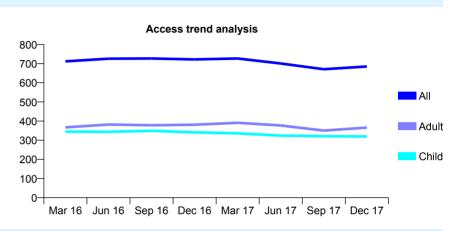
Q64 - Vital Signs At a Glance Contract Report for 168882/0001 - December 2017

Name or company name	Mr N Parson & Mr A Godara
Contract type name	GDS Contract
Purpose of contract	General
Contract start date	01/08/2012
Contract end date	

17/18 Contracted general activity (UDA)	2,100
Carry forward general activity (UDA)	-33
17/18 Contracted orthodontic activity (UOA)	0
Carry forward orthodontic activity (UOA)	0
Baseline contract value	£52,775.77

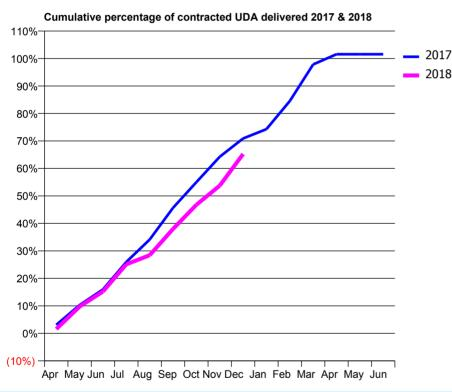
ACCESS*

Patients seen in 24 months	Total	Change since previous quarter
Quarter ending December 2016	722	
Quarter ending March 2017	727	\rightarrow
Quarter ending June 2017	701	1
Quarter ending September 2017	671	1
Quarter ending December 2017	685	1
Variance since December 2016	(5.1%)	\



2017

ACTIVITY



	Adjusted Scheduled Ac	tivity (UDA)
Month	2017	2018
April	65	33
May	216	204
June	335	320
July	545	528
August	717	597
September	959	798
October	1,155	982
November	1,349	1,128
December	1,489	1,370
January	1,560	
February	1,775	_
March	2,054	
April	2,133	
May	2,133	
June	2,133	

40/12/1						
	Quantity	Base Number	Contract	AT	Region	England
% of FP17s for the same patient ID Re-attending within 3 months - Children	15	346	4.3%	9.2%	11.5%	12.0%
% of FP17s for the same patient ID Re-attending within 3 months - Adults	28	337	8.3%	13.4%	15.8%	15.9%
% of FP17s for the same patient ID Re-attending between 3 & 9 months - Children	237	346	68.5%	61.6%	60.5%	58.0%
% of FP17s for the same patient ID Re-attending between 3 & 9 months - Adults	200	337	59.3%	52.1%	51.8%	50.5%
% of FP17s for Band 1 Urgent Courses	16	648	2.5%	8.0%	9.5%	9.0%
% of FP17s Relating to Free Repair or Replacements	1	648	0.2%	0.8%	0.7%	0.8%
% of FP17s Relating to Continuations	6	648	0.9%	1.0%	1.0%	1.1%
% of Patients satisfied with the dentistry they have received	3	3	N/A	92.7%	92.1%	91.5%
% of Patients satisfied with the time they had to wait for an appointment	2	3	N/A	87.6%	88.3%	87.9%



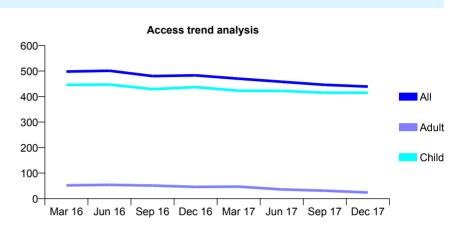
Q64 - Vital Signs At a Glance Contract Report for 168920/0001 - December 2017

Name or company name	Katherine Price
Contract type name	GDS Contract
Purpose of contract	General
Contract start date	01/03/2013
Contract end date	_

17/18 Contracted general activity (UDA)	800
Carry forward general activity (UDA)	-16
17/18 Contracted orthodontic activity (UOA)	0
Carry forward orthodontic activity (UOA)	0
Baseline contract value	£17,029.94

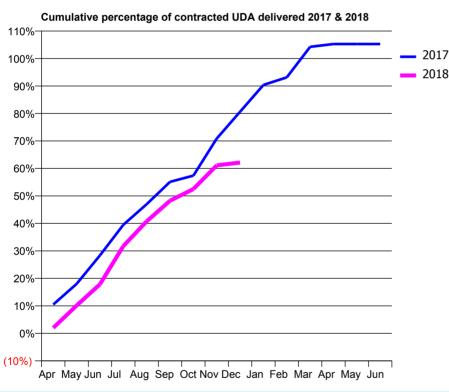
ACCESS*

Patients seen in 24 months	Total	Change since previous quarter
Quarter ending December 2016	483	
Quarter ending March 2017	470	1
Quarter ending June 2017	458	1
Quarter ending September 2017	446	1
Quarter ending December 2017	439	1
Variance since December 2016	(9.1%)	1



2017

ACTIVITY



	Adjusted Scheduled Activity	(UDA)
Month	2017	2018
April	84	16
May	144	81
June	227	143
July	316	254
August	376	326
September	441	386
October	459	420
November	567	489
December	645	497
January	723	
February	745	
March	834	
April	842	
May	842	
June	842	

40712111						
	Quantity	Base Number	Contract	AT	Region	England
% of FP17s for the same patient ID Re-attending within 3 months - Children	35	395	8.9%	9.2%	11.5%	12.0%
% of FP17s for the same patient ID Re-attending within 3 months - Adults	0	0	N/A	13.4%	15.8%	15.9%
% of FP17s for the same patient ID Re-attending between 3 & 9 months - Children	228	395	57.7%	61.6%	60.5%	58.0%
% of FP17s for the same patient ID Re-attending between 3 & 9 months - Adults	0	0	N/A	52.1%	51.8%	50.5%
% of FP17s for Band 1 Urgent Courses	0	387	0.0%	8.0%	9.5%	9.0%
% of FP17s Relating to Free Repair or Replacements	0	387	0.0%	0.8%	0.7%	0.8%
% of FP17s Relating to Continuations	0	387	0.0%	1.0%	1.0%	1.1%
% of Patients satisfied with the dentistry they have received	2	2	N/A	92.7%	92.1%	91.5%
% of Patients satisfied with the time they had to wait for an appointment	2	2	N/A	87.6%	88.3%	87.9%

^{*} This is based on patients treated on this contract for their most recent course of treatment.
Figures in italics indicate the base number of FP17s or Patient Questionnaire responses are less than 100. N/A is shown where the base number of responses is less than 10 during the period. % is calculated as Quantity/Base number*100



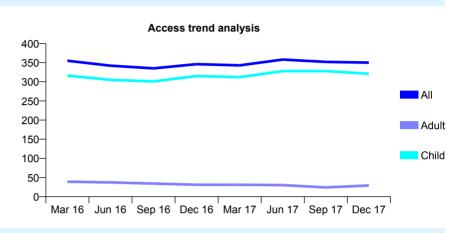
Q64 - Vital Signs At a Glance Contract Report for 171522/0001 - December 2017

Name or company name	Lechlade Dental Practice
Contract type name	GDS Contract
Purpose of contract	General
Contract start date	01/04/2014
Contract end date	

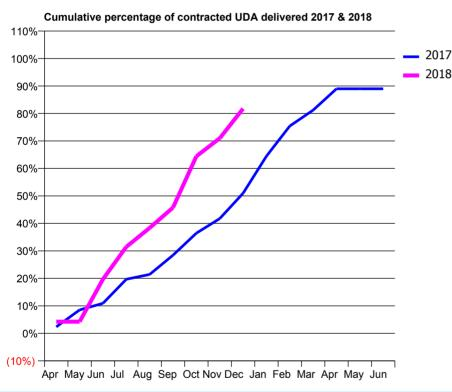
17/18 Contracted general activity (UDA)	800
Carry forward general activity (UDA)	0
17/18 Contracted orthodontic activity (UOA)	0
Carry forward orthodontic activity (UOA)	0
Baseline contract value	£18,296.31

ACCESS*

Patients seen in 24 months	Total	Change since previous quarter
Quarter ending December 2016	346	
Quarter ending March 2017	343	\rightarrow
Quarter ending June 2017	358	1
Quarter ending September 2017	352	1
Quarter ending December 2017	350	\rightarrow
Variance since December 2016	1.2%	\rightarrow



ACTIVITY



	Adjusted Scheduled Activi	ity (UDA)
Month	2017	2018
April	19	34
May	68	34
June	87	158
July	158	252
August	172	307
September	228	366
October	292	516
November	334	568
December	408	654
January	516	
February	603	
March	650	
April	712	
May	712	·
June	712	

40/12/1						
	Quantity	Base Number	Contract	AT	Region	England
% of FP17s for the same patient ID Re-attending within 3 months - Children	16	345	4.6%	9.2%	11.5%	12.0%
% of FP17s for the same patient ID Re-attending within 3 months - Adults	2	11	18.2%	13.4%	15.8%	15.9%
% of FP17s for the same patient ID Re-attending between 3 & 9 months - Children	200	345	58.0%	61.6%	60.5%	58.0%
% of FP17s for the same patient ID Re-attending between 3 & 9 months - Adults	5	11	45.5%	52.1%	51.8%	50.5%
% of FP17s for Band 1 Urgent Courses	17	322	5.3%	8.0%	9.5%	9.0%
% of FP17s Relating to Free Repair or Replacements	0	322	0.0%	0.8%	0.7%	0.8%
% of FP17s Relating to Continuations	0	322	0.0%	1.0%	1.0%	1.1%
% of Patients satisfied with the dentistry they have received	0	0	N/A	92.7%	92.1%	91.5%
% of Patients satisfied with the time they had to wait for an appointment	0	0	N/A	87.6%	88.3%	87.9%

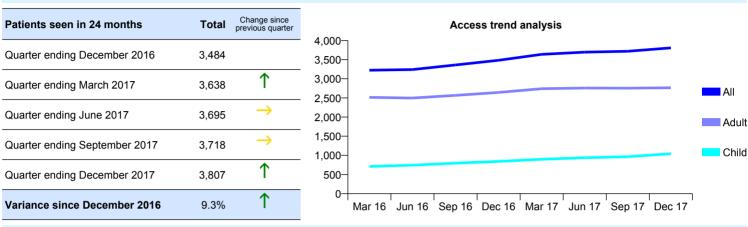


Q64 - Vital Signs At a Glance Contract Report for 172138/0001 - December 2017

Name or company name	Mr Georgios Mexias
Contract type name	GDS Contract
Purpose of contract	General
Contract start date	01/12/2013
Contract end date	_

17/18 Contracted general activity (UDA)	10,143
Carry forward general activity (UDA)	-151
17/18 Contracted orthodontic activity (UOA)	0
Carry forward orthodontic activity (UOA)	0
Baseline contract value	£214,813.49

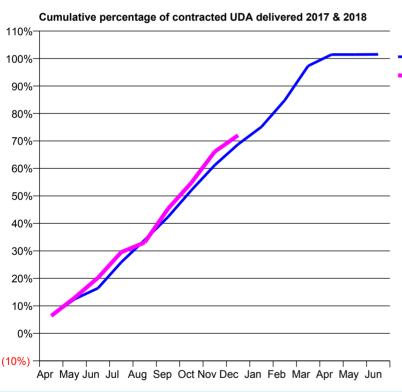
ACCESS*



2017

2018

ACTIVITY



	Adjusted Scheduled Activ	vity (UDA)
Month	2017	2018
April	648	645
May	1,264	1,314
June	1,667	2,051
July	2,629	3,000
August	3,444	3,354
September	4,297	4,602
October	5,281	5,558
November	6,206	6,702
December	6,978	7,310
January	7,619	
February	8,603	
March	9,869	
April	10,288	
May	10,287	
June	10,294	

QUALITY

	Quantity	Base Number	Contract	AT	Region	England
% of FP17s for the same patient ID Re-attending within 3 months - Children	68	1,153	5.9%	9.2%	11.5%	12.0%
% of FP17s for the same patient ID Re-attending within 3 months - Adults	407	3,025	13.5%	13.4%	15.8%	15.9%
% of FP17s for the same patient ID Re-attending between 3 & 9 months - Children	673	1,153	58.4%	61.6%	60.5%	58.0%
% of FP17s for the same patient ID Re-attending between 3 & 9 months - Adults	1,920	3,025	63.5%	52.1%	51.8%	50.5%
% of FP17s for Band 1 Urgent Courses	249	3,930	6.3%	8.0%	9.5%	9.0%
% of FP17s Relating to Free Repair or Replacements	21	3,930	0.5%	0.8%	0.7%	0.8%
% of FP17s Relating to Continuations	19	3,930	0.5%	1.0%	1.0%	1.1%
% of Patients satisfied with the dentistry they have received	14	15	93.3%	92.7%	92.1%	91.5%
% of Patients satisfied with the time they had to wait for an appointment	15	15	100.0%	87.6%	88.3%	87.9%

* This is based on patients treated on this contract for their most recent course of treatment.
Figures in italics indicate the base number of FP17s or Patient Questionnaire responses are less than 100. N/A is shown where the base number of responses is less than 10 during the period. % is calculated as Quantity/Base number*100



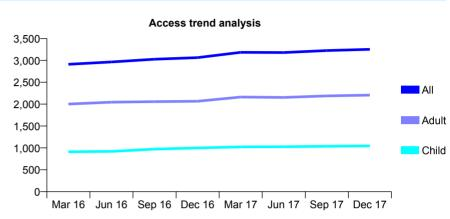
Q64 - Vital Signs At a Glance Contract Report for 173371/0001 - December 2017

Name or company name	The Parks Dental Practice
Contract type name	GDS Contract
Purpose of contract	General
Contract start date	21/03/2013
Contract end date	

17/18 Contracted general activity (UDA)	7,000
Carry forward general activity (UDA)	33
17/18 Contracted orthodontic activity (UOA)	0
Carry forward orthodontic activity (UOA)	0
Baseline contract value	£170,842.90

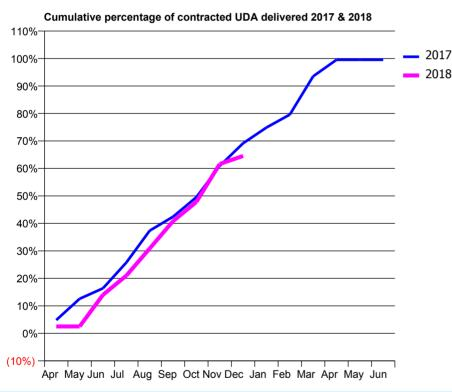
ACCESS*





2017

ACTIVITY



	Adjusted Scheduled Activ	vity (UDA)
Month	2017	2018
April	339	176
May	880	176
June	1,147	980
July	1,804	1,471
August	2,615	2,161
September	2,971	2,856
October	3,468	3,347
November	4,264	4,315
December	4,841	4,517
January	5,241	
February	5,570	
March	6,546	
April	6,967	
May	6,967	
June	6,967	

40712111						
	Quantity	Base Number	Contract	AT	Region	England
% of FP17s for the same patient ID Re-attending within 3 months - Children	111	1,270	8.7%	9.2%	11.5%	12.0%
% of FP17s for the same patient ID Re-attending within 3 months - Adults	234	1,654	14.1%	13.4%	15.8%	15.9%
% of FP17s for the same patient ID Re-attending between 3 & 9 months - Children	875	1,270	68.9%	61.6%	60.5%	58.0%
% of FP17s for the same patient ID Re-attending between 3 & 9 months - Adults	612	1,654	37.0%	52.1%	51.8%	50.5%
% of FP17s for Band 1 Urgent Courses	326	2,672	12.2%	8.0%	9.5%	9.0%
% of FP17s Relating to Free Repair or Replacements	28	2,672	1.0%	0.8%	0.7%	0.8%
% of FP17s Relating to Continuations	7	2,672	0.3%	1.0%	1.0%	1.1%
% of Patients satisfied with the dentistry they have received	7	7	N/A	92.7%	92.1%	91.5%
% of Patients satisfied with the time they had to wait for an appointment	6	7	N/A	87.6%	88.3%	87.9%

^{*} This is based on patients treated on this contract for their most recent course of treatment.
Figures in italics indicate the base number of FP17s or Patient Questionnaire responses are less than 100. N/A is shown where the base number of responses is less than 10 during the period. % is calculated as Quantity/Base number*100



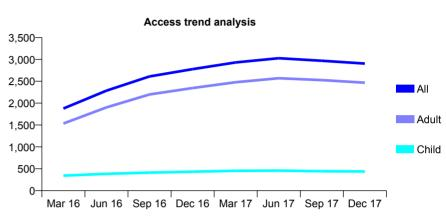
Q64 - Vital Signs At a Glance Contract Report for 178152/0001 - December 2017

Name or company name	PW & SM Phillips
Contract type name	GDS Contract
Purpose of contract	General
Contract start date	01/07/2015
Contract end date	_

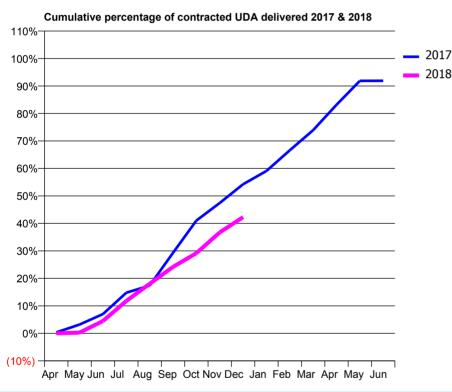
17/18 Contracted general activity (UDA)	9,000
Carry forward general activity (UDA)	0
17/18 Contracted orthodontic activity (UOA)	0
Carry forward orthodontic activity (UOA)	0
Baseline contract value	£213,666.88

ACCESS*





ACTIVITY



Adjusted Scheduled Act	ivity (UDA)
2017	2018
32	0
290	25
633	406
1,332	1,060
1,564	1,623
2,637	2,177
3,695	2,626
4,269	3,306
4,882	3,805
5,318	
5,994	_
6,653	
7,485	
8,267	
8,270	
	2017 32 290 633 1,332 1,564 2,637 3,695 4,269 4,882 5,318 5,994 6,653 7,485 8,267

Q0/12/1						
	Quantity	Base Number	Contract	AT	Region	England
% of FP17s for the same patient ID Re-attending within 3 months - Children	20	492	4.1%	9.2%	11.5%	12.0%
% of FP17s for the same patient ID Re-attending within 3 months - Adults	318	2,363	13.5%	13.4%	15.8%	15.9%
% of FP17s for the same patient ID Re-attending between 3 & 9 months - Children	276	492	56.1%	61.6%	60.5%	58.0%
% of FP17s for the same patient ID Re-attending between 3 & 9 months - Adults	1,080	2,363	45.7%	52.1%	51.8%	50.5%
% of FP17s for Band 1 Urgent Courses	342	2,133	16.0%	8.0%	9.5%	9.0%
% of FP17s Relating to Free Repair or Replacements	45	2,133	2.1%	0.8%	0.7%	0.8%
% of FP17s Relating to Continuations	0	2,133	0.0%	1.0%	1.0%	1.1%
% of Patients satisfied with the dentistry they have received	17	20	85.0%	92.7%	92.1%	91.5%
% of Patients satisfied with the time they had to wait for an appointment	18	20	90.0%	87.6%	88.3%	87.9%

^{*} This is based on patients treated on this contract for their most recent course of treatment.
Figures in italics indicate the base number of FP17s or Patient Questionnaire responses are less than 100. N/A is shown where the base number of responses is less than 10 during the period. % is calculated as Quantity/Base number*100



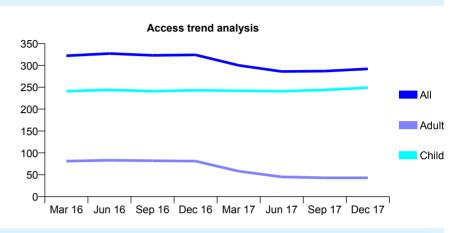
Q64 - Vital Signs At a Glance Contract Report for 179442/0001 - December 2017

Name or company name	Mr Carl Stuart Sainsbury Roberts
Contract type name	GDS Contract
Purpose of contract	General and Orthodontic
Contract start date	01/04/2014
Contract end date	

17/18 Contracted general activity (UDA)	400
Carry forward general activity (UDA)	-8
17/18 Contracted orthodontic activity (UOA)	0
Carry forward orthodontic activity (UOA)	0
Baseline contract value	£9,927.55

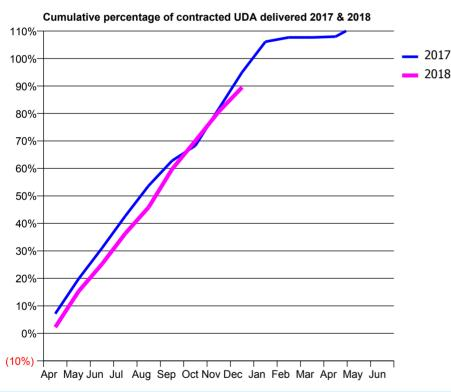
ACCESS*

Patients seen in 24 months	Total	Change since previous quarter
Quarter ending December 2016	324	
Quarter ending March 2017	300	1
Quarter ending June 2017	286	→
Quarter ending September 2017	287	\rightarrow
Quarter ending December 2017	292	\rightarrow
Variance since December 2016	(9.9%)	\



2017

ACTIVITY



	Adjusted Scheduled Activit	y (UDA)
Month	2017	2018
April	29	9
May	79	61
June	124	101
July	171	145
August	215	184
September	251	239
October	273	280
November	327	323
December	380	358
January	424	
February	431	_
March	431	
April	432	
May	450	
June	450	

Q0/12.1.						
	Quantity	Base Number	Contract	AT	Region	England
% of FP17s for the same patient ID Re-attending within 3 months - Children	17	266	6.4%	9.2%	11.5%	12.0%
% of FP17s for the same patient ID Re-attending within 3 months - Adults	3	17	17.6%	13.4%	15.8%	15.9%
% of FP17s for the same patient ID Re-attending between 3 & 9 months - Children	101	266	38.0%	61.6%	60.5%	58.0%
% of FP17s for the same patient ID Re-attending between 3 & 9 months - Adults	5	17	29.4%	52.1%	51.8%	50.5%
% of FP17s for Band 1 Urgent Courses	15	270	5.6%	8.0%	9.5%	9.0%
% of FP17s Relating to Free Repair or Replacements	0	270	0.0%	0.8%	0.7%	0.8%
% of FP17s Relating to Continuations	0	270	0.0%	1.0%	1.0%	1.1%
% of Patients satisfied with the dentistry they have received	0	0	N/A	92.7%	92.1%	91.5%
% of Patients satisfied with the time they had to wait for an appointment	0	0	N/A	87.6%	88.3%	87.9%

^{*} This is based on patients treated on this contract for their most recent course of treatment.
Figures in italics indicate the base number of FP17s or Patient Questionnaire responses are less than 100. N/A is shown where the base number of responses is less than 10 during the period. % is calculated as Quantity/Base number*100

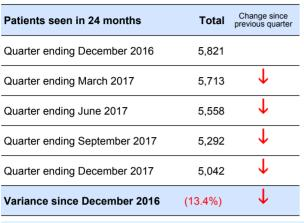


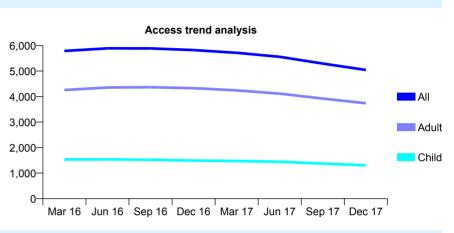
Q64 - Vital Signs At a Glance Contract Report for 181110/0001 - December 2017

Name or company name	IDH Limited
Contract type name	GDS Contract
Purpose of contract	General
Contract start date	01/03/2008
Contract end date	

17/18 Contracted general activity (UDA)	15,100
Carry forward general activity (UDA)	0
17/18 Contracted orthodontic activity (UOA)	0
Carry forward orthodontic activity (UOA)	0
Baseline contract value	£407,332.22

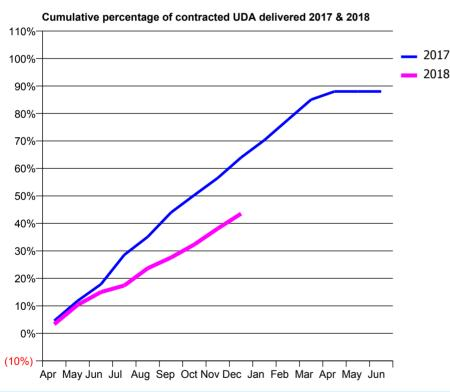
ACCESS*





2017

ACTIVITY



	Adjusted Scheduled Acti	vity (UDA)
Month	2017	2018
April	692	505
May	1,785	1,563
June	2,700	2,271
July	4,316	2,627
August	5,299	3,575
September	6,643	4,165
October	7,597	4,884
November	8,538	5,759
December	9,661	6,575
January	10,618	
February	11,730	
March	12,840	
April	13,289	
May	13,289	
June	13,289	

Q0/12.1.						
	Quantity	Base Number	Contract	AT	Region	England
% of FP17s for the same patient ID Re-attending within 3 months - Children	70	974	7.2%	9.2%	11.5%	12.0%
% of FP17s for the same patient ID Re-attending within 3 months - Adults	397	2,644	15.0%	13.4%	15.8%	15.9%
% of FP17s for the same patient ID Re-attending between 3 & 9 months - Children	369	974	37.9%	61.6%	60.5%	58.0%
% of FP17s for the same patient ID Re-attending between 3 & 9 months - Adults	825	2,644	31.2%	52.1%	51.8%	50.5%
% of FP17s for Band 1 Urgent Courses	360	3,381	10.6%	8.0%	9.5%	9.0%
% of FP17s Relating to Free Repair or Replacements	36	3,381	1.1%	0.8%	0.7%	0.8%
% of FP17s Relating to Continuations	89	3,381	2.6%	1.0%	1.0%	1.1%
% of Patients satisfied with the dentistry they have received	8	9	N/A	92.7%	92.1%	91.5%
% of Patients satisfied with the time they had to wait for an appointment	3	9	N/A	87.6%	88.3%	87.9%

^{*} This is based on patients treated on this contract for their most recent course of treatment.
Figures in italics indicate the base number of FP17s or Patient Questionnaire responses are less than 100. N/A is shown where the base number of responses is less than 10 during the period. % is calculated as Quantity/Base number*100



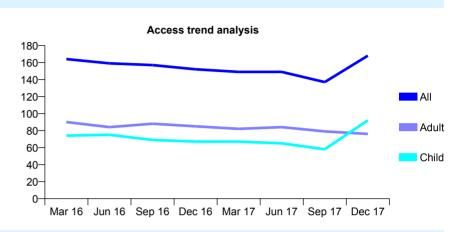
Q64 - Vital Signs At a Glance Contract Report for 181420/0001 - December 2017

Name or company name	The Cottage Dental & Implant Clinic Limited
Contract type name	GDS Contract
Purpose of contract	General
Contract start date	01/12/2008
Contract end date	

17/18 Contracted general activity (UDA)	650
Carry forward general activity (UDA)	-6
17/18 Contracted orthodontic activity (UOA)	0
Carry forward orthodontic activity (UOA)	0
Baseline contract value	£15,631.57

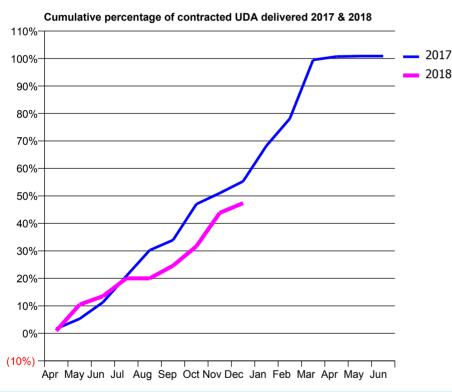
ACCESS*

Patients seen in 24 months	Total	Change since previous quarter
Quarter ending December 2016	152	
Quarter ending March 2017	149	↓
Quarter ending June 2017	149	\rightarrow
Quarter ending September 2017	137	1
Quarter ending December 2017	168	1
Variance since December 2016	10.5%	1



2017

ACTIVITY



Adjusted Scheduled Activity (UDA)				
Month	2017	2018		
April	11	6		
May	34	68		
June	74	88		
July	136	130		
August	197	130		
September	221	160		
October	306	206		
November	332	285		
December	360	308		
January	444			
February	508	_		
March	647			
April	655			
May	656			
June	656			

Q0712111						
	Quantity	Base Number	Contract	AT	Region	England
% of FP17s for the same patient ID Re-attending within 3 months - Children	5	91	5.5%	9.2%	11.5%	12.0%
% of FP17s for the same patient ID Re-attending within 3 months - Adults	7	65	10.8%	13.4%	15.8%	15.9%
% of FP17s for the same patient ID Re-attending between 3 & 9 months - Children	37	91	40.7%	61.6%	60.5%	58.0%
% of FP17s for the same patient ID Re-attending between 3 & 9 months - Adults	44	65	67.7%	52.1%	51.8%	50.5%
% of FP17s for Band 1 Urgent Courses	0	145	0.0%	8.0%	9.5%	9.0%
% of FP17s Relating to Free Repair or Replacements	0	145	0.0%	0.8%	0.7%	0.8%
% of FP17s Relating to Continuations	4	145	2.8%	1.0%	1.0%	1.1%
% of Patients satisfied with the dentistry they have received	1	1	N/A	92.7%	92.1%	91.5%
% of Patients satisfied with the time they had to wait for an appointment	1	1	N/A	87.6%	88.3%	87.9%

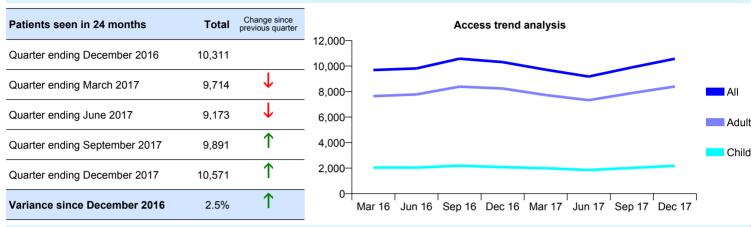


Q64 - Vital Signs At a Glance Contract Report for 182869/0001 - December 2017

Name or company name	Market Place Dental Practice Ltd
Contract type name	GDS Contract
Purpose of contract	General
Contract start date	01/04/2007
Contract end date	

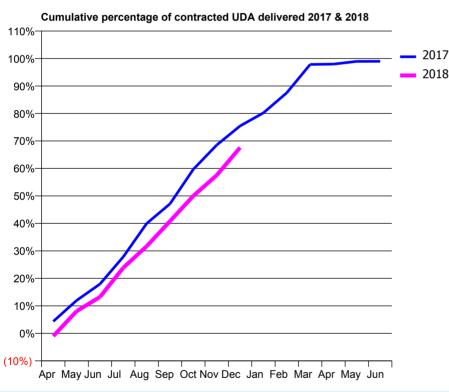
17/18 Contracted general activity (UDA)	25,000
Carry forward general activity (UDA)	258
17/18 Contracted orthodontic activity (UOA)	0
Carry forward orthodontic activity (UOA)	0
Baseline contract value	£641,908.33

ACCESS*



2017

ACTIVITY



	Adjusted Scheduled Activity (UDA)				
Month	2017	2018			
April	1,092	-258			
May	2,996	2,019			
June	4,489	3,312			
July	6,967	5,971			
August	9,998	7,919			
September	11,782	10,209			
October	14,925	12,506			
November	17,128	14,381			
December	18,867	16,901			
January	20,054				
February	21,878	_			
March	24,459				
April	24,490				
May	24,738				
June	24,742				

COALITI						
	Quantity	Base Number	Contract	AT	Region	England
% of FP17s for the same patient ID Re-attending within 3 months - Children	82	2,037	4.0%	9.2%	11.5%	12.0%
% of FP17s for the same patient ID Re-attending within 3 months - Adults	833	8,158	10.2%	13.4%	15.8%	15.9%
% of FP17s for the same patient ID Re-attending between 3 & 9 months - Children	802	2,037	39.4%	61.6%	60.5%	58.0%
% of FP17s for the same patient ID Re-attending between 3 & 9 months - Adults	3,451	8,158	42.3%	52.1%	51.8%	50.5%
% of FP17s for Band 1 Urgent Courses	768	10,131	7.6%	8.0%	9.5%	9.0%
% of FP17s Relating to Free Repair or Replacements	34	10,131	0.3%	0.8%	0.7%	0.8%
% of FP17s Relating to Continuations	143	10,131	1.4%	1.0%	1.0%	1.1%
% of Patients satisfied with the dentistry they have received	14	15	93.3%	92.7%	92.1%	91.5%
% of Patients satisfied with the time they had to wait for an appointment	12	15	80.0%	87.6%	88.3%	87.9%

^{*} This is based on patients treated on this contract for their most recent course of treatment.
Figures in italics indicate the base number of FP17s or Patient Questionnaire responses are less than 100. N/A is shown where the base number of responses is less than 10 during the period. % is calculated as Quantity/Base number*100

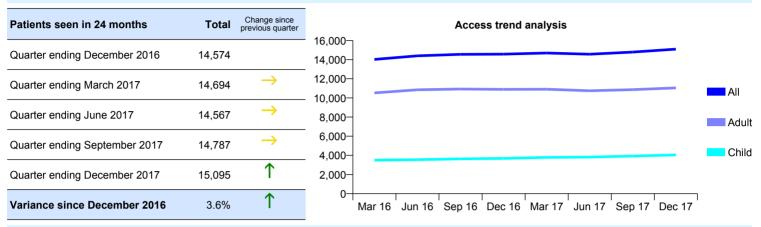


Q64 - Vital Signs At a Glance Contract Report for 182877/0002 - December 2017

Name or company name	Smileright Limited
Contract type name	GDS Contract
Purpose of contract	General
Contract start date	01/04/2011
Contract end date	_

17/18 Contracted general activity (UDA)	50,008
Carry forward general activity (UDA)	801
17/18 Contracted orthodontic activity (UOA)	0
Carry forward orthodontic activity (UOA)	0
Baseline contract value	£1,192,608.25

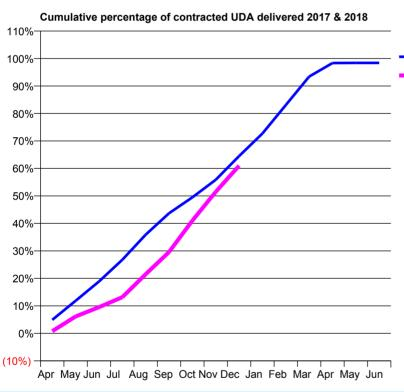
ACCESS*



2017

2018

ACTIVITY



	Adjusted Scheduled Ac	tivity (UDA)
Month	2017	2018
April	2,457	390
May	5,923	3,072
June	9,436	4,763
July	13,388	6,584
August	17,954	10,758
September	21,844	14,794
October	24,754	20,515
November	27,937	25,745
December	32,256	30,504
January	36,362	
February	41,537	
March	46,716	
April	49,184	
May	49,207	
June	49,207	

Q0/12.1.						
	Quantity	Base Number	Contract	AT	Region	England
% of FP17s for the same patient ID Re-attending within 3 months - Children	201	3,268	6.2%	9.2%	11.5%	12.0%
% of FP17s for the same patient ID Re-attending within 3 months - Adults	722	7,785	9.3%	13.4%	15.8%	15.9%
% of FP17s for the same patient ID Re-attending between 3 & 9 months - Children	1,538	3,268	47.1%	61.6%	60.5%	58.0%
% of FP17s for the same patient ID Re-attending between 3 & 9 months - Adults	3,232	7,785	41.5%	52.1%	51.8%	50.5%
% of FP17s for Band 1 Urgent Courses	365	10,320	3.5%	8.0%	9.5%	9.0%
% of FP17s Relating to Free Repair or Replacements	102	10,320	1.0%	0.8%	0.7%	0.8%
% of FP17s Relating to Continuations	58	10,320	0.6%	1.0%	1.0%	1.1%
% of Patients satisfied with the dentistry they have received	28	31	90.3%	92.7%	92.1%	91.5%
% of Patients satisfied with the time they had to wait for an appointment	29	31	93.5%	87.6%	88.3%	87.9%



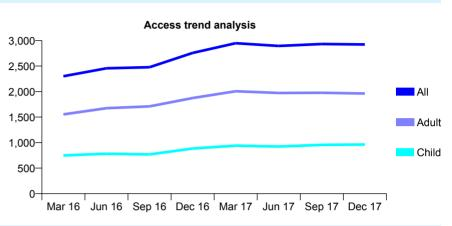
Q64 - Vital Signs At a Glance Contract Report for 184209/0001 - December 2017

Name or company name	Smilecare Swindon Limited
Contract type name	PDS Plus Contract
Purpose of contract	General
Contract start date	01/04/2013
Contract end date	31/03/2018

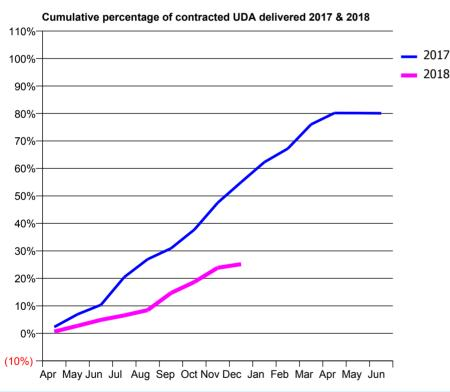
17/18 Contracted general activity (UDA)	16,000
Carry forward general activity (UDA)	0
17/18 Contracted orthodontic activity (UOA)	0
Carry forward orthodontic activity (UOA)	0
Baseline contract value	£196,809.03

ACCESS*





ACTIVITY



	Adjusted Scheduled Acti	ivity (UDA)
Month	2017	2018
April	279	102
May	835	440
June	1,244	784
July	2,459	1,045
August	3,237	1,352
September	3,711	2,353
October	4,529	2,992
November	5,702	3,819
December	6,599	4,029
January	7,478	
February	8,066	
March	9,125	
April	9,621	
May	9,618	
June	9,608	

40712111						
	Quantity	Base Number	Contract	AT	Region	England
% of FP17s for the same patient ID Re-attending within 3 months - Children	33	725	4.6%	9.2%	11.5%	12.0%
% of FP17s for the same patient ID Re-attending within 3 months - Adults	172	1,469	11.7%	13.4%	15.8%	15.9%
% of FP17s for the same patient ID Re-attending between 3 & 9 months - Children	389	725	53.7%	61.6%	60.5%	58.0%
% of FP17s for the same patient ID Re-attending between 3 & 9 months - Adults	721	1,469	49.1%	52.1%	51.8%	50.5%
% of FP17s for Band 1 Urgent Courses	199	2,001	9.9%	8.0%	9.5%	9.0%
% of FP17s Relating to Free Repair or Replacements	29	2,001	1.4%	0.8%	0.7%	0.8%
% of FP17s Relating to Continuations	2	2,001	0.1%	1.0%	1.0%	1.1%
% of Patients satisfied with the dentistry they have received	3	4	N/A	92.7%	92.1%	91.5%
% of Patients satisfied with the time they had to wait for an appointment	4	4	N/A	87.6%	88.3%	87.9%



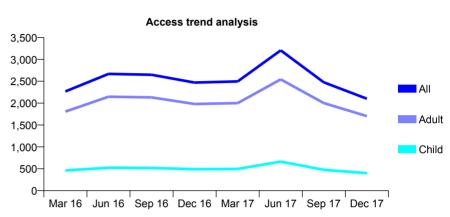
Q64 - Vital Signs At a Glance Contract Report for 184381/0002 - December 2017

Name or company name	Tetbury Dental Practice
Contract type name	GDS Contract
Purpose of contract	General
Contract start date	01/04/2012
Contract end date	

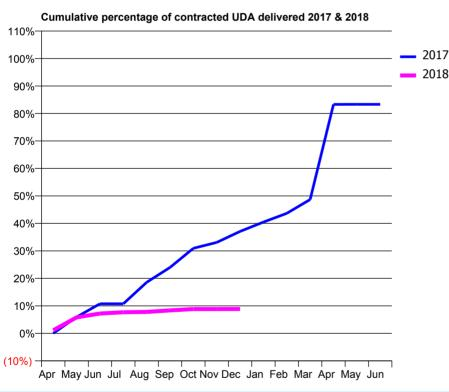
17/18 Contracted general activity (UDA)	6,131
Carry forward general activity (UDA)	0
17/18 Contracted orthodontic activity (UOA)	0
Carry forward orthodontic activity (UOA)	0
Baseline contract value	£127,192.26

ACCESS*





ACTIVITY



Adjusted Scheduled Act	ivity (UDA)
2017	2018
0	70
365	356
659	442
659	471
1,140	478
1,471	513
1,898	543
2,028	543
2,274	544
2,483	
2,678	
2,985	
5,107	
5,109	
5,109	
	2017 0 365 659 659 1,140 1,471 1,898 2,028 2,274 2,483 2,678 2,985 5,107 5,109

40712111						
	Quantity	Base Number	Contract	AT	Region	England
% of FP17s for the same patient ID Re-attending within 3 months - Children	7	487	1.4%	9.2%	11.5%	12.0%
% of FP17s for the same patient ID Re-attending within 3 months - Adults	106	1,701	6.2%	13.4%	15.8%	15.9%
% of FP17s for the same patient ID Re-attending between 3 & 9 months - Children	135	487	27.7%	61.6%	60.5%	58.0%
% of FP17s for the same patient ID Re-attending between 3 & 9 months - Adults	335	1,701	19.7%	52.1%	51.8%	50.5%
% of FP17s for Band 1 Urgent Courses	13	215	6.0%	8.0%	9.5%	9.0%
% of FP17s Relating to Free Repair or Replacements	5	215	2.3%	0.8%	0.7%	0.8%
% of FP17s Relating to Continuations	23	215	10.7%	1.0%	1.0%	1.1%
% of Patients satisfied with the dentistry they have received	1	1	N/A	92.7%	92.1%	91.5%
% of Patients satisfied with the time they had to wait for an appointment	1	1	N/A	87.6%	88.3%	87.9%



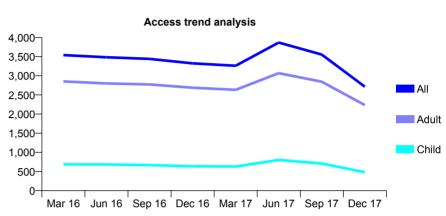
Q64 - Vital Signs At a Glance Contract Report for 184381/0003 - December 2017

Name or company name	Tetbury Dental Practice
Contract type name	GDS Contract
Purpose of contract	General
Contract start date	01/04/2012
Contract end date	

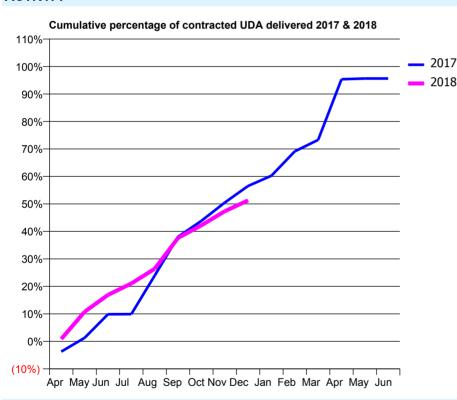
17/18 Contracted general activity (UDA)	11,640
Carry forward general activity (UDA)	0
17/18 Contracted orthodontic activity (UOA)	0
Carry forward orthodontic activity (UOA)	0
Baseline contract value	£241,240.38

ACCESS*





ACTIVITY



	Adjusted Scheduled Activity (UDA)			
Month	2017	2018		
April	-437	99		
May	148	1,252		
June	1,148	1,968		
July	1,153	2,451		
August	2,785	3,072		
September	4,427	4,379		
October	5,103	4,913		
November	5,876	5,510		
December	6,580	5,970		
January	7,016			
February	8,046			
March	8,532			
April	11,099			
May	11,130			
June	11,131			

Q0/12.1.						
	Quantity	Base Number	Contract	AT	Region	England
% of FP17s for the same patient ID Re-attending within 3 months - Children	40	873	4.6%	9.2%	11.5%	12.0%
% of FP17s for the same patient ID Re-attending within 3 months - Adults	270	3,556	7.6%	13.4%	15.8%	15.9%
% of FP17s for the same patient ID Re-attending between 3 & 9 months - Children	458	873	52.5%	61.6%	60.5%	58.0%
% of FP17s for the same patient ID Re-attending between 3 & 9 months - Adults	1,851	3,556	52.1%	52.1%	51.8%	50.5%
% of FP17s for Band 1 Urgent Courses	281	3,109	9.0%	8.0%	9.5%	9.0%
% of FP17s Relating to Free Repair or Replacements	21	3,109	0.7%	0.8%	0.7%	0.8%
% of FP17s Relating to Continuations	29	3,109	0.9%	1.0%	1.0%	1.1%
% of Patients satisfied with the dentistry they have received	8	8	N/A	92.7%	92.1%	91.5%
% of Patients satisfied with the time they had to wait for an appointment	8	8	N/A	87.6%	88.3%	87.9%

^{*} This is based on patients treated on this contract for their most recent course of treatment.
Figures in italics indicate the base number of FP17s or Patient Questionnaire responses are less than 100. N/A is shown where the base number of responses is less than 10 during the period. % is calculated as Quantity/Base number*100



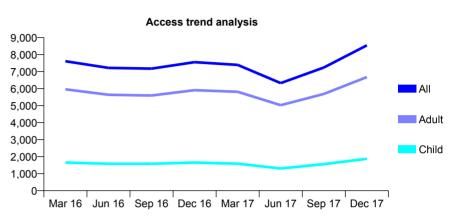
Q64 - Vital Signs At a Glance Contract Report for 184381/0004 - December 2017

Name or company name	Tetbury Dental Practice
Contract type name	GDS Contract
Purpose of contract	General
Contract start date	01/04/2012
Contract end date	

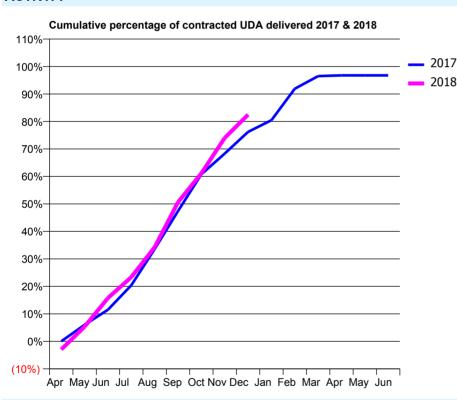
17/18 Contracted general activity (UDA)	18,740
Carry forward general activity (UDA)	606
17/18 Contracted orthodontic activity (UOA)	0
Carry forward orthodontic activity (UOA)	0
Baseline contract value	£397,268.21

ACCESS*

Patients seen in 24 months	Total	Change since previous quarter
Quarter ending December 2016	7,552	
Quarter ending March 2017	7,390	1
Quarter ending June 2017	6,321	1
Quarter ending September 2017	7,234	↑
Quarter ending December 2017	8,540	↑
Variance since December 2016	13.1%	1



ACTIVITY



	Adjusted Scheduled Act	ivity (UDA)
Month	2017	2018
April	0	-555
May	1,129	1,002
June	2,159	2,958
July	3,825	4,381
August	6,293	6,425
September	8,885	9,488
October	11,390	11,456
November	12,806	13,873
December	14,281	15,454
January	15,076	
February	17,223	
March	18,085	
April	18,132	
May	18,133	
June	18,134	

Q0/12.1.						
	Quantity	Base Number	Contract	AT	Region	England
% of FP17s for the same patient ID Re-attending within 3 months - Children	60	2,002	3.0%	9.2%	11.5%	12.0%
% of FP17s for the same patient ID Re-attending within 3 months - Adults	653	6,997	9.3%	13.4%	15.8%	15.9%
% of FP17s for the same patient ID Re-attending between 3 & 9 months - Children	930	2,002	46.5%	61.6%	60.5%	58.0%
% of FP17s for the same patient ID Re-attending between 3 & 9 months - Adults	2,698	6,997	38.6%	52.1%	51.8%	50.5%
% of FP17s for Band 1 Urgent Courses	683	8,981	7.6%	8.0%	9.5%	9.0%
% of FP17s Relating to Free Repair or Replacements	63	8,981	0.7%	0.8%	0.7%	0.8%
% of FP17s Relating to Continuations	103	8,981	1.1%	1.0%	1.0%	1.1%
% of Patients satisfied with the dentistry they have received	9	9	N/A	92.7%	92.1%	91.5%
% of Patients satisfied with the time they had to wait for an appointment	7	9	N/A	87.6%	88.3%	87.9%

^{*} This is based on patients treated on this contract for their most recent course of treatment.
Figures in italics indicate the base number of FP17s or Patient Questionnaire responses are less than 100. N/A is shown where the base number of responses is less than 10 during the period. % is calculated as Quantity/Base number*100



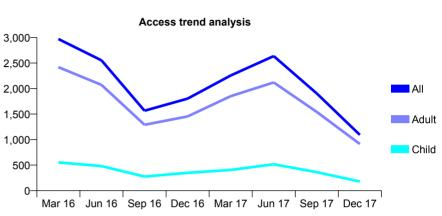
Q64 - Vital Signs At a Glance Contract Report for 186503/0001 - December 2017

Name or company name	The Market Place Dental Practice Partnersl
Contract type name	GDS Contract
Purpose of contract	General
Contract start date	01/10/2012
Contract end date	

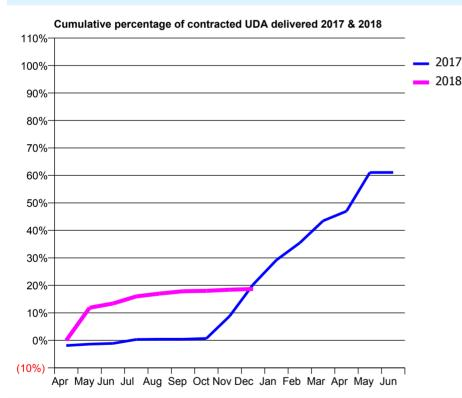
17/18 Contracted general activity (UDA)	7,022
Carry forward general activity (UDA)	0
17/18 Contracted orthodontic activity (UOA)	0
Carry forward orthodontic activity (UOA)	0
Baseline contract value	£158,018.93

ACCESS*





ACTIVITY



	Adjusted Schedule	d Activity (UDA)
Month	2017	2018
April	-134	0
May	-99	834
June	-80	942
July	24	1,124
August	29	1,195
September	29	1,254
October	48	1,265
November	623	1,295
December	1,426	1,314
January	2,052	
February	2,490	
March	3,054	
April	3,299	
May	4,289	
June	4,290	

40712111						
	Quantity	Base Number	Contract	AT	Region	England
% of FP17s for the same patient ID Re-attending within 3 months - Children	2	262	0.8%	9.2%	11.5%	12.0%
% of FP17s for the same patient ID Re-attending within 3 months - Adults	40	1,049	3.8%	13.4%	15.8%	15.9%
% of FP17s for the same patient ID Re-attending between 3 & 9 months - Children	3	262	1.1%	61.6%	60.5%	58.0%
% of FP17s for the same patient ID Re-attending between 3 & 9 months - Adults	37	1,049	3.5%	52.1%	51.8%	50.5%
% of FP17s for Band 1 Urgent Courses	39	621	6.3%	8.0%	9.5%	9.0%
% of FP17s Relating to Free Repair or Replacements	2	621	0.3%	0.8%	0.7%	0.8%
% of FP17s Relating to Continuations	7	621	1.1%	1.0%	1.0%	1.1%
% of Patients satisfied with the dentistry they have received	4	4	N/A	92.7%	92.1%	91.5%
% of Patients satisfied with the time they had to wait for an appointment	3	4	N/A	87.6%	88.3%	87.9%



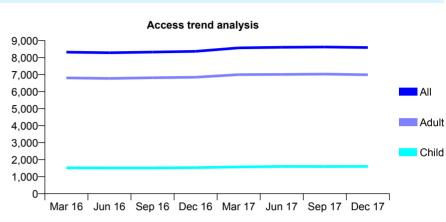
Q64 - Vital Signs At a Glance Contract Report for 187089/0001 - December 2017

Name or company name	Execudent Limited
Contract type name	GDS Contract
Purpose of contract	General
Contract start date	01/04/2012
Contract end date	

17/18 Contracted general activity (UDA)	29,491
Carry forward general activity (UDA)	0
17/18 Contracted orthodontic activity (UOA)	0
Carry forward orthodontic activity (UOA)	0
Baseline contract value	£605,755.90

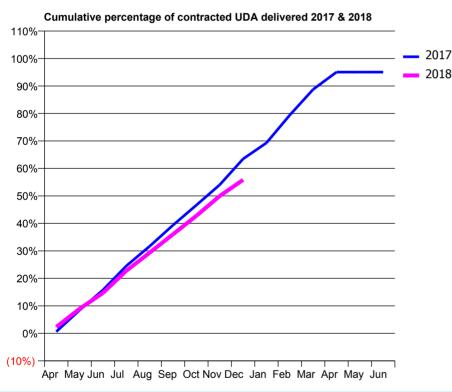
ACCESS*





2017

ACTIVITY



Adjusted Scheduled Activity (UDA)		
Month	2017	2018
April	179	683
May	2,495	2,637
June	4,653	4,336
July	7,238	6,717
August	9,350	8,656
September	11,613	10,631
October	13,758	12,615
November	15,941	14,740
December	18,717	16,468
January	20,434	
February	23,423	
March	26,177	
April	28,027	
May	28,027	
June	28,027	

40712111						
	Quantity	Base Number	Contract	AT	Region	England
% of FP17s for the same patient ID Re-attending within 3 months - Children	59	1,544	3.8%	9.2%	11.5%	12.0%
% of FP17s for the same patient ID Re-attending within 3 months - Adults	566	6,712	8.4%	13.4%	15.8%	15.9%
% of FP17s for the same patient ID Re-attending between 3 & 9 months - Children	770	1,544	49.9%	61.6%	60.5%	58.0%
% of FP17s for the same patient ID Re-attending between 3 & 9 months - Adults	3,274	6,712	48.8%	52.1%	51.8%	50.5%
% of FP17s for Band 1 Urgent Courses	339	7,590	4.5%	8.0%	9.5%	9.0%
% of FP17s Relating to Free Repair or Replacements	43	7,590	0.6%	0.8%	0.7%	0.8%
% of FP17s Relating to Continuations	38	7,590	0.5%	1.0%	1.0%	1.1%
% of Patients satisfied with the dentistry they have received	19	19	100.0%	92.7%	92.1%	91.5%
% of Patients satisfied with the time they had to wait for an appointment	19	19	100.0%	87.6%	88.3%	87.9%

^{*} This is based on patients treated on this contract for their most recent course of treatment.
Figures in italics indicate the base number of FP17s or Patient Questionnaire responses are less than 100. N/A is shown where the base number of responses is less than 10 during the period. % is calculated as Quantity/Base number*100



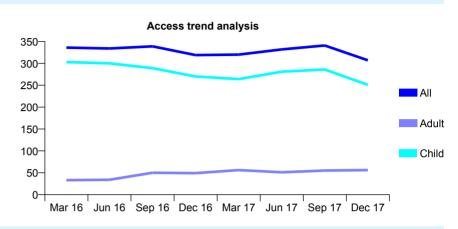
Q64 - Vital Signs At a Glance Contract Report for 191221/0001 - December 2017

Name or company name	Mid Wessex Orthodontic Clinic
Contract type name	GDS Contract
Purpose of contract	General and Orthodontic
Contract start date	01/03/2013
Contract end date	

17/18 Contracted general activity (UDA)	20
Carry forward general activity (UDA)	0
17/18 Contracted orthodontic activity (UOA)	4,147
Carry forward orthodontic activity (UOA)	82
Baseline contract value	£275,552.18

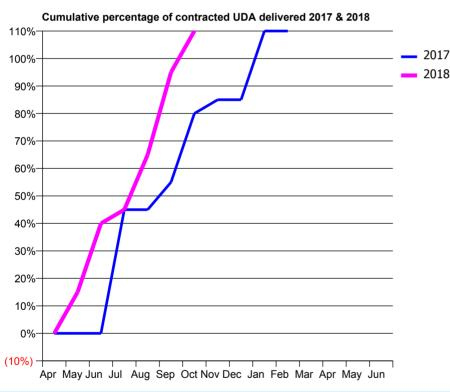
ACCESS*

Patients seen in 24 months	Total	Change since previous quarter
Quarter ending December 2016	319	
Quarter ending March 2017	320	\rightarrow
Quarter ending June 2017	332	1
Quarter ending September 2017	341	1
Quarter ending December 2017	307	→
Variance since December 2016	(3.8%)	1



2017

ACTIVITY



Adjusted Scheduled Activity (UDA)		
Month	2017	2018
April	0	0
May	0	3
June	0	8
July	9	9
August	9	13
September	11	19
October	16	22
November	17	25
December	17	26
January	22	
February	22	
March	24	
April	24	
May	24	
June	24	

40712111						
	Quantity	Base Number	Contract	AT	Region	England
% of FP17s for the same patient ID Re-attending within 3 months - Children	2	456	0.4%	9.2%	11.5%	12.0%
% of FP17s for the same patient ID Re-attending within 3 months - Adults	0	41	0.0%	13.4%	15.8%	15.9%
% of FP17s for the same patient ID Re-attending between 3 & 9 months - Children	4	456	0.9%	61.6%	60.5%	58.0%
% of FP17s for the same patient ID Re-attending between 3 & 9 months - Adults	1	41	2.4%	52.1%	51.8%	50.5%
% of FP17s for Band 1 Urgent Courses	0	26	0.0%	8.0%	9.5%	9.0%
% of FP17s Relating to Free Repair or Replacements	0	26	0.0%	0.8%	0.7%	0.8%
% of FP17s Relating to Continuations	0	26	0.0%	1.0%	1.0%	1.1%
% of Patients satisfied with the dentistry they have received	0	0	N/A	92.7%	92.1%	91.5%
% of Patients satisfied with the time they had to wait for an appointment	0	0	N/A	87.6%	88.3%	87.9%

^{*} This is based on patients treated on this contract for their most recent course of treatment.
Figures in italics indicate the base number of FP17s or Patient Questionnaire responses are less than 100. N/A is shown where the base number of responses is less than 10 during the period. % is calculated as Quantity/Base number*100



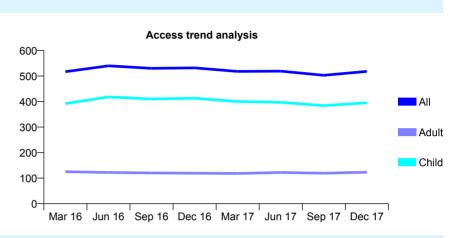
Q64 - Vital Signs At a Glance Contract Report for 193046/0001 - December 2017

Name or company name	Mr Ahmed Giaziri
Contract type name	GDS Contract
Purpose of contract	General
Contract start date	20/11/2013
Contract end date	_

17/18 Contracted general activity (UDA)	1,000
Carry forward general activity (UDA)	-20
17/18 Contracted orthodontic activity (UOA)	0
Carry forward orthodontic activity (UOA)	0
Baseline contract value	£24,052.59

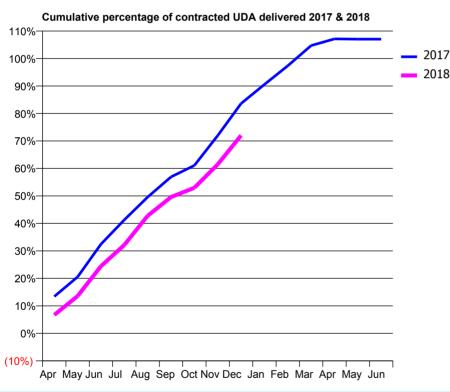
ACCESS*

Patients seen in 24 months	Total	Change since previous quarter
Quarter ending December 2016	532	
Quarter ending March 2017	518	1
Quarter ending June 2017	519	\rightarrow
Quarter ending September 2017	503	1
Quarter ending December 2017	518	1
Variance since December 2016	(2.6%)	1



2017

ACTIVITY



Adjusted Scheduled Ad	ctivity (UDA)
2017	2018
134	67
205	136
325	245
413	322
496	428
569	496
611	530
720	615
836	720
905	
973	_
1,047	
1,071	
1,070	
1,070	
	2017 134 205 325 413 496 569 611 720 836 905 973 1,047 1,071 1,070

COALITI						
	Quantity	Base Number	Contract	AT	Region	England
% of FP17s for the same patient ID Re-attending within 3 months - Children	15	440	3.4%	9.2%	11.5%	12.0%
% of FP17s for the same patient ID Re-attending within 3 months - Adults	8	91	8.8%	13.4%	15.8%	15.9%
% of FP17s for the same patient ID Re-attending between 3 & 9 months - Children	290	440	65.9%	61.6%	60.5%	58.0%
% of FP17s for the same patient ID Re-attending between 3 & 9 months - Adults	63	91	69.2%	52.1%	51.8%	50.5%
% of FP17s for Band 1 Urgent Courses	21	515	4.1%	8.0%	9.5%	9.0%
% of FP17s Relating to Free Repair or Replacements	0	515	0.0%	0.8%	0.7%	0.8%
% of FP17s Relating to Continuations	0	515	0.0%	1.0%	1.0%	1.1%
% of Patients satisfied with the dentistry they have received	2	2	N/A	92.7%	92.1%	91.5%
% of Patients satisfied with the time they had to wait for an appointment	2	2	N/A	87.6%	88.3%	87.9%



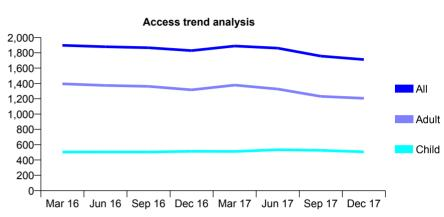
Q64 - Vital Signs At a Glance Contract Report for 194360/0001 - December 2017

Name or company name	Dr M Alizadeh
Contract type name	GDS Contract
Purpose of contract	General
Contract start date	01/11/2010
Contract end date	_

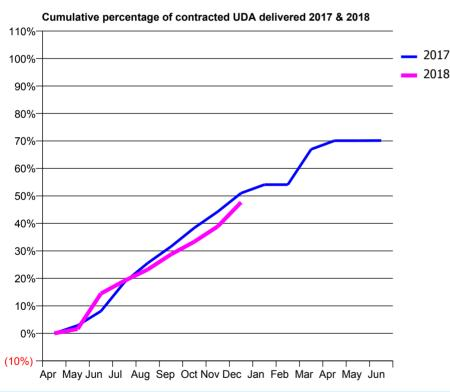
17/18 Contracted general activity (UDA)	7,052
Carry forward general activity (UDA)	0
17/18 Contracted orthodontic activity (UOA)	0
Carry forward orthodontic activity (UOA)	0
Baseline contract value	£166,374.94

ACCESS*





ACTIVITY



	Adjusted Scheduled Act	ivity (UDA)
Month	2017	2018
April	0	0
May	204	112
June	571	1,022
July	1,309	1,348
August	1,803	1,637
September	2,228	2,027
October	2,708	2,353
November	3,123	2,744
December	3,598	3,362
January	3,816	
February	3,816	
March	4,722	
April	4,943	
May	4,943	
June	4,946	

40712111						
	Quantity	Base Number	Contract	AT	Region	England
% of FP17s for the same patient ID Re-attending within 3 months - Children	31	542	5.7%	9.2%	11.5%	12.0%
% of FP17s for the same patient ID Re-attending within 3 months - Adults	193	1,324	14.6%	13.4%	15.8%	15.9%
% of FP17s for the same patient ID Re-attending between 3 & 9 months - Children	258	542	47.6%	61.6%	60.5%	58.0%
% of FP17s for the same patient ID Re-attending between 3 & 9 months - Adults	585	1,324	44.2%	52.1%	51.8%	50.5%
% of FP17s for Band 1 Urgent Courses	94	1,766	5.3%	8.0%	9.5%	9.0%
% of FP17s Relating to Free Repair or Replacements	25	1,766	1.4%	0.8%	0.7%	0.8%
% of FP17s Relating to Continuations	83	1,766	4.7%	1.0%	1.0%	1.1%
% of Patients satisfied with the dentistry they have received	1	1	N/A	92.7%	92.1%	91.5%
% of Patients satisfied with the time they had to wait for an appointment	1	1	N/A	87.6%	88.3%	87.9%

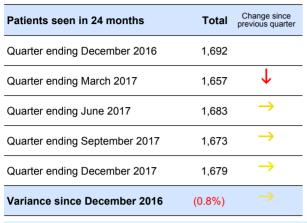


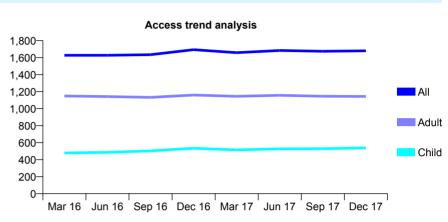
Q64 - Vital Signs At a Glance Contract Report for 198013/0001 - December 2017

Name or company name	Mr M Monsef
Contract type name	GDS Contract
Purpose of contract	General
Contract start date	01/01/2012
Contract end date	

17/18 Contracted general activity (UDA)	6,000
Carry forward general activity (UDA)	15
17/18 Contracted orthodontic activity (UOA)	0
Carry forward orthodontic activity (UOA)	0
Baseline contract value	£141,609.33

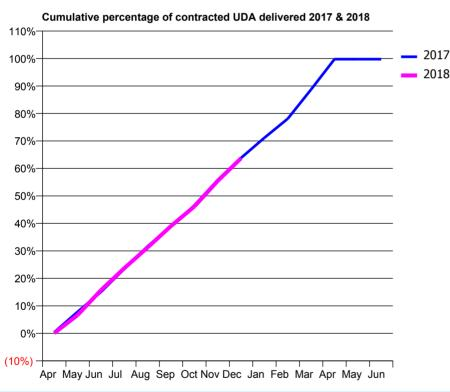
ACCESS*





2017

ACTIVITY



Adjusted Scheduled Activity (UDA)			
Month	2017	2018	
April	26	5	
May	471	399	
June	903	943	
July	1,408	1,423	
August	1,902	1,876	
September	2,330	2,344	
October	2,795	2,770	
November	3,348	3,328	
December	3,831	3,823	
January	4,270		
February	4,686		
March	5,326		
April	5,985		
May	5,985		
June	5,985		

40712111						
	Quantity	Base Number	Contract	AT	Region	England
% of FP17s for the same patient ID Re-attending within 3 months - Children	32	620	5.2%	9.2%	11.5%	12.0%
% of FP17s for the same patient ID Re-attending within 3 months - Adults	108	1,299	8.3%	13.4%	15.8%	15.9%
% of FP17s for the same patient ID Re-attending between 3 & 9 months - Children	418	620	67.4%	61.6%	60.5%	58.0%
% of FP17s for the same patient ID Re-attending between 3 & 9 months - Adults	933	1,299	71.8%	52.1%	51.8%	50.5%
% of FP17s for Band 1 Urgent Courses	78	1,671	4.7%	8.0%	9.5%	9.0%
% of FP17s Relating to Free Repair or Replacements	4	1,671	0.2%	0.8%	0.7%	0.8%
% of FP17s Relating to Continuations	5	1,671	0.3%	1.0%	1.0%	1.1%
% of Patients satisfied with the dentistry they have received	8	8	N/A	92.7%	92.1%	91.5%
% of Patients satisfied with the time they had to wait for an appointment	8	8	N/A	87.6%	88.3%	87.9%

^{*} This is based on patients treated on this contract for their most recent course of treatment.
Figures in italics indicate the base number of FP17s or Patient Questionnaire responses are less than 100. N/A is shown where the base number of responses is less than 10 during the period. % is calculated as Quantity/Base number*100



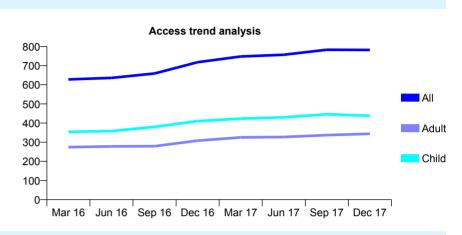
Q64 - Vital Signs At a Glance Contract Report for 198137/0001 - December 2017

Name or company name	London Road Dental Practice
Contract type name	GDS Contract
Purpose of contract	General
Contract start date	01/10/2012
Contract end date	

17/18 Contracted general activity (UDA)	1,673
Carry forward general activity (UDA)	-31
17/18 Contracted orthodontic activity (UOA)	0
Carry forward orthodontic activity (UOA)	0
Baseline contract value	£35,791.92

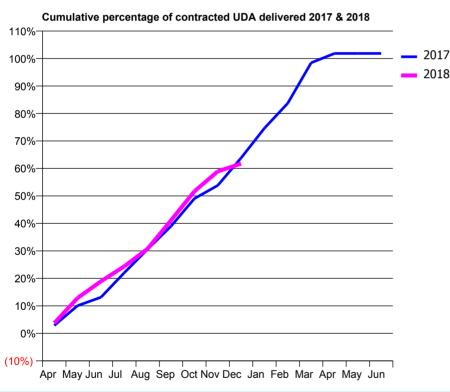
ACCESS*

Patients seen in 24 months	Total	Change since previous quarter
Quarter ending December 2016	718	
Quarter ending March 2017	748	1
Quarter ending June 2017	757	\rightarrow
Quarter ending September 2017	783	1
Quarter ending December 2017	782	\rightarrow
Variance since December 2016	8.9%	↑



2017

ACTIVITY



	Adjusted Scheduled Activi	ity (UDA)
Month	2017	2018
April	48	62
May	169	216
June	220	317
July	369	408
August	512	515
September	652	688
October	820	865
November	900	986
December	1,068	1,033
January	1,249	
February	1,401	
March	1,647	
April	1,704	
May	1,704	
June	1,704	

Q07.2.1 .						
	Quantity	Base Number	Contract	AT	Region	England
% of FP17s for the same patient ID Re-attending within 3 months - Children	20	526	3.8%	9.2%	11.5%	12.0%
% of FP17s for the same patient ID Re-attending within 3 months - Adults	15	266	5.6%	13.4%	15.8%	15.9%
% of FP17s for the same patient ID Re-attending between 3 & 9 months - Children	383	526	72.8%	61.6%	60.5%	58.0%
% of FP17s for the same patient ID Re-attending between 3 & 9 months - Adults	182	266	68.4%	52.1%	51.8%	50.5%
% of FP17s for Band 1 Urgent Courses	31	755	4.1%	8.0%	9.5%	9.0%
% of FP17s Relating to Free Repair or Replacements	0	755	0.0%	0.8%	0.7%	0.8%
% of FP17s Relating to Continuations	0	755	0.0%	1.0%	1.0%	1.1%
% of Patients satisfied with the dentistry they have received	2	2	N/A	92.7%	92.1%	91.5%
% of Patients satisfied with the time they had to wait for an appointment	2	2	N/A	87.6%	88.3%	87.9%

^{*} This is based on patients treated on this contract for their most recent course of treatment.
Figures in italics indicate the base number of FP17s or Patient Questionnaire responses are less than 100. N/A is shown where the base number of responses is less than 10 during the period. % is calculated as Quantity/Base number*100

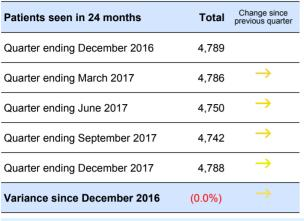


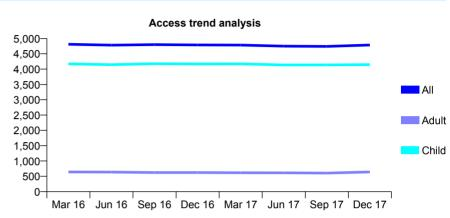
Q64 - Vital Signs At a Glance Contract Report for 198846/0001 - December 2017

Name or company name	St James Dental - Quedgeley
Contract type name	GDS Contract
Purpose of contract	General
Contract start date	01/04/2014
Contract end date	

17/18 Contracted general activity (UDA)	13,750
Carry forward general activity (UDA)	0
17/18 Contracted orthodontic activity (UOA)	0
Carry forward orthodontic activity (UOA)	0
Baseline contract value	£321,954.20

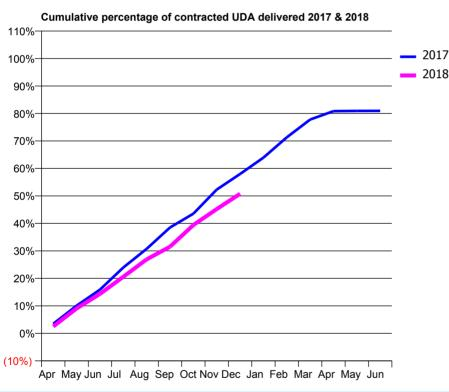
ACCESS*





2017

ACTIVITY



	Adjusted Scheduled Acti	vity (UDA)
Month	2017	2018
April	479	345
May	1,388	1,246
June	2,187	1,975
July	3,296	2,831
August	4,228	3,701
September	5,297	4,336
October	5,986	5,421
November	7,193	6,220
December	7,973	6,981
January	8,789	
February	9,806	
March	10,697	
April	11,117	
May	11,128	
June	11,130	

Q07.2.1 .						
	Quantity	Base Number	Contract	AT	Region	England
% of FP17s for the same patient ID Re-attending within 3 months - Children	679	5,617	12.1%	9.2%	11.5%	12.0%
% of FP17s for the same patient ID Re-attending within 3 months - Adults	25	226	11.1%	13.4%	15.8%	15.9%
% of FP17s for the same patient ID Re-attending between 3 & 9 months - Children	3,907	5,617	69.6%	61.6%	60.5%	58.0%
% of FP17s for the same patient ID Re-attending between 3 & 9 months - Adults	164	226	72.6%	52.1%	51.8%	50.5%
% of FP17s for Band 1 Urgent Courses	313	5,520	5.7%	8.0%	9.5%	9.0%
% of FP17s Relating to Free Repair or Replacements	5	5,520	0.1%	0.8%	0.7%	0.8%
% of FP17s Relating to Continuations	2	5,520	0.0%	1.0%	1.0%	1.1%
% of Patients satisfied with the dentistry they have received	6	6	N/A	92.7%	92.1%	91.5%
% of Patients satisfied with the time they had to wait for an appointment	5	6	N/A	87.6%	88.3%	87.9%

^{*} This is based on patients treated on this contract for their most recent course of treatment.
Figures in italics indicate the base number of FP17s or Patient Questionnaire responses are less than 100. N/A is shown where the base number of responses is less than 10 during the period. % is calculated as Quantity/Base number*100

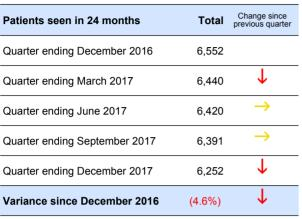


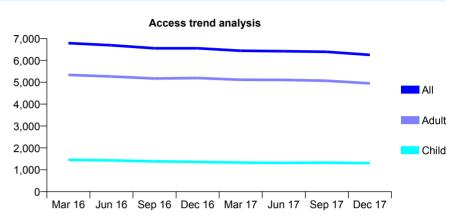
Q64 - Vital Signs At a Glance Contract Report for 198854/0001 - December 2017

Name or company name	Thomas, Huws & Associates
Contract type name	GDS Contract
Purpose of contract	General
Contract start date	01/04/2014
Contract end date	

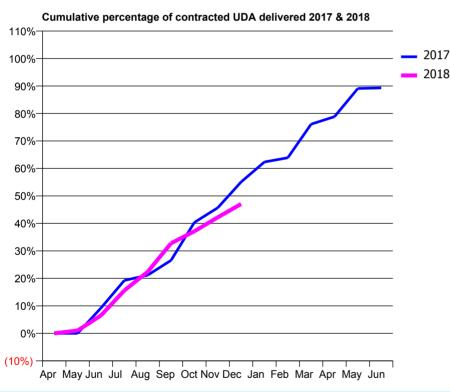
17/18 Contracted general activity (UDA)	17,471
Carry forward general activity (UDA)	0
17/18 Contracted orthodontic activity (UOA)	0
Carry forward orthodontic activity (UOA)	0
Baseline contract value	£376,334.06

ACCESS*





ACTIVITY



	Adjusted Scheduled Act	ivity (UDA)
Month	2017	2018
April	0	0
May	0	182
June	1,613	1,138
July	3,363	2,726
August	3,698	3,913
September	4,640	5,724
October	7,052	6,489
November	7,981	7,374
December	9,624	8,221
January	10,895	
February	11,161	
March	13,300	
April	13,774	
May	15,566	
June	15,599	

40712111						
	Quantity	Base Number	Contract	AT	Region	England
% of FP17s for the same patient ID Re-attending within 3 months - Children	86	1,211	7.1%	9.2%	11.5%	12.0%
% of FP17s for the same patient ID Re-attending within 3 months - Adults	564	4,557	12.4%	13.4%	15.8%	15.9%
% of FP17s for the same patient ID Re-attending between 3 & 9 months - Children	624	1,211	51.5%	61.6%	60.5%	58.0%
% of FP17s for the same patient ID Re-attending between 3 & 9 months - Adults	2,568	4,557	56.4%	52.1%	51.8%	50.5%
% of FP17s for Band 1 Urgent Courses	205	4,716	4.3%	8.0%	9.5%	9.0%
% of FP17s Relating to Free Repair or Replacements	31	4,716	0.7%	0.8%	0.7%	0.8%
% of FP17s Relating to Continuations	24	4,716	0.5%	1.0%	1.0%	1.1%
% of Patients satisfied with the dentistry they have received	25	25	100.0%	92.7%	92.1%	91.5%
% of Patients satisfied with the time they had to wait for an appointment	23	25	92.0%	87.6%	88.3%	87.9%



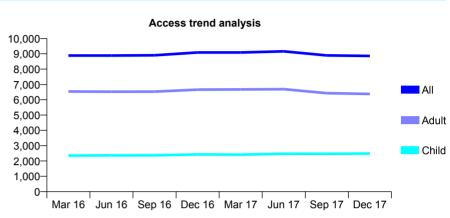
Q64 - Vital Signs At a Glance Contract Report for 199648/0001 - December 2017

Name or company name	opaleye & middlefell ltd
Contract type name	GDS Contract
Purpose of contract	General
Contract start date	06/09/2010
Contract end date	

17/18 Contracted general activity (UDA)	24,000
Carry forward general activity (UDA)	-480
17/18 Contracted orthodontic activity (UOA)	0
Carry forward orthodontic activity (UOA)	0
Baseline contract value	£604,173.28

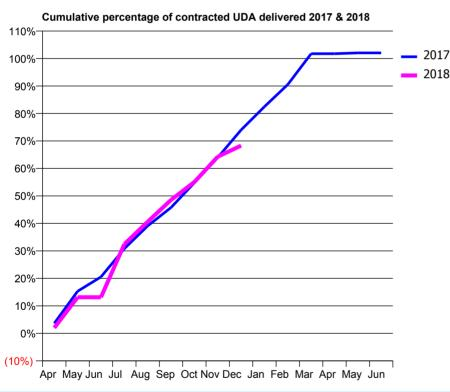
ACCESS*





2017

ACTIVITY



	Adjusted Scheduled Ac	tivity (UDA)
Month	2017	2018
April	874	480
May	3,676	3,153
June	4,930	3,153
July	7,393	7,781
August	9,379	9,747
September	10,987	11,652
October	13,146	13,219
November	15,353	15,427
December	17,762	16,394
January	19,793	
February	21,725	_
March	24,417	
April	24,417	
May	24,490	
June	24,490	

40/12/1						
	Quantity	Base Number	Contract	AT	Region	England
% of FP17s for the same patient ID Re-attending within 3 months - Children	159	2,616	6.1%	9.2%	11.5%	12.0%
% of FP17s for the same patient ID Re-attending within 3 months - Adults	751	4,671	16.1%	13.4%	15.8%	15.9%
% of FP17s for the same patient ID Re-attending between 3 & 9 months - Children	1,716	2,616	65.6%	61.6%	60.5%	58.0%
% of FP17s for the same patient ID Re-attending between 3 & 9 months - Adults	2,161	4,671	46.3%	52.1%	51.8%	50.5%
% of FP17s for Band 1 Urgent Courses	735	7,246	10.1%	8.0%	9.5%	9.0%
% of FP17s Relating to Free Repair or Replacements	50	7,246	0.7%	0.8%	0.7%	0.8%
% of FP17s Relating to Continuations	132	7,246	1.8%	1.0%	1.0%	1.1%
% of Patients satisfied with the dentistry they have received	18	20	90.0%	92.7%	92.1%	91.5%
% of Patients satisfied with the time they had to wait for an appointment	19	20	95.0%	87.6%	88.3%	87.9%



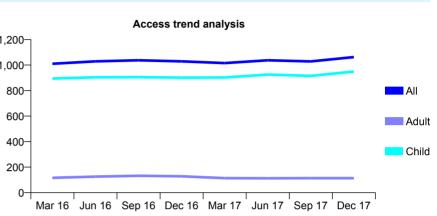
Q64 - Vital Signs At a Glance Contract Report for 233544/0001 - December 2017

Name or company name	MR D LYONS
Contract type name	GDS Contract
Purpose of contract	General and Orthodontic
Contract start date	01/03/2008
Contract end date	

17/18 Contracted general activity (UDA)	1,909
Carry forward general activity (UDA)	-38
17/18 Contracted orthodontic activity (UOA)	1,002
Carry forward orthodontic activity (UOA)	0
Baseline contract value	£113,951.36

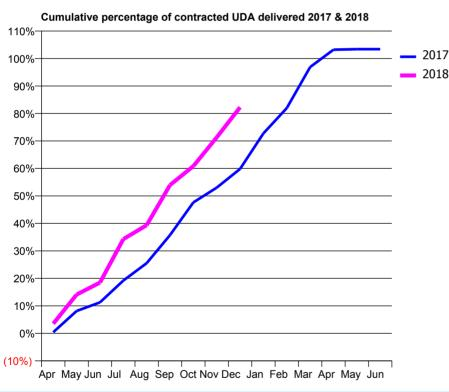
ACCESS*





2017

ACTIVITY



	Adjusted Scheduled A	Activity (UDA)
Month	2017	2018
April	8	67
May	155	270
June	215	353
July	367	654
August	488	752
September	682	1,030
October	910	1,162
November	1,012	1,361
December	1,142	1,570
January	1,389	
February	1,565	
March	1,849	
April	1,970	
May	1,974	
June	1,974	

COALITI						
	Quantity	Base Number	Contract	AT	Region	England
% of FP17s for the same patient ID Re-attending within 3 months - Children	98	1,188	8.2%	9.2%	11.5%	12.0%
% of FP17s for the same patient ID Re-attending within 3 months - Adults	3	29	10.3%	13.4%	15.8%	15.9%
% of FP17s for the same patient ID Re-attending between 3 & 9 months - Children	592	1,188	49.8%	61.6%	60.5%	58.0%
% of FP17s for the same patient ID Re-attending between 3 & 9 months - Adults	14	29	48.3%	52.1%	51.8%	50.5%
% of FP17s for Band 1 Urgent Courses	46	989	4.7%	8.0%	9.5%	9.0%
% of FP17s Relating to Free Repair or Replacements	0	989	0.0%	0.8%	0.7%	0.8%
% of FP17s Relating to Continuations	6	989	0.6%	1.0%	1.0%	1.1%
% of Patients satisfied with the dentistry they have received	2	2	N/A	92.7%	92.1%	91.5%
% of Patients satisfied with the time they had to wait for an appointment	2	2	N/A	87.6%	88.3%	87.9%



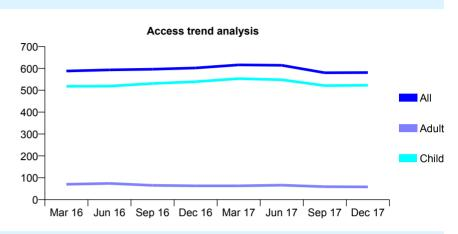
Q64 - Vital Signs At a Glance Contract Report for 235997/0001 - December 2017

Name or company name	MR MJ BASSETT-CROSS
Contract type name	GDS Contract
Purpose of contract	General and Orthodontic
Contract start date	01/04/2006
Contract end date	

17/18 Contracted general activity (UDA)	1,350
Carry forward general activity (UDA)	6
17/18 Contracted orthodontic activity (UOA)	837
Carry forward orthodontic activity (UOA)	0
Baseline contract value	£88,372.85

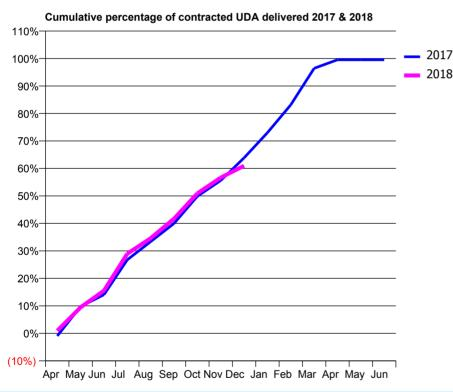
ACCESS*

Patients seen in 24 months	Total	Change since previous quarter
Quarter ending December 2016	602	
Quarter ending March 2017	616	1
Quarter ending June 2017	614	\rightarrow
Quarter ending September 2017	580	↓
Quarter ending December 2017	581	\rightarrow
Variance since December 2016	(3.5%)	1



2017

ACTIVITY



	Adjusted Scheduled Ad	ctivity (UDA)
Month	2017	2018
April	-13	13
May	132	128
June	190	210
July	361	391
August	451	467
September	540	563
October	673	687
November	751	765
December	862	823
January	986	
February	1,123	_
March	1,302	
April	1,344	
May	1,344	
June	1,344	

40712111						
	Quantity	Base Number	Contract	AT	Region	England
% of FP17s for the same patient ID Re-attending within 3 months - Children	57	711	8.0%	9.2%	11.5%	12.0%
% of FP17s for the same patient ID Re-attending within 3 months - Adults	0	0	N/A	13.4%	15.8%	15.9%
% of FP17s for the same patient ID Re-attending between 3 & 9 months - Children	364	711	51.2%	61.6%	60.5%	58.0%
% of FP17s for the same patient ID Re-attending between 3 & 9 months - Adults	0	0	N/A	52.1%	51.8%	50.5%
% of FP17s for Band 1 Urgent Courses	21	622	3.4%	8.0%	9.5%	9.0%
% of FP17s Relating to Free Repair or Replacements	0	622	0.0%	0.8%	0.7%	0.8%
% of FP17s Relating to Continuations	3	622	0.5%	1.0%	1.0%	1.1%
% of Patients satisfied with the dentistry they have received	8	8	N/A	92.7%	92.1%	91.5%
% of Patients satisfied with the time they had to wait for an appointment	7	8	N/A	87.6%	88.3%	87.9%

^{*} This is based on patients treated on this contract for their most recent course of treatment.
Figures in italics indicate the base number of FP17s or Patient Questionnaire responses are less than 100. N/A is shown where the base number of responses is less than 10 during the period. % is calculated as Quantity/Base number*100



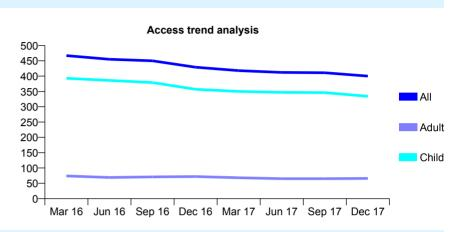
Q64 - Vital Signs At a Glance Contract Report for 237876/0001 - December 2017

Name or company name	MRS L JAMES
Contract type name	GDS Contract
Purpose of contract	General
Contract start date	01/04/2006
Contract end date	

17/18 Contracted general activity (UDA)	870
Carry forward general activity (UDA)	4
17/18 Contracted orthodontic activity (UOA)	0
Carry forward orthodontic activity (UOA)	0
Baseline contract value	£21,371.57

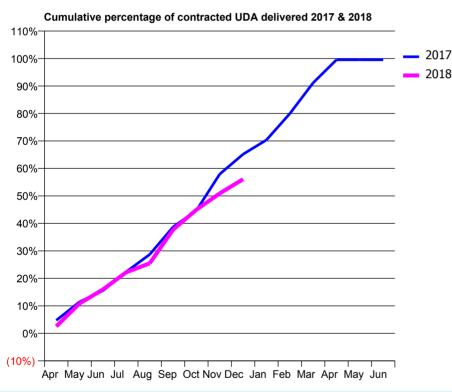
ACCESS*

Patients seen in 24 months	Total	Change since previous quarter
Quarter ending December 2016	429	
Quarter ending March 2017	418	→
Quarter ending June 2017	412	→
Quarter ending September 2017	411	\rightarrow
Quarter ending December 2017	400	→
Variance since December 2016	(6.8%)	1



2017

ACTIVITY



Adjusted Scheduled Activity (UDA)		
Month	2017	2018
April	41	22
May	100	95
June	135	139
July	195	193
August	250	222
September	337	328
October	389	391
November	504	443
December	567	488
January	612	
February	695	
March	793	
April	866	
May	866	
June	866	

Q0712111						
	Quantity	Base Number	Contract	AT	Region	England
% of FP17s for the same patient ID Re-attending within 3 months - Children	20	389	5.1%	9.2%	11.5%	12.0%
% of FP17s for the same patient ID Re-attending within 3 months - Adults	1	23	4.3%	13.4%	15.8%	15.9%
% of FP17s for the same patient ID Re-attending between 3 & 9 months - Children	272	389	69.9%	61.6%	60.5%	58.0%
% of FP17s for the same patient ID Re-attending between 3 & 9 months - Adults	15	23	65.2%	52.1%	51.8%	50.5%
% of FP17s for Band 1 Urgent Courses	20	393	5.1%	8.0%	9.5%	9.0%
% of FP17s Relating to Free Repair or Replacements	0	393	0.0%	0.8%	0.7%	0.8%
% of FP17s Relating to Continuations	1	393	0.3%	1.0%	1.0%	1.1%
% of Patients satisfied with the dentistry they have received	1	1	N/A	92.7%	92.1%	91.5%
% of Patients satisfied with the time they had to wait for an appointment	1	1	N/A	87.6%	88.3%	87.9%



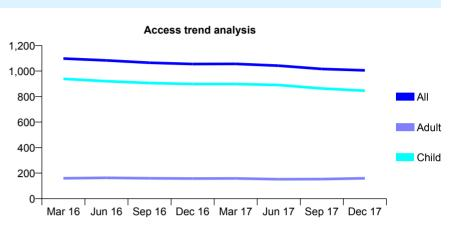
Q64 - Vital Signs At a Glance Contract Report for 239488/0001 - December 2017

Name or company name	MR JC HOUSE
Contract type name	GDS Contract
Purpose of contract	General
Contract start date	01/04/2006
Contract end date	

17/18 Contracted general activity (UDA)	2,500
Carry forward general activity (UDA)	0
17/18 Contracted orthodontic activity (UOA)	0
Carry forward orthodontic activity (UOA)	0
Baseline contract value	£52,604.48

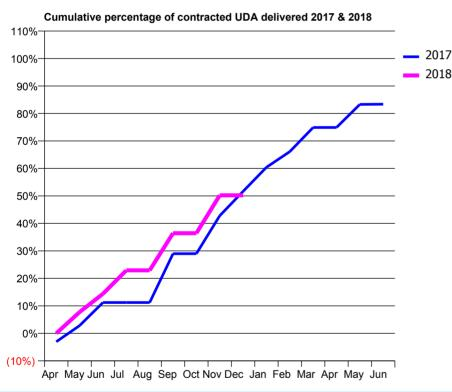
ACCESS*





2017

ACTIVITY



Adjusted Scheduled Activity (UDA)		
Month	2017	2018
April	-77	0
May	70	194
June	281	360
July	281	573
August	281	573
September	724	911
October	724	911
November	1,070	1,256
December	1,291	1,256
January	1,510	
February	1,653	_
March	1,873	
April	1,873	
May	2,082	
June	2,084	

QUALITY

Q0/12.1.						
	Quantity	Base Number	Contract	AT	Region	England
% of FP17s for the same patient ID Re-attending within 3 months - Children	76	1,008	7.5%	9.2%	11.5%	12.0%
% of FP17s for the same patient ID Re-attending within 3 months - Adults	2	43	4.7%	13.4%	15.8%	15.9%
% of FP17s for the same patient ID Re-attending between 3 & 9 months - Children	711	1,008	70.5%	61.6%	60.5%	58.0%
% of FP17s for the same patient ID Re-attending between 3 & 9 months - Adults	30	43	69.8%	52.1%	51.8%	50.5%
% of FP17s for Band 1 Urgent Courses	23	895	2.6%	8.0%	9.5%	9.0%
% of FP17s Relating to Free Repair or Replacements	0	895	0.0%	0.8%	0.7%	0.8%
% of FP17s Relating to Continuations	0	895	0.0%	1.0%	1.0%	1.1%
% of Patients satisfied with the dentistry they have received	0	0	N/A	92.7%	92.1%	91.5%
% of Patients satisfied with the time they had to wait for an appointment	0	0	N/A	87.6%	88.3%	87.9%

* This is based on patients treated on this contract for their most recent course of treatment.
Figures in italics indicate the base number of FP17s or Patient Questionnaire responses are less than 100. N/A is shown where the base number of responses is less than 10 during the period. % is calculated as Quantity/Base number*100



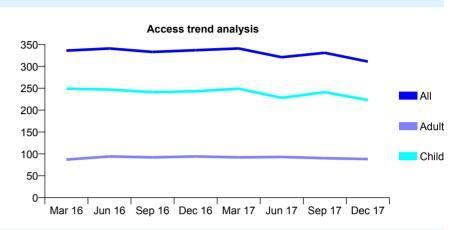
Q64 - Vital Signs At a Glance Contract Report for 246247/0001 - December 2017

Name or company name	MR JA ANDERSON
Contract type name	GDS Contract
Purpose of contract	General
Contract start date	01/04/2006
Contract end date	_

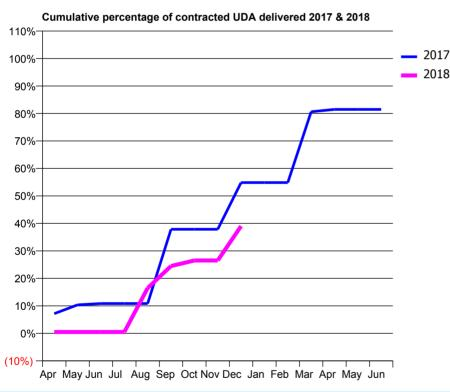
17/18 Contracted general activity (UDA)	600
Carry forward general activity (UDA)	0
17/18 Contracted orthodontic activity (UOA)	0
Carry forward orthodontic activity (UOA)	0
Baseline contract value	£13,761.70

ACCESS*

Patients seen in 24 months	Total	Change since previous quarter
Quarter ending December 2016	337	
Quarter ending March 2017	341	\rightarrow
Quarter ending June 2017	321	1
Quarter ending September 2017	331	1
Quarter ending December 2017	311	1
Variance since December 2016	(7.7%)	1



ACTIVITY



	Adjusted Scheduled Activity (UDA)		
Month	2017	2018	
April	43	3	
May	62	3	
June	65	3	
July	65	3	
August	65	99	
September	227	147	
October	227	159	
November	227	159	
December	329	234	
January	329		
February	329	_	
March	484		
April	489		
May	489		
June	489		

	Quantity	Base Number	Contract	AT	Region	England
% of FP17s for the same patient ID Re-attending within 3 months - Children	11	217	5.1%	9.2%	11.5%	12.0%
% of FP17s for the same patient ID Re-attending within 3 months - Adults	8	64	12.5%	13.4%	15.8%	15.9%
% of FP17s for the same patient ID Re-attending between 3 & 9 months - Children	106	217	48.8%	61.6%	60.5%	58.0%
% of FP17s for the same patient ID Re-attending between 3 & 9 months - Adults	29	64	45.3%	52.1%	51.8%	50.5%
% of FP17s for Band 1 Urgent Courses	1	250	0.4%	8.0%	9.5%	9.0%
% of FP17s Relating to Free Repair or Replacements	0	250	0.0%	0.8%	0.7%	0.8%
% of FP17s Relating to Continuations	0	250	0.0%	1.0%	1.0%	1.1%
% of Patients satisfied with the dentistry they have received	0	0	N/A	92.7%	92.1%	91.5%
% of Patients satisfied with the time they had to wait for an appointment	0	0	N/A	87.6%	88.3%	87.9%

^{*} This is based on patients treated on this contract for their most recent course of treatment.
Figures in italics indicate the base number of FP17s or Patient Questionnaire responses are less than 100. N/A is shown where the base number of responses is less than 10 during the period. % is calculated as Quantity/Base number*100



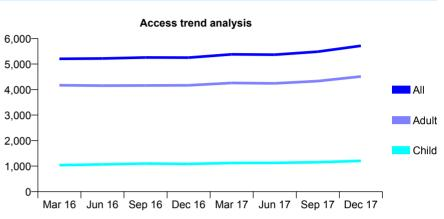
Q64 - Vital Signs At a Glance Contract Report for 258784/0001 - December 2017

Name or company name	MR SS SANGHERA
Contract type name	GDS Contract
Purpose of contract	General
Contract start date	01/12/2007
Contract end date	_

17/18 Contracted general activity (UDA)	17,500
Carry forward general activity (UDA)	64
17/18 Contracted orthodontic activity (UOA)	0
Carry forward orthodontic activity (UOA)	0
Baseline contract value	£423,292.67

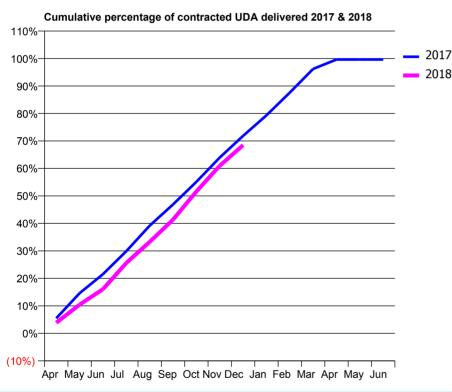
ACCESS*





2017

ACTIVITY



	Adjusted Scheduled Activity (UDA)		
Month	2017	2018	
April	961	677	
May	2,557	1,828	
June	3,767	2,812	
July	5,233	4,483	
August	6,855	5,823	
September	8,207	7,240	
October	9,646	9,030	
November	11,192	10,670	
December	12,572	11,984	
January	13,879		
February	15,330	_	
March	16,834		
April	17,435		
May	17,436		
June	17,436		

	Quantity	Base Number	Contract	AT	Region	England
% of FP17s for the same patient ID Re-attending within 3 months - Children	85	1,367	6.2%	9.2%	11.5%	12.0%
% of FP17s for the same patient ID Re-attending within 3 months - Adults	655	5,192	12.6%	13.4%	15.8%	15.9%
% of FP17s for the same patient ID Re-attending between 3 & 9 months - Children	883	1,367	64.6%	61.6%	60.5%	58.0%
% of FP17s for the same patient ID Re-attending between 3 & 9 months - Adults	3,237	5,192	62.3%	52.1%	51.8%	50.5%
% of FP17s for Band 1 Urgent Courses	375	6,284	6.0%	8.0%	9.5%	9.0%
% of FP17s Relating to Free Repair or Replacements	16	6,284	0.3%	0.8%	0.7%	0.8%
% of FP17s Relating to Continuations	143	6,284	2.3%	1.0%	1.0%	1.1%
% of Patients satisfied with the dentistry they have received	13	14	92.9%	92.7%	92.1%	91.5%
% of Patients satisfied with the time they had to wait for an appointment	13	14	92.9%	87.6%	88.3%	87.9%

^{*} This is based on patients treated on this contract for their most recent course of treatment.
Figures in italics indicate the base number of FP17s or Patient Questionnaire responses are less than 100. N/A is shown where the base number of responses is less than 10 during the period. % is calculated as Quantity/Base number*100



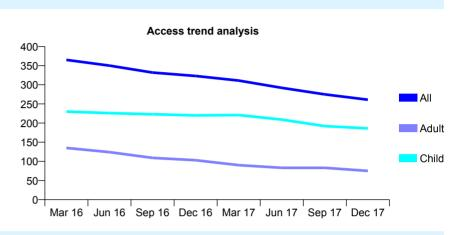
Q64 - Vital Signs At a Glance Contract Report for 262579/0001 - December 2017

Name or company name	MR M OTHMAN
Contract type name	GDS Contract
Purpose of contract	General
Contract start date	10/09/2007
Contract end date	

17/18 Contracted general activity (UDA)	600
Carry forward general activity (UDA)	0
17/18 Contracted orthodontic activity (UOA)	0
Carry forward orthodontic activity (UOA)	0
Baseline contract value	£14,930.99

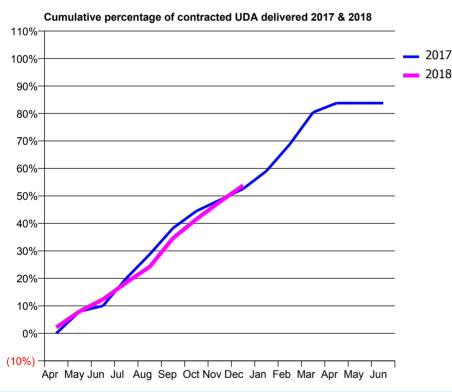
ACCESS*

Patients seen in 24 months	Total	Change since previous quarter
Quarter ending December 2016	323	
Quarter ending March 2017	311	1
Quarter ending June 2017	292	\
Quarter ending September 2017	275	\
Quarter ending December 2017	261	\
Variance since December 2016	(19.2%)	\



2017

ACTIVITY



	Adjusted Scheduled Activ	vity (UDA)
Month	2017	2018
April	0	13
May	48	48
June	60	74
July	120	111
August	172	145
September	230	208
October	267	249
November	291	287
December	315	323
January	354	
February	413	_
March	483	
April	503	
May	503	
June	503	

Q0/12.1.						
	Quantity	Base Number	Contract	AT	Region	England
% of FP17s for the same patient ID Re-attending within 3 months - Children	14	204	6.9%	9.2%	11.5%	12.0%
% of FP17s for the same patient ID Re-attending within 3 months - Adults	6	50	12.0%	13.4%	15.8%	15.9%
% of FP17s for the same patient ID Re-attending between 3 & 9 months - Children	148	204	72.5%	61.6%	60.5%	58.0%
% of FP17s for the same patient ID Re-attending between 3 & 9 months - Adults	30	50	60.0%	52.1%	51.8%	50.5%
% of FP17s for Band 1 Urgent Courses	10	236	4.2%	8.0%	9.5%	9.0%
% of FP17s Relating to Free Repair or Replacements	0	236	0.0%	0.8%	0.7%	0.8%
% of FP17s Relating to Continuations	0	236	0.0%	1.0%	1.0%	1.1%
% of Patients satisfied with the dentistry they have received	0	0	N/A	92.7%	92.1%	91.5%
% of Patients satisfied with the time they had to wait for an appointment	0	0	N/A	87.6%	88.3%	87.9%

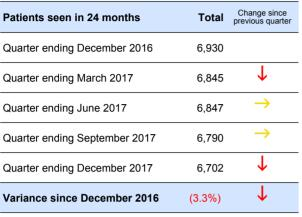


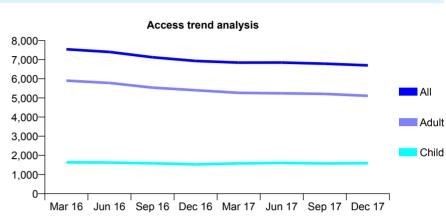
Q64 - Vital Signs At a Glance Contract Report for 270563/0003 - December 2017

Name or company name	MR RS DHARWAR
Contract type name	GDS Contract
Purpose of contract	General and Orthodontic
Contract start date	01/02/2014
Contract end date	

17/18 Contracted general activity (UDA)	19,451
Carry forward general activity (UDA)	217
17/18 Contracted orthodontic activity (UOA)	4,022
Carry forward orthodontic activity (UOA)	-26
Baseline contract value	£723,752.55

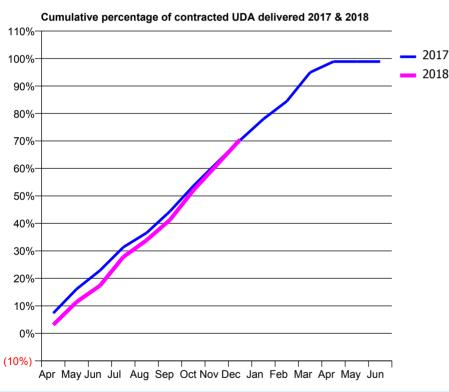
ACCESS*





2017

ACTIVITY



	Adjusted Scheduled Act	ivity (UDA)
Month	2017	2018
April	1,426	602
May	3,135	2,223
June	4,448	3,379
July	6,098	5,405
August	7,116	6,596
September	8,638	8,037
October	10,434	10,124
November	12,063	11,912
December	13,667	13,715
January	15,168	
February	16,422	
March	18,469	
April	19,232	
May	19,234	
June	19,234	

40 /12/17						
	Quantity	Base Number	Contract	AT	Region	England
% of FP17s for the same patient ID Re-attending within 3 months - Children	135	1,968	6.9%	9.2%	11.5%	12.0%
% of FP17s for the same patient ID Re-attending within 3 months - Adults	726	6,039	12.0%	13.4%	15.8%	15.9%
% of FP17s for the same patient ID Re-attending between 3 & 9 months - Children	1,180	1,968	60.0%	61.6%	60.5%	58.0%
% of FP17s for the same patient ID Re-attending between 3 & 9 months - Adults	4,066	6,039	67.3%	52.1%	51.8%	50.5%
% of FP17s for Band 1 Urgent Courses	647	7,489	8.6%	8.0%	9.5%	9.0%
% of FP17s Relating to Free Repair or Replacements	43	7,489	0.6%	0.8%	0.7%	0.8%
% of FP17s Relating to Continuations	18	7,489	0.2%	1.0%	1.0%	1.1%
% of Patients satisfied with the dentistry they have received	15	16	93.8%	92.7%	92.1%	91.5%
% of Patients satisfied with the time they had to wait for an appointment	15	16	93.8%	87.6%	88.3%	87.9%



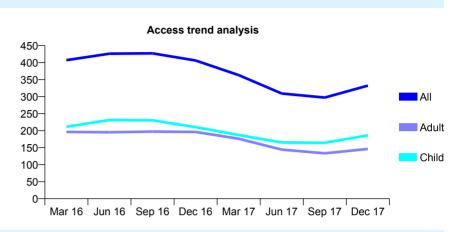
Q64 - Vital Signs At a Glance Contract Report for 272760/0001 - December 2017

Name or company name	MR BY CHAN
Contract type name	GDS Contract
Purpose of contract	General
Contract start date	16/12/2010
Contract end date	_

17/18 Contracted general activity (UDA)	850
Carry forward general activity (UDA)	-17
17/18 Contracted orthodontic activity (UOA)	0
Carry forward orthodontic activity (UOA)	0
Baseline contract value	£17,785.56

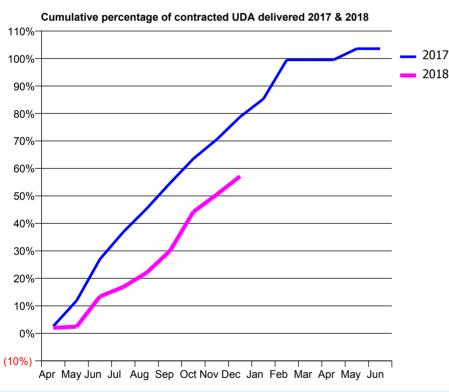
ACCESS*

Patients seen in 24 months	Total	Change since previous quarter
Quarter ending December 2016	406	
Quarter ending March 2017	363	→
Quarter ending June 2017	309	→
Quarter ending September 2017	297	1
Quarter ending December 2017	332	1
Variance since December 2016	(18.2%)	1



2017

ACTIVITY



Adjusted Scheduled Activ	ity (UDA)
2017	2018
22	17
101	21
230	114
313	143
386	188
465	255
540	376
600	429
669	486
725	
846	
846	
846	
880	
880	
	2017 22 101 230 313 386 465 540 600 669 725 846 846 846 846

QUALITY

40712111						
	Quantity	Base Number	Contract	AT	Region	England
% of FP17s for the same patient ID Re-attending within 3 months - Children	6	180	3.3%	9.2%	11.5%	12.0%
% of FP17s for the same patient ID Re-attending within 3 months - Adults	9	109	8.3%	13.4%	15.8%	15.9%
% of FP17s for the same patient ID Re-attending between 3 & 9 months - Children	54	180	30.0%	61.6%	60.5%	58.0%
% of FP17s for the same patient ID Re-attending between 3 & 9 months - Adults	23	109	21.1%	52.1%	51.8%	50.5%
% of FP17s for Band 1 Urgent Courses	18	265	6.8%	8.0%	9.5%	9.0%
% of FP17s Relating to Free Repair or Replacements	1	265	0.4%	0.8%	0.7%	0.8%
% of FP17s Relating to Continuations	3	265	1.1%	1.0%	1.0%	1.1%
% of Patients satisfied with the dentistry they have received	0	0	N/A	92.7%	92.1%	91.5%
% of Patients satisfied with the time they had to wait for an appointment	0	0	N/A	87.6%	88.3%	87.9%

* This is based on patients treated on this contract for their most recent course of treatment.
Figures in italics indicate the base number of FP17s or Patient Questionnaire responses are less than 100. N/A is shown where the base number of responses is less than 10 during the period. % is calculated as Quantity/Base number*100



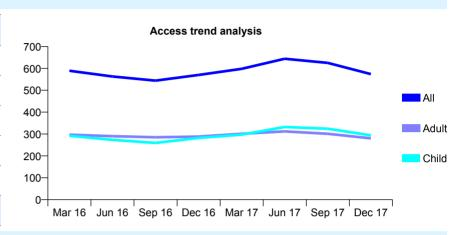
Q64 - Vital Signs At a Glance Contract Report for 272760/0002 - December 2017

Name or company name	MR BY CHAN
Contract type name	GDS Contract
Purpose of contract	General
Contract start date	16/12/2010
Contract end date	

17/18 Contracted general activity (UDA)	1,300
Carry forward general activity (UDA)	13
17/18 Contracted orthodontic activity (UOA)	0
Carry forward orthodontic activity (UOA)	0
Baseline contract value	£31,374.35

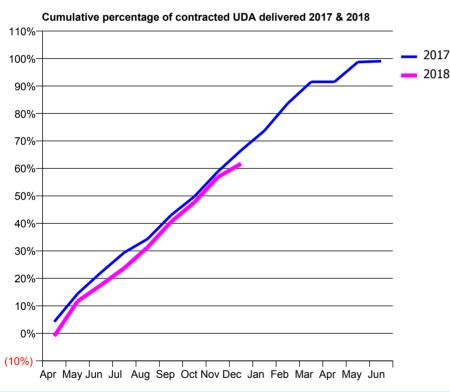
ACCESS*

Patients seen in 24 months	Total	Change since previous quarter
Quarter ending December 2016	570	
Quarter ending March 2017	598	1
Quarter ending June 2017	644	1
Quarter ending September 2017	625	1
Quarter ending December 2017	574	1
Variance since December 2016	0.7%	\rightarrow



2017

ACTIVITY



	Adjusted Scheduled Acti	vity (UDA)
Month	2017	2018
April	55	-13
May	188	152
June	288	228
July	383	309
August	447	407
September	559	527
October	647	620
November	764	739
December	866	803
January	958	
February	1,088	
March	1,189	
April	1,189	
May	1,283	
June	1,287	

COALITI						
	Quantity	Base Number	Contract	AT	Region	England
% of FP17s for the same patient ID Re-attending within 3 months - Children	6	339	1.8%	9.2%	11.5%	12.0%
% of FP17s for the same patient ID Re-attending within 3 months - Adults	21	246	8.5%	13.4%	15.8%	15.9%
% of FP17s for the same patient ID Re-attending between 3 & 9 months - Children	145	339	42.8%	61.6%	60.5%	58.0%
% of FP17s for the same patient ID Re-attending between 3 & 9 months - Adults	95	246	38.6%	52.1%	51.8%	50.5%
% of FP17s for Band 1 Urgent Courses	23	524	4.4%	8.0%	9.5%	9.0%
% of FP17s Relating to Free Repair or Replacements	2	524	0.4%	0.8%	0.7%	0.8%
% of FP17s Relating to Continuations	3	524	0.6%	1.0%	1.0%	1.1%
% of Patients satisfied with the dentistry they have received	1	1	N/A	92.7%	92.1%	91.5%
% of Patients satisfied with the time they had to wait for an appointment	1	1	N/A	87.6%	88.3%	87.9%



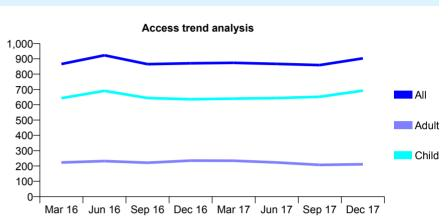
Q64 - Vital Signs At a Glance Contract Report for 272795/0001 - December 2017

Name or company name	MR MF ISAACS
Contract type name	GDS Contract
Purpose of contract	General
Contract start date	07/02/2007
Contract end date	_

17/18 Contracted general activity (UDA)	2,000
Carry forward general activity (UDA)	52
17/18 Contracted orthodontic activity (UOA)	0
Carry forward orthodontic activity (UOA)	0
Baseline contract value	£39,819.48

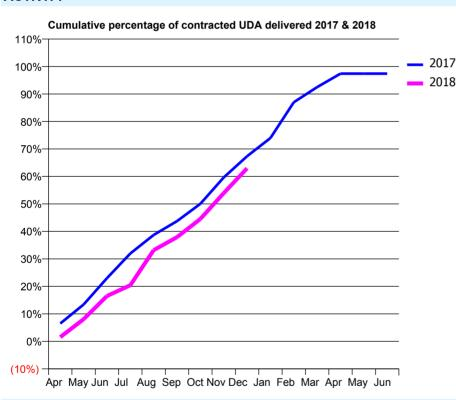
ACCESS*

Patients seen in 24 months	Total	Change since previous quarter
Quarter ending December 2016	871	
Quarter ending March 2017	874	\rightarrow
Quarter ending June 2017	867	\rightarrow
Quarter ending September 2017	859	\rightarrow
Quarter ending December 2017	903	1
Variance since December 2016	3.7%	1



2017

ACTIVITY



	Adjusted Scheduled Acti	vity (UDA)
Month	2017	2018
April	130	31
May	268	161
June	460	330
July	639	409
August	774	664
September	875	758
October	1,001	891
November	1,193	1,079
December	1,347	1,259
January	1,479	
February	1,740	
March	1,850	
April	1,948	
May	1,948	
June	1,948	
		_

Q0712111						
	Quantity	Base Number	Contract	AT	Region	England
% of FP17s for the same patient ID Re-attending within 3 months - Children	64	827	7.7%	9.2%	11.5%	12.0%
% of FP17s for the same patient ID Re-attending within 3 months - Adults	18	148	12.2%	13.4%	15.8%	15.9%
% of FP17s for the same patient ID Re-attending between 3 & 9 months - Children	466	827	56.3%	61.6%	60.5%	58.0%
% of FP17s for the same patient ID Re-attending between 3 & 9 months - Adults	73	148	49.3%	52.1%	51.8%	50.5%
% of FP17s for Band 1 Urgent Courses	72	907	7.9%	8.0%	9.5%	9.0%
% of FP17s Relating to Free Repair or Replacements	0	907	0.0%	0.8%	0.7%	0.8%
% of FP17s Relating to Continuations	10	907	1.1%	1.0%	1.0%	1.1%
% of Patients satisfied with the dentistry they have received	1	1	N/A	92.7%	92.1%	91.5%
% of Patients satisfied with the time they had to wait for an appointment	1	1	N/A	87.6%	88.3%	87.9%

^{*} This is based on patients treated on this contract for their most recent course of treatment.
Figures in italics indicate the base number of FP17s or Patient Questionnaire responses are less than 100. N/A is shown where the base number of responses is less than 10 during the period. % is calculated as Quantity/Base number*100



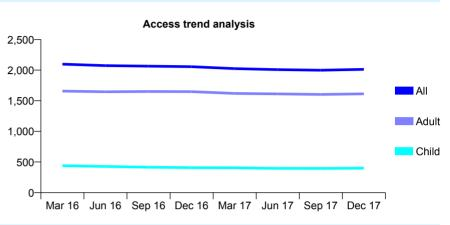
Q64 - Vital Signs At a Glance Contract Report for 303828/0001 - December 2017

Name or company name	MR J ROBSON
Contract type name	GDS Contract
Purpose of contract	General
Contract start date	01/04/2006
Contract end date	

17/18 Contracted general activity (UDA)	6,039
Carry forward general activity (UDA)	-47
17/18 Contracted orthodontic activity (UOA)	0
Carry forward orthodontic activity (UOA)	0
Baseline contract value	£167,890.63

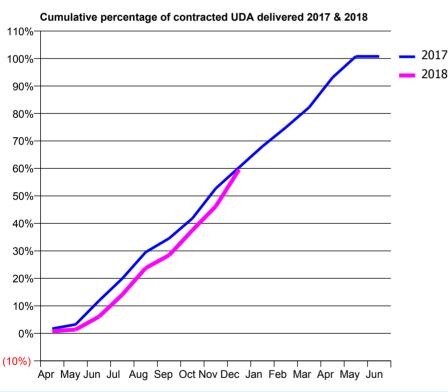
ACCESS*





2017

ACTIVITY



	Adjusted Scheduled Acti	ivity (UDA)
Month	2017	2018
April	103	47
May	196	83
June	716	367
July	1,206	852
August	1,785	1,436
September	2,087	1,716
October	2,526	2,265
November	3,184	2,789
December	3,646	3,599
January	4,108	
February	4,523	
March	4,966	
April	5,619	
May	6,086	
June	6,086	

4071211						
	Quantity	Base Number	Contract	AT	Region	England
% of FP17s for the same patient ID Re-attending within 3 months - Children	25	527	4.7%	9.2%	11.5%	12.0%
% of FP17s for the same patient ID Re-attending within 3 months - Adults	322	2,168	14.9%	13.4%	15.8%	15.9%
% of FP17s for the same patient ID Re-attending between 3 & 9 months - Children	338	527	64.1%	61.6%	60.5%	58.0%
% of FP17s for the same patient ID Re-attending between 3 & 9 months - Adults	1,404	2,168	64.8%	52.1%	51.8%	50.5%
% of FP17s for Band 1 Urgent Courses	204	2,089	9.8%	8.0%	9.5%	9.0%
% of FP17s Relating to Free Repair or Replacements	28	2,089	1.3%	0.8%	0.7%	0.8%
% of FP17s Relating to Continuations	14	2,089	0.7%	1.0%	1.0%	1.1%
% of Patients satisfied with the dentistry they have received	4	4	N/A	92.7%	92.1%	91.5%
% of Patients satisfied with the time they had to wait for an appointment	4	4	N/A	87.6%	88.3%	87.9%

^{*} This is based on patients treated on this contract for their most recent course of treatment.
Figures in italics indicate the base number of FP17s or Patient Questionnaire responses are less than 100. N/A is shown where the base number of responses is less than 10 during the period. % is calculated as Quantity/Base number*100



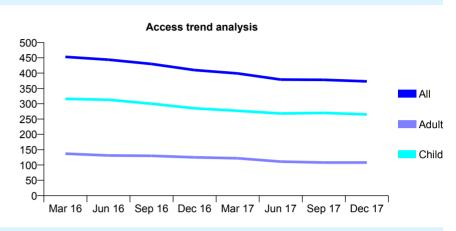
Q64 - Vital Signs At a Glance Contract Report for 308951/0001 - December 2017

Name or company name	MR DM MEDCALF
Contract type name	GDS Contract
Purpose of contract	General
Contract start date	01/04/2006
Contract end date	

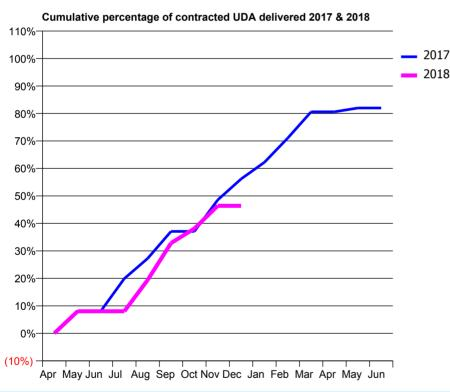
17/18 Contracted general activity (UDA)	723
Carry forward general activity (UDA)	0
17/18 Contracted orthodontic activity (UOA)	0
Carry forward orthodontic activity (UOA)	0
Baseline contract value	£15,441.49

ACCESS*

Patients seen in 24 months	Total	Change since previous quarter
Quarter ending December 2016	410	
Quarter ending March 2017	399	1
Quarter ending June 2017	379	1
Quarter ending September 2017	378	\rightarrow
Quarter ending December 2017	373	1
Variance since December 2016	(9.0%)	1



ACTIVITY



Adjusted Scheduled Activity (UDA)		
Month	2017	2018
April	1	0
May	59	58
June	59	58
July	144	58
August	197	140
September	268	237
October	268	276
November	351	336
December	406	336
January	450	
February	514	
March	583	
April	583	
May	593	
June	593	

40712111						
	Quantity	Base Number	Contract	AT	Region	England
% of FP17s for the same patient ID Re-attending within 3 months - Children	3	218	1.4%	9.2%	11.5%	12.0%
% of FP17s for the same patient ID Re-attending within 3 months - Adults	4	55	7.3%	13.4%	15.8%	15.9%
% of FP17s for the same patient ID Re-attending between 3 & 9 months - Children	123	218	56.4%	61.6%	60.5%	58.0%
% of FP17s for the same patient ID Re-attending between 3 & 9 months - Adults	24	55	43.6%	52.1%	51.8%	50.5%
% of FP17s for Band 1 Urgent Courses	3	265	1.1%	8.0%	9.5%	9.0%
% of FP17s Relating to Free Repair or Replacements	0	265	0.0%	0.8%	0.7%	0.8%
% of FP17s Relating to Continuations	0	265	0.0%	1.0%	1.0%	1.1%
% of Patients satisfied with the dentistry they have received	0	0	N/A	92.7%	92.1%	91.5%
% of Patients satisfied with the time they had to wait for an appointment	0	0	N/A	87.6%	88.3%	87.9%

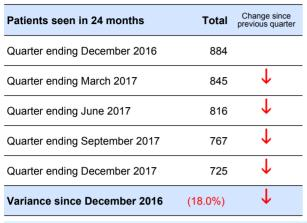


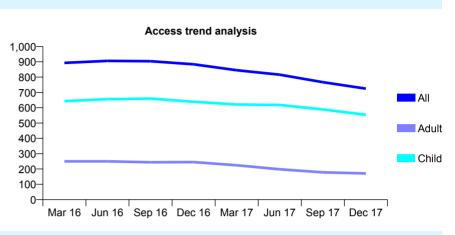
Q64 - Vital Signs At a Glance Contract Report for 320072/0001 - December 2017

Name or company name	Larkhall Dental Practice
Contract type name	GDS Contract
Purpose of contract	General
Contract start date	01/04/2006
Contract end date	

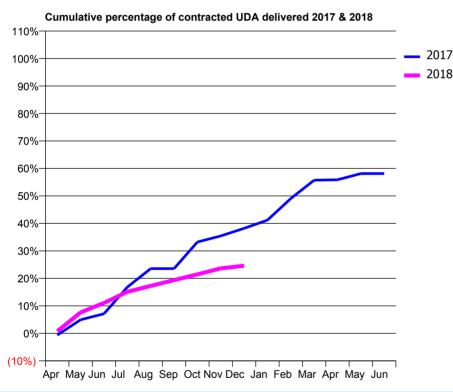
17/18 Contracted general activity (UDA)	2,630
Carry forward general activity (UDA)	0
17/18 Contracted orthodontic activity (UOA)	0
Carry forward orthodontic activity (UOA)	0
Baseline contract value	£84,349.17

ACCESS*





ACTIVITY



Adjusted Scheduled Activity (UDA)					
Month	2017	2018			
April	-17	20			
May	131	201			
June	188	291			
July	442	398			
August	619	454			
September	619	510			
October	874	565			
November	932	622			
December	1,005	647			
January	1,083				
February	1,290				
March	1,466				
April	1,470				
May	1,529				
June	1,529				

40.12.1						
	Quantity	Base Number	Contract	AT	Region	England
% of FP17s for the same patient ID Re-attending within 3 months - Children	11	409	2.7%	9.2%	11.5%	12.0%
% of FP17s for the same patient ID Re-attending within 3 months - Adults	8	67	11.9%	13.4%	15.8%	15.9%
% of FP17s for the same patient ID Re-attending between 3 & 9 months - Children	213	409	52.1%	61.6%	60.5%	58.0%
% of FP17s for the same patient ID Re-attending between 3 & 9 months - Adults	36	67	53.7%	52.1%	51.8%	50.5%
% of FP17s for Band 1 Urgent Courses	15	427	3.5%	8.0%	9.5%	9.0%
% of FP17s Relating to Free Repair or Replacements	0	427	0.0%	0.8%	0.7%	0.8%
% of FP17s Relating to Continuations	0	427	0.0%	1.0%	1.0%	1.1%
% of Patients satisfied with the dentistry they have received	1	1	N/A	92.7%	92.1%	91.5%
% of Patients satisfied with the time they had to wait for an appointment	1	1	N/A	87.6%	88.3%	87.9%

^{*} This is based on patients treated on this contract for their most recent course of treatment.



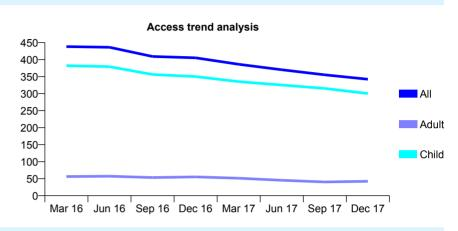
Q64 - Vital Signs At a Glance Contract Report for 325058/0001 - December 2017

Name or company name	MRS VL VAUGHAN
Contract type name	GDS Contract
Purpose of contract	General
Contract start date	01/04/2006
Contract end date	_

17/18 Contracted general activity (UDA)	600
Carry forward general activity (UDA)	1
17/18 Contracted orthodontic activity (UOA)	0
Carry forward orthodontic activity (UOA)	0
Baseline contract value	£16,026.88

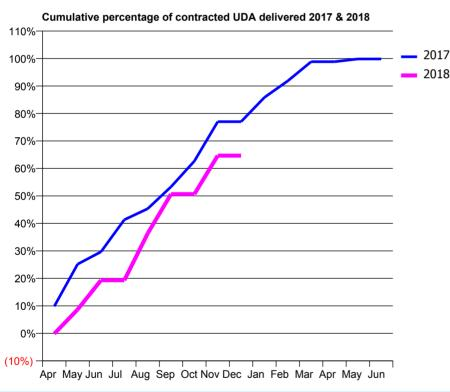
ACCESS*

Patients seen in 24 months	Total	Change since previous quarter
Quarter ending December 2016	405	
Quarter ending March 2017	386	1
Quarter ending June 2017	370	→
Quarter ending September 2017	355	→
Quarter ending December 2017	342	→
Variance since December 2016	(15.6%)	1



2017

ACTIVITY



Adjusted Scheduled Activity (UDA)					
Month	2017	2018			
April	59	-1			
May	151	52			
June	178	116			
July	248	116			
August	272	218			
September	320	304			
October	376	304			
November	462	388			
December	462	388			
January	515				
February	551	_			
March	593				
April	593				
May	599				
June	599				

Q0/12.1.						
	Quantity	Base Number	Contract	AT	Region	England
% of FP17s for the same patient ID Re-attending within 3 months - Children	13	278	4.7%	9.2%	11.5%	12.0%
% of FP17s for the same patient ID Re-attending within 3 months - Adults	1	11	9.1%	13.4%	15.8%	15.9%
% of FP17s for the same patient ID Re-attending between 3 & 9 months - Children	158	278	56.8%	61.6%	60.5%	58.0%
% of FP17s for the same patient ID Re-attending between 3 & 9 months - Adults	8	11	72.7%	52.1%	51.8%	50.5%
% of FP17s for Band 1 Urgent Courses	0	285	0.0%	8.0%	9.5%	9.0%
% of FP17s Relating to Free Repair or Replacements	0	285	0.0%	0.8%	0.7%	0.8%
% of FP17s Relating to Continuations	4	285	1.4%	1.0%	1.0%	1.1%
% of Patients satisfied with the dentistry they have received	1	1	N/A	92.7%	92.1%	91.5%
% of Patients satisfied with the time they had to wait for an appointment	0	1	N/A	87.6%	88.3%	87.9%

^{*} This is based on patients treated on this contract for their most recent course of treatment.
Figures in italics indicate the base number of FP17s or Patient Questionnaire responses are less than 100. N/A is shown where the base number of responses is less than 10 during the period. % is calculated as Quantity/Base number*100

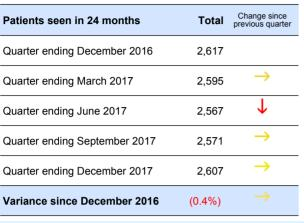


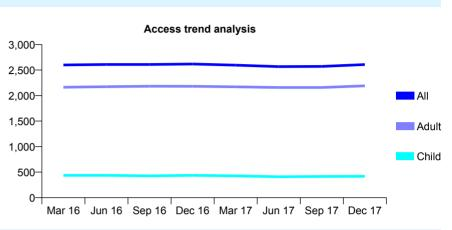
Q64 - Vital Signs At a Glance Contract Report for 325899/0001 - December 2017

Name or company name	MR ID STORRAR
Contract type name	GDS Contract
Purpose of contract	General
Contract start date	01/04/2006
Contract end date	_

17/18 Contracted general activity (UDA)	7,900
Carry forward general activity (UDA)	0
17/18 Contracted orthodontic activity (UOA)	0
Carry forward orthodontic activity (UOA)	0
Baseline contract value	£165,688.91

ACCESS*

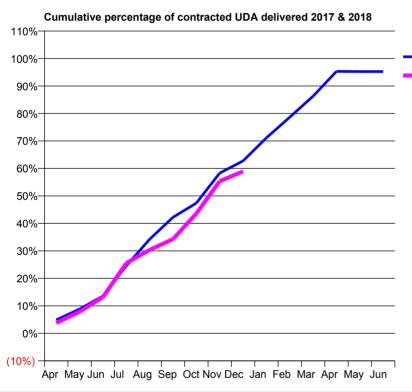




2017

2018

ACTIVITY



	Adjusted Scheduled Acti	vity (UDA)
Month	2017	2018
April	388	297
May	698	622
June	1,073	1,044
July	1,943	2,019
August	2,707	2,400
September	3,336	2,710
October	3,744	3,444
November	4,607	4,374
December	4,957	4,656
January	5,620	
February	6,214	_
March	6,817	
April	7,529	
May	7,524	
June	7,524	

	Quantity	Base Number	Contract	AT	Region	England
% of FP17s for the same patient ID Re-attending within 3 months - Children	43	539	8.0%	9.2%	11.5%	12.0%
% of FP17s for the same patient ID Re-attending within 3 months - Adults	385	2,436	15.8%	13.4%	15.8%	15.9%
% of FP17s for the same patient ID Re-attending between 3 & 9 months - Children	323	539	59.9%	61.6%	60.5%	58.0%
% of FP17s for the same patient ID Re-attending between 3 & 9 months - Adults	1,264	2,436	51.9%	52.1%	51.8%	50.5%
% of FP17s for Band 1 Urgent Courses	207	2,590	8.0%	8.0%	9.5%	9.0%
% of FP17s Relating to Free Repair or Replacements	64	2,590	2.5%	0.8%	0.7%	0.8%
% of FP17s Relating to Continuations	60	2,590	2.3%	1.0%	1.0%	1.1%
% of Patients satisfied with the dentistry they have received	16	19	84.2%	92.7%	92.1%	91.5%
% of Patients satisfied with the time they had to wait for an appointment	15	19	78.9%	87.6%	88.3%	87.9%

^{*} This is based on patients treated on this contract for their most recent course of treatment.
Figures in italics indicate the base number of FP17s or Patient Questionnaire responses are less than 100. N/A is shown where the base number of responses is less than 10 during the period. % is calculated as Quantity/Base number*100



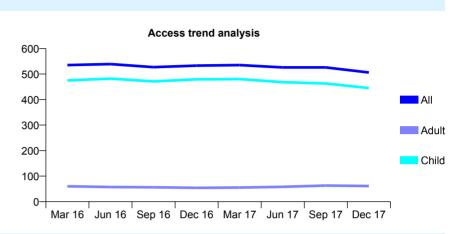
Q64 - Vital Signs At a Glance Contract Report for 334219/0001 - December 2017

Name or company name	MR NM HARRIS
Contract type name	GDS Contract
Purpose of contract	General
Contract start date	01/04/2006
Contract end date	_

17/18 Contracted general activity (UDA)	1,850
Carry forward general activity (UDA)	54
17/18 Contracted orthodontic activity (UOA)	0
Carry forward orthodontic activity (UOA)	0
Baseline contract value	£62.178.19

ACCESS*

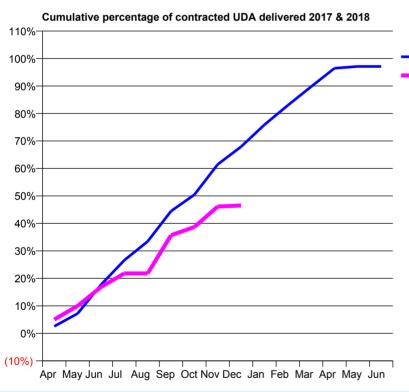
Patients seen in 24 months	Total	Change since previous quarter
Quarter ending December 2016	533	
Quarter ending March 2017	535	\rightarrow
Quarter ending June 2017	526	1
Quarter ending September 2017	526	\rightarrow
Quarter ending December 2017	506	1
Variance since December 2016	(5.1%)	\



2017

2018

ACTIVITY



	Adjusted Scheduled	Activity (UDA)
Month	2017	2018
April	47	93
May	133	185
June	327	312
July	492	403
August	619	403
September	823	660
October	933	716
November	1,138	854
December	1,256	861
January	1,404	
February	1,535	
March	1,660	
April	1,784	
May	1,796	
June	1,796	

4071211						
	Quantity	Base Number	Contract	AT	Region	England
% of FP17s for the same patient ID Re-attending within 3 months - Children	36	487	7.4%	9.2%	11.5%	12.0%
% of FP17s for the same patient ID Re-attending within 3 months - Adults	0	17	0.0%	13.4%	15.8%	15.9%
% of FP17s for the same patient ID Re-attending between 3 & 9 months - Children	379	487	77.8%	61.6%	60.5%	58.0%
% of FP17s for the same patient ID Re-attending between 3 & 9 months - Adults	16	17	94.1%	52.1%	51.8%	50.5%
% of FP17s for Band 1 Urgent Courses	19	431	4.4%	8.0%	9.5%	9.0%
% of FP17s Relating to Free Repair or Replacements	0	431	0.0%	0.8%	0.7%	0.8%
% of FP17s Relating to Continuations	0	431	0.0%	1.0%	1.0%	1.1%
% of Patients satisfied with the dentistry they have received	1	1	N/A	92.7%	92.1%	91.5%
% of Patients satisfied with the time they had to wait for an appointment	1	1	N/A	87.6%	88.3%	87.9%

^{*} This is based on patients treated on this contract for their most recent course of treatment.
Figures in italics indicate the base number of FP17s or Patient Questionnaire responses are less than 100. N/A is shown where the base number of responses is less than 10 during the period. % is calculated as Quantity/Base number*100



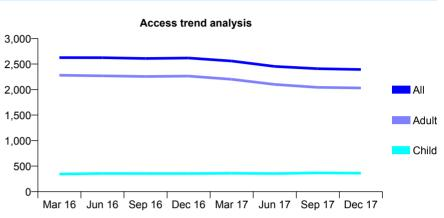
Q64 - Vital Signs At a Glance Contract Report for 335193/0001 - December 2017

Name or company name	MISS KJ TIMOTHY
Contract type name	GDS Contract
Purpose of contract	General
Contract start date	01/04/2006
Contract end date	

17/18 Contracted general activity (UDA)	6,535
Carry forward general activity (UDA)	0
17/18 Contracted orthodontic activity (UOA)	0
Carry forward orthodontic activity (UOA)	0
Baseline contract value	£189,507.13

ACCESS*

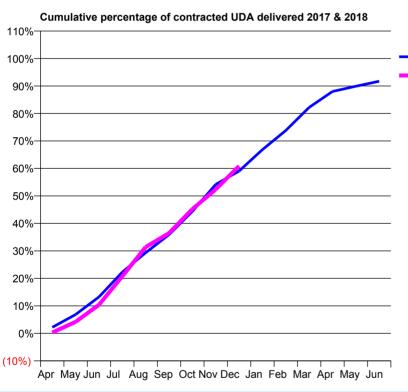




2017

2018

ACTIVITY



Adjusted Scheduled Activity (UDA)				
Month	2017	2018		
April	143	20		
May	447	273		
June	867	680		
July	1,457	1,356		
August	1,919	2,053		
September	2,347	2,383		
October	2,900	2,956		
November	3,542	3,424		
December	3,859	3,979		
January	4,368			
February	4,824			
March	5,372			
April	5,751			
May	5,875			
June	5,994			

Q0/12.1.						
	Quantity	Base Number	Contract	AT	Region	England
% of FP17s for the same patient ID Re-attending within 3 months - Children	35	419	8.4%	9.2%	11.5%	12.0%
% of FP17s for the same patient ID Re-attending within 3 months - Adults	300	2,065	14.5%	13.4%	15.8%	15.9%
% of FP17s for the same patient ID Re-attending between 3 & 9 months - Children	254	419	60.6%	61.6%	60.5%	58.0%
% of FP17s for the same patient ID Re-attending between 3 & 9 months - Adults	1,072	2,065	51.9%	52.1%	51.8%	50.5%
% of FP17s for Band 1 Urgent Courses	167	2,268	7.4%	8.0%	9.5%	9.0%
% of FP17s Relating to Free Repair or Replacements	16	2,268	0.7%	0.8%	0.7%	0.8%
% of FP17s Relating to Continuations	61	2,268	2.7%	1.0%	1.0%	1.1%
% of Patients satisfied with the dentistry they have received	2	2	N/A	92.7%	92.1%	91.5%
% of Patients satisfied with the time they had to wait for an appointment	2	2	N/A	87.6%	88.3%	87.9%

^{*} This is based on patients treated on this contract for their most recent course of treatment.
Figures in italics indicate the base number of FP17s or Patient Questionnaire responses are less than 100. N/A is shown where the base number of responses is less than 10 during the period. % is calculated as Quantity/Base number*100



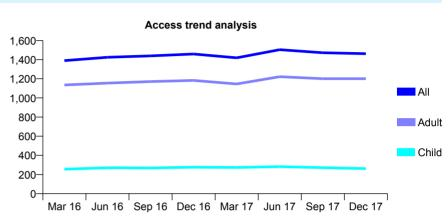
Q64 - Vital Signs At a Glance Contract Report for 335649/0001 - December 2017

Name or company name	MR GS SOLKER
Contract type name	GDS Contract
Purpose of contract	General
Contract start date	12/06/2006
Contract end date	

17/18 Contracted general activity (UDA)	3,861
Carry forward general activity (UDA)	72
17/18 Contracted orthodontic activity (UOA)	0
Carry forward orthodontic activity (UOA)	0
Baseline contract value	£89,384.54

ACCESS*

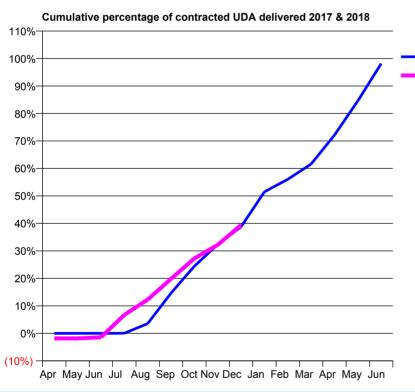
Patients seen in 24 months	Total	Change since previous quarter
Quarter ending December 2016	1,459	
Quarter ending March 2017	1,419	1
Quarter ending June 2017	1,504	1
Quarter ending September 2017	1,472	1
Quarter ending December 2017	1,462	\rightarrow
Variance since December 2016	0.2%	\rightarrow



2017

2018

ACTIVITY



	Adjusted Schedule	ed Activity (UDA)
Month	2017	2018
April	0	-72
May	0	-72
June	0	-56
July	1	259
August	137	475
September	565	766
October	944	1,054
November	1,250	1,243
December	1,497	1,522
January	1,989	
February	2,164	
March	2,378	
April	2,785	
May	3,265	
June	3,789	

	Quantity	Base Number	Contract	AT	Region	England
% of FP17s for the same patient ID Re-attending within 3 months - Children	4	280	1.4%	9.2%	11.5%	12.0%
% of FP17s for the same patient ID Re-attending within 3 months - Adults	65	1,183	5.5%	13.4%	15.8%	15.9%
% of FP17s for the same patient ID Re-attending between 3 & 9 months - Children	172	280	61.4%	61.6%	60.5%	58.0%
% of FP17s for the same patient ID Re-attending between 3 & 9 months - Adults	647	1,183	54.7%	52.1%	51.8%	50.5%
% of FP17s for Band 1 Urgent Courses	0	953	0.0%	8.0%	9.5%	9.0%
% of FP17s Relating to Free Repair or Replacements	3	953	0.3%	0.8%	0.7%	0.8%
% of FP17s Relating to Continuations	0	953	0.0%	1.0%	1.0%	1.1%
% of Patients satisfied with the dentistry they have received	7	7	N/A	92.7%	92.1%	91.5%
% of Patients satisfied with the time they had to wait for an appointment	6	7	N/A	87.6%	88.3%	87.9%



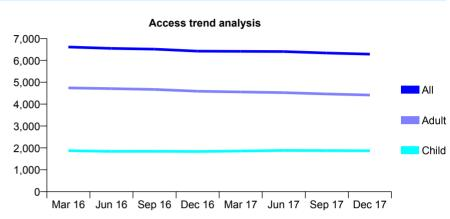
Q64 - Vital Signs At a Glance Contract Report for 344354/0001 - December 2017

Name or company name	MR CS FULLAWAY
Contract type name	GDS Contract
Purpose of contract	General
Contract start date	01/04/2006
Contract end date	

17/18 Contracted general activity (UDA)	12,742
Carry forward general activity (UDA)	71
17/18 Contracted orthodontic activity (UOA)	0
Carry forward orthodontic activity (UOA)	0
Baseline contract value	£344,455.34

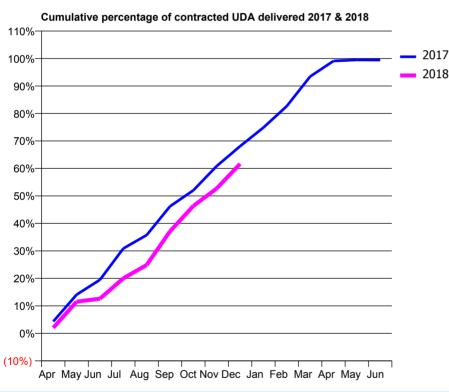
ACCESS*





2017

ACTIVITY



	Adjusted Scheduled Activ	ity (UDA)
Month	2017	2018
April	551	259
May	1,795	1,472
June	2,484	1,608
July	3,936	2,553
August	4,555	3,171
September	5,890	4,730
October	6,631	5,906
November	7,757	6,718
December	8,675	7,858
January	9,542	
February	10,533	
March	11,907	
April	12,627	
May	12,677	
June	12,671	

Q0/12.1.						
	Quantity	Base Number	Contract	AT	Region	England
% of FP17s for the same patient ID Re-attending within 3 months - Children	112	1,794	6.2%	9.2%	11.5%	12.0%
% of FP17s for the same patient ID Re-attending within 3 months - Adults	622	3,914	15.9%	13.4%	15.8%	15.9%
% of FP17s for the same patient ID Re-attending between 3 & 9 months - Children	975	1,794	54.3%	61.6%	60.5%	58.0%
% of FP17s for the same patient ID Re-attending between 3 & 9 months - Adults	1,846	3,914	47.2%	52.1%	51.8%	50.5%
% of FP17s for Band 1 Urgent Courses	565	4,415	12.8%	8.0%	9.5%	9.0%
% of FP17s Relating to Free Repair or Replacements	53	4,415	1.2%	0.8%	0.7%	0.8%
% of FP17s Relating to Continuations	57	4,415	1.3%	1.0%	1.0%	1.1%
% of Patients satisfied with the dentistry they have received	14	16	87.5%	92.7%	92.1%	91.5%
% of Patients satisfied with the time they had to wait for an appointment	12	16	75.0%	87.6%	88.3%	87.9%

^{*} This is based on patients treated on this contract for their most recent course of treatment.
Figures in italics indicate the base number of FP17s or Patient Questionnaire responses are less than 100. N/A is shown where the base number of responses is less than 10 during the period. % is calculated as Quantity/Base number*100

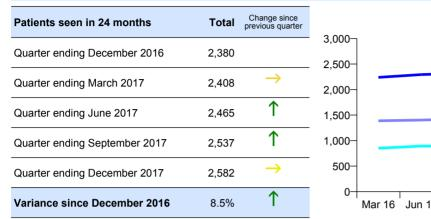


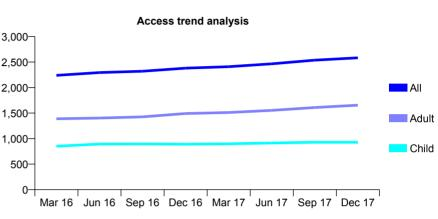
Q64 - Vital Signs At a Glance Contract Report for 354198/0001 - December 2017

Name or company name	MR F ABBASSIAN
Contract type name	GDS Contract
Purpose of contract	General
Contract start date	01/04/2006
Contract end date	

17/18 Contracted general activity (UDA)	8,643
Carry forward general activity (UDA)	284
17/18 Contracted orthodontic activity (UOA)	0
Carry forward orthodontic activity (UOA)	0
Baseline contract value	£214,948.27

ACCESS*

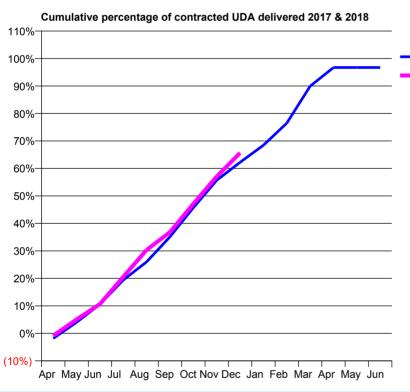




2017

2018

ACTIVITY



	Adjusted Scheduled Activ	ity (UDA)
Month	2017	2018
April	-160	-75
May	349	440
June	913	922
July	1,678	1,783
August	2,249	2,624
September	3,038	3,186
October	3,952	4,074
November	4,814	4,935
December	5,380	5,674
January	5,916	
February	6,611	
March	7,773	
April	8,359	
May	8,359	
June	8,359	

Q0/12.1.						
	Quantity	Base Number	Contract	AT	Region	England
% of FP17s for the same patient ID Re-attending within 3 months - Children	62	1,011	6.1%	9.2%	11.5%	12.0%
% of FP17s for the same patient ID Re-attending within 3 months - Adults	238	1,538	15.5%	13.4%	15.8%	15.9%
% of FP17s for the same patient ID Re-attending between 3 & 9 months - Children	613	1,011	60.6%	61.6%	60.5%	58.0%
% of FP17s for the same patient ID Re-attending between 3 & 9 months - Adults	695	1,538	45.2%	52.1%	51.8%	50.5%
% of FP17s for Band 1 Urgent Courses	189	2,405	7.9%	8.0%	9.5%	9.0%
% of FP17s Relating to Free Repair or Replacements	7	2,405	0.3%	0.8%	0.7%	0.8%
% of FP17s Relating to Continuations	36	2,405	1.5%	1.0%	1.0%	1.1%
% of Patients satisfied with the dentistry they have received	4	4	N/A	92.7%	92.1%	91.5%
% of Patients satisfied with the time they had to wait for an appointment	3	4	N/A	87.6%	88.3%	87.9%



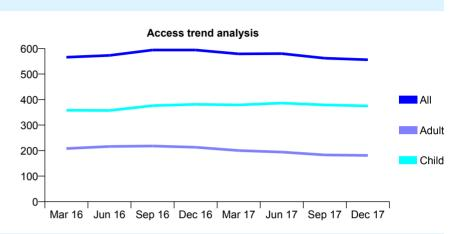
Q64 - Vital Signs At a Glance Contract Report for 354821/0001 - December 2017

Name or company name	MRS EM MARCHANT
Contract type name	GDS Contract
Purpose of contract	General
Contract start date	08/03/2010
Contract end date	

17/18 Contracted general activity (UDA)	1,319
Carry forward general activity (UDA)	-23
17/18 Contracted orthodontic activity (UOA)	0
Carry forward orthodontic activity (UOA)	0
Baseline contract value	£27.989.33

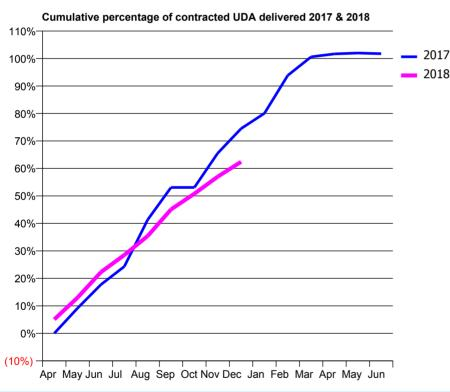
ACCESS*

Patients seen in 24 months	Total	Change since previous quarter
Quarter ending December 2016	594	
Quarter ending March 2017	579	1
Quarter ending June 2017	580	\rightarrow
Quarter ending September 2017	562	→
Quarter ending December 2017	556	→
Variance since December 2016	(6.4%)	\



2017

ACTIVITY



	Adjusted Scheduled Act	ivity (UDA)
Month	2017	2018
April	0	67
May	121	172
June	234	294
July	321	376
August	545	467
September	700	595
October	700	670
November	865	752
December	983	823
January	1,056	
February	1,238	
March	1,327	
April	1,341	
May	1,345	
June	1,342	

Q0/12.1.						
	Quantity	Base Number	Contract	AT	Region	England
% of FP17s for the same patient ID Re-attending within 3 months - Children	22	401	5.5%	9.2%	11.5%	12.0%
% of FP17s for the same patient ID Re-attending within 3 months - Adults	8	112	7.1%	13.4%	15.8%	15.9%
% of FP17s for the same patient ID Re-attending between 3 & 9 months - Children	264	401	65.8%	61.6%	60.5%	58.0%
% of FP17s for the same patient ID Re-attending between 3 & 9 months - Adults	71	112	63.4%	52.1%	51.8%	50.5%
% of FP17s for Band 1 Urgent Courses	0	502	0.0%	8.0%	9.5%	9.0%
% of FP17s Relating to Free Repair or Replacements	0	502	0.0%	0.8%	0.7%	0.8%
% of FP17s Relating to Continuations	0	502	0.0%	1.0%	1.0%	1.1%
% of Patients satisfied with the dentistry they have received	1	1	N/A	92.7%	92.1%	91.5%
% of Patients satisfied with the time they had to wait for an appointment	1	1	N/A	87.6%	88.3%	87.9%

^{*} This is based on patients treated on this contract for their most recent course of treatment.
Figures in italics indicate the base number of FP17s or Patient Questionnaire responses are less than 100. N/A is shown where the base number of responses is less than 10 during the period. % is calculated as Quantity/Base number*100



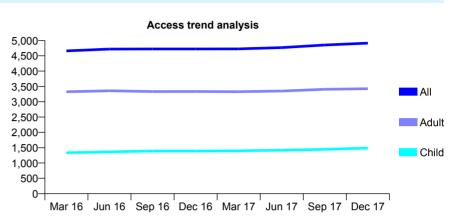
Q64 - Vital Signs At a Glance Contract Report for 363782/0001 - December 2017

Name or company name	MR UH OGUIKE
Contract type name	GDS Contract
Purpose of contract	General
Contract start date	01/10/2008
Contract end date	_

17/18 Contracted general activity (UDA)	13,465
Carry forward general activity (UDA)	-2
17/18 Contracted orthodontic activity (UOA)	0
Carry forward orthodontic activity (UOA)	0
Baseline contract value	£320,733.44

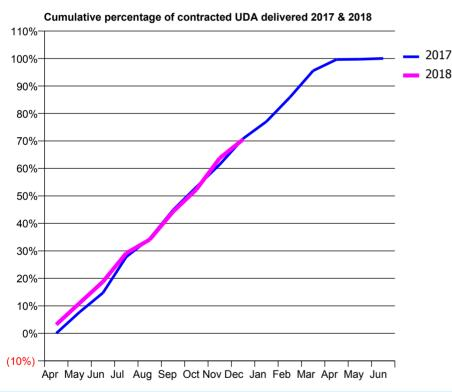
ACCESS*

Patients seen in 24 months	Total	Change since previous quarter
Quarter ending December 2016	4,725	
Quarter ending March 2017	4,726	\rightarrow
Quarter ending June 2017	4,767	\rightarrow
Quarter ending September 2017	4,852	\rightarrow
Quarter ending December 2017	4,913	\rightarrow
Variance since December 2016	4.0%	1



2017

ACTIVITY



	Adjusted Scheduled Acti	vity (UDA)
Month	2017	2018
April	0	430
May	1,044	1,485
June	1,984	2,532
July	3,750	3,933
August	4,643	4,594
September	6,041	5,957
October	7,170	7,047
November	8,271	8,586
December	9,539	9,501
January	10,375	
February	11,558	
March	12,867	
April	13,415	
May	13,429	
June	13,467	

40 /12/17						
	Quantity	Base Number	Contract	AT	Region	England
% of FP17s for the same patient ID Re-attending within 3 months - Children	92	1,512	6.1%	9.2%	11.5%	12.0%
% of FP17s for the same patient ID Re-attending within 3 months - Adults	415	3,341	12.4%	13.4%	15.8%	15.9%
% of FP17s for the same patient ID Re-attending between 3 & 9 months - Children	844	1,512	55.8%	61.6%	60.5%	58.0%
% of FP17s for the same patient ID Re-attending between 3 & 9 months - Adults	1,784	3,341	53.4%	52.1%	51.8%	50.5%
% of FP17s for Band 1 Urgent Courses	245	4,568	5.4%	8.0%	9.5%	9.0%
% of FP17s Relating to Free Repair or Replacements	12	4,568	0.3%	0.8%	0.7%	0.8%
% of FP17s Relating to Continuations	57	4,568	1.2%	1.0%	1.0%	1.1%
% of Patients satisfied with the dentistry they have received	4	5	N/A	92.7%	92.1%	91.5%
% of Patients satisfied with the time they had to wait for an appointment	4	5	N/A	87.6%	88.3%	87.9%

^{*} This is based on patients treated on this contract for their most recent course of treatment.
Figures in italics indicate the base number of FP17s or Patient Questionnaire responses are less than 100. N/A is shown where the base number of responses is less than 10 during the period. % is calculated as Quantity/Base number*100



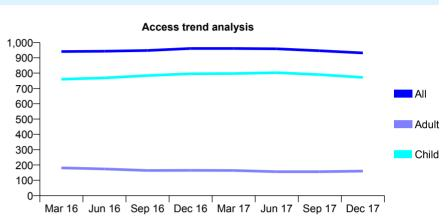
Q64 - Vital Signs At a Glance Contract Report for 386782/0001 - December 2017

Name or company name	MR AA REED
Contract type name	GDS Contract
Purpose of contract	General
Contract start date	01/04/2006
Contract end date	

17/18 Contracted general activity (UDA)	2,000
Carry forward general activity (UDA)	-24
17/18 Contracted orthodontic activity (UOA)	0
Carry forward orthodontic activity (UOA)	0
Baseline contract value	£42,874.58

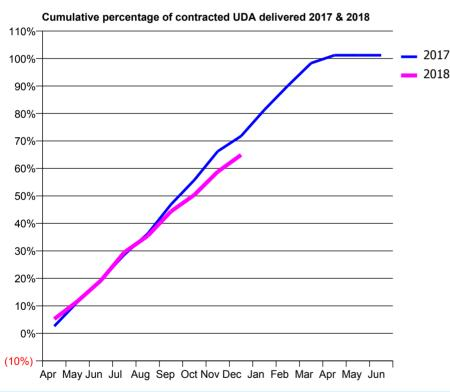
ACCESS*





2017

ACTIVITY



	Adjusted Scheduled Acti	ivity (UDA)
Month	2017	2018
April	52	104
May	229	234
June	389	385
July	573	590
August	725	709
September	939	888
October	1,116	1,008
November	1,325	1,176
December	1,435	1,299
January	1,627	
February	1,801	_
March	1,966	
April	2,024	
May	2,024	
June	2,024	

40712111						
	Quantity	Base Number	Contract	AT	Region	England
% of FP17s for the same patient ID Re-attending within 3 months - Children	28	640	4.4%	9.2%	11.5%	12.0%
% of FP17s for the same patient ID Re-attending within 3 months - Adults	23	116	19.8%	13.4%	15.8%	15.9%
% of FP17s for the same patient ID Re-attending between 3 & 9 months - Children	336	640	52.5%	61.6%	60.5%	58.0%
% of FP17s for the same patient ID Re-attending between 3 & 9 months - Adults	56	116	48.3%	52.1%	51.8%	50.5%
% of FP17s for Band 1 Urgent Courses	38	720	5.3%	8.0%	9.5%	9.0%
% of FP17s Relating to Free Repair or Replacements	0	720	0.0%	0.8%	0.7%	0.8%
% of FP17s Relating to Continuations	0	720	0.0%	1.0%	1.0%	1.1%
% of Patients satisfied with the dentistry they have received	0	0	N/A	92.7%	92.1%	91.5%
% of Patients satisfied with the time they had to wait for an appointment	0	0	N/A	87.6%	88.3%	87.9%

^{*} This is based on patients treated on this contract for their most recent course of treatment.
Figures in italics indicate the base number of FP17s or Patient Questionnaire responses are less than 100. N/A is shown where the base number of responses is less than 10 during the period. % is calculated as Quantity/Base number*100



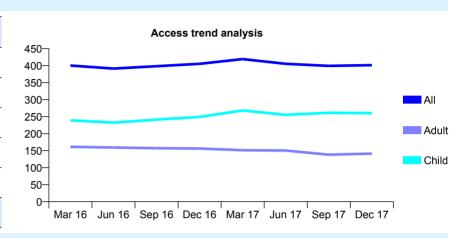
Q64 - Vital Signs At a Glance Contract Report for 559598/0001 - December 2017

Name or company name	MISS RA EVANS
Contract type name	GDS Contract
Purpose of contract	General
Contract start date	01/04/2006
Contract end date	

17/18 Contracted general activity (UDA)	900
Carry forward general activity (UDA)	-4
17/18 Contracted orthodontic activity (UOA)	0
Carry forward orthodontic activity (UOA)	0
Baseline contract value	£24,044.14

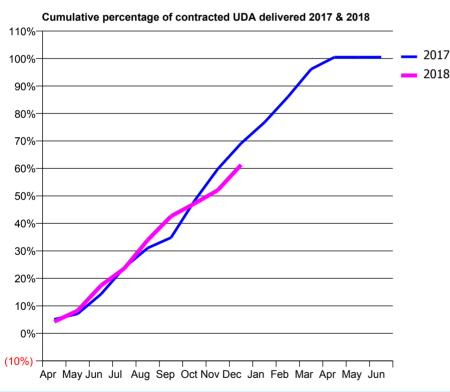
ACCESS*

Patients seen in 24 months	Total	Change since previous quarter
Quarter ending December 2016	405	
Quarter ending March 2017	419	1
Quarter ending June 2017	405	1
Quarter ending September 2017	399	1
Quarter ending December 2017	401	\rightarrow
Variance since December 2016	(1.0%)	\rightarrow



2017

ACTIVITY



	Adjusted Scheduled Activi	ty (UDA)
Month	2017	2018
April	46	38
May	64	75
June	128	157
July	215	213
August	279	306
September	314	384
October	434	425
November	538	469
December	622	552
January	691	
February	774	_
March	865	
April	904	
May	904	
June	904	

Q0/12.1.						
	Quantity	Base Number	Contract	AT	Region	England
% of FP17s for the same patient ID Re-attending within 3 months - Children	5	279	1.8%	9.2%	11.5%	12.0%
% of FP17s for the same patient ID Re-attending within 3 months - Adults	19	114	16.7%	13.4%	15.8%	15.9%
% of FP17s for the same patient ID Re-attending between 3 & 9 months - Children	115	279	41.2%	61.6%	60.5%	58.0%
% of FP17s for the same patient ID Re-attending between 3 & 9 months - Adults	62	114	54.4%	52.1%	51.8%	50.5%
% of FP17s for Band 1 Urgent Courses	5	370	1.4%	8.0%	9.5%	9.0%
% of FP17s Relating to Free Repair or Replacements	0	370	0.0%	0.8%	0.7%	0.8%
% of FP17s Relating to Continuations	6	370	1.6%	1.0%	1.0%	1.1%
% of Patients satisfied with the dentistry they have received	0	0	N/A	92.7%	92.1%	91.5%
% of Patients satisfied with the time they had to wait for an appointment	0	0	N/A	87.6%	88.3%	87.9%

^{*} This is based on patients treated on this contract for their most recent course of treatment.
Figures in italics indicate the base number of FP17s or Patient Questionnaire responses are less than 100. N/A is shown where the base number of responses is less than 10 during the period. % is calculated as Quantity/Base number*100



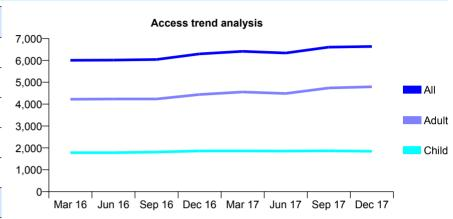
Q64 - Vital Signs At a Glance Contract Report for 564028/0001 - December 2017

Name or company name	Westbury Dental Surgery Partnership
Contract type name	GDS Contract
Purpose of contract	General
Contract start date	01/04/2006
Contract end date	

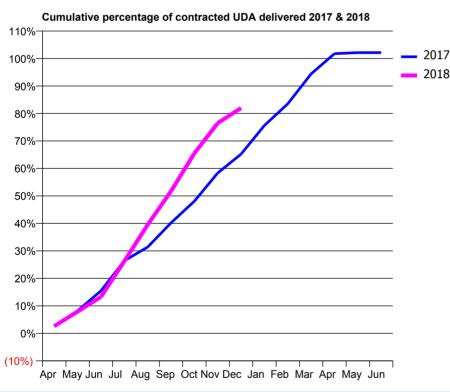
17/18 Contracted general activity (UDA)	16,372
Carry forward general activity (UDA)	-327
17/18 Contracted orthodontic activity (UOA)	0
Carry forward orthodontic activity (UOA)	0
Baseline contract value	£426,461.96

ACCESS*





ACTIVITY



	Adjusted Scheduled Act	tivity (UDA)
Month	2017	2018
April	426	430
May	1,348	1,298
June	2,533	2,177
July	4,325	4,301
August	5,137	6,469
September	6,580	8,470
October	7,873	10,725
November	9,553	12,526
December	10,679	13,421
January	12,385	
February	13,671	
March	15,458	
April	16,659	
May	16,719	
June	16,721	

COALITI						
	Quantity	Base Number	Contract	AT	Region	England
% of FP17s for the same patient ID Re-attending within 3 months - Children	145	1,758	8.2%	9.2%	11.5%	12.0%
% of FP17s for the same patient ID Re-attending within 3 months - Adults	418	4,137	10.1%	13.4%	15.8%	15.9%
% of FP17s for the same patient ID Re-attending between 3 & 9 months - Children	950	1,758	54.0%	61.6%	60.5%	58.0%
% of FP17s for the same patient ID Re-attending between 3 & 9 months - Adults	1,318	4,137	31.9%	52.1%	51.8%	50.5%
% of FP17s for Band 1 Urgent Courses	380	5,333	7.1%	8.0%	9.5%	9.0%
% of FP17s Relating to Free Repair or Replacements	8	5,333	0.2%	0.8%	0.7%	0.8%
% of FP17s Relating to Continuations	18	5,333	0.3%	1.0%	1.0%	1.1%
% of Patients satisfied with the dentistry they have received	22	24	91.7%	92.7%	92.1%	91.5%
% of Patients satisfied with the time they had to wait for an appointment	24	24	100.0%	87.6%	88.3%	87.9%

^{*} This is based on patients treated on this contract for their most recent course of treatment.
Figures in italics indicate the base number of FP17s or Patient Questionnaire responses are less than 100. N/A is shown where the base number of responses is less than 10 during the period. % is calculated as Quantity/Base number*100

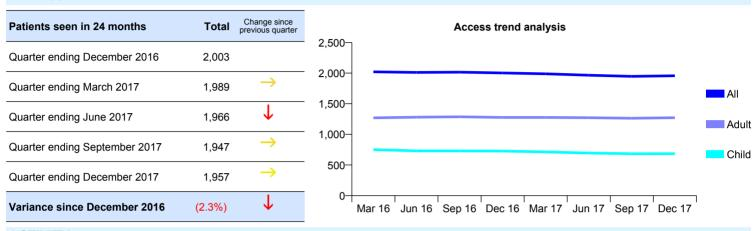


Q64 - Vital Signs At a Glance Contract Report for 573396/0001 - December 2017

Name or company name	MR JR THORNTON
Contract type name	GDS Contract
Purpose of contract	General
Contract start date	01/04/2006
Contract end date	_

17/18 Contracted general activity (UDA)	5,500
Carry forward general activity (UDA)	168
17/18 Contracted orthodontic activity (UOA)	0
Carry forward orthodontic activity (UOA)	0
Baseline contract value	£121,589.98

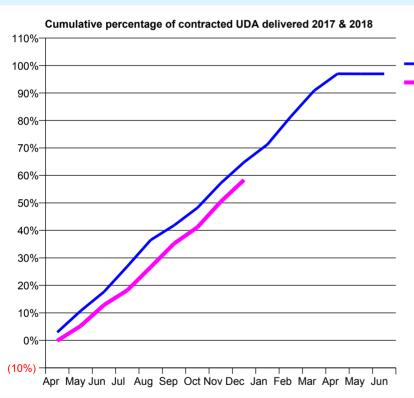
ACCESS*



2017

2018

ACTIVITY



	Adjusted Scheduled Act	ivity (UDA)
Month	2017	2018
April	162	-9
May	590	288
June	971	708
July	1,480	1,004
August	2,007	1,466
September	2,301	1,936
October	2,652	2,264
November	3,143	2,774
December	3,566	3,210
January	3,921	
February	4,477	
March	4,996	
April	5,334	
May	5,332	
June	5,332	

40712111						
	Quantity	Base Number	Contract	AT	Region	England
% of FP17s for the same patient ID Re-attending within 3 months - Children	48	730	6.6%	9.2%	11.5%	12.0%
% of FP17s for the same patient ID Re-attending within 3 months - Adults	141	1,241	11.4%	13.4%	15.8%	15.9%
% of FP17s for the same patient ID Re-attending between 3 & 9 months - Children	435	730	59.6%	61.6%	60.5%	58.0%
% of FP17s for the same patient ID Re-attending between 3 & 9 months - Adults	678	1,241	54.6%	52.1%	51.8%	50.5%
% of FP17s for Band 1 Urgent Courses	46	1,830	2.5%	8.0%	9.5%	9.0%
% of FP17s Relating to Free Repair or Replacements	12	1,830	0.7%	0.8%	0.7%	0.8%
% of FP17s Relating to Continuations	0	1,830	0.0%	1.0%	1.0%	1.1%
% of Patients satisfied with the dentistry they have received	2	2	N/A	92.7%	92.1%	91.5%
% of Patients satisfied with the time they had to wait for an appointment	2	2	N/A	87.6%	88.3%	87.9%

^{*} This is based on patients treated on this contract for their most recent course of treatment.
Figures in italics indicate the base number of FP17s or Patient Questionnaire responses are less than 100. N/A is shown where the base number of responses is less than 10 during the period. % is calculated as Quantity/Base number*100



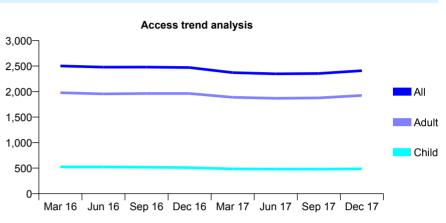
Q64 - Vital Signs At a Glance Contract Report for 573892/0001 - December 2017

Name or company name	MR JA SETON
Contract type name	GDS Contract
Purpose of contract	General
Contract start date	01/04/2006
Contract end date	

17/18 Contracted general activity (UDA)	7,618
Carry forward general activity (UDA)	234
17/18 Contracted orthodontic activity (UOA)	0
Carry forward orthodontic activity (UOA)	0
Baseline contract value	£158.337.10

ACCESS*

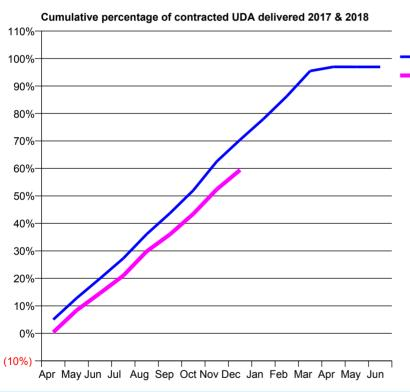




2017

2018

ACTIVITY



	Adjusted Scheduled Activ	ity (UDA)
Month	2017	2018
April	382	31
May	976	638
June	1,520	1,114
July	2,079	1,599
August	2,749	2,272
September	3,333	2,744
October	3,966	3,313
November	4,764	3,990
December	5,365	4,528
January	5,943	
February	6,570	
March	7,273	
April	7,386	
May	7,384	
June	7,384	

40712111						
	Quantity	Base Number	Contract	AT	Region	England
% of FP17s for the same patient ID Re-attending within 3 months - Children	29	552	5.3%	9.2%	11.5%	12.0%
% of FP17s for the same patient ID Re-attending within 3 months - Adults	193	2,174	8.9%	13.4%	15.8%	15.9%
% of FP17s for the same patient ID Re-attending between 3 & 9 months - Children	367	552	66.5%	61.6%	60.5%	58.0%
% of FP17s for the same patient ID Re-attending between 3 & 9 months - Adults	1,433	2,174	65.9%	52.1%	51.8%	50.5%
% of FP17s for Band 1 Urgent Courses	154	2,660	5.8%	8.0%	9.5%	9.0%
% of FP17s Relating to Free Repair or Replacements	33	2,660	1.2%	0.8%	0.7%	0.8%
% of FP17s Relating to Continuations	15	2,660	0.6%	1.0%	1.0%	1.1%
% of Patients satisfied with the dentistry they have received	9	10	90.0%	92.7%	92.1%	91.5%
% of Patients satisfied with the time they had to wait for an appointment	9	10	90.0%	87.6%	88.3%	87.9%

^{*} This is based on patients treated on this contract for their most recent course of treatment.
Figures in italics indicate the base number of FP17s or Patient Questionnaire responses are less than 100. N/A is shown where the base number of responses is less than 10 during the period. % is calculated as Quantity/Base number*100



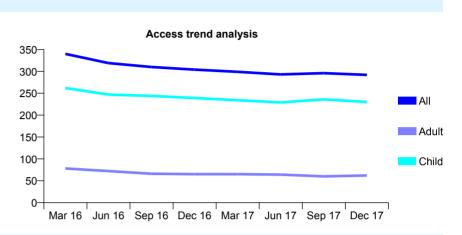
Q64 - Vital Signs At a Glance Contract Report for 620173/0001 - December 2017

Name or company name	MR JP MACAULAY
Contract type name	GDS Contract
Purpose of contract	General
Contract start date	01/04/2008
Contract end date	

17/18 Contracted general activity (UDA)	502
Carry forward general activity (UDA)	-10
17/18 Contracted orthodontic activity (UOA)	0
Carry forward orthodontic activity (UOA)	0
Baseline contract value	£10,721.48

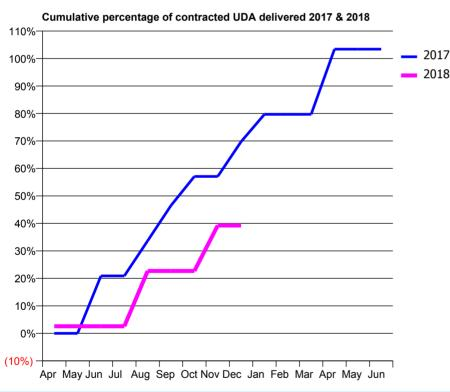
ACCESS*

Patients seen in 24 months	Total	Change since previous quarter
Quarter ending December 2016	304	
Quarter ending March 2017	299	1
Quarter ending June 2017	293	→
Quarter ending September 2017	296	\rightarrow
Quarter ending December 2017	292	→
Variance since December 2016	(3.9%)	\



2017

ACTIVITY



	Adjusted Scheduled Activ	rity (UDA)
Month	2017	2018
April	0	13
May	0	13
June	105	13
July	105	13
August	169	114
September	234	114
October	287	114
November	287	197
December	350	197
January	400	
February	400	
March	400	
April	519	
May	519	
June	519	

Q0/12/11						
	Quantity	Base Number	Contract	AT	Region	England
% of FP17s for the same patient ID Re-attending within 3 months - Children	8	309	2.6%	9.2%	11.5%	12.0%
% of FP17s for the same patient ID Re-attending within 3 months - Adults	0	38	0.0%	13.4%	15.8%	15.9%
% of FP17s for the same patient ID Re-attending between 3 & 9 months - Children	204	309	66.0%	61.6%	60.5%	58.0%
% of FP17s for the same patient ID Re-attending between 3 & 9 months - Adults	30	38	78.9%	52.1%	51.8%	50.5%
% of FP17s for Band 1 Urgent Courses	1	252	0.4%	8.0%	9.5%	9.0%
% of FP17s Relating to Free Repair or Replacements	0	252	0.0%	0.8%	0.7%	0.8%
% of FP17s Relating to Continuations	0	252	0.0%	1.0%	1.0%	1.1%
% of Patients satisfied with the dentistry they have received	1	1	N/A	92.7%	92.1%	91.5%
% of Patients satisfied with the time they had to wait for an appointment	1	1	N/A	87.6%	88.3%	87.9%



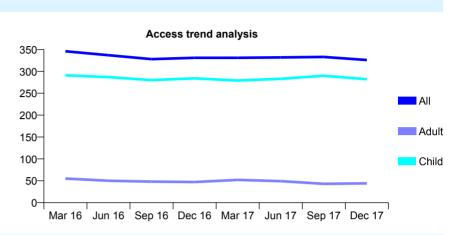
Q64 - Vital Signs At a Glance Contract Report for 623229/0001 - December 2017

Name or company name	MR PJ JAMES
Contract type name	GDS Contract
Purpose of contract	General
Contract start date	01/04/2006
Contract end date	

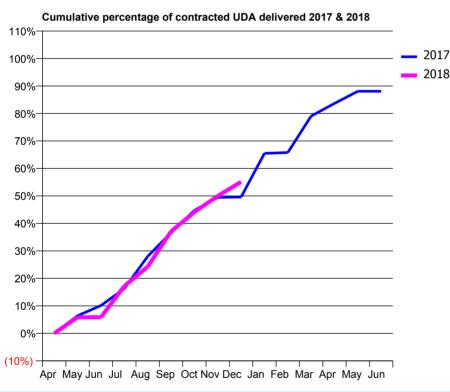
17/18 Contracted general activity (UDA)	700
Carry forward general activity (UDA)	0
17/18 Contracted orthodontic activity (UOA)	0
Carry forward orthodontic activity (UOA)	0
Baseline contract value	£17,580.99

ACCESS*

Patients seen in 24 months	Total	Change since previous quarter
Quarter ending December 2016	331	
Quarter ending March 2017	331	\rightarrow
Quarter ending June 2017	332	\rightarrow
Quarter ending September 2017	333	\rightarrow
Quarter ending December 2017	326	1
Variance since December 2016	(1.5%)	1



ACTIVITY



	Adjusted Scheduled Activi	ty (UDA)
Month	2017	2018
April	0	0
May	45	41
June	71	41
July	114	120
August	196	170
September	256	260
October	313	309
November	346	350
December	347	386
January	458	
February	460	_
March	553	
April	586	
May	617	
June	617	

40.1=11.						
	Quantity	Base Number	Contract	AT	Region	England
% of FP17s for the same patient ID Re-attending within 3 months - Children	19	321	5.9%	9.2%	11.5%	12.0%
% of FP17s for the same patient ID Re-attending within 3 months - Adults	0	13	0.0%	13.4%	15.8%	15.9%
% of FP17s for the same patient ID Re-attending between 3 & 9 months - Children	198	321	61.7%	61.6%	60.5%	58.0%
% of FP17s for the same patient ID Re-attending between 3 & 9 months - Adults	7	13	53.8%	52.1%	51.8%	50.5%
% of FP17s for Band 1 Urgent Courses	5	295	1.7%	8.0%	9.5%	9.0%
% of FP17s Relating to Free Repair or Replacements	0	295	0.0%	0.8%	0.7%	0.8%
% of FP17s Relating to Continuations	0	295	0.0%	1.0%	1.0%	1.1%
% of Patients satisfied with the dentistry they have received	0	0	N/A	92.7%	92.1%	91.5%
% of Patients satisfied with the time they had to wait for an appointment	0	0	N/A	87.6%	88.3%	87.9%



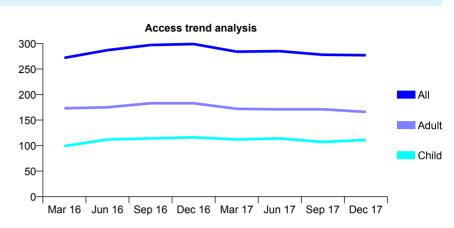
Q64 - Vital Signs At a Glance Contract Report for 630020/0001 - December 2017

Name or company name	MR RC BEVAN
Contract type name	GDS Contract
Purpose of contract	General
Contract start date	01/04/2006
Contract end date	

17/18 Contracted general activity (UDA)	737
Carry forward general activity (UDA)	-5
17/18 Contracted orthodontic activity (UOA)	0
Carry forward orthodontic activity (UOA)	0
Baseline contract value	£19.012.91

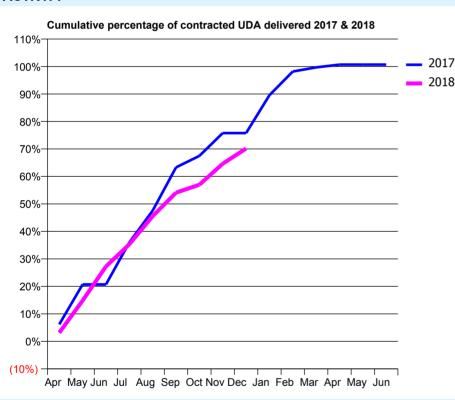
ACCESS*

Patients seen in 24 months	Total	Change since previous quarter
Quarter ending December 2016	299	
Quarter ending March 2017	284	1
Quarter ending June 2017	285	\rightarrow
Quarter ending September 2017	278	1
Quarter ending December 2017	277	\rightarrow
Variance since December 2016	(7.4%)	1



2017

ACTIVITY



	Adjusted Scheduled Activity (UDA)			
Month	2017	2018		
April	46	23		
May	153	109		
June	153	201		
July	265	260		
August	350	336		
September	467	399		
October	497	420		
November	558	476		
December	558	517		
January	660			
February	724			
March	735			
April	742			
May	742			
June	742			

401-1-11						
	Quantity	Base Number	Contract	AT	Region	England
% of FP17s for the same patient ID Re-attending within 3 months - Children	5	107	4.7%	9.2%	11.5%	12.0%
% of FP17s for the same patient ID Re-attending within 3 months - Adults	12	150	8.0%	13.4%	15.8%	15.9%
% of FP17s for the same patient ID Re-attending between 3 & 9 months - Children	45	107	42.1%	61.6%	60.5%	58.0%
% of FP17s for the same patient ID Re-attending between 3 & 9 months - Adults	69	150	46.0%	52.1%	51.8%	50.5%
% of FP17s for Band 1 Urgent Courses	20	252	7.9%	8.0%	9.5%	9.0%
% of FP17s Relating to Free Repair or Replacements	0	252	0.0%	0.8%	0.7%	0.8%
% of FP17s Relating to Continuations	2	252	0.8%	1.0%	1.0%	1.1%
% of Patients satisfied with the dentistry they have received	0	0	N/A	92.7%	92.1%	91.5%
% of Patients satisfied with the time they had to wait for an appointment	0	0	N/A	87.6%	88.3%	87.9%

^{*} This is based on patients treated on this contract for their most recent course of treatment.
Figures in italics indicate the base number of FP17s or Patient Questionnaire responses are less than 100. N/A is shown where the base number of responses is less than 10 during the period. % is calculated as Quantity/Base number*100



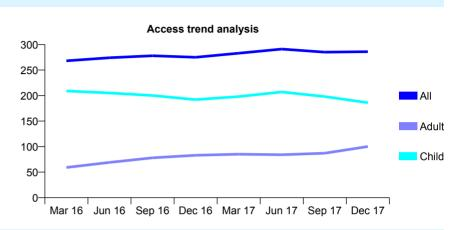
Q64 - Vital Signs At a Glance Contract Report for 630489/0003 - December 2017

Name or company name	MR CA DANNHAUSER
Contract type name	GDS Contract
Purpose of contract	General
Contract start date	01/04/2006
Contract end date	

17/18 Contracted general activity (UDA)	550
Carry forward general activity (UDA)	21
17/18 Contracted orthodontic activity (UOA)	0
Carry forward orthodontic activity (UOA)	0
Baseline contract value	£12.635.88

ACCESS*

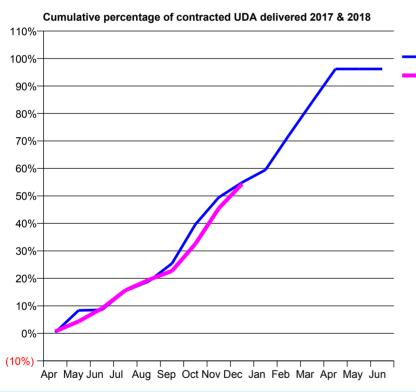
Patients seen in 24 months	Total	Change since previous quarter
Quarter ending December 2016	275	
Quarter ending March 2017	283	1
Quarter ending June 2017	291	1
Quarter ending September 2017	285	→
Quarter ending December 2017	286	\rightarrow
Variance since December 2016	4.0%	1



2017

2018

ACTIVITY



Adjusted Scheduled Activity (UDA)			
Month	2017	2018	
April	2	4	
May	46	24	
June	47	50	
July	85	86	
August	104	107	
September	140	125	
October	218	179	
November	272	250	
December	302	299	
January	327		
February	396		
March	463		
April	529		
May	529		
June	529		

40 7 (201)						
	Quantity	Base Number	Contract	AT	Region	England
% of FP17s for the same patient ID Re-attending within 3 months - Children	4	182	2.2%	9.2%	11.5%	12.0%
% of FP17s for the same patient ID Re-attending within 3 months - Adults	1	55	1.8%	13.4%	15.8%	15.9%
% of FP17s for the same patient ID Re-attending between 3 & 9 months - Children	105	182	57.7%	61.6%	60.5%	58.0%
% of FP17s for the same patient ID Re-attending between 3 & 9 months - Adults	19	55	34.5%	52.1%	51.8%	50.5%
% of FP17s for Band 1 Urgent Courses	0	205	0.0%	8.0%	9.5%	9.0%
% of FP17s Relating to Free Repair or Replacements	0	205	0.0%	0.8%	0.7%	0.8%
% of FP17s Relating to Continuations	1	205	0.5%	1.0%	1.0%	1.1%
% of Patients satisfied with the dentistry they have received	0	0	N/A	92.7%	92.1%	91.5%
% of Patients satisfied with the time they had to wait for an appointment	0	0	N/A	87.6%	88.3%	87.9%

^{*} This is based on patients treated on this contract for their most recent course of treatment.
Figures in italics indicate the base number of FP17s or Patient Questionnaire responses are less than 100. N/A is shown where the base number of responses is less than 10 during the period. % is calculated as Quantity/Base number*100



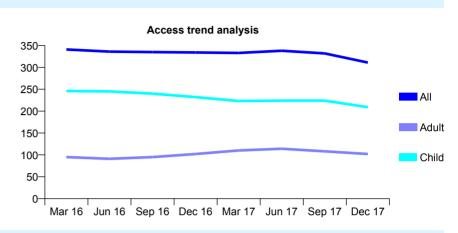
Q64 - Vital Signs At a Glance Contract Report for 632171/0001 - December 2017

Name or company name	MR CJ RUSHFORTH
Contract type name	GDS Contract
Purpose of contract	General
Contract start date	01/04/2006
Contract end date	

17/18 Contracted general activity (UDA)	550
Carry forward general activity (UDA)	-11
17/18 Contracted orthodontic activity (UOA)	0
Carry forward orthodontic activity (UOA)	0
Baseline contract value	£15.856.89

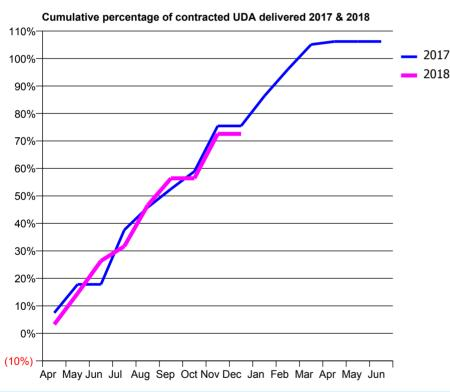
ACCESS*

Patients seen in 24 months	Total	Change since previous quarter
Quarter ending December 2016	334	
Quarter ending March 2017	333	\rightarrow
Quarter ending June 2017	338	\rightarrow
Quarter ending September 2017	332	→
Quarter ending December 2017	311	→
Variance since December 2016	(6.9%)	\



2017

ACTIVITY



Adjusted Scheduled Activity (UDA)			
Month	2017	2018	
April	41	18	
May	98	80	
June	98	145	
July	207	174	
August	252	256	
September	289	310	
October	324	310	
November	415	399	
December	415	399	
January	475		
February	528		
March	578		
April	584		
May	584		
June	584		

Q0/12.1.						
	Quantity	Base Number	Contract	AT	Region	England
% of FP17s for the same patient ID Re-attending within 3 months - Children	9	231	3.9%	9.2%	11.5%	12.0%
% of FP17s for the same patient ID Re-attending within 3 months - Adults	4	67	6.0%	13.4%	15.8%	15.9%
% of FP17s for the same patient ID Re-attending between 3 & 9 months - Children	142	231	61.5%	61.6%	60.5%	58.0%
% of FP17s for the same patient ID Re-attending between 3 & 9 months - Adults	31	67	46.3%	52.1%	51.8%	50.5%
% of FP17s for Band 1 Urgent Courses	1	290	0.3%	8.0%	9.5%	9.0%
% of FP17s Relating to Free Repair or Replacements	0	290	0.0%	0.8%	0.7%	0.8%
% of FP17s Relating to Continuations	0	290	0.0%	1.0%	1.0%	1.1%
% of Patients satisfied with the dentistry they have received	1	1	N/A	92.7%	92.1%	91.5%
% of Patients satisfied with the time they had to wait for an appointment	1	1	N/A	87.6%	88.3%	87.9%

^{*} This is based on patients treated on this contract for their most recent course of treatment.
Figures in italics indicate the base number of FP17s or Patient Questionnaire responses are less than 100. N/A is shown where the base number of responses is less than 10 during the period. % is calculated as Quantity/Base number*100



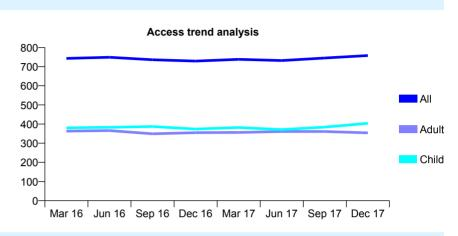
Q64 - Vital Signs At a Glance Contract Report for 636479/0001 - December 2017

Name or company name	MR MA SALIBA
Contract type name	GDS Contract
Purpose of contract	General
Contract start date	01/04/2006
Contract end date	

17/18 Contracted general activity (UDA)	2,500
Carry forward general activity (UDA)	0
17/18 Contracted orthodontic activity (UOA)	0
Carry forward orthodontic activity (UOA)	0
Baseline contract value	£69,340.52

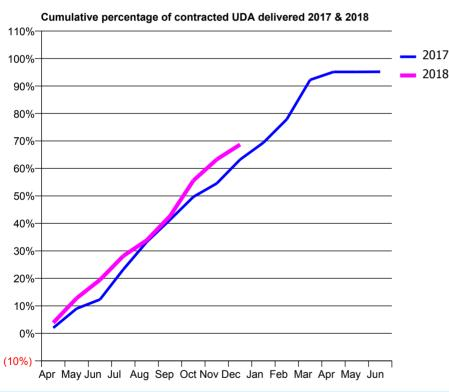
ACCESS*

Patients seen in 24 months	Total	Change since previous quarter
Quarter ending December 2016	729	
Quarter ending March 2017	738	\rightarrow
Quarter ending June 2017	732	\rightarrow
Quarter ending September 2017	745	\rightarrow
Quarter ending December 2017	758	\rightarrow
Variance since December 2016	4.0%	1



2017

ACTIVITY



Adjusted Scheduled Activity (UDA)			
Month	2017	2018	
April	50	97	
May	226	320	
June	308	487	
July	581	704	
August	831	846	
September	1,033	1,067	
October	1,242	1,390	
November	1,364	1,582	
December	1,581	1,717	
January	1,735		
February	1,947		
March	2,306		
April	2,378		
May	2,378		
June	2,379		

	Quantity	Base Number	Contract	AT	Region	England
% of FP17s for the same patient ID Re-attending within 3 months - Children	55	493	11.2%	9.2%	11.5%	12.0%
% of FP17s for the same patient ID Re-attending within 3 months - Adults	80	375	21.3%	13.4%	15.8%	15.9%
% of FP17s for the same patient ID Re-attending between 3 & 9 months - Children	335	493	68.0%	61.6%	60.5%	58.0%
% of FP17s for the same patient ID Re-attending between 3 & 9 months - Adults	219	375	58.4%	52.1%	51.8%	50.5%
% of FP17s for Band 1 Urgent Courses	26	834	3.1%	8.0%	9.5%	9.0%
% of FP17s Relating to Free Repair or Replacements	14	834	1.7%	0.8%	0.7%	0.8%
% of FP17s Relating to Continuations	8	834	1.0%	1.0%	1.0%	1.1%
% of Patients satisfied with the dentistry they have received	0	1	N/A	92.7%	92.1%	91.5%
% of Patients satisfied with the time they had to wait for an appointment	0	1	N/A	87.6%	88.3%	87.9%

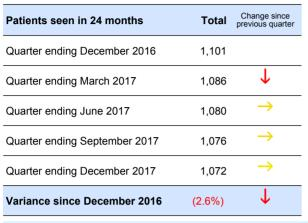


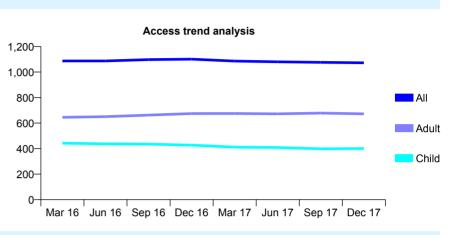
Q64 - Vital Signs At a Glance Contract Report for 636975/0001 - December 2017

Name or company name	MR PS SMITHSON
Contract type name	GDS Contract
Purpose of contract	General
Contract start date	01/04/2006
Contract end date	

17/18 Contracted general activity (UDA)	3,666
Carry forward general activity (UDA)	0
17/18 Contracted orthodontic activity (UOA)	0
Carry forward orthodontic activity (UOA)	0
Baseline contract value	£84,545.10

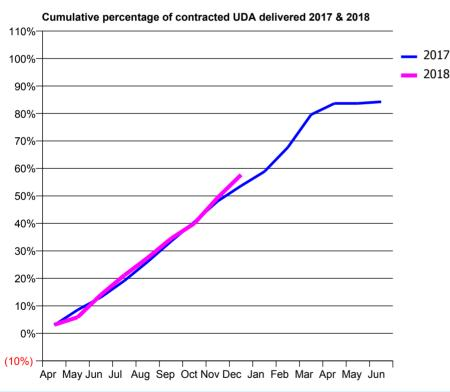
ACCESS*





2017

ACTIVITY



	Adjusted Scheduled Activ	vity (UDA)
Month	2017	2018
April	110	115
May	312	214
June	481	517
July	701	775
August	955	1,008
September	1,226	1,263
October	1,487	1,467
November	1,763	1,811
December	1,967	2,115
January	2,158	
February	2,480	_
March	2,918	
April	3,067	
May	3,067	
June	3,088	

40712111						
	Quantity	Base Number	Contract	AT	Region	England
% of FP17s for the same patient ID Re-attending within 3 months - Children	33	430	7.7%	9.2%	11.5%	12.0%
% of FP17s for the same patient ID Re-attending within 3 months - Adults	67	602	11.1%	13.4%	15.8%	15.9%
% of FP17s for the same patient ID Re-attending between 3 & 9 months - Children	217	430	50.5%	61.6%	60.5%	58.0%
% of FP17s for the same patient ID Re-attending between 3 & 9 months - Adults	354	602	58.8%	52.1%	51.8%	50.5%
% of FP17s for Band 1 Urgent Courses	17	966	1.8%	8.0%	9.5%	9.0%
% of FP17s Relating to Free Repair or Replacements	7	966	0.7%	0.8%	0.7%	0.8%
% of FP17s Relating to Continuations	0	966	0.0%	1.0%	1.0%	1.1%
% of Patients satisfied with the dentistry they have received	1	2	N/A	92.7%	92.1%	91.5%
% of Patients satisfied with the time they had to wait for an appointment	2	2	N/A	87.6%	88.3%	87.9%

^{*} This is based on patients treated on this contract for their most recent course of treatment.
Figures in italics indicate the base number of FP17s or Patient Questionnaire responses are less than 100. N/A is shown where the base number of responses is less than 10 during the period. % is calculated as Quantity/Base number*100

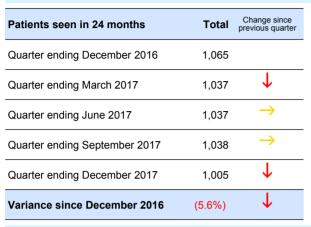


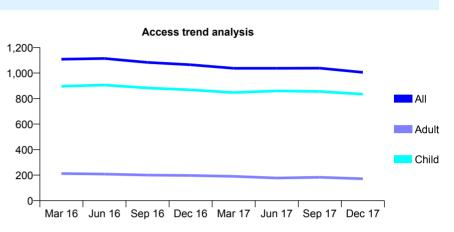
Q64 - Vital Signs At a Glance Contract Report for 642231/0001 - December 2017

Name or company name	MR RO COLEMAN
Contract type name	GDS Contract
Purpose of contract	General
Contract start date	01/04/2006
Contract end date	

17/18 Contracted general activity (UDA)	2,400
Carry forward general activity (UDA)	0
17/18 Contracted orthodontic activity (UOA)	0
Carry forward orthodontic activity (UOA)	0
Baseline contract value	£51,013.62

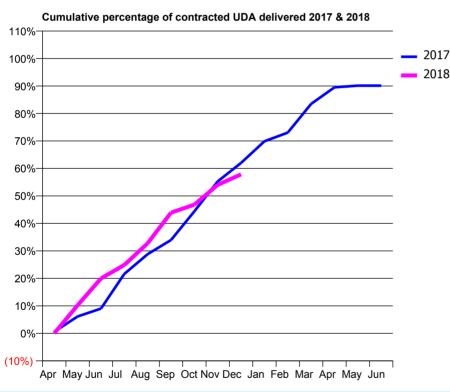
ACCESS*





2017

ACTIVITY



	Adjusted Scheduled Acti	vity (UDA)
Month	2017	2018
April	14	0
May	147	246
June	217	479
July	519	597
August	692	787
September	815	1,054
October	1,066	1,124
November	1,327	1,297
December	1,489	1,388
January	1,677	
February	1,753	_
March	2,004	
April	2,148	
May	2,163	
June	2,163	

COALITI						
	Quantity	Base Number	Contract	AT	Region	England
% of FP17s for the same patient ID Re-attending within 3 months - Children	56	803	7.0%	9.2%	11.5%	12.0%
% of FP17s for the same patient ID Re-attending within 3 months - Adults	4	49	8.2%	13.4%	15.8%	15.9%
% of FP17s for the same patient ID Re-attending between 3 & 9 months - Children	415	803	51.7%	61.6%	60.5%	58.0%
% of FP17s for the same patient ID Re-attending between 3 & 9 months - Adults	24	49	49.0%	52.1%	51.8%	50.5%
% of FP17s for Band 1 Urgent Courses	20	764	2.6%	8.0%	9.5%	9.0%
% of FP17s Relating to Free Repair or Replacements	1	764	0.1%	0.8%	0.7%	0.8%
% of FP17s Relating to Continuations	0	764	0.0%	1.0%	1.0%	1.1%
% of Patients satisfied with the dentistry they have received	1	1	N/A	92.7%	92.1%	91.5%
% of Patients satisfied with the time they had to wait for an appointment	1	1	N/A	87.6%	88.3%	87.9%



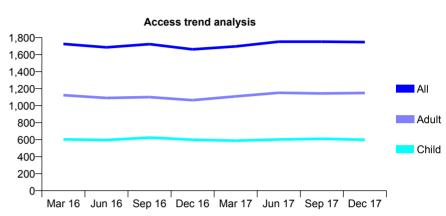
Q64 - Vital Signs At a Glance Contract Report for 643297/0001 - December 2017

Name or company name	Savernake Dental Partners
Contract type name	GDS Contract
Purpose of contract	General
Contract start date	01/04/2006
Contract end date	

17/18 Contracted general activity (UDA)	3,738
Carry forward general activity (UDA)	-75
17/18 Contracted orthodontic activity (UOA)	0
Carry forward orthodontic activity (UOA)	0
Baseline contract value	£79.506.39

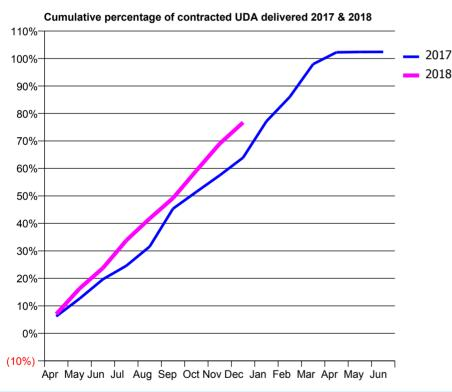
ACCESS*





2017

ACTIVITY



	Adjusted Scheduled Ac	tivity (UDA)
Month	2017	2018
April	231	263
May	473	610
June	736	889
July	919	1,264
August	1,180	1,562
September	1,696	1,839
October	1,925	2,213
November	2,150	2,580
December	2,390	2,868
January	2,884	
February	3,216	_
March	3,661	
April	3,822	
May	3,826	
June	3,827	

Q0/12.1.						
	Quantity	Base Number	Contract	AT	Region	England
% of FP17s for the same patient ID Re-attending within 3 months - Children	39	783	5.0%	9.2%	11.5%	12.0%
% of FP17s for the same patient ID Re-attending within 3 months - Adults	137	1,307	10.5%	13.4%	15.8%	15.9%
% of FP17s for the same patient ID Re-attending between 3 & 9 months - Children	400	783	51.1%	61.6%	60.5%	58.0%
% of FP17s for the same patient ID Re-attending between 3 & 9 months - Adults	469	1,307	35.9%	52.1%	51.8%	50.5%
% of FP17s for Band 1 Urgent Courses	86	1,376	6.3%	8.0%	9.5%	9.0%
% of FP17s Relating to Free Repair or Replacements	0	1,376	0.0%	0.8%	0.7%	0.8%
% of FP17s Relating to Continuations	19	1,376	1.4%	1.0%	1.0%	1.1%
% of Patients satisfied with the dentistry they have received	3	4	N/A	92.7%	92.1%	91.5%
% of Patients satisfied with the time they had to wait for an appointment	4	4	N/A	87.6%	88.3%	87.9%

^{*} This is based on patients treated on this contract for their most recent course of treatment.
Figures in italics indicate the base number of FP17s or Patient Questionnaire responses are less than 100. N/A is shown where the base number of responses is less than 10 during the period. % is calculated as Quantity/Base number*100



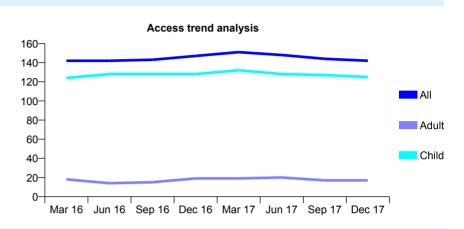
Q64 - Vital Signs At a Glance Contract Report for 650455/0001 - December 2017

Name or company name	MR JC KILLICK
Contract type name	GDS Contract
Purpose of contract	General
Contract start date	01/04/2006
Contract end date	

17/18 Contracted general activity (UDA)	300
Carry forward general activity (UDA)	-5
17/18 Contracted orthodontic activity (UOA)	0
Carry forward orthodontic activity (UOA)	0
Baseline contract value	£7,131.39

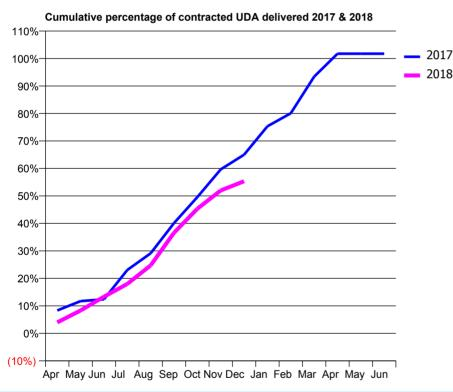
ACCESS*

Patients seen in 24 months	Total	Change since previous quarter
Quarter ending December 2016	147	
Quarter ending March 2017	151	1
Quarter ending June 2017	148	→
Quarter ending September 2017	144	→
Quarter ending December 2017	142	→
Variance since December 2016	(3.4%)	1



2017

ACTIVITY



	Adjusted Scheduled Activi	ty (UDA)
Month	2017	2018
April	25	12
May	35	25
June	37	40
July	69	54
August	87	74
September	120	110
October	149	136
November	179	156
December	195	166
January	226	
February	240	
March	280	
April	305	
May	305	
June	305	

	Quantity	Base Number	Contract	AT	Region	England
% of FP17s for the same patient ID Re-attending within 3 months - Children	1	145	0.7%	9.2%	11.5%	12.0%
% of FP17s for the same patient ID Re-attending within 3 months - Adults	0	8	0.0%	13.4%	15.8%	15.9%
% of FP17s for the same patient ID Re-attending between 3 & 9 months - Children	115	145	79.3%	61.6%	60.5%	58.0%
% of FP17s for the same patient ID Re-attending between 3 & 9 months - Adults	7	8	87.5%	52.1%	51.8%	50.5%
% of FP17s for Band 1 Urgent Courses	5	138	3.6%	8.0%	9.5%	9.0%
% of FP17s Relating to Free Repair or Replacements	0	138	0.0%	0.8%	0.7%	0.8%
% of FP17s Relating to Continuations	0	138	0.0%	1.0%	1.0%	1.1%
% of Patients satisfied with the dentistry they have received	0	0	N/A	92.7%	92.1%	91.5%
% of Patients satisfied with the time they had to wait for an appointment	0	0	N/A	87.6%	88.3%	87.9%

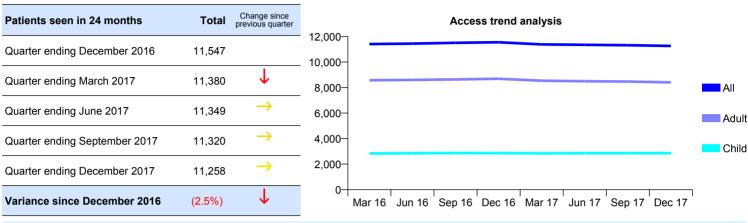


Q64 - Vital Signs At a Glance Contract Report for 651796/0001 - December 2017

Name or company name	MISS PA RISELEY-PRICHARD
Contract type name	Pilot Contract
Purpose of contract	General
Contract start date	01/04/2006
Contract end date	

17/18 Contracted general activity (UDA)	10,292
Carry forward general activity (UDA)	0
17/18 Contracted orthodontic activity (UOA)	0
Carry forward orthodontic activity (UOA)	0
Baseline contract value	£811,601.31

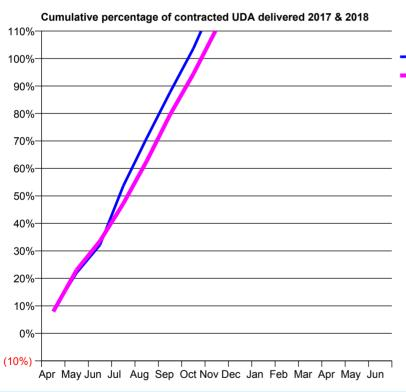
ACCESS*



2017

2018

ACTIVITY



	Adjusted Scheduled Ac	tivity (UDA)
Month	2017	2018
April	858	816
May	2,268	2,371
June	3,312	3,456
July	5,524	4,861
August	7,309	6,446
September	9,024	8,187
October	10,667	9,714
November	12,622	11,420
December	14,299	12,820
January	15,772	
February	17,253	
March	18,564	
April	19,097	
May	19,250	
June	19,368	

40.1=11.						
	Quantity	Base Number	Contract	AT	Region	England
% of FP17s for the same patient ID Re-attending within 3 months - Children	78	3,100	2.5%	9.2%	11.5%	12.0%
% of FP17s for the same patient ID Re-attending within 3 months - Adults	433	5,794	7.5%	13.4%	15.8%	15.9%
% of FP17s for the same patient ID Re-attending between 3 & 9 months - Children	2,162	3,100	69.7%	61.6%	60.5%	58.0%
% of FP17s for the same patient ID Re-attending between 3 & 9 months - Adults	1,840	5,794	31.8%	52.1%	51.8%	50.5%
% of FP17s for Band 1 Urgent Courses	557	7,875	7.1%	8.0%	9.5%	9.0%
% of FP17s Relating to Free Repair or Replacements	34	7,875	0.4%	0.8%	0.7%	0.8%
% of FP17s Relating to Continuations	30	7,875	0.4%	1.0%	1.0%	1.1%
% of Patients satisfied with the dentistry they have received	20	20	100.0%	92.7%	92.1%	91.5%
% of Patients satisfied with the time they had to wait for an appointment	14	20	70.0%	87.6%	88.3%	87.9%

^{*} This is based on patients treated on this contract for their most recent course of treatment.

Figures in italics indicate the base number of FP17s or Patient Questionnaire responses are less than 100. N/A is shown where the base number of responses is less than 10 during the period. % is calculated as Quantity/Base number*100

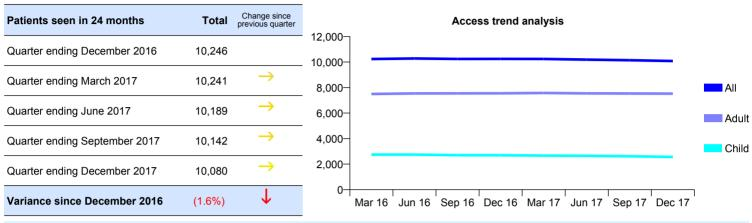


Q64 - Vital Signs At a Glance Contract Report for 652296/0001 - December 2017

Name or company name	MR MS INMAN
Contract type name	GDS Contract
Purpose of contract	General
Contract start date	01/04/2006
Contract end date	_

17/18 Contracted general activity (UDA)	25,241
Carry forward general activity (UDA)	362
17/18 Contracted orthodontic activity (UOA)	0
Carry forward orthodontic activity (UOA)	0
Baseline contract value	£648,492.81

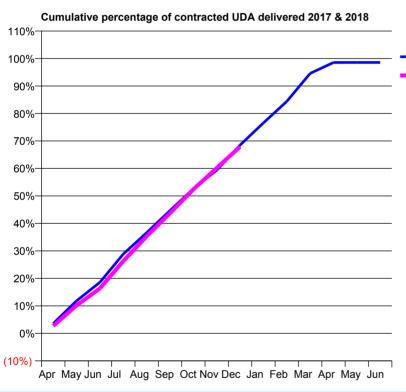
ACCESS*



2017

2018

ACTIVITY



	Adjusted Scheduled Activity (UDA)			
Month	2017	2018		
April	906	680		
May	2,992	2,567		
June	4,692	4,130		
July	7,285	6,635		
August	9,248	8,914		
September	11,280	11,033		
October	13,284	13,220		
November	14,985	15,185		
December	17,285	17,140		
January	19,330			
February	21,303			
March	23,872			
April	24,872			
May	24,876			
June	24,879			

QUALITY

40712111						
	Quantity	Base Number	Contract	AT	Region	England
% of FP17s for the same patient ID Re-attending within 3 months - Children	349	3,215	10.9%	9.2%	11.5%	12.0%
% of FP17s for the same patient ID Re-attending within 3 months - Adults	1,018	8,043	12.7%	13.4%	15.8%	15.9%
% of FP17s for the same patient ID Re-attending between 3 & 9 months - Children	2,122	3,215	66.0%	61.6%	60.5%	58.0%
% of FP17s for the same patient ID Re-attending between 3 & 9 months - Adults	4,557	8,043	56.7%	52.1%	51.8%	50.5%
% of FP17s for Band 1 Urgent Courses	773	10,071	7.7%	8.0%	9.5%	9.0%
% of FP17s Relating to Free Repair or Replacements	68	10,071	0.7%	0.8%	0.7%	0.8%
% of FP17s Relating to Continuations	70	10,071	0.7%	1.0%	1.0%	1.1%
% of Patients satisfied with the dentistry they have received	15	17	88.2%	92.7%	92.1%	91.5%
% of Patients satisfied with the time they had to wait for an appointment	15	17	88.2%	87.6%	88.3%	87.9%

* This is based on patients treated on this contract for their most recent course of treatment.
Figures in italics indicate the base number of FP17s or Patient Questionnaire responses are less than 100. N/A is shown where the base number of responses is less than 10 during the period. % is calculated as Quantity/Base number*100

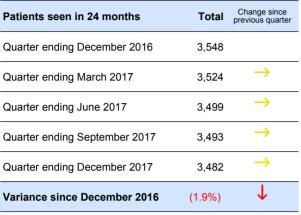


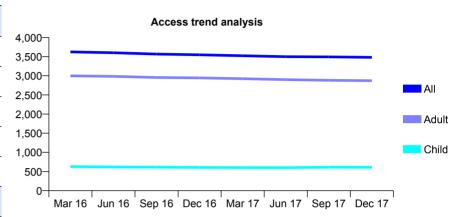
Q64 - Vital Signs At a Glance Contract Report for 672904/0002 - December 2017

Name or company name	MR DV BOWLES
Contract type name	GDS Contract
Purpose of contract	General
Contract start date	05/09/2012
Contract end date	

17/18 Contracted general activity (UDA)	8,803
Carry forward general activity (UDA)	0
17/18 Contracted orthodontic activity (UOA)	0
Carry forward orthodontic activity (UOA)	0
Baseline contract value	£192,528.49

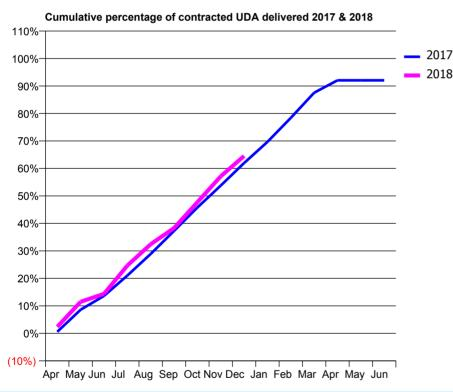
ACCESS*





2017

ACTIVITY



	Adjusted Scheduled Activity (UDA)			
Month	2017	2018		
April	51	210		
May	758	1,012		
June	1,199	1,266		
July	1,852	2,172		
August	2,542	2,855		
September	3,280	3,372		
October	4,031	4,200		
November	4,732	5,029		
December	5,455	5,681		
January	6,133			
February	6,901			
March	7,706			
April	8,104			
May	8,104			
June	8,104			

Q0/12.1.						
	Quantity	Base Number	Contract	AT	Region	England
% of FP17s for the same patient ID Re-attending within 3 months - Children	9	435	2.1%	9.2%	11.5%	12.0%
% of FP17s for the same patient ID Re-attending within 3 months - Adults	291	2,382	12.2%	13.4%	15.8%	15.9%
% of FP17s for the same patient ID Re-attending between 3 & 9 months - Children	45	435	10.3%	61.6%	60.5%	58.0%
% of FP17s for the same patient ID Re-attending between 3 & 9 months - Adults	683	2,382	28.7%	52.1%	51.8%	50.5%
% of FP17s for Band 1 Urgent Courses	69	2,663	2.6%	8.0%	9.5%	9.0%
% of FP17s Relating to Free Repair or Replacements	27	2,663	1.0%	0.8%	0.7%	0.8%
% of FP17s Relating to Continuations	78	2,663	2.9%	1.0%	1.0%	1.1%
% of Patients satisfied with the dentistry they have received	7	9	N/A	92.7%	92.1%	91.5%
% of Patients satisfied with the time they had to wait for an appointment	8	9	N/A	87.6%	88.3%	87.9%



Adult

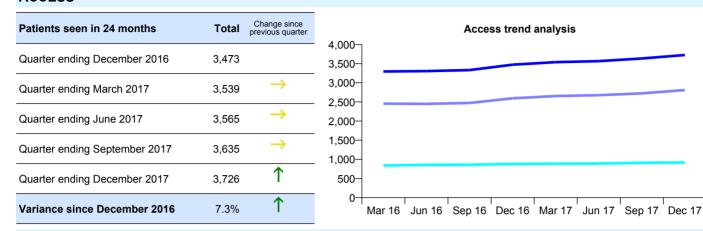
Child

Q64 - Vital Signs At a Glance Contract Report for 674133/0001 - December 2017

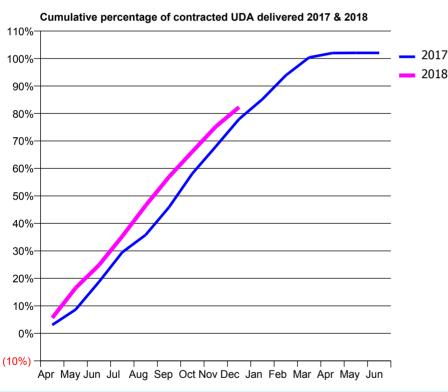
Name or company name	Avon House Dental Practice
Contract type name	GDS Contract
Purpose of contract	General
Contract start date	04/12/2008
Contract end date	

17/18 Contracted general activity (UDA)	7,153
Carry forward general activity (UDA)	-143
17/18 Contracted orthodontic activity (UOA)	0
Carry forward orthodontic activity (UOA)	0
Baseline contract value	£167,543.44

ACCESS*



ACTIVITY



	Adjusted Scheduled Act	tivity (UDA)
Month	2017	2018
April	220	403
May	618	1,181
June	1,340	1,777
July	2,112	2,527
August	2,563	3,327
September	3,284	4,074
October	4,160	4,731
November	4,860	5,379
December	5,576	5,887
January	6,094	
February	6,713	
March	7,179	
April	7,294	
May	7,297	
June	7,297	

QUALITY

Q0/12/1						
	Quantity	Base Number	Contract	AT	Region	England
% of FP17s for the same patient ID Re-attending within 3 months - Children	57	986	5.8%	9.2%	11.5%	12.0%
% of FP17s for the same patient ID Re-attending within 3 months - Adults	311	2,936	10.6%	13.4%	15.8%	15.9%
% of FP17s for the same patient ID Re-attending between 3 & 9 months - Children	613	986	62.2%	61.6%	60.5%	58.0%
% of FP17s for the same patient ID Re-attending between 3 & 9 months - Adults	1,649	2,936	56.2%	52.1%	51.8%	50.5%
% of FP17s for Band 1 Urgent Courses	282	3,772	7.5%	8.0%	9.5%	9.0%
% of FP17s Relating to Free Repair or Replacements	21	3,772	0.6%	0.8%	0.7%	0.8%
% of FP17s Relating to Continuations	19	3,772	0.5%	1.0%	1.0%	1.1%
% of Patients satisfied with the dentistry they have received	9	10	90.0%	92.7%	92.1%	91.5%
% of Patients satisfied with the time they had to wait for an appointment	8	10	80.0%	87.6%	88.3%	87.9%

2017

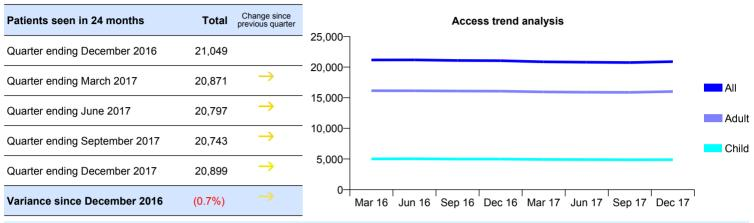


Q64 - Vital Signs At a Glance Contract Report for 674893/0001 - December 2017

Name or company name	MR B NEDJATI-GILANI
Contract type name	GDS Contract
Purpose of contract	General
Contract start date	01/04/2006
Contract end date	

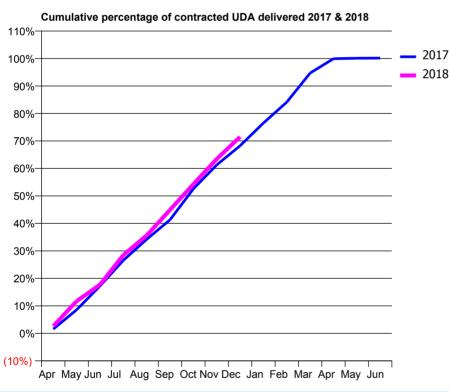
17/18 Contracted general activity (UDA)	58,705
Carry forward general activity (UDA)	-80
17/18 Contracted orthodontic activity (UOA)	0
Carry forward orthodontic activity (UOA)	0
Baseline contract value	£1,360,461.80

ACCESS*



2017

ACTIVITY



	Adjusted Scheduled Ad	ctivity (UDA)
Month	2017	2018
April	899	1,543
May	5,038	6,868
June	10,111	10,400
July	15,595	16,720
August	20,081	20,917
September	24,248	26,373
October	30,862	31,856
November	35,979	37,246
December	40,073	41,975
January	44,920	
February	49,379	_
March	55,596	
April	58,654	
May	58,752	
June	58,785	-

COALITI						
	Quantity	Base Number	Contract	AT	Region	England
% of FP17s for the same patient ID Re-attending within 3 months - Children	518	5,494	9.4%	9.2%	11.5%	12.0%
% of FP17s for the same patient ID Re-attending within 3 months - Adults	2,445	16,807	14.5%	13.4%	15.8%	15.9%
% of FP17s for the same patient ID Re-attending between 3 & 9 months - Children	3,200	5,494	58.2%	61.6%	60.5%	58.0%
% of FP17s for the same patient ID Re-attending between 3 & 9 months - Adults	9,295	16,807	55.3%	52.1%	51.8%	50.5%
% of FP17s for Band 1 Urgent Courses	2,003	21,013	9.5%	8.0%	9.5%	9.0%
% of FP17s Relating to Free Repair or Replacements	156	21,013	0.7%	0.8%	0.7%	0.8%
% of FP17s Relating to Continuations	326	21,013	1.6%	1.0%	1.0%	1.1%
% of Patients satisfied with the dentistry they have received	39	39	100.0%	92.7%	92.1%	91.5%
% of Patients satisfied with the time they had to wait for an appointment	37	39	94.9%	87.6%	88.3%	87.9%

^{*} This is based on patients treated on this contract for their most recent course of treatment.
Figures in italics indicate the base number of FP17s or Patient Questionnaire responses are less than 100. N/A is shown where the base number of responses is less than 10 during the period. % is calculated as Quantity/Base number*100



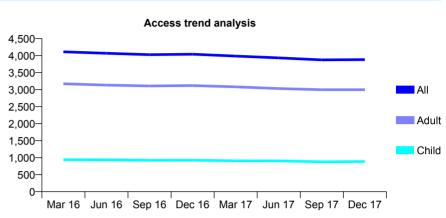
Q64 - Vital Signs At a Glance Contract Report for 676381/0001 - December 2017

Name or company name	Syed & Mekala
Contract type name	GDS Contract
Purpose of contract	General
Contract start date	01/04/2006
Contract end date	

17/18 Contracted general activity (UDA)	13,000
Carry forward general activity (UDA)	170
17/18 Contracted orthodontic activity (UOA)	0
Carry forward orthodontic activity (UOA)	0
Baseline contract value	£299,079.57

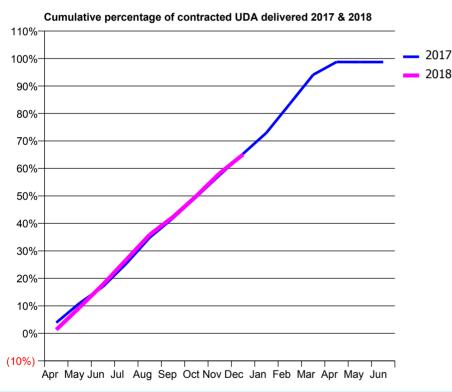
ACCESS*





2017

ACTIVITY



	Adjusted Scheduled Act	ivity (UDA)
Month	2017	2018
April	507	176
May	1,430	1,229
June	2,211	2,313
July	3,301	3,488
August	4,527	4,668
September	5,451	5,506
October	6,457	6,496
November	7,488	7,575
December	8,493	8,459
January	9,489	
February	10,854	_
March	12,229	
April	12,833	
May	12,830	
June	12,830	

Q0/12.1.						
	Quantity	Base Number	Contract	AT	Region	England
% of FP17s for the same patient ID Re-attending within 3 months - Children	86	1,080	8.0%	9.2%	11.5%	12.0%
% of FP17s for the same patient ID Re-attending within 3 months - Adults	515	3,382	15.2%	13.4%	15.8%	15.9%
% of FP17s for the same patient ID Re-attending between 3 & 9 months - Children	741	1,080	68.6%	61.6%	60.5%	58.0%
% of FP17s for the same patient ID Re-attending between 3 & 9 months - Adults	2,121	3,382	62.7%	52.1%	51.8%	50.5%
% of FP17s for Band 1 Urgent Courses	366	4,185	8.7%	8.0%	9.5%	9.0%
% of FP17s Relating to Free Repair or Replacements	25	4,185	0.6%	0.8%	0.7%	0.8%
% of FP17s Relating to Continuations	22	4,185	0.5%	1.0%	1.0%	1.1%
% of Patients satisfied with the dentistry they have received	13	14	92.9%	92.7%	92.1%	91.5%
% of Patients satisfied with the time they had to wait for an appointment	11	14	78.6%	87.6%	88.3%	87.9%

^{*} This is based on patients treated on this contract for their most recent course of treatment.
Figures in italics indicate the base number of FP17s or Patient Questionnaire responses are less than 100. N/A is shown where the base number of responses is less than 10 during the period. % is calculated as Quantity/Base number*100

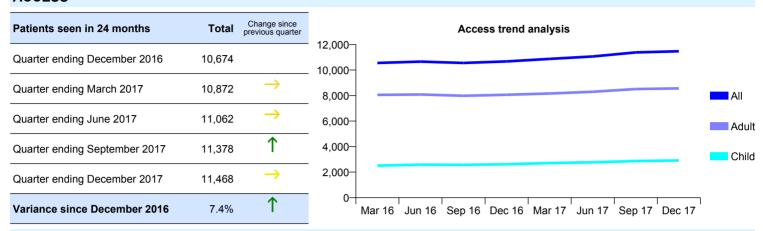


Q64 - Vital Signs At a Glance Contract Report for 678570/0001 - December 2017

Name or company name	MISS EL FOX
Contract type name	GDS Contract
Purpose of contract	General
Contract start date	01/06/2008
Contract end date	_

17/18 Contracted general activity (UDA)	29,547
Carry forward general activity (UDA)	-518
17/18 Contracted orthodontic activity (UOA)	0
Carry forward orthodontic activity (UOA)	0
Baseline contract value	£737,927.15

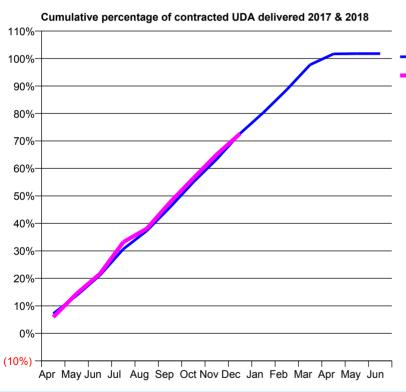
ACCESS*



2017

2018

ACTIVITY



Adjusted Scheduled Activity (UDA)				
2017	2018			
2,123	1,746			
4,059	4,271			
6,242	6,403			
9,067	9,814			
11,011	11,257			
13,557	14,085			
16,259	16,680			
18,728	19,231			
21,486	21,462			
23,738				
26,196				
28,876				
30,042				
30,065				
30,065				
	2017 2,123 4,059 6,242 9,067 11,011 13,557 16,259 18,728 21,486 23,738 26,196 28,876 30,042 30,065			

40.1=11.						
	Quantity	Base Number	Contract	AT	Region	England
% of FP17s for the same patient ID Re-attending within 3 months - Children	226	3,489	6.5%	9.2%	11.5%	12.0%
% of FP17s for the same patient ID Re-attending within 3 months - Adults	1,064	8,615	12.4%	13.4%	15.8%	15.9%
% of FP17s for the same patient ID Re-attending between 3 & 9 months - Children	2,287	3,489	65.5%	61.6%	60.5%	58.0%
% of FP17s for the same patient ID Re-attending between 3 & 9 months - Adults	4,287	8,615	49.8%	52.1%	51.8%	50.5%
% of FP17s for Band 1 Urgent Courses	1,053	11,421	9.2%	8.0%	9.5%	9.0%
% of FP17s Relating to Free Repair or Replacements	65	11,421	0.6%	0.8%	0.7%	0.8%
% of FP17s Relating to Continuations	41	11,421	0.4%	1.0%	1.0%	1.1%
% of Patients satisfied with the dentistry they have received	29	30	96.7%	92.7%	92.1%	91.5%
% of Patients satisfied with the time they had to wait for an appointment	23	30	76.7%	87.6%	88.3%	87.9%

^{*} This is based on patients treated on this contract for their most recent course of treatment.



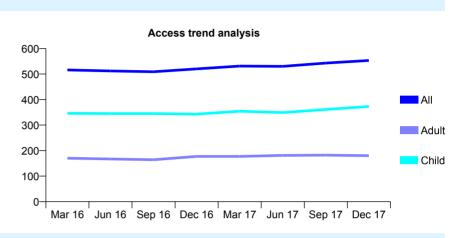
Q64 - Vital Signs At a Glance Contract Report for 682586/0003 - December 2017

Name or company name	MR EJ LOCKE
Contract type name	GDS Contract
Purpose of contract	General
Contract start date	01/02/2014
Contract end date	_

17/18 Contracted general activity (UDA)	1,350
Carry forward general activity (UDA)	-8
17/18 Contracted orthodontic activity (UOA)	0
Carry forward orthodontic activity (UOA)	0
Baseline contract value	£41,482.56

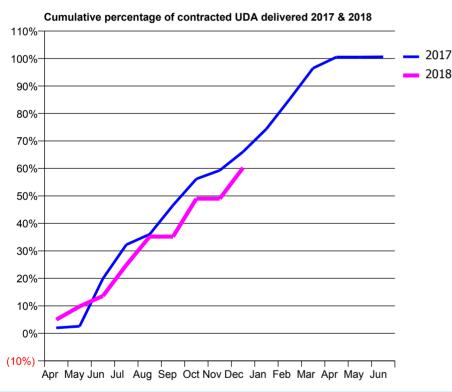
ACCESS*

Patients seen in 24 months		Change since previous quarter
Quarter ending December 2016	520	
Quarter ending March 2017	531	1
Quarter ending June 2017	530	\rightarrow
Quarter ending September 2017	543	1
Quarter ending December 2017	553	\rightarrow
Variance since December 2016	6.3%	1



2017

ACTIVITY



Adjusted Scheduled Activity (UDA)			
Month	2017	2018	
April	27	67	
May	35	132	
June	270	184	
July	436	336	
August	487	475	
September	629	475	
October	759	662	
November	801	662	
December	892	814	
January	1,004		
February	1,151		
March	1,303		
April	1,357		
May	1,357		
June	1,358		

4071211						
	Quantity	Base Number	Contract	AT	Region	England
% of FP17s for the same patient ID Re-attending within 3 months - Children	16	362	4.4%	9.2%	11.5%	12.0%
% of FP17s for the same patient ID Re-attending within 3 months - Adults	33	154	21.4%	13.4%	15.8%	15.9%
% of FP17s for the same patient ID Re-attending between 3 & 9 months - Children	231	362	63.8%	61.6%	60.5%	58.0%
% of FP17s for the same patient ID Re-attending between 3 & 9 months - Adults	64	154	41.6%	52.1%	51.8%	50.5%
% of FP17s for Band 1 Urgent Courses	48	491	9.8%	8.0%	9.5%	9.0%
% of FP17s Relating to Free Repair or Replacements	0	491	0.0%	0.8%	0.7%	0.8%
% of FP17s Relating to Continuations	0	491	0.0%	1.0%	1.0%	1.1%
% of Patients satisfied with the dentistry they have received	3	3	N/A	92.7%	92.1%	91.5%
% of Patients satisfied with the time they had to wait for an appointment	3	3	N/A	87.6%	88.3%	87.9%

^{*} This is based on patients treated on this contract for their most recent course of treatment.
Figures in italics indicate the base number of FP17s or Patient Questionnaire responses are less than 100. N/A is shown where the base number of responses is less than 10 during the period. % is calculated as Quantity/Base number*100



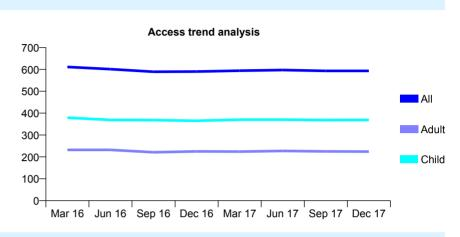
Q64 - Vital Signs At a Glance Contract Report for 685046/0001 - December 2017

Name or company name	MR DJ MORLEY
Contract type name	GDS Contract
Purpose of contract	General
Contract start date	01/04/2006
Contract end date	_

17/18 Contracted general activity (UDA)	1,750
Carry forward general activity (UDA)	0
17/18 Contracted orthodontic activity (UOA)	0
Carry forward orthodontic activity (UOA)	0
Baseline contract value	£39,393.73

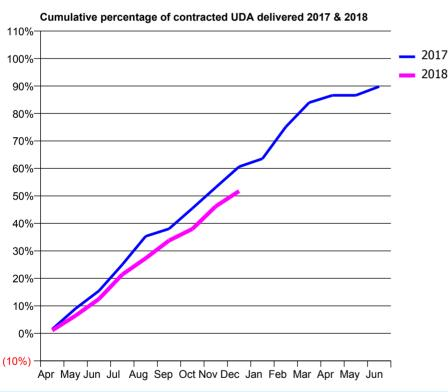
ACCESS*

Patients seen in 24 months	Total	Change since previous quarter
Quarter ending December 2016	590	
Quarter ending March 2017	594	\rightarrow
Quarter ending June 2017	597	\rightarrow
Quarter ending September 2017	593	\rightarrow
Quarter ending December 2017	593	\rightarrow
Variance since December 2016	0.5%	\rightarrow



2017

ACTIVITY



Adjusted Scheduled Activity (UDA)				
Month	2017	2018		
April	27	19		
May	158	113		
June	271	219		
July	438	375		
August	618	478		
September	666	591		
October	796	665		
November	929	809		
December	1,061	906		
January	1,112			
February	1,314			
March	1,469			
April	1,515			
May	1,515			
June	1,572			

40712111						
	Quantity	Base Number	Contract	AT	Region	England
% of FP17s for the same patient ID Re-attending within 3 months - Children	15	437	3.4%	9.2%	11.5%	12.0%
% of FP17s for the same patient ID Re-attending within 3 months - Adults	18	165	10.9%	13.4%	15.8%	15.9%
% of FP17s for the same patient ID Re-attending between 3 & 9 months - Children	296	437	67.7%	61.6%	60.5%	58.0%
% of FP17s for the same patient ID Re-attending between 3 & 9 months - Adults	94	165	57.0%	52.1%	51.8%	50.5%
% of FP17s for Band 1 Urgent Courses	23	566	4.1%	8.0%	9.5%	9.0%
% of FP17s Relating to Free Repair or Replacements	1	566	0.2%	0.8%	0.7%	0.8%
% of FP17s Relating to Continuations	0	566	0.0%	1.0%	1.0%	1.1%
% of Patients satisfied with the dentistry they have received	1	1	N/A	92.7%	92.1%	91.5%
% of Patients satisfied with the time they had to wait for an appointment	1	1	N/A	87.6%	88.3%	87.9%

^{*} This is based on patients treated on this contract for their most recent course of treatment.
Figures in italics indicate the base number of FP17s or Patient Questionnaire responses are less than 100. N/A is shown where the base number of responses is less than 10 during the period. % is calculated as Quantity/Base number*100



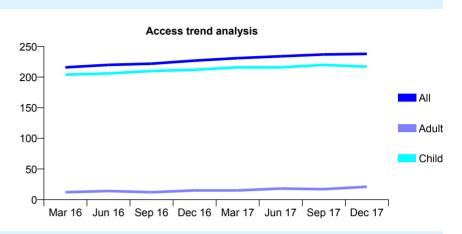
Q64 - Vital Signs At a Glance Contract Report for 685240/0001 - December 2017

Name or company name	MR OC GUY
Contract type name	GDS Contract
Purpose of contract	General
Contract start date	01/04/2006
Contract end date	_

17/18 Contracted general activity (UDA)	440
Carry forward general activity (UDA)	11
17/18 Contracted orthodontic activity (UOA)	0
Carry forward orthodontic activity (UOA)	0
Baseline contract value	£10,439.35

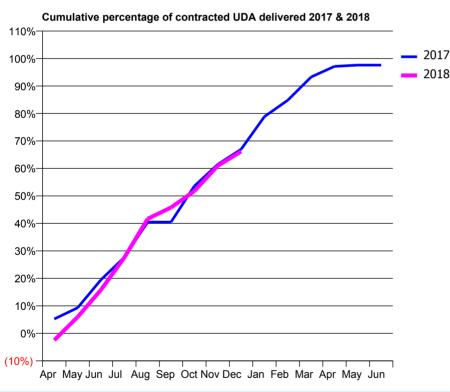
ACCESS*

Patients seen in 24 months	Total	Change since previous quarter
Quarter ending December 2016	227	
Quarter ending March 2017	231	\rightarrow
Quarter ending June 2017	234	\rightarrow
Quarter ending September 2017	237	\rightarrow
Quarter ending December 2017	238	\rightarrow
Variance since December 2016	4.8%	1



2017

ACTIVITY



Adjusted Scheduled Activity (UDA)				
Month	2017	2018		
April	23	-11		
May	41	26		
June	86	70		
July	122	121		
August	178	183		
September	178	201		
October	236	228		
November	270	268		
December	295	291		
January	347			
February	373			
March	410			
April	427			
May	429			
June	429			

COALITI						
	Quantity	Base Number	Contract	AT	Region	England
% of FP17s for the same patient ID Re-attending within 3 months - Children	7	248	2.8%	9.2%	11.5%	12.0%
% of FP17s for the same patient ID Re-attending within 3 months - Adults	0	7	0.0%	13.4%	15.8%	15.9%
% of FP17s for the same patient ID Re-attending between 3 & 9 months - Children	176	248	71.0%	61.6%	60.5%	58.0%
% of FP17s for the same patient ID Re-attending between 3 & 9 months - Adults	6	7	85.7%	52.1%	51.8%	50.5%
% of FP17s for Band 1 Urgent Courses	11	239	4.6%	8.0%	9.5%	9.0%
% of FP17s Relating to Free Repair or Replacements	0	239	0.0%	0.8%	0.7%	0.8%
% of FP17s Relating to Continuations	1	239	0.4%	1.0%	1.0%	1.1%
% of Patients satisfied with the dentistry they have received	0	0	N/A	92.7%	92.1%	91.5%
% of Patients satisfied with the time they had to wait for an appointment	0	0	N/A	87.6%	88.3%	87.9%



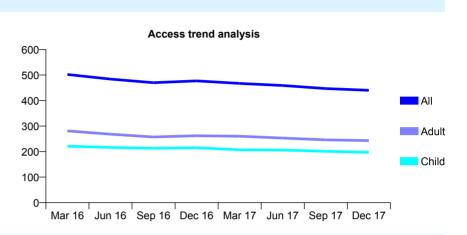
Q64 - Vital Signs At a Glance Contract Report for 725676/0003 - December 2017

Name or company name	MRS MN PICKARD
Contract type name	GDS Contract
Purpose of contract	General
Contract start date	02/04/2010
Contract end date	_

17/18 Contracted general activity (UDA)	1,700
Carry forward general activity (UDA)	0
17/18 Contracted orthodontic activity (UOA)	0
Carry forward orthodontic activity (UOA)	0
Baseline contract value	£35,553.44

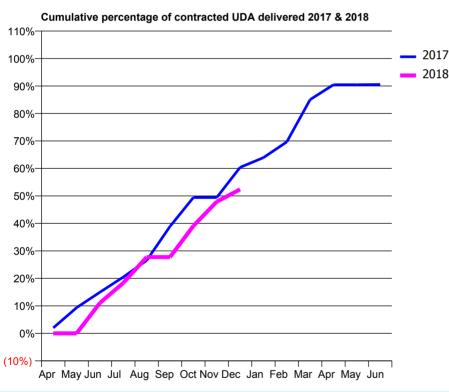
ACCESS*

Patients seen in 24 months	Total	Change since previous quarter
Quarter ending December 2016	477	
Quarter ending March 2017	467	1
Quarter ending June 2017	459	1
Quarter ending September 2017	447	1
Quarter ending December 2017	440	\
Variance since December 2016	(7.8%)	\



2017

ACTIVITY



Adjusted Scheduled Activity (UDA)				
Month	2017	2018		
April	34	0		
May	159	0		
June	255	188		
July	348	312		
August	451	472		
September	661	472		
October	840	664		
November	840	814		
December	1,027	890		
January	1,087			
February	1,184	_		
March	1,446			
April	1,538			
May	1,538			
June	1,539			

	Quantity	Base Number	Contract	AT	Region	England
% of FP17s for the same patient ID Re-attending within 3 months - Children	27	270	10.0%	9.2%	11.5%	12.0%
% of FP17s for the same patient ID Re-attending within 3 months - Adults	60	244	24.6%	13.4%	15.8%	15.9%
% of FP17s for the same patient ID Re-attending between 3 & 9 months - Children	171	270	63.3%	61.6%	60.5%	58.0%
% of FP17s for the same patient ID Re-attending between 3 & 9 months - Adults	138	244	56.6%	52.1%	51.8%	50.5%
% of FP17s for Band 1 Urgent Courses	32	469	6.8%	8.0%	9.5%	9.0%
% of FP17s Relating to Free Repair or Replacements	0	469	0.0%	0.8%	0.7%	0.8%
% of FP17s Relating to Continuations	0	469	0.0%	1.0%	1.0%	1.1%
% of Patients satisfied with the dentistry they have received	0	0	N/A	92.7%	92.1%	91.5%
% of Patients satisfied with the time they had to wait for an appointment	0	0	N/A	87.6%	88.3%	87.9%

^{*} This is based on patients treated on this contract for their most recent course of treatment.
Figures in italics indicate the base number of FP17s or Patient Questionnaire responses are less than 100. N/A is shown where the base number of responses is less than 10 during the period. % is calculated as Quantity/Base number*100



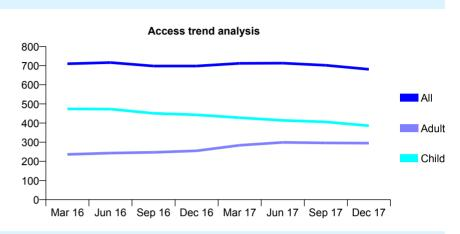
Q64 - Vital Signs At a Glance Contract Report for 731633/0001 - December 2017

Name or company name	MR PJ COOKE
Contract type name	GDS Contract
Purpose of contract	General and Orthodontic
Contract start date	01/04/2006
Contract end date	

17/18 Contracted general activity (UDA)	1,285
Carry forward general activity (UDA)	29
17/18 Contracted orthodontic activity (UOA)	1,305
Carry forward orthodontic activity (UOA)	-105
Baseline contract value	£111,945.16

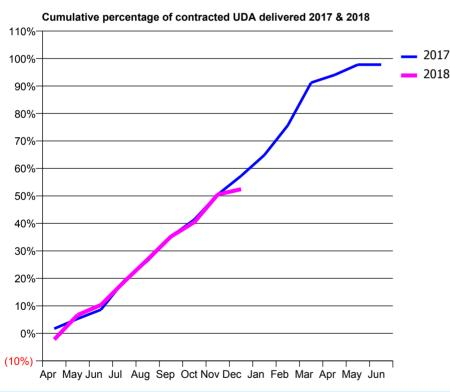
ACCESS*

Patients seen in 24 months	Total	Change since previous quarter
Quarter ending December 2016	698	
Quarter ending March 2017	712	1
Quarter ending June 2017	713	\rightarrow
Quarter ending September 2017	702	→
Quarter ending December 2017	681	→
Variance since December 2016	(2.4%)	1



2017

ACTIVITY



	Adjusted Scheduled A	Activity (UDA)
Month	2017	2018
April	22	-29
May	68	86
June	111	133
July	247	242
August	340	346
September	453	453
October	532	520
November	649	649
December	736	674
January	834	
February	972	
March	1,172	
April	1,208	
May	1,256	
June	1,256	

40712111						
	Quantity	Base Number	Contract	AT	Region	England
% of FP17s for the same patient ID Re-attending within 3 months - Children	43	465	9.2%	9.2%	11.5%	12.0%
% of FP17s for the same patient ID Re-attending within 3 months - Adults	7	149	4.7%	13.4%	15.8%	15.9%
% of FP17s for the same patient ID Re-attending between 3 & 9 months - Children	245	465	52.7%	61.6%	60.5%	58.0%
% of FP17s for the same patient ID Re-attending between 3 & 9 months - Adults	54	149	36.2%	52.1%	51.8%	50.5%
% of FP17s for Band 1 Urgent Courses	0	473	0.0%	8.0%	9.5%	9.0%
% of FP17s Relating to Free Repair or Replacements	0	473	0.0%	0.8%	0.7%	0.8%
% of FP17s Relating to Continuations	8	473	1.7%	1.0%	1.0%	1.1%
% of Patients satisfied with the dentistry they have received	0	0	N/A	92.7%	92.1%	91.5%
% of Patients satisfied with the time they had to wait for an appointment	0	0	N/A	87.6%	88.3%	87.9%

^{*} This is based on patients treated on this contract for their most recent course of treatment.
Figures in italics indicate the base number of FP17s or Patient Questionnaire responses are less than 100. N/A is shown where the base number of responses is less than 10 during the period. % is calculated as Quantity/Base number*100



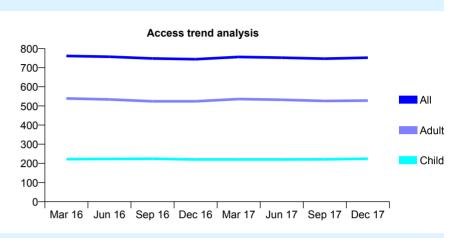
Q64 - Vital Signs At a Glance Contract Report for 736716/0001 - December 2017

Name or company name	MRS J ROBSON
Contract type name	GDS Contract
Purpose of contract	General
Contract start date	01/04/2006
Contract end date	_

17/18 Contracted general activity (UDA)	1,800
Carry forward general activity (UDA)	-16
17/18 Contracted orthodontic activity (UOA)	0
Carry forward orthodontic activity (UOA)	0
Baseline contract value	£48,797.52

ACCESS*

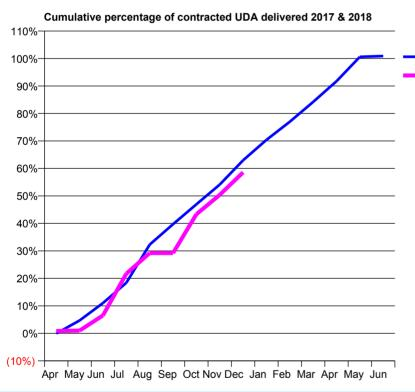
Patients seen in 24 months	Total	Change since previous quarter
Quarter ending December 2016	744	
Quarter ending March 2017	756	\rightarrow
Quarter ending June 2017	752	\rightarrow
Quarter ending September 2017	747	\rightarrow
Quarter ending December 2017	752	\rightarrow
Variance since December 2016	1.1%	\rightarrow



2017

2018

ACTIVITY



	Adjusted Scheduled Activ	ity (UDA)
Month	2017	2018
April	-1	16
May	85	18
June	199	118
July	331	391
August	581	526
September	715	526
October	845	780
November	974	907
December	1,133	1,054
January	1,267	
February	1,386	
March	1,516	
April	1,651	
May	1,811	
June	1,816	

COALITI						
	Quantity	Base Number	Contract	AT	Region	England
% of FP17s for the same patient ID Re-attending within 3 months - Children	12	292	4.1%	9.2%	11.5%	12.0%
% of FP17s for the same patient ID Re-attending within 3 months - Adults	46	605	7.6%	13.4%	15.8%	15.9%
% of FP17s for the same patient ID Re-attending between 3 & 9 months - Children	206	292	70.5%	61.6%	60.5%	58.0%
% of FP17s for the same patient ID Re-attending between 3 & 9 months - Adults	436	605	72.1%	52.1%	51.8%	50.5%
% of FP17s for Band 1 Urgent Courses	26	712	3.7%	8.0%	9.5%	9.0%
% of FP17s Relating to Free Repair or Replacements	0	712	0.0%	0.8%	0.7%	0.8%
% of FP17s Relating to Continuations	1	712	0.1%	1.0%	1.0%	1.1%
% of Patients satisfied with the dentistry they have received	3	3	N/A	92.7%	92.1%	91.5%
% of Patients satisfied with the time they had to wait for an appointment	3	3	N/A	87.6%	88.3%	87.9%

^{*} This is based on patients treated on this contract for their most recent course of treatment.
Figures in italics indicate the base number of FP17s or Patient Questionnaire responses are less than 100. N/A is shown where the base number of responses is less than 10 during the period. % is calculated as Quantity/Base number*100



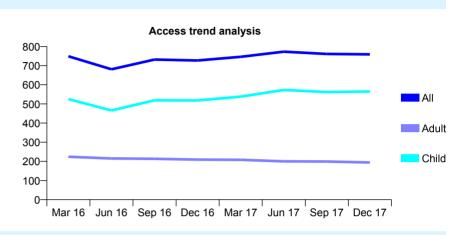
Q64 - Vital Signs At a Glance Contract Report for 737704/0002 - December 2017

Name or company name	MR AC MILLER
Contract type name	GDS Contract
Purpose of contract	General
Contract start date	01/04/2006
Contract end date	

17/18 Contracted general activity (UDA)	1,435
Carry forward general activity (UDA)	0
17/18 Contracted orthodontic activity (UOA)	0
Carry forward orthodontic activity (UOA)	0
Baseline contract value	£31,700.34

ACCESS*

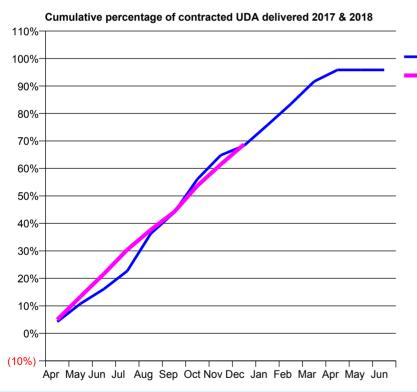
Patients seen in 24 months	Total	Change since previous quarter
Quarter ending December 2016	727	
Quarter ending March 2017	746	1
Quarter ending June 2017	773	1
Quarter ending September 2017	761	1
Quarter ending December 2017	759	\rightarrow
Variance since December 2016	4.4%	1



2017

2018

ACTIVITY



	Adjusted Scheduled Activ	ity (UDA)
Month	2017	2018
April	61	72
May	156	193
June	232	311
July	326	437
August	520	540
September	630	633
October	805	770
November	930	882
December	980	987
January	1,087	
February	1,197	
March	1,315	
April	1,375	
May	1,375	
June	1,375	

40712111						
	Quantity	Base Number	Contract	AT	Region	England
% of FP17s for the same patient ID Re-attending within 3 months - Children	54	669	8.1%	9.2%	11.5%	12.0%
% of FP17s for the same patient ID Re-attending within 3 months - Adults	17	141	12.1%	13.4%	15.8%	15.9%
% of FP17s for the same patient ID Re-attending between 3 & 9 months - Children	363	669	54.3%	61.6%	60.5%	58.0%
% of FP17s for the same patient ID Re-attending between 3 & 9 months - Adults	73	141	51.8%	52.1%	51.8%	50.5%
% of FP17s for Band 1 Urgent Courses	49	764	6.4%	8.0%	9.5%	9.0%
% of FP17s Relating to Free Repair or Replacements	0	764	0.0%	0.8%	0.7%	0.8%
% of FP17s Relating to Continuations	13	764	1.7%	1.0%	1.0%	1.1%
% of Patients satisfied with the dentistry they have received	0	0	N/A	92.7%	92.1%	91.5%
% of Patients satisfied with the time they had to wait for an appointment	0	0	N/A	87.6%	88.3%	87.9%



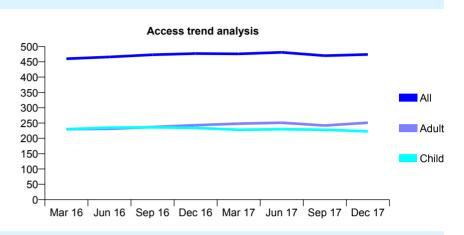
Q64 - Vital Signs At a Glance Contract Report for 740594/0001 - December 2017

Name or company name	MISS JM HAYES
Contract type name	GDS Contract
Purpose of contract	General
Contract start date	01/04/2006
Contract end date	

17/18 Contracted general activity (UDA)	998
Carry forward general activity (UDA)	-20
17/18 Contracted orthodontic activity (UOA)	0
Carry forward orthodontic activity (UOA)	0
Baseline contract value	£21,004.23

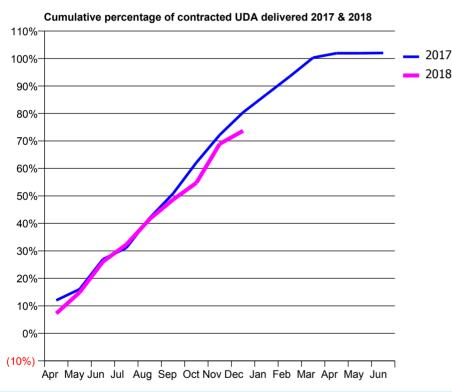
ACCESS*

Patients seen in 24 months	Total	Change since previous quarter
Quarter ending December 2016	477	
Quarter ending March 2017	476	\rightarrow
Quarter ending June 2017	481	\rightarrow
Quarter ending September 2017	470	1
Quarter ending December 2017	474	\rightarrow
Variance since December 2016	(0.6%)	\rightarrow



2017

ACTIVITY



	Adjusted Scheduled Activ	vity (UDA)
Month	2017	2018
April	120	72
May	160	149
June	269	260
July	310	322
August	419	415
September	507	485
October	620	547
November	721	688
December	802	735
January	868	
February	933	_
March	1,001	
April	1,017	
May	1,017	
June	1,018	

4071211						
	Quantity	Base Number	Contract	AT	Region	England
% of FP17s for the same patient ID Re-attending within 3 months - Children	4	222	1.8%	9.2%	11.5%	12.0%
% of FP17s for the same patient ID Re-attending within 3 months - Adults	26	268	9.7%	13.4%	15.8%	15.9%
% of FP17s for the same patient ID Re-attending between 3 & 9 months - Children	112	222	50.5%	61.6%	60.5%	58.0%
% of FP17s for the same patient ID Re-attending between 3 & 9 months - Adults	156	268	58.2%	52.1%	51.8%	50.5%
% of FP17s for Band 1 Urgent Courses	17	479	3.5%	8.0%	9.5%	9.0%
% of FP17s Relating to Free Repair or Replacements	0	479	0.0%	0.8%	0.7%	0.8%
% of FP17s Relating to Continuations	0	479	0.0%	1.0%	1.0%	1.1%
% of Patients satisfied with the dentistry they have received	2	2	N/A	92.7%	92.1%	91.5%
% of Patients satisfied with the time they had to wait for an appointment	2	2	N/A	87.6%	88.3%	87.9%



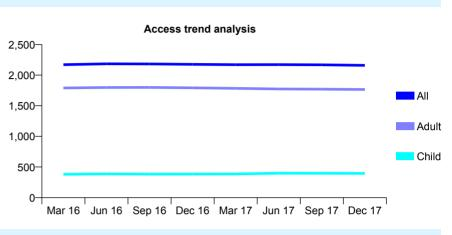
Q64 - Vital Signs At a Glance Contract Report for 746363/0001 - December 2017

Name or company name	MR DM REID
Contract type name	GDS Contract
Purpose of contract	General
Contract start date	01/04/2006
Contract end date	

17/18 Contracted general activity (UDA)	6,136
Carry forward general activity (UDA)	145
17/18 Contracted orthodontic activity (UOA)	0
Carry forward orthodontic activity (UOA)	0
Baseline contract value	£206.175.18

ACCESS*

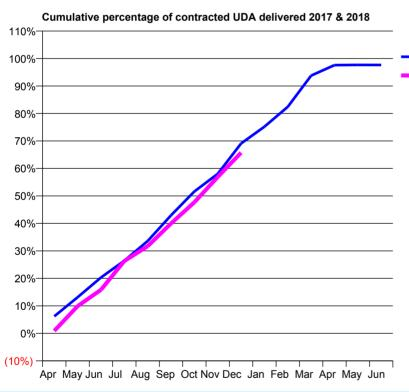




2017

2018

ACTIVITY



Adjusted Scheduled Acti	vity (UDA)
2017	2018
380	56
806	609
1,247	972
1,622	1,615
2,062	1,945
2,635	2,454
3,167	2,926
3,561	3,491
4,238	4,032
4,613	
5,058	
5,754	
5,987	
5,992	
5,991	
	2017 380 806 1,247 1,622 2,062 2,635 3,167 3,561 4,238 4,613 5,058 5,754 5,987 5,992

Q0/12/1						
	Quantity	Base Number	Contract	AT	Region	England
% of FP17s for the same patient ID Re-attending within 3 months - Children	47	495	9.5%	9.2%	11.5%	12.0%
% of FP17s for the same patient ID Re-attending within 3 months - Adults	286	2,009	14.2%	13.4%	15.8%	15.9%
% of FP17s for the same patient ID Re-attending between 3 & 9 months - Children	303	495	61.2%	61.6%	60.5%	58.0%
% of FP17s for the same patient ID Re-attending between 3 & 9 months - Adults	996	2,009	49.6%	52.1%	51.8%	50.5%
% of FP17s for Band 1 Urgent Courses	232	2,395	9.7%	8.0%	9.5%	9.0%
% of FP17s Relating to Free Repair or Replacements	18	2,395	0.8%	0.8%	0.7%	0.8%
% of FP17s Relating to Continuations	26	2,395	1.1%	1.0%	1.0%	1.1%
% of Patients satisfied with the dentistry they have received	10	11	90.9%	92.7%	92.1%	91.5%
% of Patients satisfied with the time they had to wait for an appointment	11	11	100.0%	87.6%	88.3%	87.9%

^{*} This is based on patients treated on this contract for their most recent course of treatment.
Figures in italics indicate the base number of FP17s or Patient Questionnaire responses are less than 100. N/A is shown where the base number of responses is less than 10 during the period. % is calculated as Quantity/Base number*100



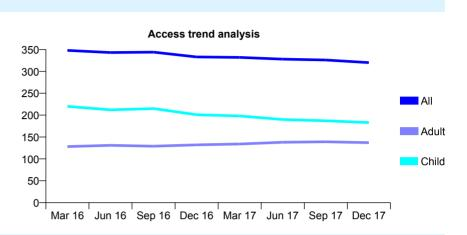
Q64 - Vital Signs At a Glance Contract Report for 750050/0001 - December 2017

Name or company name	MR SJ GOODE
Contract type name	GDS Contract
Purpose of contract	General
Contract start date	01/04/2006
Contract end date	

17/18 Contracted general activity (UDA)	1,125
Carry forward general activity (UDA)	44
17/18 Contracted orthodontic activity (UOA)	0
Carry forward orthodontic activity (UOA)	0
Baseline contract value	£30.409.95

ACCESS*

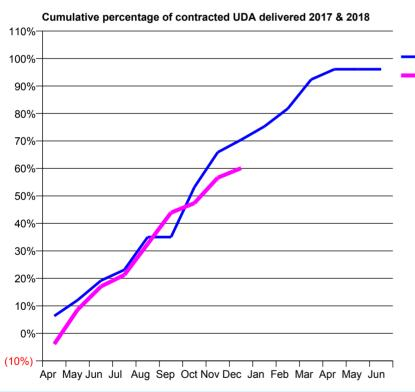
Patients seen in 24 months	Total	Change since previous quarter
Quarter ending December 2016	333	
Quarter ending March 2017	332	\rightarrow
Quarter ending June 2017	328	1
Quarter ending September 2017	326	\rightarrow
Quarter ending December 2017	320	1
Variance since December 2016	(3.9%)	\



2017

2018

ACTIVITY



	Adjusted Scheduled A	Activity (UDA)
Month	2017	2018
April	71	-44
May	136	97
June	216	192
July	260	239
August	394	366
September	394	494
October	598	533
November	741	637
December	792	676
January	847	
February	920	
March	1,039	
April	1,081	
May	1,081	
June	1,081	

4071211						
	Quantity	Base Number	Contract	AT	Region	England
% of FP17s for the same patient ID Re-attending within 3 months - Children	10	208	4.8%	9.2%	11.5%	12.0%
% of FP17s for the same patient ID Re-attending within 3 months - Adults	6	93	6.5%	13.4%	15.8%	15.9%
% of FP17s for the same patient ID Re-attending between 3 & 9 months - Children	133	208	63.9%	61.6%	60.5%	58.0%
% of FP17s for the same patient ID Re-attending between 3 & 9 months - Adults	56	93	60.2%	52.1%	51.8%	50.5%
% of FP17s for Band 1 Urgent Courses	0	281	0.0%	8.0%	9.5%	9.0%
% of FP17s Relating to Free Repair or Replacements	0	281	0.0%	0.8%	0.7%	0.8%
% of FP17s Relating to Continuations	7	281	2.5%	1.0%	1.0%	1.1%
% of Patients satisfied with the dentistry they have received	2	2	N/A	92.7%	92.1%	91.5%
% of Patients satisfied with the time they had to wait for an appointment	2	2	N/A	87.6%	88.3%	87.9%

^{*} This is based on patients treated on this contract for their most recent course of treatment.
Figures in italics indicate the base number of FP17s or Patient Questionnaire responses are less than 100. N/A is shown where the base number of responses is less than 10 during the period. % is calculated as Quantity/Base number*100



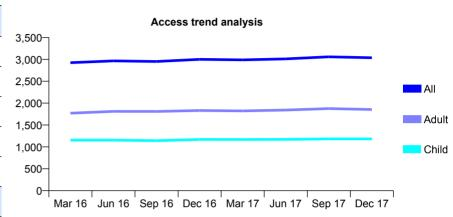
Q64 - Vital Signs At a Glance Contract Report for 755567/0001 - December 2017

Name or company name	MRS S SUTHAGAR
Contract type name	GDS Contract
Purpose of contract	General
Contract start date	20/10/2011
Contract end date	

17/18 Contracted general activity (UDA)	8,000
Carry forward general activity (UDA)	80
17/18 Contracted orthodontic activity (UOA)	0
Carry forward orthodontic activity (UOA)	0
Baseline contract value	£215,599.16

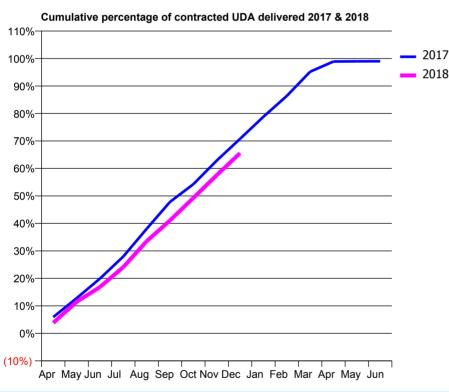
ACCESS*





2017

ACTIVITY



Adjusted Scheduled Activity (UDA)			
Month	2017	2018	
April	475	307	
May	1,025	918	
June	1,595	1,348	
July	2,238	1,928	
August	3,043	2,682	
September	3,827	3,286	
October	4,341	3,941	
November	5,029	4,603	
December	5,662	5,245	
January	6,304		
February	6,910		
March	7,614		
April	7,912		
May	7,917		
June	7,920		

40712111						
	Quantity	Base Number	Contract	AT	Region	England
% of FP17s for the same patient ID Re-attending within 3 months - Children	98	1,370	7.2%	9.2%	11.5%	12.0%
% of FP17s for the same patient ID Re-attending within 3 months - Adults	242	1,877	12.9%	13.4%	15.8%	15.9%
% of FP17s for the same patient ID Re-attending between 3 & 9 months - Children	901	1,370	65.8%	61.6%	60.5%	58.0%
% of FP17s for the same patient ID Re-attending between 3 & 9 months - Adults	1,059	1,877	56.4%	52.1%	51.8%	50.5%
% of FP17s for Band 1 Urgent Courses	117	2,767	4.2%	8.0%	9.5%	9.0%
% of FP17s Relating to Free Repair or Replacements	13	2,767	0.5%	0.8%	0.7%	0.8%
% of FP17s Relating to Continuations	4	2,767	0.1%	1.0%	1.0%	1.1%
% of Patients satisfied with the dentistry they have received	6	7	N/A	92.7%	92.1%	91.5%
% of Patients satisfied with the time they had to wait for an appointment	7	7	N/A	87.6%	88.3%	87.9%

^{*} This is based on patients treated on this contract for their most recent course of treatment.
Figures in italics indicate the base number of FP17s or Patient Questionnaire responses are less than 100. N/A is shown where the base number of responses is less than 10 during the period. % is calculated as Quantity/Base number*100



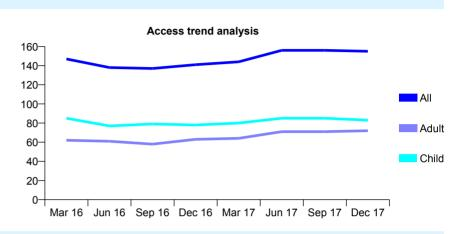
Q64 - Vital Signs At a Glance Contract Report for 760811/0001 - December 2017

Name or company name	MR GC MULLER
Contract type name	GDS Contract
Purpose of contract	General
Contract start date	01/02/2011
Contract end date	

17/18 Contracted general activity (UDA)	278
Carry forward general activity (UDA)	-6
17/18 Contracted orthodontic activity (UOA)	0
Carry forward orthodontic activity (UOA)	0
Baseline contract value	£6,784.15

ACCESS*

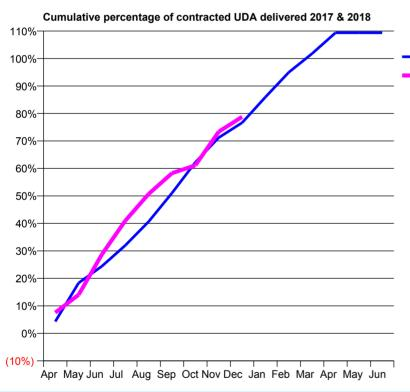
Patients seen in 24 months	Total	Change since previous quarter
Quarter ending December 2016	141	
Quarter ending March 2017	144	1
Quarter ending June 2017	156	1
Quarter ending September 2017	156	\rightarrow
Quarter ending December 2017	155	\rightarrow
Variance since December 2016	9.9%	1



2017

2018

ACTIVITY



	Adjusted Scheduled Activ	ity (UDA)
Month	2017	2018
April	12	21
May	51	39
June	68	80
July	89	114
August	113	141
September	142	162
October	173	170
November	198	204
December	213	219
January	239	
February	264	
March	283	
April	304	
May	304	
June	304	

40712111						
	Quantity	Base Number	Contract	AT	Region	England
% of FP17s for the same patient ID Re-attending within 3 months - Children	2	99	2.0%	9.2%	11.5%	12.0%
% of FP17s for the same patient ID Re-attending within 3 months - Adults	9	80	11.3%	13.4%	15.8%	15.9%
% of FP17s for the same patient ID Re-attending between 3 & 9 months - Children	58	99	58.6%	61.6%	60.5%	58.0%
% of FP17s for the same patient ID Re-attending between 3 & 9 months - Adults	46	80	57.5%	52.1%	51.8%	50.5%
% of FP17s for Band 1 Urgent Courses	0	164	0.0%	8.0%	9.5%	9.0%
% of FP17s Relating to Free Repair or Replacements	0	164	0.0%	0.8%	0.7%	0.8%
% of FP17s Relating to Continuations	0	164	0.0%	1.0%	1.0%	1.1%
% of Patients satisfied with the dentistry they have received	0	0	N/A	92.7%	92.1%	91.5%
% of Patients satisfied with the time they had to wait for an appointment	0	0	N/A	87.6%	88.3%	87.9%



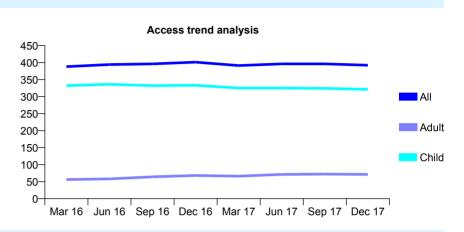
Q64 - Vital Signs At a Glance Contract Report for 761095/0001 - December 2017

Name or company name	MR PJ TOWNES
Contract type name	GDS Contract
Purpose of contract	General
Contract start date	01/04/2006
Contract end date	_

17/18 Contracted general activity (UDA)	1,000
Carry forward general activity (UDA)	32
17/18 Contracted orthodontic activity (UOA)	0
Carry forward orthodontic activity (UOA)	0
Baseline contract value	£21,971.49

ACCESS*

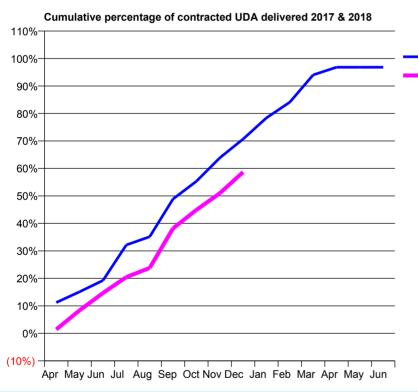
Patients seen in 24 months	Total	Change since previous quarter
Quarter ending December 2016	401	
Quarter ending March 2017	391	1
Quarter ending June 2017	396	\rightarrow
Quarter ending September 2017	396	\rightarrow
Quarter ending December 2017	392	1
Variance since December 2016	(2.2%)	1



2017

2018

ACTIVITY



	Adjusted Scheduled Activi	ty (UDA)
Month	2017	2018
April	112	14
May	151	84
June	193	147
July	322	205
August	352	238
September	489	382
October	553	449
November	638	509
December	707	587
January	784	
February	841	_
March	940	
April	968	
May	968	
June	968	

40 7 (201)						
	Quantity	Base Number	Contract	AT	Region	England
% of FP17s for the same patient ID Re-attending within 3 months - Children	24	444	5.4%	9.2%	11.5%	12.0%
% of FP17s for the same patient ID Re-attending within 3 months - Adults	2	23	8.7%	13.4%	15.8%	15.9%
% of FP17s for the same patient ID Re-attending between 3 & 9 months - Children	347	444	78.2%	61.6%	60.5%	58.0%
% of FP17s for the same patient ID Re-attending between 3 & 9 months - Adults	20	23	87.0%	52.1%	51.8%	50.5%
% of FP17s for Band 1 Urgent Courses	13	443	2.9%	8.0%	9.5%	9.0%
% of FP17s Relating to Free Repair or Replacements	0	443	0.0%	0.8%	0.7%	0.8%
% of FP17s Relating to Continuations	0	443	0.0%	1.0%	1.0%	1.1%
% of Patients satisfied with the dentistry they have received	0	0	N/A	92.7%	92.1%	91.5%
% of Patients satisfied with the time they had to wait for an appointment	0	0	N/A	87.6%	88.3%	87.9%

^{*} This is based on patients treated on this contract for their most recent course of treatment.
Figures in italics indicate the base number of FP17s or Patient Questionnaire responses are less than 100. N/A is shown where the base number of responses is less than 10 during the period. % is calculated as Quantity/Base number*100



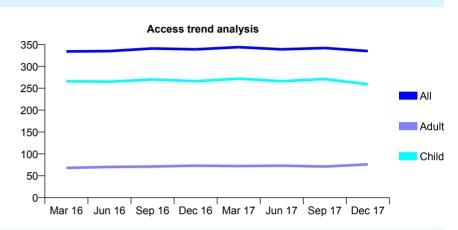
Q64 - Vital Signs At a Glance Contract Report for 787639/0001 - December 2017

Name or company name	MR CF DA ROCHA O'NEILL
Contract type name	GDS Contract
Purpose of contract	General
Contract start date	01/04/2008
Contract end date	

17/18 Contracted general activity (UDA)	850
Carry forward general activity (UDA)	0
17/18 Contracted orthodontic activity (UOA)	0
Carry forward orthodontic activity (UOA)	0
Baseline contract value	£18,153.89

ACCESS*

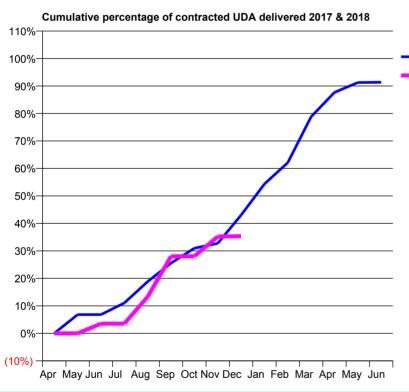
Patients seen in 24 months	Total	Change since previous quarter
Quarter ending December 2016	339	
Quarter ending March 2017	344	\rightarrow
Quarter ending June 2017	339	→
Quarter ending September 2017	342	\rightarrow
Quarter ending December 2017	335	→
Variance since December 2016	(1.2%)	1



2017

2018

ACTIVITY



	Adjusted Scheduled Activ	rity (UDA)
Month	2017	2018
April	0	0
May	58	0
June	58	30
July	94	30
August	160	113
September	217	238
October	263	238
November	278	299
December	366	300
January	462	
February	528	_
March	670	
April	745	
May	776	
June	777	

40712111						
	Quantity	Base Number	Contract	AT	Region	England
% of FP17s for the same patient ID Re-attending within 3 months - Children	10	213	4.7%	9.2%	11.5%	12.0%
% of FP17s for the same patient ID Re-attending within 3 months - Adults	2	28	7.1%	13.4%	15.8%	15.9%
% of FP17s for the same patient ID Re-attending between 3 & 9 months - Children	120	213	56.3%	61.6%	60.5%	58.0%
% of FP17s for the same patient ID Re-attending between 3 & 9 months - Adults	17	28	60.7%	52.1%	51.8%	50.5%
% of FP17s for Band 1 Urgent Courses	2	189	1.1%	8.0%	9.5%	9.0%
% of FP17s Relating to Free Repair or Replacements	0	189	0.0%	0.8%	0.7%	0.8%
% of FP17s Relating to Continuations	0	189	0.0%	1.0%	1.0%	1.1%
% of Patients satisfied with the dentistry they have received	0	0	N/A	92.7%	92.1%	91.5%
% of Patients satisfied with the time they had to wait for an appointment	0	0	N/A	87.6%	88.3%	87.9%



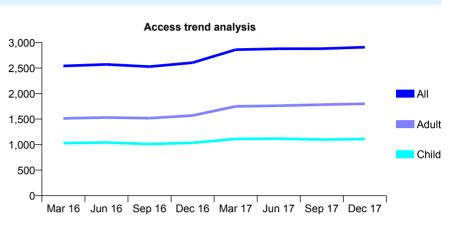
Q64 - Vital Signs At a Glance Contract Report for 802085/0001 - December 2017

Name or company name	Savernake Dental Partners
Contract type name	GDS Contract
Purpose of contract	General
Contract start date	01/04/2006
Contract end date	

17/18 Contracted general activity (UDA)	6,362
Carry forward general activity (UDA)	-127
17/18 Contracted orthodontic activity (UOA)	0
Carry forward orthodontic activity (UOA)	0
Baseline contract value	£141,670.17

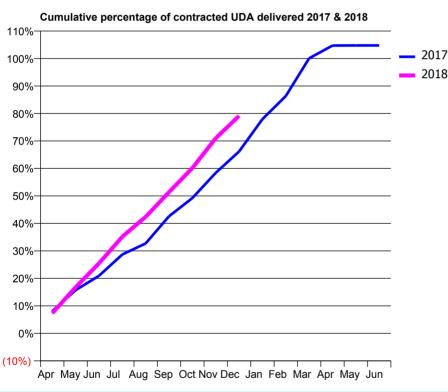
ACCESS*





2017

ACTIVITY



Adjusted Scheduled Activity (UDA)		
Month	2017	2018
April	513	465
May	1,001	1,068
June	1,332	1,621
July	1,826	2,239
August	2,082	2,696
September	2,710	3,269
October	3,132	3,827
November	3,715	4,516
December	4,209	5,034
January	4,958	
February	5,493	
March	6,366	
April	6,661	
May	6,663	
June	6,663	-

40712111						
	Quantity	Base Number	Contract	AT	Region	England
% of FP17s for the same patient ID Re-attending within 3 months - Children	64	1,326	4.8%	9.2%	11.5%	12.0%
% of FP17s for the same patient ID Re-attending within 3 months - Adults	220	2,073	10.6%	13.4%	15.8%	15.9%
% of FP17s for the same patient ID Re-attending between 3 & 9 months - Children	740	1,326	55.8%	61.6%	60.5%	58.0%
% of FP17s for the same patient ID Re-attending between 3 & 9 months - Adults	938	2,073	45.2%	52.1%	51.8%	50.5%
% of FP17s for Band 1 Urgent Courses	174	2,739	6.4%	8.0%	9.5%	9.0%
% of FP17s Relating to Free Repair or Replacements	0	2,739	0.0%	0.8%	0.7%	0.8%
% of FP17s Relating to Continuations	31	2,739	1.1%	1.0%	1.0%	1.1%
% of Patients satisfied with the dentistry they have received	3	4	N/A	92.7%	92.1%	91.5%
% of Patients satisfied with the time they had to wait for an appointment	3	4	N/A	87.6%	88.3%	87.9%

^{*} This is based on patients treated on this contract for their most recent course of treatment.
Figures in italics indicate the base number of FP17s or Patient Questionnaire responses are less than 100. N/A is shown where the base number of responses is less than 10 during the period. % is calculated as Quantity/Base number*100



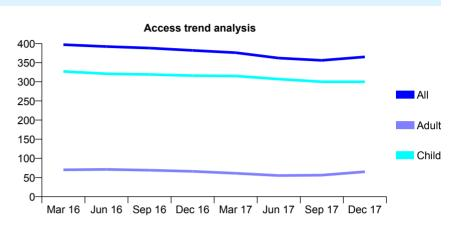
Q64 - Vital Signs At a Glance Contract Report for 811939/0001 - December 2017

Name or company name	MR JN PATON
Contract type name	GDS Contract
Purpose of contract	General
Contract start date	01/04/2006
Contract end date	_

17/18 Contracted general activity (UDA)	750
Carry forward general activity (UDA)	-13
17/18 Contracted orthodontic activity (UOA)	0
Carry forward orthodontic activity (UOA)	0
Baseline contract value	£15,361.22

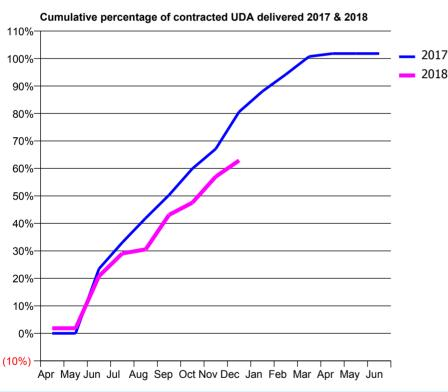
ACCESS*

Patients seen in 24 months	Total	Change since previous quarter
Quarter ending December 2016	382	
Quarter ending March 2017	376	1
Quarter ending June 2017	362	1
Quarter ending September 2017	356	↓
Quarter ending December 2017	365	1
Variance since December 2016	(4.5%)	1



2017

ACTIVITY



Adjusted Scheduled Activity (UDA)				
Month	2017	2018		
April	0	14		
May	0	14		
June	176	156		
July	248	218		
August	314	229		
September	377	323		
October	449	357		
November	503	428		
December	604	472		
January	660			
February	706	_		
March	755			
April	763			
May	763			
June	763			

40/12/1						
	Quantity	Base Number	Contract	AT	Region	England
% of FP17s for the same patient ID Re-attending within 3 months - Children	11	338	3.3%	9.2%	11.5%	12.0%
% of FP17s for the same patient ID Re-attending within 3 months - Adults	0	22	0.0%	13.4%	15.8%	15.9%
% of FP17s for the same patient ID Re-attending between 3 & 9 months - Children	223	338	66.0%	61.6%	60.5%	58.0%
% of FP17s for the same patient ID Re-attending between 3 & 9 months - Adults	16	22	72.7%	52.1%	51.8%	50.5%
% of FP17s for Band 1 Urgent Courses	3	350	0.9%	8.0%	9.5%	9.0%
% of FP17s Relating to Free Repair or Replacements	0	350	0.0%	0.8%	0.7%	0.8%
% of FP17s Relating to Continuations	0	350	0.0%	1.0%	1.0%	1.1%
% of Patients satisfied with the dentistry they have received	0	0	N/A	92.7%	92.1%	91.5%
% of Patients satisfied with the time they had to wait for an appointment	0	0	N/A	87.6%	88.3%	87.9%



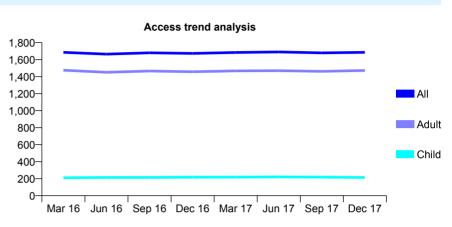
Q64 - Vital Signs At a Glance Contract Report for 814008/0001 - December 2017

Name or company name	MR IM MIDGLEY
Contract type name	GDS Contract
Purpose of contract	General
Contract start date	01/04/2006
Contract end date	

17/18 Contracted general activity (UDA)	7,460
Carry forward general activity (UDA)	31
17/18 Contracted orthodontic activity (UOA)	0
Carry forward orthodontic activity (UOA)	0
Baseline contract value	£188,640.86

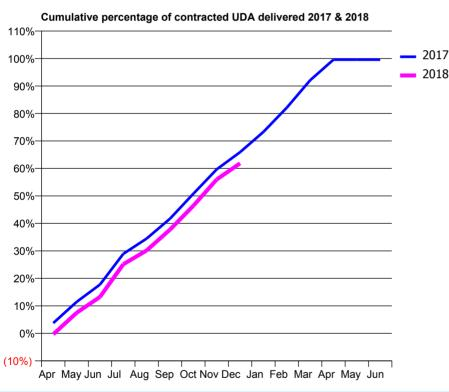
ACCESS*





2017

ACTIVITY



Adjusted Scheduled Activity (UDA)			
Month	2017	2018	
April	279	-26	
May	854	559	
June	1,324	990	
July	2,159	1,877	
August	2,573	2,252	
September	3,113	2,816	
October	3,789	3,464	
November	4,452	4,178	
December	4,918	4,615	
January	5,467		
February	6,125		
March	6,870		
April	7,429		
May	7,429		
June	7,429		

Q0/12.1.						
	Quantity	Base Number	Contract	AT	Region	England
% of FP17s for the same patient ID Re-attending within 3 months - Children	30	294	10.2%	9.2%	11.5%	12.0%
% of FP17s for the same patient ID Re-attending within 3 months - Adults	370	1,943	19.0%	13.4%	15.8%	15.9%
% of FP17s for the same patient ID Re-attending between 3 & 9 months - Children	207	294	70.4%	61.6%	60.5%	58.0%
% of FP17s for the same patient ID Re-attending between 3 & 9 months - Adults	1,301	1,943	67.0%	52.1%	51.8%	50.5%
% of FP17s for Band 1 Urgent Courses	455	2,013	22.6%	8.0%	9.5%	9.0%
% of FP17s Relating to Free Repair or Replacements	57	2,013	2.8%	0.8%	0.7%	0.8%
% of FP17s Relating to Continuations	42	2,013	2.1%	1.0%	1.0%	1.1%
% of Patients satisfied with the dentistry they have received	7	8	N/A	92.7%	92.1%	91.5%
% of Patients satisfied with the time they had to wait for an appointment	8	8	N/A	87.6%	88.3%	87.9%

^{*} This is based on patients treated on this contract for their most recent course of treatment.
Figures in italics indicate the base number of FP17s or Patient Questionnaire responses are less than 100. N/A is shown where the base number of responses is less than 10 during the period. % is calculated as Quantity/Base number*100



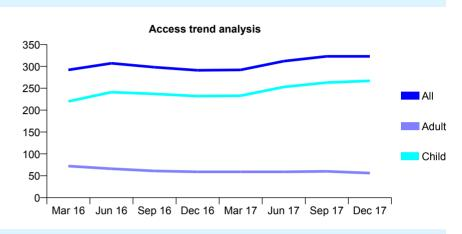
Q64 - Vital Signs At a Glance Contract Report for 820059/0001 - December 2017

Name or company name	MR AJ SMITH
Contract type name	PDS Contract
Purpose of contract	General and Orthodontic
Contract start date	01/04/2006
Contract end date	31/03/2018

17/18 Contracted general activity (UDA)	800
Carry forward general activity (UDA)	-16
17/18 Contracted orthodontic activity (UOA)	500
Carry forward orthodontic activity (UOA)	0
Baseline contract value	£59,862.75

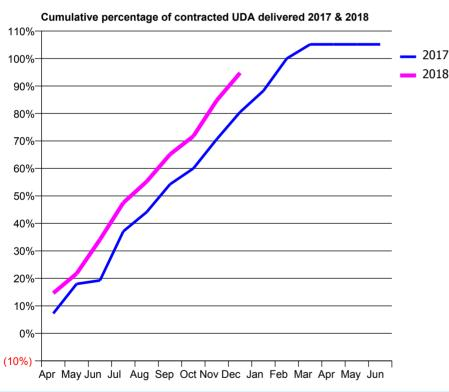
ACCESS*

Patients seen in 24 months	Total	Change since previous quarter
Quarter ending December 2016	291	
Quarter ending March 2017	292	\rightarrow
Quarter ending June 2017	312	1
Quarter ending September 2017	323	1
Quarter ending December 2017	323	\rightarrow
Variance since December 2016	11.0%	1



2017

ACTIVITY



	Adjusted Scheduled Activity	y (UDA)
Month	2017	2018
April	58	117
May	144	174
June	154	273
July	297	380
August	353	442
September	434	521
October	480	574
November	565	678
December	644	758
January	706	
February	800	
March	841	
April	841	
May	841	
June	841	

Q0712111						
	Quantity	Base Number	Contract	AT	Region	England
% of FP17s for the same patient ID Re-attending within 3 months - Children	35	331	10.6%	9.2%	11.5%	12.0%
% of FP17s for the same patient ID Re-attending within 3 months - Adults	4	31	12.9%	13.4%	15.8%	15.9%
% of FP17s for the same patient ID Re-attending between 3 & 9 months - Children	97	331	29.3%	61.6%	60.5%	58.0%
% of FP17s for the same patient ID Re-attending between 3 & 9 months - Adults	10	31	32.3%	52.1%	51.8%	50.5%
% of FP17s for Band 1 Urgent Courses	0	331	0.0%	8.0%	9.5%	9.0%
% of FP17s Relating to Free Repair or Replacements	0	331	0.0%	0.8%	0.7%	0.8%
% of FP17s Relating to Continuations	2	331	0.6%	1.0%	1.0%	1.1%
% of Patients satisfied with the dentistry they have received	0	0	N/A	92.7%	92.1%	91.5%
% of Patients satisfied with the time they had to wait for an appointment	0	0	N/A	87.6%	88.3%	87.9%

^{*} This is based on patients treated on this contract for their most recent course of treatment.
Figures in italics indicate the base number of FP17s or Patient Questionnaire responses are less than 100. N/A is shown where the base number of responses is less than 10 during the period. % is calculated as Quantity/Base number*100



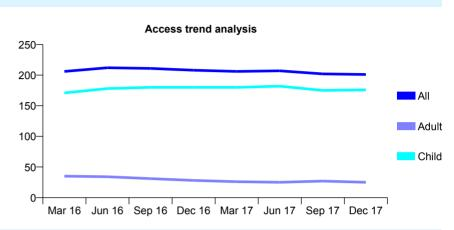
Q64 - Vital Signs At a Glance Contract Report for 820318/0001 - December 2017

Name or company name	MR DS HOLEYMAN
Contract type name	GDS Contract
Purpose of contract	General
Contract start date	01/04/2006
Contract end date	30/11/2017

17/18 Contracted general activity (UDA)	231
Carry forward general activity (UDA)	7
17/18 Contracted orthodontic activity (UOA)	0
Carry forward orthodontic activity (UOA)	0
Baseline contract value	£5,248.07

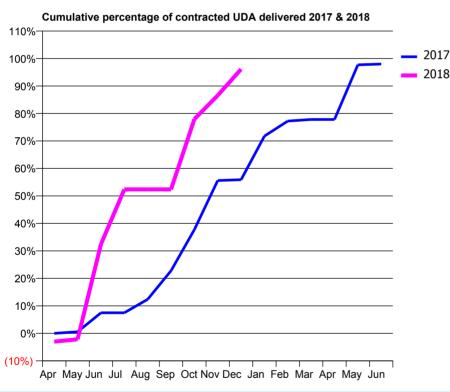
ACCESS*

Patients seen in 24 months	Total	Change since previous quarter
Quarter ending December 2016	208	
Quarter ending March 2017	206	\rightarrow
Quarter ending June 2017	207	\rightarrow
Quarter ending September 2017	202	→
Quarter ending December 2017	201	\rightarrow
Variance since December 2016	(3.4%)	1



2017

ACTIVITY



	Adjusted Scheduled Activ	vity (UDA)
Month	2017	2018
April	0	-7
May	2	-5
June	26	75
July	26	121
August	43	121
September	79	121
October	131	180
November	193	200
December	194	222
January	249	
February	268	
March	270	
April	270	
May	339	
June	340	

4071211						
	Quantity	Base Number	Contract	AT	Region	England
% of FP17s for the same patient ID Re-attending within 3 months - Children	4	186	2.2%	9.2%	11.5%	12.0%
% of FP17s for the same patient ID Re-attending within 3 months - Adults	0	9	0.0%	13.4%	15.8%	15.9%
% of FP17s for the same patient ID Re-attending between 3 & 9 months - Children	119	186	64.0%	61.6%	60.5%	58.0%
% of FP17s for the same patient ID Re-attending between 3 & 9 months - Adults	7	9	77.8%	52.1%	51.8%	50.5%
% of FP17s for Band 1 Urgent Courses	0	149	0.0%	8.0%	9.5%	9.0%
% of FP17s Relating to Free Repair or Replacements	0	149	0.0%	0.8%	0.7%	0.8%
% of FP17s Relating to Continuations	0	149	0.0%	1.0%	1.0%	1.1%
% of Patients satisfied with the dentistry they have received	0	0	N/A	92.7%	92.1%	91.5%
% of Patients satisfied with the time they had to wait for an appointment	0	0	N/A	87.6%	88.3%	87.9%

^{*} This is based on patients treated on this contract for their most recent course of treatment.
Figures in italics indicate the base number of FP17s or Patient Questionnaire responses are less than 100. N/A is shown where the base number of responses is less than 10 during the period. % is calculated as Quantity/Base number*100



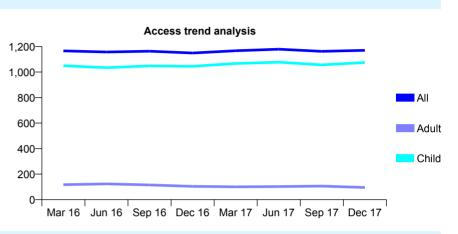
Q64 - Vital Signs At a Glance Contract Report for 820423/0001 - December 2017

Name or company name	MRS SA MCDOWALL
Contract type name	GDS Contract
Purpose of contract	General
Contract start date	01/04/2006
Contract end date	_

17/18 Contracted general activity (UDA)	2,630
Carry forward general activity (UDA)	30
17/18 Contracted orthodontic activity (UOA)	0
Carry forward orthodontic activity (UOA)	0
Baseline contract value	£64,444.61

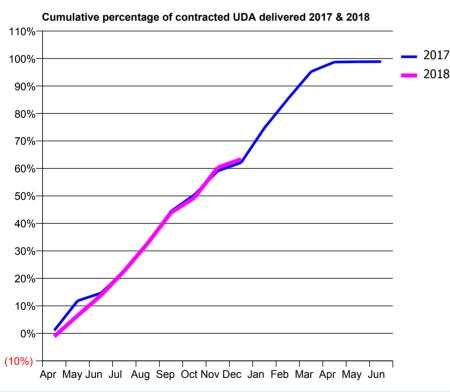
ACCESS*





2017

ACTIVITY



	Adjusted Scheduled A	ctivity (UDA)
Month	2017	2018
April	28	-30
May	312	170
June	386	364
July	595	598
August	858	862
September	1,169	1,155
October	1,326	1,298
November	1,554	1,586
December	1,634	1,667
January	1,966	
February	2,242	
March	2,505	
April	2,596	
May	2,599	
June	2,600	

40712111						
	Quantity	Base Number	Contract	AT	Region	England
% of FP17s for the same patient ID Re-attending within 3 months - Children	92	1,278	7.2%	9.2%	11.5%	12.0%
% of FP17s for the same patient ID Re-attending within 3 months - Adults	0	0	N/A	13.4%	15.8%	15.9%
% of FP17s for the same patient ID Re-attending between 3 & 9 months - Children	925	1,278	72.4%	61.6%	60.5%	58.0%
% of FP17s for the same patient ID Re-attending between 3 & 9 months - Adults	0	0	N/A	52.1%	51.8%	50.5%
% of FP17s for Band 1 Urgent Courses	58	1,205	4.8%	8.0%	9.5%	9.0%
% of FP17s Relating to Free Repair or Replacements	0	1,205	0.0%	0.8%	0.7%	0.8%
% of FP17s Relating to Continuations	0	1,205	0.0%	1.0%	1.0%	1.1%
% of Patients satisfied with the dentistry they have received	8	8	N/A	92.7%	92.1%	91.5%
% of Patients satisfied with the time they had to wait for an appointment	8	8	N/A	87.6%	88.3%	87.9%

^{*} This is based on patients treated on this contract for their most recent course of treatment.
Figures in italics indicate the base number of FP17s or Patient Questionnaire responses are less than 100. N/A is shown where the base number of responses is less than 10 during the period. % is calculated as Quantity/Base number*100

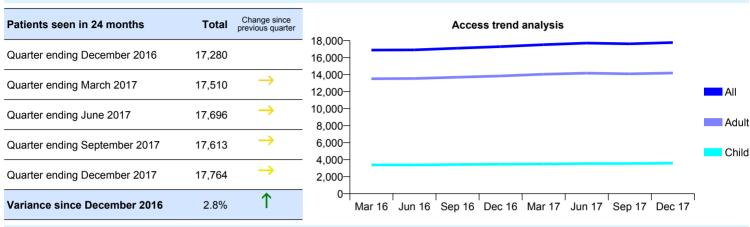


Q64 - Vital Signs At a Glance Contract Report for 826901/0001 - December 2017

Name or company name	MR SJ CLARKE
Contract type name	GDS Contract
Purpose of contract	General
Contract start date	01/04/2006
Contract end date	

17/18 Contracted general activity (UDA)	52,698
Carry forward general activity (UDA)	0
17/18 Contracted orthodontic activity (UOA)	0
Carry forward orthodontic activity (UOA)	0
Baseline contract value	£1,373,040.31

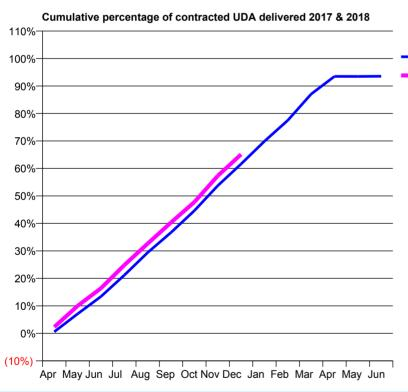
ACCESS*



2017

2018

ACTIVITY



	Adjusted Scheduled Ac	tivity (UDA)
Month	2017	2018
April	296	1,226
May	3,739	5,270
June	7,066	8,652
July	11,157	13,094
August	15,498	17,206
September	19,337	21,264
October	23,524	25,172
November	28,313	30,195
December	32,477	34,321
January	36,826	
February	40,835	
March	45,881	
April	49,271	
May	49,258	
June	49,296	

Q0/12/1						
	Quantity	Base Number	Contract	AT	Region	England
% of FP17s for the same patient ID Re-attending within 3 months - Children	503	4,551	11.1%	9.2%	11.5%	12.0%
% of FP17s for the same patient ID Re-attending within 3 months - Adults	2,681	17,451	15.4%	13.4%	15.8%	15.9%
% of FP17s for the same patient ID Re-attending between 3 & 9 months - Children	2,944	4,551	64.7%	61.6%	60.5%	58.0%
% of FP17s for the same patient ID Re-attending between 3 & 9 months - Adults	11,220	17,451	64.3%	52.1%	51.8%	50.5%
% of FP17s for Band 1 Urgent Courses	977	19,381	5.0%	8.0%	9.5%	9.0%
% of FP17s Relating to Free Repair or Replacements	233	19,381	1.2%	0.8%	0.7%	0.8%
% of FP17s Relating to Continuations	277	19,381	1.4%	1.0%	1.0%	1.1%
% of Patients satisfied with the dentistry they have received	45	46	97.8%	92.7%	92.1%	91.5%
% of Patients satisfied with the time they had to wait for an appointment	44	46	95.7%	87.6%	88.3%	87.9%

^{*} This is based on patients treated on this contract for their most recent course of treatment.
Figures in italics indicate the base number of FP17s or Patient Questionnaire responses are less than 100. N/A is shown where the base number of responses is less than 10 during the period. % is calculated as Quantity/Base number*100



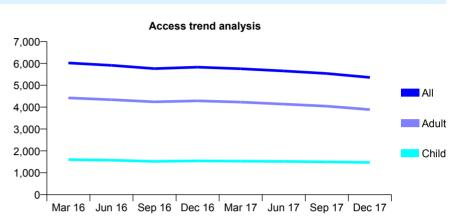
Q64 - Vital Signs At a Glance Contract Report for 829471/0007 - December 2017

Name or company name	MR JS DHARIWAL
Contract type name	GDS Contract
Purpose of contract	General
Contract start date	15/07/2010
Contract end date	

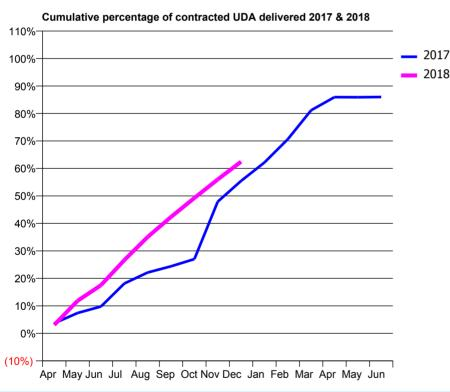
17/18 Contracted general activity (UDA)	15,000
Carry forward general activity (UDA)	0
17/18 Contracted orthodontic activity (UOA)	0
Carry forward orthodontic activity (UOA)	0
Baseline contract value	£354,763.67

ACCESS*





ACTIVITY



Adjusted Scheduled Ac	tivity (UDA)
2017	2018
551	461
1,114	1,779
1,467	2,630
2,720	3,997
3,323	5,262
3,659	6,355
4,052	7,389
7,186	8,400
8,319	9,369
9,324	
10,593	
12,175	
12,891	
12,885	
12,900	
	2017 551 1,114 1,467 2,720 3,323 3,659 4,052 7,186 8,319 9,324 10,593 12,175 12,891 12,885

Q0/12.1.						
	Quantity	Base Number	Contract	AT	Region	England
% of FP17s for the same patient ID Re-attending within 3 months - Children	86	1,369	6.3%	9.2%	11.5%	12.0%
% of FP17s for the same patient ID Re-attending within 3 months - Adults	318	3,263	9.7%	13.4%	15.8%	15.9%
% of FP17s for the same patient ID Re-attending between 3 & 9 months - Children	708	1,369	51.7%	61.6%	60.5%	58.0%
% of FP17s for the same patient ID Re-attending between 3 & 9 months - Adults	1,578	3,263	48.4%	52.1%	51.8%	50.5%
% of FP17s for Band 1 Urgent Courses	252	4,337	5.8%	8.0%	9.5%	9.0%
% of FP17s Relating to Free Repair or Replacements	48	4,337	1.1%	0.8%	0.7%	0.8%
% of FP17s Relating to Continuations	17	4,337	0.4%	1.0%	1.0%	1.1%
% of Patients satisfied with the dentistry they have received	17	17	100.0%	92.7%	92.1%	91.5%
% of Patients satisfied with the time they had to wait for an appointment	13	17	76.5%	87.6%	88.3%	87.9%

^{*} This is based on patients treated on this contract for their most recent course of treatment.
Figures in italics indicate the base number of FP17s or Patient Questionnaire responses are less than 100. N/A is shown where the base number of responses is less than 10 during the period. % is calculated as Quantity/Base number*100



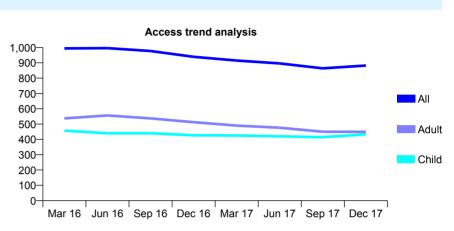
Q64 - Vital Signs At a Glance Contract Report for 831921/0002 - December 2017

Name or company name	MR TS ESAU
Contract type name	GDS Contract
Purpose of contract	General
Contract start date	01/05/2006
Contract end date	

17/18 Contracted general activity (UDA)	4,000
Carry forward general activity (UDA)	141
17/18 Contracted orthodontic activity (UOA)	0
Carry forward orthodontic activity (UOA)	0
Baseline contract value	£98,927.46

ACCESS*

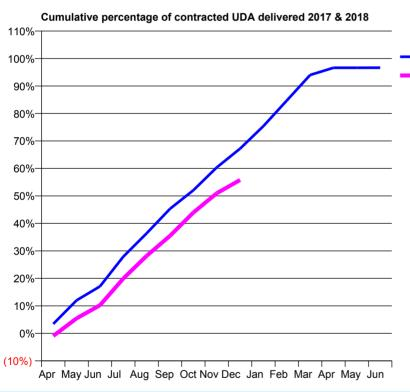
Patients seen in 24 months	Total	Change since previous quarter
Quarter ending December 2016	939	
Quarter ending March 2017	915	1
Quarter ending June 2017	896	1
Quarter ending September 2017	864	1
Quarter ending December 2017	882	↑
Variance since December 2016	(6.1%)	1



2017

2018

ACTIVITY



	Adjusted Scheduled Acti	vity (UDA)
Month	2017	2018
April	144	-38
May	505	219
June	718	409
July	1,173	798
August	1,530	1,128
September	1,903	1,420
October	2,187	1,758
November	2,535	2,039
December	2,823	2,232
January	3,167	
February	3,558	
March	3,948	
April	4,058	
May	4,058	
June	4,059	

Q0/12.1.						
	Quantity	Base Number	Contract	AT	Region	England
% of FP17s for the same patient ID Re-attending within 3 months - Children	118	646	18.3%	9.2%	11.5%	12.0%
% of FP17s for the same patient ID Re-attending within 3 months - Adults	89	398	22.4%	13.4%	15.8%	15.9%
% of FP17s for the same patient ID Re-attending between 3 & 9 months - Children	433	646	67.0%	61.6%	60.5%	58.0%
% of FP17s for the same patient ID Re-attending between 3 & 9 months - Adults	233	398	58.5%	52.1%	51.8%	50.5%
% of FP17s for Band 1 Urgent Courses	59	981	6.0%	8.0%	9.5%	9.0%
% of FP17s Relating to Free Repair or Replacements	0	981	0.0%	0.8%	0.7%	0.8%
% of FP17s Relating to Continuations	8	981	0.8%	1.0%	1.0%	1.1%
% of Patients satisfied with the dentistry they have received	2	2	N/A	92.7%	92.1%	91.5%
% of Patients satisfied with the time they had to wait for an appointment	2	2	N/A	87.6%	88.3%	87.9%

^{*} This is based on patients treated on this contract for their most recent course of treatment.
Figures in italics indicate the base number of FP17s or Patient Questionnaire responses are less than 100. N/A is shown where the base number of responses is less than 10 during the period. % is calculated as Quantity/Base number*100



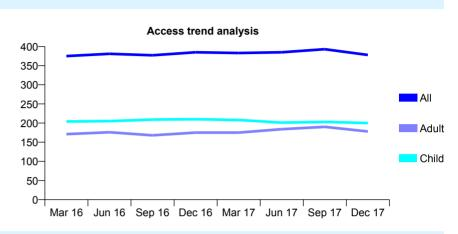
Q64 - Vital Signs At a Glance Contract Report for 833282/0001 - December 2017

Name or company name	MR GP HOOD
Contract type name	GDS Contract
Purpose of contract	General
Contract start date	01/04/2006
Contract end date	

17/18 Contracted general activity (UDA)	806
Carry forward general activity (UDA)	-16
17/18 Contracted orthodontic activity (UOA)	0
Carry forward orthodontic activity (UOA)	0
Baseline contract value	£18,035.05

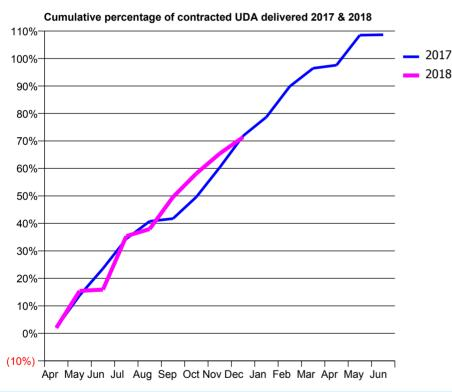
ACCESS*

Patients seen in 24 months	Total	Change since previous quarter
Quarter ending December 2016	385	
Quarter ending March 2017	383	\rightarrow
Quarter ending June 2017	385	\rightarrow
Quarter ending September 2017	393	1
Quarter ending December 2017	378	\
Variance since December 2016	(1.8%)	1



2017

ACTIVITY



Adjusted Scheduled Activity (UDA)				
Month	2017	2018		
April	17	16		
May	111	124		
June	190	128		
July	277	285		
August	329	306		
September	337	400		
October	400	469		
November	487	527		
December	579	575		
January	634			
February	724	_		
March	777			
April	786			
May	874			
June	876			

4071211						
	Quantity	Base Number	Contract	AT	Region	England
% of FP17s for the same patient ID Re-attending within 3 months - Children	8	237	3.4%	9.2%	11.5%	12.0%
% of FP17s for the same patient ID Re-attending within 3 months - Adults	8	120	6.7%	13.4%	15.8%	15.9%
% of FP17s for the same patient ID Re-attending between 3 & 9 months - Children	144	237	60.8%	61.6%	60.5%	58.0%
% of FP17s for the same patient ID Re-attending between 3 & 9 months - Adults	61	120	50.8%	52.1%	51.8%	50.5%
% of FP17s for Band 1 Urgent Courses	13	304	4.3%	8.0%	9.5%	9.0%
% of FP17s Relating to Free Repair or Replacements	0	304	0.0%	0.8%	0.7%	0.8%
% of FP17s Relating to Continuations	0	304	0.0%	1.0%	1.0%	1.1%
% of Patients satisfied with the dentistry they have received	1	1	N/A	92.7%	92.1%	91.5%
% of Patients satisfied with the time they had to wait for an appointment	1	1	N/A	87.6%	88.3%	87.9%

^{*} This is based on patients treated on this contract for their most recent course of treatment.
Figures in italics indicate the base number of FP17s or Patient Questionnaire responses are less than 100. N/A is shown where the base number of responses is less than 10 during the period. % is calculated as Quantity/Base number*100



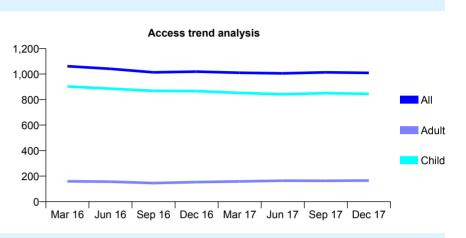
Q64 - Vital Signs At a Glance Contract Report for 839329/0004 - December 2017

Name or company name	MR SJ MCELROY
Contract type name	GDS Contract
Purpose of contract	General
Contract start date	01/04/2006
Contract end date	

17/18 Contracted general activity (UDA)	3,000
Carry forward general activity (UDA)	0
17/18 Contracted orthodontic activity (UOA)	0
Carry forward orthodontic activity (UOA)	0
Baseline contract value	£75.896.76

ACCESS*

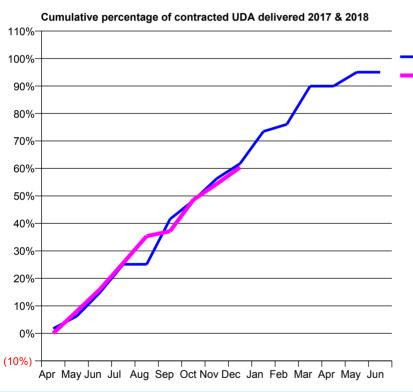




2017

2018

ACTIVITY



Adjusted Scheduled Activity (UDA)				
Month	2017	2018		
April	53	0		
May	186	240		
June	446	481		
July	754	769		
August	754	1,061		
September	1,246	1,115		
October	1,450	1,458		
November	1,690	1,630		
December	1,853	1,812		
January	2,204			
February	2,281			
March	2,698			
April	2,698			
May	2,851			
June	2,851			

QUALITY

	Quantity	Base Number	Contract	AT	Region	England
% of FP17s for the same patient ID Re-attending within 3 months - Children	60	976	6.1%	9.2%	11.5%	12.0%
% of FP17s for the same patient ID Re-attending within 3 months - Adults	5	60	8.3%	13.4%	15.8%	15.9%
% of FP17s for the same patient ID Re-attending between 3 & 9 months - Children	690	976	70.7%	61.6%	60.5%	58.0%
% of FP17s for the same patient ID Re-attending between 3 & 9 months - Adults	42	60	70.0%	52.1%	51.8%	50.5%
% of FP17s for Band 1 Urgent Courses	25	970	2.6%	8.0%	9.5%	9.0%
% of FP17s Relating to Free Repair or Replacements	0	970	0.0%	0.8%	0.7%	0.8%
% of FP17s Relating to Continuations	0	970	0.0%	1.0%	1.0%	1.1%
% of Patients satisfied with the dentistry they have received	4	5	N/A	92.7%	92.1%	91.5%
% of Patients satisfied with the time they had to wait for an appointment	4	5	N/A	87.6%	88.3%	87.9%

* This is based on patients treated on this contract for their most recent course of treatment.
Figures in italics indicate the base number of FP17s or Patient Questionnaire responses are less than 100. N/A is shown where the base number of responses is less than 10 during the period. % is calculated as Quantity/Base number*100



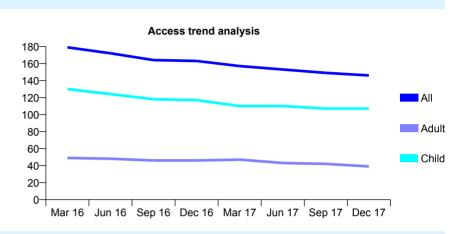
Q64 - Vital Signs At a Glance Contract Report for 841048/0003 - December 2017

Name or company name	MR CG HARDMAN
Contract type name	GDS Contract
Purpose of contract	General
Contract start date	01/04/2009
Contract end date	_

17/18 Contracted general activity (UDA)	355
Carry forward general activity (UDA)	0
17/18 Contracted orthodontic activity (UOA)	0
Carry forward orthodontic activity (UOA)	0
Baseline contract value	£8,435.20

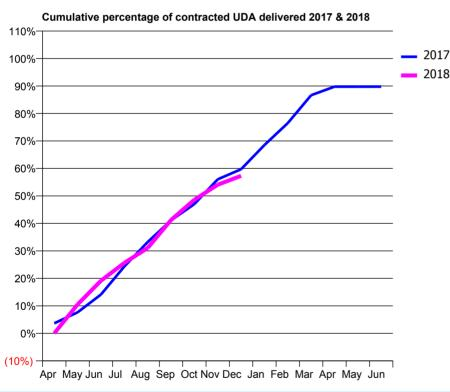
ACCESS*

Patients seen in 24 months	Total	Change since previous quarter
Quarter ending December 2016	163	
Quarter ending March 2017	157	1
Quarter ending June 2017	153	\
Quarter ending September 2017	149	1
Quarter ending December 2017	146	\
Variance since December 2016	(10.4%)	1



2017

ACTIVITY



	Adjusted Scheduled Activ	vity (UDA)
Month	2017	2018
April	13	0
May	27	37
June	50	68
July	86	91
August	118	110
September	146	146
October	167	173
November	199	192
December	212	203
January	243	
February	272	
March	308	
April	319	
May	319	
June	319	

Q0712111						
	Quantity	Base Number	Contract	AT	Region	England
% of FP17s for the same patient ID Re-attending within 3 months - Children	5	133	3.8%	9.2%	11.5%	12.0%
% of FP17s for the same patient ID Re-attending within 3 months - Adults	3	21	14.3%	13.4%	15.8%	15.9%
% of FP17s for the same patient ID Re-attending between 3 & 9 months - Children	88	133	66.2%	61.6%	60.5%	58.0%
% of FP17s for the same patient ID Re-attending between 3 & 9 months - Adults	15	21	71.4%	52.1%	51.8%	50.5%
% of FP17s for Band 1 Urgent Courses	12	145	8.3%	8.0%	9.5%	9.0%
% of FP17s Relating to Free Repair or Replacements	0	145	0.0%	0.8%	0.7%	0.8%
% of FP17s Relating to Continuations	1	145	0.7%	1.0%	1.0%	1.1%
% of Patients satisfied with the dentistry they have received	0	0	N/A	92.7%	92.1%	91.5%
% of Patients satisfied with the time they had to wait for an appointment	0	0	N/A	87.6%	88.3%	87.9%



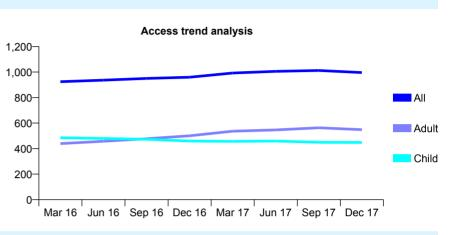
Q64 - Vital Signs At a Glance Contract Report for 842915/0001 - December 2017

Name or company name	MR P DIBA
Contract type name	GDS Contract
Purpose of contract	General
Contract start date	01/04/2006
Contract end date	

17/18 Contracted general activity (UDA)	3,994
Carry forward general activity (UDA)	0
17/18 Contracted orthodontic activity (UOA)	0
Carry forward orthodontic activity (UOA)	0
Baseline contract value	£98,748.62

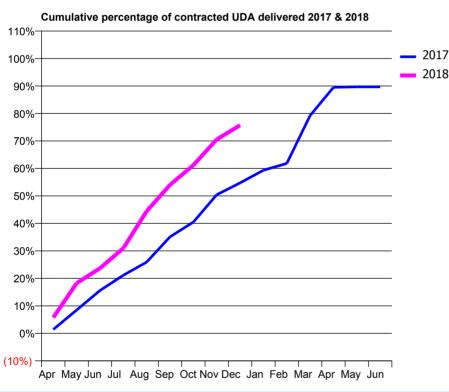
ACCESS*





2017

ACTIVITY



	Adjusted Scheduled Activ	ity (UDA)
Month	2017	2018
April	56	229
May	339	729
June	623	946
July	844	1,237
August	1,035	1,775
September	1,403	2,158
October	1,618	2,444
November	2,015	2,818
December	2,186	3,024
January	2,371	
February	2,469	
March	3,166	
April	3,575	
May	3,582	
June	3,582	

Q0/12.1.						
	Quantity	Base Number	Contract	AT	Region	England
% of FP17s for the same patient ID Re-attending within 3 months - Children	98	683	14.3%	9.2%	11.5%	12.0%
% of FP17s for the same patient ID Re-attending within 3 months - Adults	167	597	28.0%	13.4%	15.8%	15.9%
% of FP17s for the same patient ID Re-attending between 3 & 9 months - Children	466	683	68.2%	61.6%	60.5%	58.0%
% of FP17s for the same patient ID Re-attending between 3 & 9 months - Adults	281	597	47.1%	52.1%	51.8%	50.5%
% of FP17s for Band 1 Urgent Courses	71	1,175	6.0%	8.0%	9.5%	9.0%
% of FP17s Relating to Free Repair or Replacements	2	1,175	0.2%	0.8%	0.7%	0.8%
% of FP17s Relating to Continuations	0	1,175	0.0%	1.0%	1.0%	1.1%
% of Patients satisfied with the dentistry they have received	3	3	N/A	92.7%	92.1%	91.5%
% of Patients satisfied with the time they had to wait for an appointment	3	3	N/A	87.6%	88.3%	87.9%



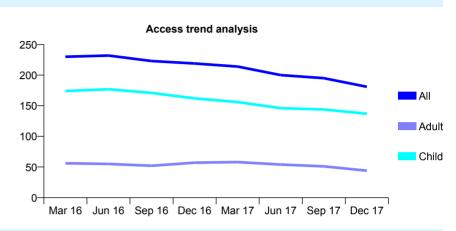
Q64 - Vital Signs At a Glance Contract Report for 855162/0001 - December 2017

Name or company name	MR M ABRISHAMI
Contract type name	GDS Contract
Purpose of contract	General
Contract start date	01/04/2006
Contract end date	

17/18 Contracted general activity (UDA)	662
Carry forward general activity (UDA)	0
17/18 Contracted orthodontic activity (UOA)	0
Carry forward orthodontic activity (UOA)	0
Baseline contract value	£14,177.83

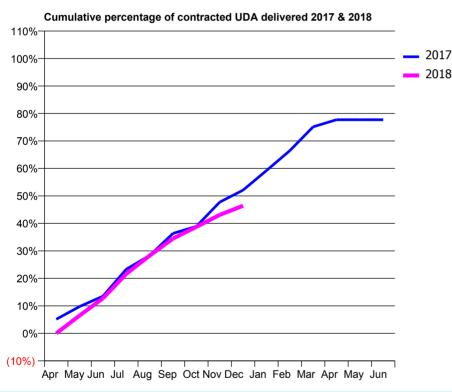
ACCESS*

Patients seen in 24 months	Total	Change since previous quarter
Quarter ending December 2016	219	
Quarter ending March 2017	214	1
Quarter ending June 2017	200	\
Quarter ending September 2017	195	\
Quarter ending December 2017	181	\
Variance since December 2016	(17.4%)	\



2017

ACTIVITY



	Adjusted Scheduled Activ	ity (UDA)
Month	2017	2018
April	34	0
May	65	43
June	90	84
July	155	143
August	188	187
September	241	228
October	258	256
November	316	285
December	345	307
January	392	
February	440	
March	497	
April	514	
May	514	
June	514	

Q0/12/11						
	Quantity	Base Number	Contract	AT	Region	England
% of FP17s for the same patient ID Re-attending within 3 months - Children	5	221	2.3%	9.2%	11.5%	12.0%
% of FP17s for the same patient ID Re-attending within 3 months - Adults	0	25	0.0%	13.4%	15.8%	15.9%
% of FP17s for the same patient ID Re-attending between 3 & 9 months - Children	193	221	87.3%	61.6%	60.5%	58.0%
% of FP17s for the same patient ID Re-attending between 3 & 9 months - Adults	20	25	80.0%	52.1%	51.8%	50.5%
% of FP17s for Band 1 Urgent Courses	2	230	0.9%	8.0%	9.5%	9.0%
% of FP17s Relating to Free Repair or Replacements	0	230	0.0%	0.8%	0.7%	0.8%
% of FP17s Relating to Continuations	0	230	0.0%	1.0%	1.0%	1.1%
% of Patients satisfied with the dentistry they have received	1	1	N/A	92.7%	92.1%	91.5%
% of Patients satisfied with the time they had to wait for an appointment	1	1	N/A	87.6%	88.3%	87.9%



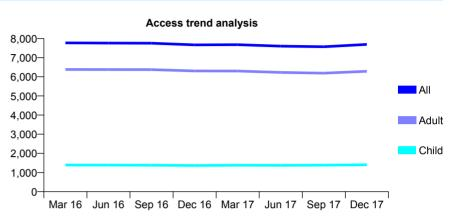
Q64 - Vital Signs At a Glance Contract Report for 894362/0001 - December 2017

Name or company name	MR T SUNNAR
Contract type name	GDS Contract
Purpose of contract	General
Contract start date	28/07/2010
Contract end date	

17/18 Contracted general activity (UDA)	23,164
Carry forward general activity (UDA)	33
17/18 Contracted orthodontic activity (UOA)	0
Carry forward orthodontic activity (UOA)	0
Baseline contract value	£489,322.59

ACCESS*

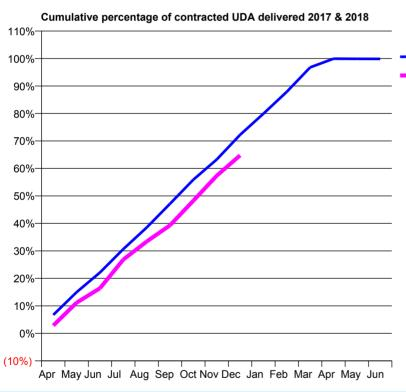




2017

2018

ACTIVITY



	Adjusted Scheduled Ad	tivity (UDA)
Month	2017	2018
April	1,552	660
May	3,469	2,589
June	5,132	3,802
July	7,100	6,220
August	8,920	7,736
September	10,925	9,109
October	12,952	11,184
November	14,653	13,283
December	16,729	15,002
January	18,516	
February	20,355	
March	22,413	
April	23,143	
May	23,132	
June	23,131	

	Quantity	Base Number	Contract	AT	Region	England
% of FP17s for the same patient ID Re-attending within 3 months - Children	119	1,674	7.1%	9.2%	11.5%	12.0%
% of FP17s for the same patient ID Re-attending within 3 months - Adults	405	6,536	6.2%	13.4%	15.8%	15.9%
% of FP17s for the same patient ID Re-attending between 3 & 9 months - Children	1,154	1,674	68.9%	61.6%	60.5%	58.0%
% of FP17s for the same patient ID Re-attending between 3 & 9 months - Adults	4,298	6,536	65.8%	52.1%	51.8%	50.5%
% of FP17s for Band 1 Urgent Courses	132	7,831	1.7%	8.0%	9.5%	9.0%
% of FP17s Relating to Free Repair or Replacements	69	7,831	0.9%	0.8%	0.7%	0.8%
% of FP17s Relating to Continuations	32	7,831	0.4%	1.0%	1.0%	1.1%
% of Patients satisfied with the dentistry they have received	53	57	93.0%	92.7%	92.1%	91.5%
% of Patients satisfied with the time they had to wait for an appointment	54	57	94.7%	87.6%	88.3%	87.9%

^{*} This is based on patients treated on this contract for their most recent course of treatment.
Figures in italics indicate the base number of FP17s or Patient Questionnaire responses are less than 100. N/A is shown where the base number of responses is less than 10 during the period. % is calculated as Quantity/Base number*100



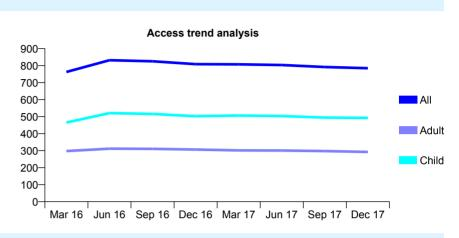
Q64 - Vital Signs At a Glance Contract Report for 909335/0001 - December 2017

Name or company name	MR MD MILNTHORPE
Contract type name	GDS Contract
Purpose of contract	General
Contract start date	01/04/2006
Contract end date	

17/18 Contracted general activity (UDA)	2,100
Carry forward general activity (UDA)	0
17/18 Contracted orthodontic activity (UOA)	0
Carry forward orthodontic activity (UOA)	0
Baseline contract value	£45,804.66

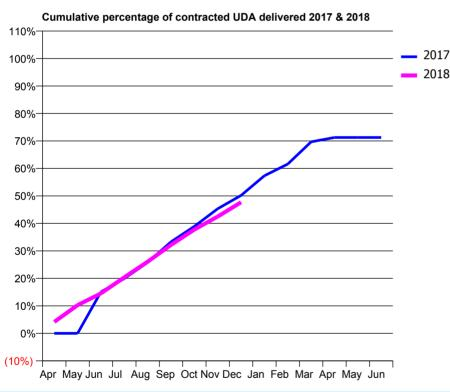
ACCESS*

Patients seen in 24 months	Total	Change since previous quarter
Quarter ending December 2016	808	
Quarter ending March 2017	807	\rightarrow
Quarter ending June 2017	803	\rightarrow
Quarter ending September 2017	791	1
Quarter ending December 2017	784	\rightarrow
Variance since December 2016	(3.0%)	Ţ



2017

ACTIVITY



	Adjusted Schedule	ed Activity (UDA)
Month	2017	2018
April	0	87
May	0	216
June	317	305
July	418	428
August	542	548
September	700	676
October	818	793
November	952	892
December	1,054	1,002
January	1,205	
February	1,294	
March	1,463	
April	1,496	
May	1,496	
June	1,496	

40712111						
	Quantity	Base Number	Contract	AT	Region	England
% of FP17s for the same patient ID Re-attending within 3 months - Children	26	584	4.5%	9.2%	11.5%	12.0%
% of FP17s for the same patient ID Re-attending within 3 months - Adults	12	178	6.7%	13.4%	15.8%	15.9%
% of FP17s for the same patient ID Re-attending between 3 & 9 months - Children	399	584	68.3%	61.6%	60.5%	58.0%
% of FP17s for the same patient ID Re-attending between 3 & 9 months - Adults	87	178	48.9%	52.1%	51.8%	50.5%
% of FP17s for Band 1 Urgent Courses	23	739	3.1%	8.0%	9.5%	9.0%
% of FP17s Relating to Free Repair or Replacements	0	739	0.0%	0.8%	0.7%	0.8%
% of FP17s Relating to Continuations	0	739	0.0%	1.0%	1.0%	1.1%
% of Patients satisfied with the dentistry they have received	0	0	N/A	92.7%	92.1%	91.5%
% of Patients satisfied with the time they had to wait for an appointment	0	0	N/A	87.6%	88.3%	87.9%

^{*} This is based on patients treated on this contract for their most recent course of treatment.
Figures in italics indicate the base number of FP17s or Patient Questionnaire responses are less than 100. N/A is shown where the base number of responses is less than 10 during the period. % is calculated as Quantity/Base number*100



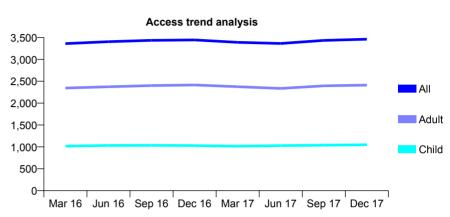
Q64 - Vital Signs At a Glance Contract Report for 911402/0001 - December 2017

Name or company name	MR CP MACPHERSON
Contract type name	GDS Contract
Purpose of contract	General
Contract start date	01/04/2006
Contract end date	

17/18 Contracted general activity (UDA)	10,642
Carry forward general activity (UDA)	-113
17/18 Contracted orthodontic activity (UOA)	0
Carry forward orthodontic activity (UOA)	0
Baseline contract value	£291,402.87

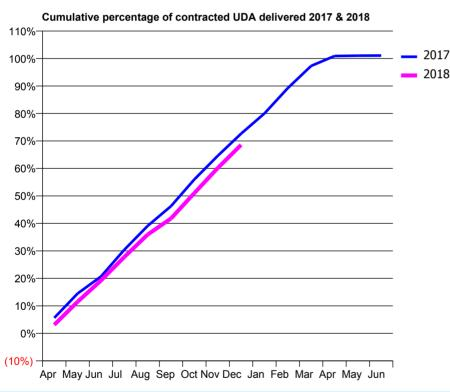
ACCESS*





2017

ACTIVITY



Adjusted Scheduled Activity (UDA)					
Month	2017	2018			
April	602	333			
May	1,543	1,224			
June	2,202	2,047			
July	3,237	2,959			
August	4,161	3,825			
September	4,926	4,450			
October	5,962	5,433			
November	6,874	6,401			
December	7,731	7,296			
January	8,513				
February	9,495				
March	10,353				
April	10,737				
May	10,751				
June	10,755				

40712111						
	Quantity	Base Number	Contract	AT	Region	England
% of FP17s for the same patient ID Re-attending within 3 months - Children	92	1,242	7.4%	9.2%	11.5%	12.0%
% of FP17s for the same patient ID Re-attending within 3 months - Adults	357	2,676	13.3%	13.4%	15.8%	15.9%
% of FP17s for the same patient ID Re-attending between 3 & 9 months - Children	850	1,242	68.4%	61.6%	60.5%	58.0%
% of FP17s for the same patient ID Re-attending between 3 & 9 months - Adults	1,721	2,676	64.3%	52.1%	51.8%	50.5%
% of FP17s for Band 1 Urgent Courses	211	3,706	5.7%	8.0%	9.5%	9.0%
% of FP17s Relating to Free Repair or Replacements	25	3,706	0.7%	0.8%	0.7%	0.8%
% of FP17s Relating to Continuations	24	3,706	0.6%	1.0%	1.0%	1.1%
% of Patients satisfied with the dentistry they have received	4	4	N/A	92.7%	92.1%	91.5%
% of Patients satisfied with the time they had to wait for an appointment	4	4	N/A	87.6%	88.3%	87.9%

^{*} This is based on patients treated on this contract for their most recent course of treatment.
Figures in italics indicate the base number of FP17s or Patient Questionnaire responses are less than 100. N/A is shown where the base number of responses is less than 10 during the period. % is calculated as Quantity/Base number*100



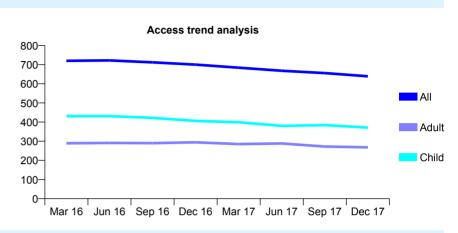
Q64 - Vital Signs At a Glance Contract Report for 912018/0002 - December 2017

Name or company name	MR JC MOORE
Contract type name	GDS Contract
Purpose of contract	General
Contract start date	01/04/2006
Contract end date	

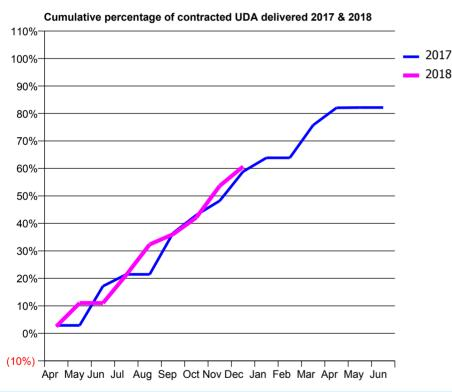
17/18 Contracted general activity (UDA)	1,882
Carry forward general activity (UDA)	0
17/18 Contracted orthodontic activity (UOA)	0
Carry forward orthodontic activity (UOA)	0
Baseline contract value	£40,034.81

ACCESS*

Patients seen in 24 months To		Change since previous quarter
Quarter ending December 2016	700	
Quarter ending March 2017	684	1
Quarter ending June 2017	668	→
Quarter ending September 2017	656	→
Quarter ending December 2017	639	→
Variance since December 2016	(8.7%)	\



ACTIVITY



Adjusted Scheduled Activity (UDA)					
2017	2018				
54	47				
54	208				
323	208				
404	401				
404	609				
687	678				
811	794				
908	1,010				
1,108	1,142				
1,202					
1,202					
1,426					
1,544					
1,546					
1,546					
	2017 54 54 323 404 404 687 811 908 1,108 1,202 1,202 1,426 1,544 1,546				

	Quantity	Base Number	Contract	AT	Region	England
% of FP17s for the same patient ID Re-attending within 3 months - Children	34	485	7.0%	9.2%	11.5%	12.0%
% of FP17s for the same patient ID Re-attending within 3 months - Adults	55	263	20.9%	13.4%	15.8%	15.9%
% of FP17s for the same patient ID Re-attending between 3 & 9 months - Children	309	485	63.7%	61.6%	60.5%	58.0%
% of FP17s for the same patient ID Re-attending between 3 & 9 months - Adults	140	263	53.2%	52.1%	51.8%	50.5%
% of FP17s for Band 1 Urgent Courses	21	680	3.1%	8.0%	9.5%	9.0%
% of FP17s Relating to Free Repair or Replacements	0	680	0.0%	0.8%	0.7%	0.8%
% of FP17s Relating to Continuations	0	680	0.0%	1.0%	1.0%	1.1%
% of Patients satisfied with the dentistry they have received	0	0	N/A	92.7%	92.1%	91.5%
% of Patients satisfied with the time they had to wait for an appointment	0	0	N/A	87.6%	88.3%	87.9%

^{*} This is based on patients treated on this contract for their most recent course of treatment.
Figures in italics indicate the base number of FP17s or Patient Questionnaire responses are less than 100. N/A is shown where the base number of responses is less than 10 during the period. % is calculated as Quantity/Base number*100



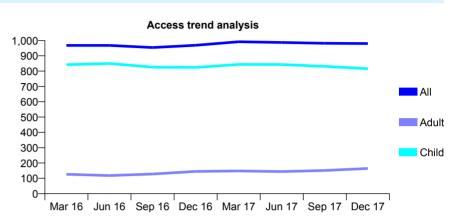
Q64 - Vital Signs At a Glance Contract Report for 914312/0001 - December 2017

Name or company name	MR IP SPEECHLEY
Contract type name	GDS Contract
Purpose of contract	General
Contract start date	01/04/2006
Contract end date	_

17/18 Contracted general activity (UDA)	2,200
Carry forward general activity (UDA)	42
17/18 Contracted orthodontic activity (UOA)	0
Carry forward orthodontic activity (UOA)	0
Baseline contract value	£49,750.61

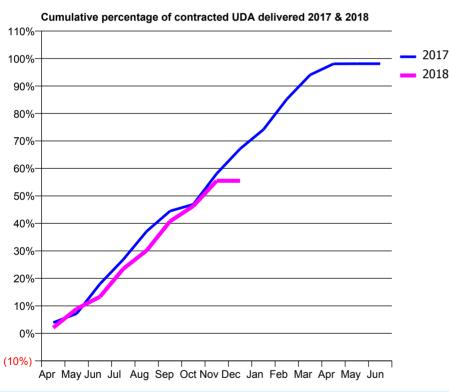
ACCESS*

Patients seen in 24 months	Total	Change since previous quarter
Quarter ending December 2016	969	
Quarter ending March 2017	992	1
Quarter ending June 2017	987	\rightarrow
Quarter ending September 2017	982	\rightarrow
Quarter ending December 2017	980	\rightarrow
Variance since December 2016	1.1%	\rightarrow



2017

ACTIVITY



	Adjusted Scheduled Acti	ivity (UDA)
Month	2017	2018
April	86	45
May	158	196
June	396	293
July	591	517
August	817	663
September	979	896
October	1,033	1,019
November	1,279	1,221
December	1,477	1,221
January	1,631	
February	1,874	_
March	2,069	
April	2,157	
May	2,158	
June	2,158	

	Quantity	Base Number	Contract	AT	Region	England
% of FP17s for the same patient ID Re-attending within 3 months - Children	48	844	5.7%	9.2%	11.5%	12.0%
% of FP17s for the same patient ID Re-attending within 3 months - Adults	0	53	0.0%	13.4%	15.8%	15.9%
% of FP17s for the same patient ID Re-attending between 3 & 9 months - Children	571	844	67.7%	61.6%	60.5%	58.0%
% of FP17s for the same patient ID Re-attending between 3 & 9 months - Adults	43	53	81.1%	52.1%	51.8%	50.5%
% of FP17s for Band 1 Urgent Courses	2	850	0.2%	8.0%	9.5%	9.0%
% of FP17s Relating to Free Repair or Replacements	0	850	0.0%	0.8%	0.7%	0.8%
% of FP17s Relating to Continuations	0	850	0.0%	1.0%	1.0%	1.1%
% of Patients satisfied with the dentistry they have received	10	11	90.9%	92.7%	92.1%	91.5%
% of Patients satisfied with the time they had to wait for an appointment	10	11	90.9%	87.6%	88.3%	87.9%



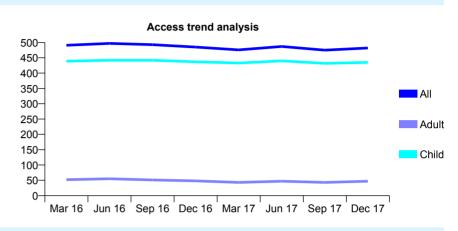
Q64 - Vital Signs At a Glance Contract Report for 914843/0001 - December 2017

Name or company name	MR RM BAKER
Contract type name	GDS Contract
Purpose of contract	General
Contract start date	01/04/2006
Contract end date	

17/18 Contracted general activity (UDA)	1,036
Carry forward general activity (UDA)	0
17/18 Contracted orthodontic activity (UOA)	0
Carry forward orthodontic activity (UOA)	0
Baseline contract value	£27,566.14

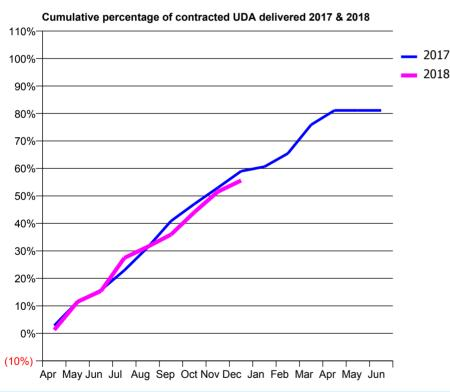
ACCESS*

Patients seen in 24 months	Total	Change since previous quarter
Quarter ending December 2016	485	
Quarter ending March 2017	476	1
Quarter ending June 2017	487	1
Quarter ending September 2017	475	1
Quarter ending December 2017	482	\rightarrow
Variance since December 2016	(0.6%)	\rightarrow



2017

ACTIVITY



	Adjusted Scheduled Activi	ty (UDA)
Month	2017	2018
April	29	13
May	120	119
June	163	160
July	237	284
August	324	326
September	424	372
October	488	457
November	549	534
December	611	576
January	628	
February	678	_
March	786	
April	840	
May	840	
June	840	

4071211						
	Quantity	Base Number	Contract	AT	Region	England
% of FP17s for the same patient ID Re-attending within 3 months - Children	34	429	7.9%	9.2%	11.5%	12.0%
% of FP17s for the same patient ID Re-attending within 3 months - Adults	1	11	9.1%	13.4%	15.8%	15.9%
% of FP17s for the same patient ID Re-attending between 3 & 9 months - Children	178	429	41.5%	61.6%	60.5%	58.0%
% of FP17s for the same patient ID Re-attending between 3 & 9 months - Adults	2	11	18.2%	52.1%	51.8%	50.5%
% of FP17s for Band 1 Urgent Courses	10	406	2.5%	8.0%	9.5%	9.0%
% of FP17s Relating to Free Repair or Replacements	0	406	0.0%	0.8%	0.7%	0.8%
% of FP17s Relating to Continuations	10	406	2.5%	1.0%	1.0%	1.1%
% of Patients satisfied with the dentistry they have received	0	0	N/A	92.7%	92.1%	91.5%
% of Patients satisfied with the time they had to wait for an appointment	0	0	N/A	87.6%	88.3%	87.9%



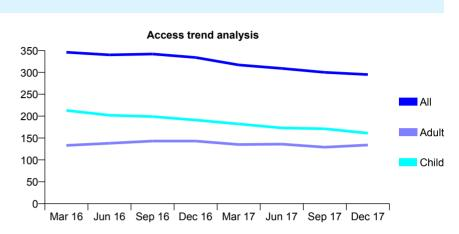
Q64 - Vital Signs At a Glance Contract Report for 915203/0001 - December 2017

Name or company name	MISS SL WATT
Contract type name	GDS Contract
Purpose of contract	General
Contract start date	01/04/2006
Contract end date	_

17/18 Contracted general activity (UDA)	790
Carry forward general activity (UDA)	0
17/18 Contracted orthodontic activity (UOA)	0
Carry forward orthodontic activity (UOA)	0
Baseline contract value	£16,886.54

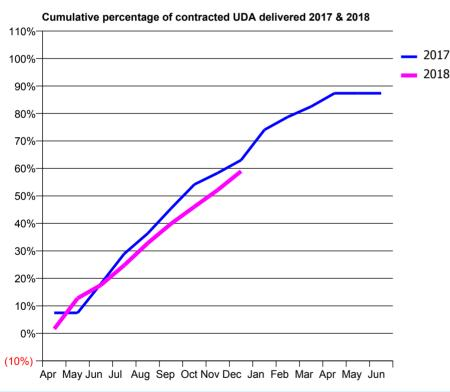
ACCESS*

Patients seen in 24 months	Total	Change since previous quarter
Quarter ending December 2016	334	
Quarter ending March 2017	317	1
Quarter ending June 2017	309	1
Quarter ending September 2017	300	↓
Quarter ending December 2017	295	↓
Variance since December 2016	(11.7%)	Ţ



2017

ACTIVITY



	Adjusted Scheduled Activ	vity (UDA)
Month	2017	2018
April	59	13
May	59	101
June	143	139
July	229	196
August	287	259
September	359	315
October	428	364
November	461	412
December	498	466
January	585	
February	622	
March	652	
April	690	
May	690	
June	690	

Q0712111						
	Quantity	Base Number	Contract	AT	Region	England
% of FP17s for the same patient ID Re-attending within 3 months - Children	14	231	6.1%	9.2%	11.5%	12.0%
% of FP17s for the same patient ID Re-attending within 3 months - Adults	7	93	7.5%	13.4%	15.8%	15.9%
% of FP17s for the same patient ID Re-attending between 3 & 9 months - Children	175	231	75.8%	61.6%	60.5%	58.0%
% of FP17s for the same patient ID Re-attending between 3 & 9 months - Adults	58	93	62.4%	52.1%	51.8%	50.5%
% of FP17s for Band 1 Urgent Courses	0	297	0.0%	8.0%	9.5%	9.0%
% of FP17s Relating to Free Repair or Replacements	0	297	0.0%	0.8%	0.7%	0.8%
% of FP17s Relating to Continuations	8	297	2.7%	1.0%	1.0%	1.1%
% of Patients satisfied with the dentistry they have received	0	0	N/A	92.7%	92.1%	91.5%
% of Patients satisfied with the time they had to wait for an appointment	0	0	N/A	87.6%	88.3%	87.9%

^{*} This is based on patients treated on this contract for their most recent course of treatment.
Figures in italics indicate the base number of FP17s or Patient Questionnaire responses are less than 100. N/A is shown where the base number of responses is less than 10 during the period. % is calculated as Quantity/Base number*100



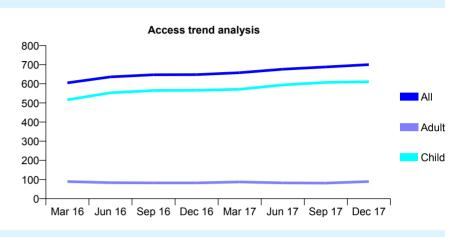
Q64 - Vital Signs At a Glance Contract Report for 917532/0001 - December 2017

Name or company name	MR RD SWINSON
Contract type name	GDS Contract
Purpose of contract	General
Contract start date	01/04/2006
Contract end date	

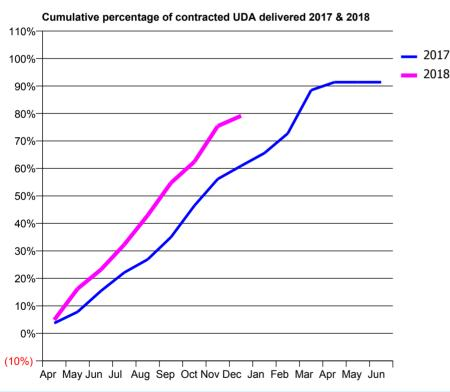
17/18 Contracted general activity (UDA)	1,450
Carry forward general activity (UDA)	0
17/18 Contracted orthodontic activity (UOA)	0
Carry forward orthodontic activity (UOA)	0
Baseline contract value	£33,729.45

ACCESS*

Patients seen in 24 months	Total	Change since previous quarter
Quarter ending December 2016	648	
Quarter ending March 2017	658	\rightarrow
Quarter ending June 2017	676	1
Quarter ending September 2017	688	\rightarrow
Quarter ending December 2017	700	\rightarrow
Variance since December 2016	8.0%	1



ACTIVITY



	Adjusted Scheduled	Activity (UDA)
Month	2017	2018
April	54	71
May	114	235
June	224	336
July	321	468
August	390	623
September	508	794
October	674	905
November	814	1,094
December	883	1,148
January	951	
February	1,055	
March	1,283	
April	1,325	
May	1,325	
June	1,325	

	Quantity	Base Number	Contract	AT	Region	England
% of FP17s for the same patient ID Re-attending within 3 months - Children	46	781	5.9%	9.2%	11.5%	12.0%
% of FP17s for the same patient ID Re-attending within 3 months - Adults	0	26	0.0%	13.4%	15.8%	15.9%
% of FP17s for the same patient ID Re-attending between 3 & 9 months - Children	531	781	68.0%	61.6%	60.5%	58.0%
% of FP17s for the same patient ID Re-attending between 3 & 9 months - Adults	20	26	76.9%	52.1%	51.8%	50.5%
% of FP17s for Band 1 Urgent Courses	13	776	1.7%	8.0%	9.5%	9.0%
% of FP17s Relating to Free Repair or Replacements	0	776	0.0%	0.8%	0.7%	0.8%
% of FP17s Relating to Continuations	0	776	0.0%	1.0%	1.0%	1.1%
% of Patients satisfied with the dentistry they have received	0	0	N/A	92.7%	92.1%	91.5%
% of Patients satisfied with the time they had to wait for an appointment	0	0	N/A	87.6%	88.3%	87.9%

^{*} This is based on patients treated on this contract for their most recent course of treatment.
Figures in italics indicate the base number of FP17s or Patient Questionnaire responses are less than 100. N/A is shown where the base number of responses is less than 10 during the period. % is calculated as Quantity/Base number*100



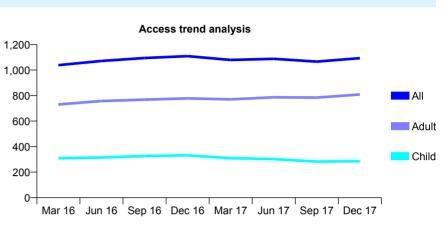
Q64 - Vital Signs At a Glance Contract Report for 917591/0001 - December 2017

Name or company name	MISS JE TIDMARSH
Contract type name	GDS Contract
Purpose of contract	General
Contract start date	01/04/2006
Contract end date	_

17/18 Contracted general activity (UDA)	1,190
Carry forward general activity (UDA)	-4
17/18 Contracted orthodontic activity (UOA)	0
Carry forward orthodontic activity (UOA)	0
Baseline contract value	£28,438.30

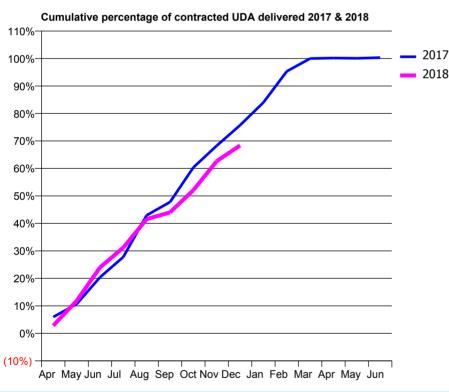
ACCESS*





2017

ACTIVITY



	Adjusted Scheduled Activi	ty (UDA)
Month	2017	2018
April	71	33
May	127	141
June	243	285
July	331	372
August	511	494
September	568	524
October	718	620
November	813	745
December	901	814
January	1,000	
February	1,134	
March	1,190	
April	1,192	
May	1,191	
June	1,194	

4071211						
	Quantity	Base Number	Contract	AT	Region	England
% of FP17s for the same patient ID Re-attending within 3 months - Children	14	273	5.1%	9.2%	11.5%	12.0%
% of FP17s for the same patient ID Re-attending within 3 months - Adults	100	788	12.7%	13.4%	15.8%	15.9%
% of FP17s for the same patient ID Re-attending between 3 & 9 months - Children	139	273	50.9%	61.6%	60.5%	58.0%
% of FP17s for the same patient ID Re-attending between 3 & 9 months - Adults	418	788	53.0%	52.1%	51.8%	50.5%
% of FP17s for Band 1 Urgent Courses	38	474	8.0%	8.0%	9.5%	9.0%
% of FP17s Relating to Free Repair or Replacements	4	474	0.8%	0.8%	0.7%	0.8%
% of FP17s Relating to Continuations	2	474	0.4%	1.0%	1.0%	1.1%
% of Patients satisfied with the dentistry they have received	0	1	N/A	92.7%	92.1%	91.5%
% of Patients satisfied with the time they had to wait for an appointment	0	1	N/A	87.6%	88.3%	87.9%

^{*} This is based on patients treated on this contract for their most recent course of treatment.
Figures in italics indicate the base number of FP17s or Patient Questionnaire responses are less than 100. N/A is shown where the base number of responses is less than 10 during the period. % is calculated as Quantity/Base number*100



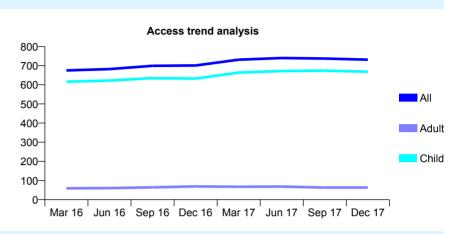
Q64 - Vital Signs At a Glance Contract Report for 917869/0001 - December 2017

Name or company name	MR PM MCVEIGH
Contract type name	GDS Contract
Purpose of contract	General
Contract start date	01/04/2006
Contract end date	

17/18 Contracted general activity (UDA)	2,100
Carry forward general activity (UDA)	66
17/18 Contracted orthodontic activity (UOA)	0
Carry forward orthodontic activity (UOA)	0
Baseline contract value	£43,803.33

ACCESS*

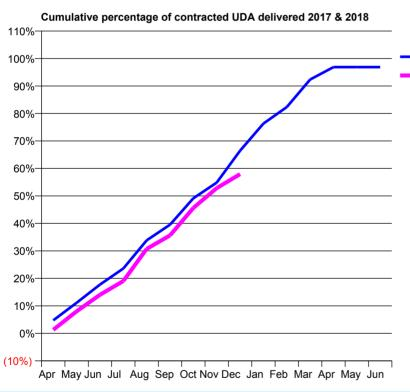
Patients seen in 24 months	Total	Change since previous quarter
Quarter ending December 2016	701	
Quarter ending March 2017	731	1
Quarter ending June 2017	740	\rightarrow
Quarter ending September 2017	737	\rightarrow
Quarter ending December 2017	731	\rightarrow
Variance since December 2016	4.3%	↑



2017

2018

ACTIVITY



Adjusted Scheduled Activity (UDA			
Month	2017	2018	
April	100	27	
May	233	168	
June	373	295	
July	496	400	
August	711	645	
September	830	748	
October	1,032	959	
November	1,152	1,110	
December	1,395	1,217	
January	1,603		
February	1,729	_	
March	1,939		
April	2,034		
May	2,034		
June	2,034		

4071211						
	Quantity	Base Number	Contract	AT	Region	England
% of FP17s for the same patient ID Re-attending within 3 months - Children	48	853	5.6%	9.2%	11.5%	12.0%
% of FP17s for the same patient ID Re-attending within 3 months - Adults	0	0	N/A	13.4%	15.8%	15.9%
% of FP17s for the same patient ID Re-attending between 3 & 9 months - Children	633	853	74.2%	61.6%	60.5%	58.0%
% of FP17s for the same patient ID Re-attending between 3 & 9 months - Adults	0	0	N/A	52.1%	51.8%	50.5%
% of FP17s for Band 1 Urgent Courses	29	798	3.6%	8.0%	9.5%	9.0%
% of FP17s Relating to Free Repair or Replacements	0	798	0.0%	0.8%	0.7%	0.8%
% of FP17s Relating to Continuations	0	798	0.0%	1.0%	1.0%	1.1%
% of Patients satisfied with the dentistry they have received	0	0	N/A	92.7%	92.1%	91.5%
% of Patients satisfied with the time they had to wait for an appointment	0	0	N/A	87.6%	88.3%	87.9%

^{*} This is based on patients treated on this contract for their most recent course of treatment.
Figures in italics indicate the base number of FP17s or Patient Questionnaire responses are less than 100. N/A is shown where the base number of responses is less than 10 during the period. % is calculated as Quantity/Base number*100



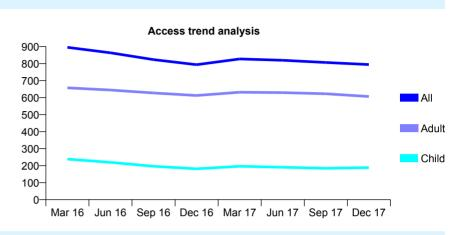
Q64 - Vital Signs At a Glance Contract Report for 918636/0001 - December 2017

Name or company name	MR KH GEORGE
Contract type name	GDS Contract
Purpose of contract	General
Contract start date	01/04/2006
Contract end date	

17/18 Contracted general activity (UDA)	2,646
Carry forward general activity (UDA)	-9
17/18 Contracted orthodontic activity (UOA)	0
Carry forward orthodontic activity (UOA)	0
Baseline contract value	£62,118.34

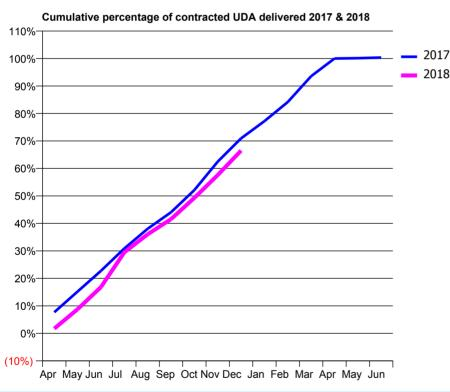
ACCESS*

Patients seen in 24 months	Total	Change since previous quarter
Quarter ending December 2016	793	
Quarter ending March 2017	827	1
Quarter ending June 2017	819	\rightarrow
Quarter ending September 2017	806	1
Quarter ending December 2017	794	1
Variance since December 2016	0.1%	\rightarrow



2017

ACTIVITY



Adjusted Scheduled Activity (UDA			
Month	2017	2018	
April	203	46	
May	403	233	
June	602	446	
July	817	780	
August	1,007	954	
September	1,166	1,099	
October	1,380	1,305	
November	1,653	1,524	
December	1,877	1,760	
January	2,043		
February	2,227	_	
March	2,475		
April	2,646		
May	2,649		
June	2,655		

4071211						
	Quantity	Base Number	Contract	AT	Region	England
% of FP17s for the same patient ID Re-attending within 3 months - Children	27	246	11.0%	9.2%	11.5%	12.0%
% of FP17s for the same patient ID Re-attending within 3 months - Adults	151	753	20.1%	13.4%	15.8%	15.9%
% of FP17s for the same patient ID Re-attending between 3 & 9 months - Children	135	246	54.9%	61.6%	60.5%	58.0%
% of FP17s for the same patient ID Re-attending between 3 & 9 months - Adults	391	753	51.9%	52.1%	51.8%	50.5%
% of FP17s for Band 1 Urgent Courses	88	913	9.6%	8.0%	9.5%	9.0%
% of FP17s Relating to Free Repair or Replacements	6	913	0.7%	0.8%	0.7%	0.8%
% of FP17s Relating to Continuations	4	913	0.4%	1.0%	1.0%	1.1%
% of Patients satisfied with the dentistry they have received	5	5	N/A	92.7%	92.1%	91.5%
% of Patients satisfied with the time they had to wait for an appointment	5	5	N/A	87.6%	88.3%	87.9%



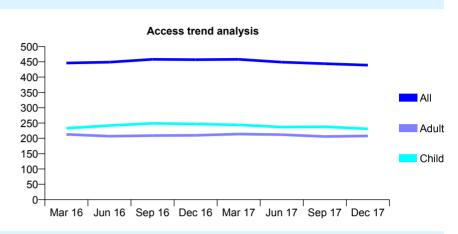
Q64 - Vital Signs At a Glance Contract Report for 919748/0001 - December 2017

Name or company name	MR RJ SMILLIE
Contract type name	GDS Contract
Purpose of contract	General
Contract start date	01/04/2006
Contract end date	

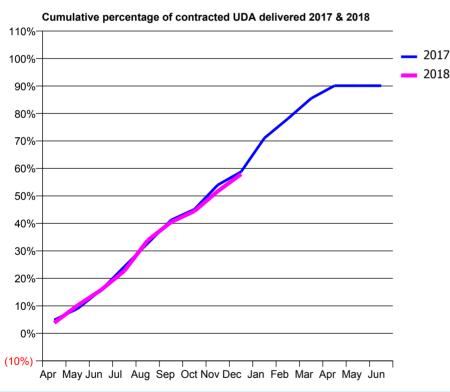
17/18 Contracted general activity (UDA)	2,240
Carry forward general activity (UDA)	0
17/18 Contracted orthodontic activity (UOA)	0
Carry forward orthodontic activity (UOA)	0
Baseline contract value	£52,858.72

ACCESS*

Patients seen in 24 months	Total	Change since previous quarter
Quarter ending December 2016	457	
Quarter ending March 2017	458	\rightarrow
Quarter ending June 2017	449	→
Quarter ending September 2017	444	→
Quarter ending December 2017	439	→
Variance since December 2016	(3.9%)	\



ACTIVITY



Adjusted Scheduled Activity (UD			
Month	2017	2018	
April	109	86	
May	202	228	
June	352	353	
July	544	509	
August	733	758	
September	923	906	
October	1,011	996	
November	1,209	1,158	
December	1,317	1,297	
January	1,592		
February	1,749	_	
March	1,915		
April	2,018		
May	2,018		
June	2,018		

COALITI						
	Quantity	Base Number	Contract	AT	Region	England
% of FP17s for the same patient ID Re-attending within 3 months - Children	18	293	6.1%	9.2%	11.5%	12.0%
% of FP17s for the same patient ID Re-attending within 3 months - Adults	51	241	21.2%	13.4%	15.8%	15.9%
% of FP17s for the same patient ID Re-attending between 3 & 9 months - Children	207	293	70.6%	61.6%	60.5%	58.0%
% of FP17s for the same patient ID Re-attending between 3 & 9 months - Adults	140	241	58.1%	52.1%	51.8%	50.5%
% of FP17s for Band 1 Urgent Courses	1	500	0.2%	8.0%	9.5%	9.0%
% of FP17s Relating to Free Repair or Replacements	0	500	0.0%	0.8%	0.7%	0.8%
% of FP17s Relating to Continuations	0	500	0.0%	1.0%	1.0%	1.1%
% of Patients satisfied with the dentistry they have received	1	1	N/A	92.7%	92.1%	91.5%
% of Patients satisfied with the time they had to wait for an appointment	1	1	N/A	87.6%	88.3%	87.9%

^{*} This is based on patients treated on this contract for their most recent course of treatment.
Figures in italics indicate the base number of FP17s or Patient Questionnaire responses are less than 100. N/A is shown where the base number of responses is less than 10 during the period. % is calculated as Quantity/Base number*100



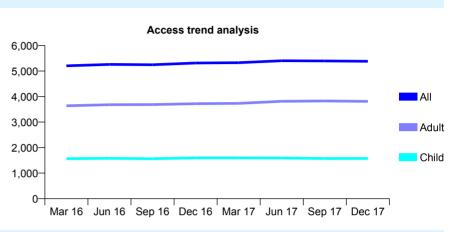
Q64 - Vital Signs At a Glance Contract Report for 921092/0001 - December 2017

Name or company name	MR AM WILSON
Contract type name	GDS Contract
Purpose of contract	General
Contract start date	01/04/2006
Contract end date	

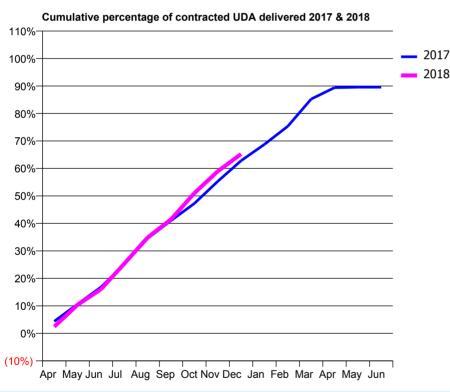
17/18 Contracted general activity (UDA)	12,500
Carry forward general activity (UDA)	0
17/18 Contracted orthodontic activity (UOA)	0
Carry forward orthodontic activity (UOA)	0
Baseline contract value	£299,007.42

ACCESS*





ACTIVITY



Adjusted Scheduled Activity (UD				
Month	2017	2018		
April	547	304		
May	1,334	1,301		
June	2,103	2,007		
July	3,140	3,170		
August	4,317	4,364		
September	5,129	5,184		
October	5,906	6,378		
November	6,913	7,370		
December	7,852	8,156		
January	8,594			
February	9,418			
March	10,654			
April	11,173			
May	11,195			
June	11,196			

QUALITY

40.12.1						
	Quantity	Base Number	Contract	AT	Region	England
% of FP17s for the same patient ID Re-attending within 3 months - Children	132	1,845	7.2%	9.2%	11.5%	12.0%
% of FP17s for the same patient ID Re-attending within 3 months - Adults	662	4,373	15.1%	13.4%	15.8%	15.9%
% of FP17s for the same patient ID Re-attending between 3 & 9 months - Children	1,132	1,845	61.4%	61.6%	60.5%	58.0%
% of FP17s for the same patient ID Re-attending between 3 & 9 months - Adults	2,528	4,373	57.8%	52.1%	51.8%	50.5%
% of FP17s for Band 1 Urgent Courses	368	4,947	7.4%	8.0%	9.5%	9.0%
% of FP17s Relating to Free Repair or Replacements	37	4,947	0.7%	0.8%	0.7%	0.8%
% of FP17s Relating to Continuations	39	4,947	0.8%	1.0%	1.0%	1.1%
% of Patients satisfied with the dentistry they have received	10	11	90.9%	92.7%	92.1%	91.5%
% of Patients satisfied with the time they had to wait for an appointment	10	11	90.9%	87.6%	88.3%	87.9%

^{*} This is based on patients treated on this contract for their most recent course of treatment.

Figures in italics indicate the base number of FP17s or Patient Questionnaire responses are less than 100. N/A is shown where the base number of responses is less than 10 during the period. % is calculated as Quantity/Base number*100



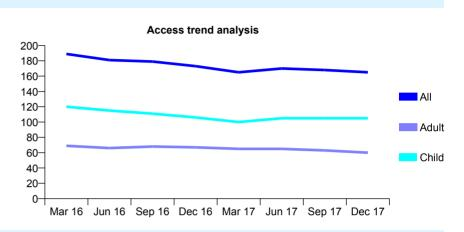
Q64 - Vital Signs At a Glance Contract Report for 923257/0002 - December 2017

Name or company name	MISS LD BREEZE
Contract type name	GDS Contract
Purpose of contract	General
Contract start date	08/05/2007
Contract end date	

17/18 Contracted general activity (UDA)	400
Carry forward general activity (UDA)	6
17/18 Contracted orthodontic activity (UOA)	0
Carry forward orthodontic activity (UOA)	0
Baseline contract value	£11,377.26

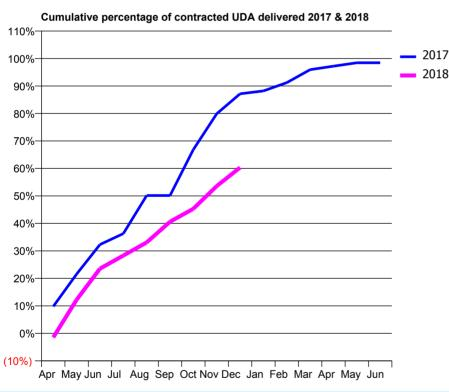
ACCESS*

Patients seen in 24 months	Total	Change since previous quarter
Quarter ending December 2016	173	
Quarter ending March 2017	165	1
Quarter ending June 2017	170	1
Quarter ending September 2017	168	→
Quarter ending December 2017	165	→
Variance since December 2016	(4.6%)	1



2017

ACTIVITY



Adjusted Scheduled Activity (UDA				
Month	2017	2018		
April	39	-6		
May	86	49		
June	129	94		
July	145	113		
August	201	132		
September	201	162		
October	268	181		
November	320	214		
December	349	241		
January	353			
February	365			
March	384			
April	389			
May	394			
June	394			

	Quantity	Base Number	Contract	AT	Region	England
% of FP17s for the same patient ID Re-attending within 3 months - Children	4	122	3.3%	9.2%	11.5%	12.0%
% of FP17s for the same patient ID Re-attending within 3 months - Adults	5	47	10.6%	13.4%	15.8%	15.9%
% of FP17s for the same patient ID Re-attending between 3 & 9 months - Children	66	122	54.1%	61.6%	60.5%	58.0%
% of FP17s for the same patient ID Re-attending between 3 & 9 months - Adults	25	47	53.2%	52.1%	51.8%	50.5%
% of FP17s for Band 1 Urgent Courses	2	163	1.2%	8.0%	9.5%	9.0%
% of FP17s Relating to Free Repair or Replacements	0	163	0.0%	0.8%	0.7%	0.8%
% of FP17s Relating to Continuations	0	163	0.0%	1.0%	1.0%	1.1%
% of Patients satisfied with the dentistry they have received	0	0	N/A	92.7%	92.1%	91.5%
% of Patients satisfied with the time they had to wait for an appointment	0	0	N/A	87.6%	88.3%	87.9%

^{*} This is based on patients treated on this contract for their most recent course of treatment.
Figures in italics indicate the base number of FP17s or Patient Questionnaire responses are less than 100. N/A is shown where the base number of responses is less than 10 during the period. % is calculated as Quantity/Base number*100



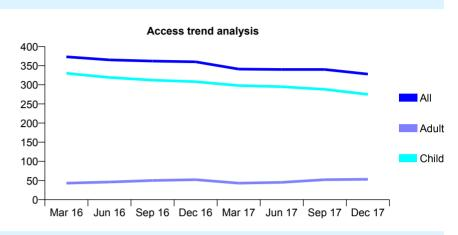
Q64 - Vital Signs At a Glance Contract Report for 933082/0001 - December 2017

Name or company name	MR RJ ELSEY
Contract type name	GDS Contract
Purpose of contract	General
Contract start date	01/04/2006
Contract end date	

17/18 Contracted general activity (UDA)	625
Carry forward general activity (UDA)	0
17/18 Contracted orthodontic activity (UOA)	0
Carry forward orthodontic activity (UOA)	0
Baseline contract value	£14,119.28

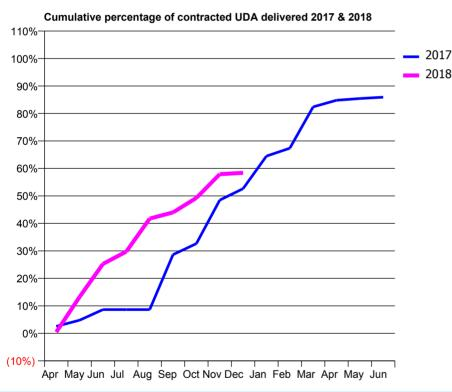
ACCESS*

Patients seen in 24 months	Total	Change since previous quarter
Quarter ending December 2016	360	
Quarter ending March 2017	341	1
Quarter ending June 2017	340	\rightarrow
Quarter ending September 2017	340	\rightarrow
Quarter ending December 2017	328	1
Variance since December 2016	(8.9%)	1



2017

ACTIVITY



	Adjusted Scheduled Activity (UDA)		
Month	2017	2018	
April	16	3	
May	30	83	
June	54	158	
July	54	186	
August	54	261	
September	179	275	
October	204	308	
November	303	362	
December	329	365	
January	403		
February	421	_	
March	515		
April	530		
May	534		
June	537		

Q0/12.1.						
	Quantity	Base Number	Contract	AT	Region	England
% of FP17s for the same patient ID Re-attending within 3 months - Children	21	287	7.3%	9.2%	11.5%	12.0%
% of FP17s for the same patient ID Re-attending within 3 months - Adults	0	13	0.0%	13.4%	15.8%	15.9%
% of FP17s for the same patient ID Re-attending between 3 & 9 months - Children	177	287	61.7%	61.6%	60.5%	58.0%
% of FP17s for the same patient ID Re-attending between 3 & 9 months - Adults	6	13	46.2%	52.1%	51.8%	50.5%
% of FP17s for Band 1 Urgent Courses	0	286	0.0%	8.0%	9.5%	9.0%
% of FP17s Relating to Free Repair or Replacements	0	286	0.0%	0.8%	0.7%	0.8%
% of FP17s Relating to Continuations	0	286	0.0%	1.0%	1.0%	1.1%
% of Patients satisfied with the dentistry they have received	1	1	N/A	92.7%	92.1%	91.5%
% of Patients satisfied with the time they had to wait for an appointment	1	1	N/A	87.6%	88.3%	87.9%

^{*} This is based on patients treated on this contract for their most recent course of treatment.
Figures in italics indicate the base number of FP17s or Patient Questionnaire responses are less than 100. N/A is shown where the base number of responses is less than 10 during the period. % is calculated as Quantity/Base number*100

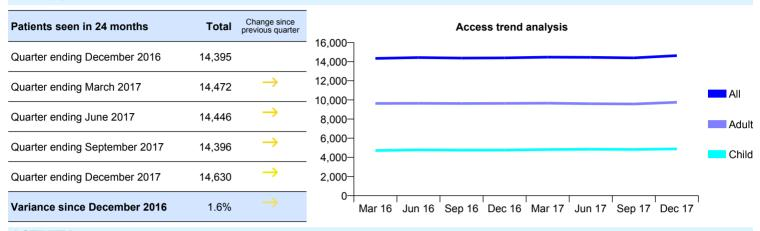


Q64 - Vital Signs At a Glance Contract Report for 936944/0001 - December 2017

Name or company name	MRS S IRAVANI
Contract type name	GDS Contract
Purpose of contract	General
Contract start date	01/04/2006
Contract end date	

17/18 Contracted general activity (UDA)	37,752
Carry forward general activity (UDA)	158
17/18 Contracted orthodontic activity (UOA)	0
Carry forward orthodontic activity (UOA)	0
Baseline contract value	£1,050,554.99

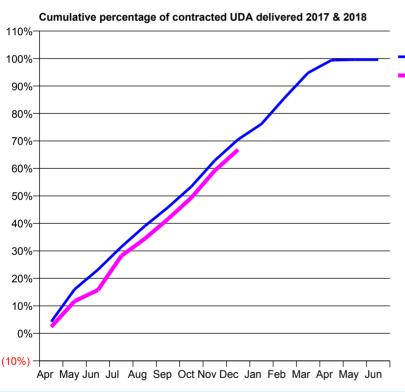
ACCESS*



2017

2018

ACTIVITY



	Adjusted Scheduled Activity (UDA)		
Month	2017	2018	
April	1,605	890	
May	6,047	4,420	
June	8,750	5,949	
July	11,879	10,636	
August	14,717	12,977	
September	17,311	15,707	
October	20,169	18,637	
November	23,739	22,352	
December	26,625	25,221	
January	28,751		
February	32,382		
March	35,790		
April	37,517		
May	37,591		
June	37,594		

COALITI						
	Quantity	Base Number	Contract	AT	Region	England
% of FP17s for the same patient ID Re-attending within 3 months - Children	402	5,457	7.4%	9.2%	11.5%	12.0%
% of FP17s for the same patient ID Re-attending within 3 months - Adults	1,322	10,726	12.3%	13.4%	15.8%	15.9%
% of FP17s for the same patient ID Re-attending between 3 & 9 months - Children	3,566	5,457	65.3%	61.6%	60.5%	58.0%
% of FP17s for the same patient ID Re-attending between 3 & 9 months - Adults	6,790	10,726	63.3%	52.1%	51.8%	50.5%
% of FP17s for Band 1 Urgent Courses	1,067	15,272	7.0%	8.0%	9.5%	9.0%
% of FP17s Relating to Free Repair or Replacements	73	15,272	0.5%	0.8%	0.7%	0.8%
% of FP17s Relating to Continuations	254	15,272	1.7%	1.0%	1.0%	1.1%
% of Patients satisfied with the dentistry they have received	24	25	96.0%	92.7%	92.1%	91.5%
% of Patients satisfied with the time they had to wait for an appointment	24	25	96.0%	87.6%	88.3%	87.9%

^{*} This is based on patients treated on this contract for their most recent course of treatment.
Figures in italics indicate the base number of FP17s or Patient Questionnaire responses are less than 100. N/A is shown where the base number of responses is less than 10 during the period. % is calculated as Quantity/Base number*100



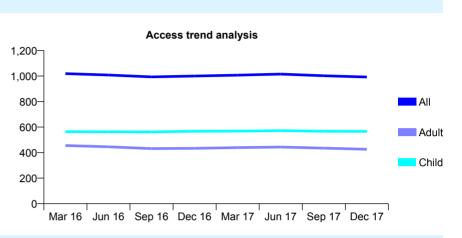
Q64 - Vital Signs At a Glance Contract Report for 944947/0001 - December 2017

Name or company name	MR PA SHOEBRIDGE
Contract type name	GDS Contract
Purpose of contract	General
Contract start date	01/04/2006
Contract end date	_

17/18 Contracted general activity (UDA)	2,703
Carry forward general activity (UDA)	31
17/18 Contracted orthodontic activity (UOA)	0
Carry forward orthodontic activity (UOA)	0
Baseline contract value	£60.316.36

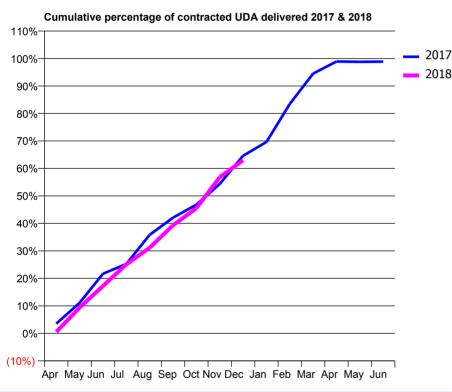
ACCESS*





2017

ACTIVITY



	Adjusted Scheduled Acti	ivity (UDA)
Month	2017	2018
April	95	14
May	300	253
June	586	465
July	682	679
August	969	842
September	1,137	1,063
October	1,266	1,231
November	1,469	1,536
December	1,746	1,703
January	1,882	
February	2,256	
March	2,555	
April	2,673	
May	2,670	
June	2,672	

40712111						
	Quantity	Base Number	Contract	AT	Region	England
% of FP17s for the same patient ID Re-attending within 3 months - Children	85	742	11.5%	9.2%	11.5%	12.0%
% of FP17s for the same patient ID Re-attending within 3 months - Adults	35	341	10.3%	13.4%	15.8%	15.9%
% of FP17s for the same patient ID Re-attending between 3 & 9 months - Children	478	742	64.4%	61.6%	60.5%	58.0%
% of FP17s for the same patient ID Re-attending between 3 & 9 months - Adults	177	341	51.9%	52.1%	51.8%	50.5%
% of FP17s for Band 1 Urgent Courses	44	1,022	4.3%	8.0%	9.5%	9.0%
% of FP17s Relating to Free Repair or Replacements	0	1,022	0.0%	0.8%	0.7%	0.8%
% of FP17s Relating to Continuations	2	1,022	0.2%	1.0%	1.0%	1.1%
% of Patients satisfied with the dentistry they have received	4	4	N/A	92.7%	92.1%	91.5%
% of Patients satisfied with the time they had to wait for an appointment	4	4	N/A	87.6%	88.3%	87.9%

^{*} This is based on patients treated on this contract for their most recent course of treatment.
Figures in italics indicate the base number of FP17s or Patient Questionnaire responses are less than 100. N/A is shown where the base number of responses is less than 10 during the period. % is calculated as Quantity/Base number*100



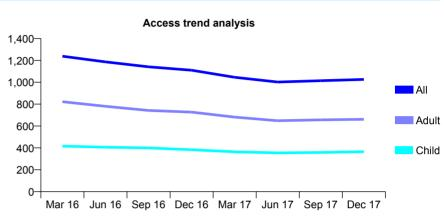
Q64 - Vital Signs At a Glance Contract Report for 963194/0001 - December 2017

Name or company name	MR TO BAALACK
Contract type name	GDS Contract
Purpose of contract	General
Contract start date	22/12/2011
Contract end date	

17/18 Contracted general activity (UDA)	3,906
Carry forward general activity (UDA)	-11
17/18 Contracted orthodontic activity (UOA)	0
Carry forward orthodontic activity (UOA)	0
Baseline contract value	£101,314.56

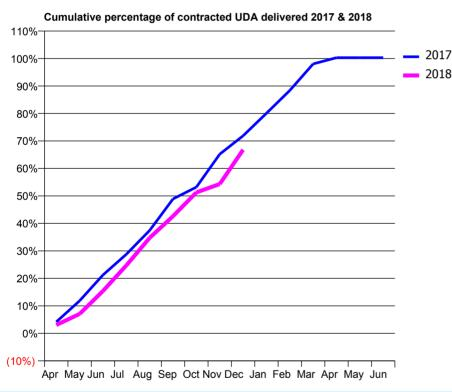
ACCESS*





2017

ACTIVITY



	Adjusted Scheduled Act	ivity (UDA)
Month	2017	2018
April	163	119
May	463	277
June	830	603
July	1,124	965
August	1,463	1,358
September	1,910	1,665
October	2,078	2,004
November	2,546	2,122
December	2,807	2,609
January	3,127	
February	3,451	
March	3,829	
April	3,917	
May	3,917	
June	3,917	

44.						
	Quantity	Base Number	Contract	AT	Region	England
% of FP17s for the same patient ID Re-attending within 3 months - Children	25	410	6.1%	9.2%	11.5%	12.0%
% of FP17s for the same patient ID Re-attending within 3 months - Adults	128	715	17.9%	13.4%	15.8%	15.9%
% of FP17s for the same patient ID Re-attending between 3 & 9 months - Children	282	410	68.8%	61.6%	60.5%	58.0%
% of FP17s for the same patient ID Re-attending between 3 & 9 months - Adults	411	715	57.5%	52.1%	51.8%	50.5%
% of FP17s for Band 1 Urgent Courses	82	1,076	7.6%	8.0%	9.5%	9.0%
% of FP17s Relating to Free Repair or Replacements	1	1,076	0.1%	0.8%	0.7%	0.8%
% of FP17s Relating to Continuations	2	1,076	0.2%	1.0%	1.0%	1.1%
% of Patients satisfied with the dentistry they have received	2	2	N/A	92.7%	92.1%	91.5%
% of Patients satisfied with the time they had to wait for an appointment	2	2	N/A	87.6%	88.3%	87.9%

^{*} This is based on patients treated on this contract for their most recent course of treatment.



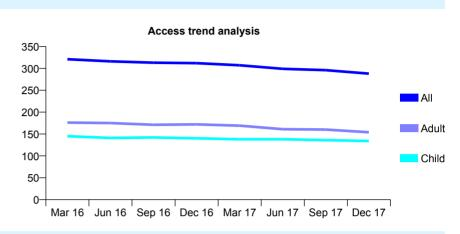
Q64 - Vital Signs At a Glance Contract Report for 982733/0001 - December 2017

Name or company name	MR SL PIMM
Contract type name	GDS Contract
Purpose of contract	General
Contract start date	01/04/2006
Contract end date	_

17/18 Contracted general activity (UDA)	870
Carry forward general activity (UDA)	0
17/18 Contracted orthodontic activity (UOA)	0
Carry forward orthodontic activity (UOA)	0
Baseline contract value	£20,167.97

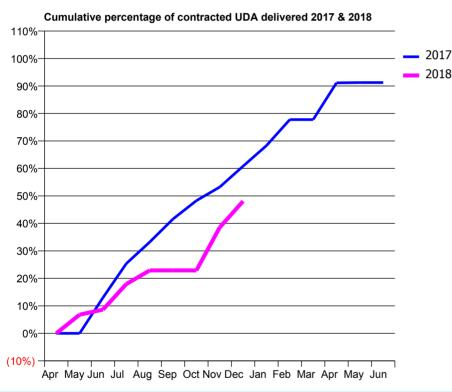
ACCESS*

Patients seen in 24 months	Total	Change since previous quarter
Quarter ending December 2016	312	
Quarter ending March 2017	307	1
Quarter ending June 2017	299	\
Quarter ending September 2017	296	\
Quarter ending December 2017	288	\
Variance since December 2016	(7.7%)	\



2017

ACTIVITY



Adjusted Scheduled Activity (UDA)				
Month	2017	2018		
April	0	0		
May	0	59		
June	113	75		
July	221	156		
August	289	199		
September	362	199		
October	420	199		
November	463	335		
December	529	418		
January	594			
February	677			
March	677			
April	793			
May	794			
June	794			

	Quantity	Base Number	Contract	AT	Region	England
% of FP17s for the same patient ID Re-attending within 3 months - Children	8	176	4.5%	9.2%	11.5%	12.0%
% of FP17s for the same patient ID Re-attending within 3 months - Adults	9	144	6.3%	13.4%	15.8%	15.9%
% of FP17s for the same patient ID Re-attending between 3 & 9 months - Children	126	176	71.6%	61.6%	60.5%	58.0%
% of FP17s for the same patient ID Re-attending between 3 & 9 months - Adults	92	144	63.9%	52.1%	51.8%	50.5%
% of FP17s for Band 1 Urgent Courses	2	280	0.7%	8.0%	9.5%	9.0%
% of FP17s Relating to Free Repair or Replacements	0	280	0.0%	0.8%	0.7%	0.8%
% of FP17s Relating to Continuations	0	280	0.0%	1.0%	1.0%	1.1%
% of Patients satisfied with the dentistry they have received	0	0	N/A	92.7%	92.1%	91.5%
% of Patients satisfied with the time they had to wait for an appointment	0	0	N/A	87.6%	88.3%	87.9%



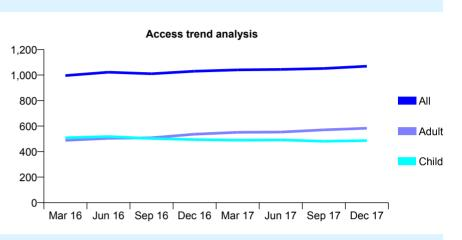
Q64 - Vital Signs At a Glance Contract Report for 989746/0002 - December 2017

Name or company name	MR JJ WATKINS
Contract type name	GDS Contract
Purpose of contract	General
Contract start date	16/12/2007
Contract end date	

17/18 Contracted general activity (UDA)	3,000
Carry forward general activity (UDA)	-60
17/18 Contracted orthodontic activity (UOA)	0
Carry forward orthodontic activity (UOA)	0
Baseline contract value	£64,239.78

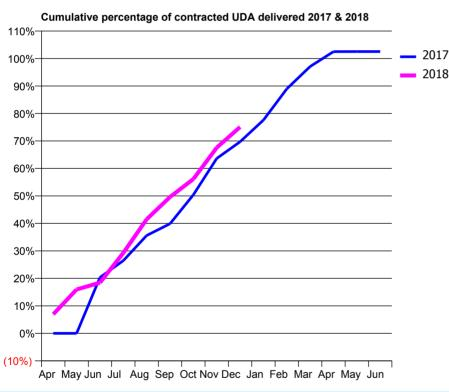
ACCESS*





2017

ACTIVITY



	Adjusted Scheduled Activ	vity (UDA)
Month	2017	2018
April	0	208
May	0	480
June	610	553
July	794	878
August	1,069	1,245
September	1,196	1,489
October	1,512	1,685
November	1,909	2,027
December	2,091	2,252
January	2,328	
February	2,668	
March	2,913	
April	3,075	
May	3,076	
June	3,076	

40.12.1						
	Quantity	Base Number	Contract	AT	Region	England
% of FP17s for the same patient ID Re-attending within 3 months - Children	28	515	5.4%	9.2%	11.5%	12.0%
% of FP17s for the same patient ID Re-attending within 3 months - Adults	195	674	28.9%	13.4%	15.8%	15.9%
% of FP17s for the same patient ID Re-attending between 3 & 9 months - Children	315	515	61.2%	61.6%	60.5%	58.0%
% of FP17s for the same patient ID Re-attending between 3 & 9 months - Adults	328	674	48.7%	52.1%	51.8%	50.5%
% of FP17s for Band 1 Urgent Courses	45	1,112	4.0%	8.0%	9.5%	9.0%
% of FP17s Relating to Free Repair or Replacements	0	1,112	0.0%	0.8%	0.7%	0.8%
% of FP17s Relating to Continuations	0	1,112	0.0%	1.0%	1.0%	1.1%
% of Patients satisfied with the dentistry they have received	0	0	N/A	92.7%	92.1%	91.5%
% of Patients satisfied with the time they had to wait for an appointment	0	0	N/A	87.6%	88.3%	87.9%

^{*} This is based on patients treated on this contract for their most recent course of treatment.

Figures in italics indicate the base number of FP17s or Patient Questionnaire responses are less than 100. N/A is shown where the base number of responses is less than 10 during the period. % is calculated as Quantity/Base number*100

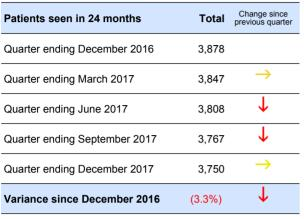


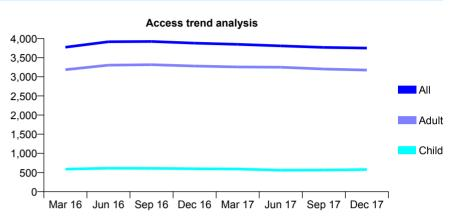
Q64 - Vital Signs At a Glance Contract Report for 995290/0001 - December 2017

Name or company name	MRS O SIVOVA PENEVA
Contract type name	GDS Contract
Purpose of contract	General
Contract start date	01/08/2014
Contract end date	

17/18 Contracted general activity (UDA)	13,403
Carry forward general activity (UDA)	456
17/18 Contracted orthodontic activity (UOA)	0
Carry forward orthodontic activity (UOA)	0
Baseline contract value	£343,252.18

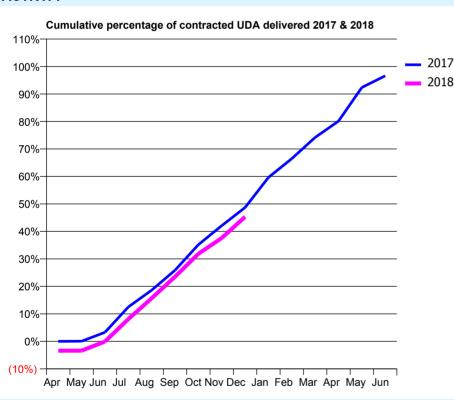
ACCESS*





2017

ACTIVITY



Adjusted Scheduled Activity (UDA		
Month	2017	2018
April	0	-456
May	7	-456
June	441	-13
July	1,678	1,084
August	2,497	2,102
September	3,470	3,153
October	4,716	4,270
November	5,643	5,039
December	6,525	6,073
January	7,993	
February	8,911	
March	9,945	
April	10,738	
May	12,381	
June	12,947	

40712111						
	Quantity	Base Number	Contract	AT	Region	England
% of FP17s for the same patient ID Re-attending within 3 months - Children	50	708	7.1%	9.2%	11.5%	12.0%
% of FP17s for the same patient ID Re-attending within 3 months - Adults	531	3,872	13.7%	13.4%	15.8%	15.9%
% of FP17s for the same patient ID Re-attending between 3 & 9 months - Children	413	708	58.3%	61.6%	60.5%	58.0%
% of FP17s for the same patient ID Re-attending between 3 & 9 months - Adults	2,540	3,872	65.6%	52.1%	51.8%	50.5%
% of FP17s for Band 1 Urgent Courses	132	3,412	3.9%	8.0%	9.5%	9.0%
% of FP17s Relating to Free Repair or Replacements	37	3,412	1.1%	0.8%	0.7%	0.8%
% of FP17s Relating to Continuations	22	3,412	0.6%	1.0%	1.0%	1.1%
% of Patients satisfied with the dentistry they have received	10	11	90.9%	92.7%	92.1%	91.5%
% of Patients satisfied with the time they had to wait for an appointment	10	11	90.9%	87.6%	88.3%	87.9%



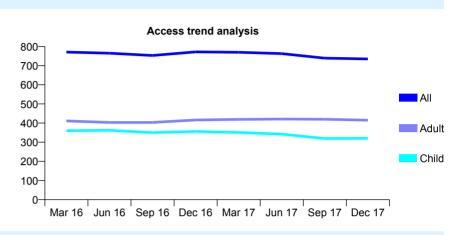
Q64 - Vital Signs At a Glance Contract Report for 997439/0001 - December 2017

Name or company name	Charlton Road Dental Surgery
Contract type name	GDS Contract
Purpose of contract	General
Contract start date	01/04/2006
Contract end date	

17/18 Contracted general activity (UDA)	2,200
Carry forward general activity (UDA)	-44
17/18 Contracted orthodontic activity (UOA)	0
Carry forward orthodontic activity (UOA)	0
Baseline contract value	£47.109.16

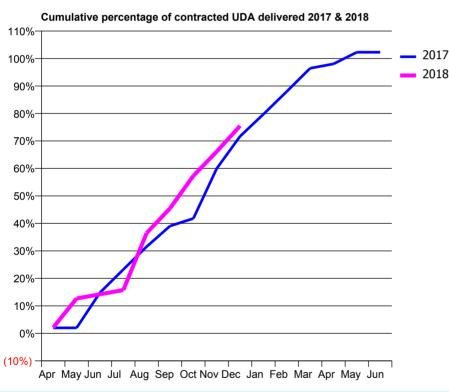
ACCESS*

Patients seen in 24 months	Total	Change since previous quarter
Quarter ending December 2016	772	
Quarter ending March 2017	770	\rightarrow
Quarter ending June 2017	763	\rightarrow
Quarter ending September 2017	739	1
Quarter ending December 2017	735	\rightarrow
Variance since December 2016	(4.8%)	1



2017

ACTIVITY



	Adjusted Scheduled A	ctivity (UDA)
Month	2017	2018
April	44	47
May	44	280
June	326	313
July	511	347
August	694	803
September	859	1,001
October	919	1,261
November	1,319	1,455
December	1,577	1,661
January	1,754	
February	1,936	
March	2,122	
April	2,157	
May	2,250	
June	2,250	

40712111						
	Quantity	Base Number	Contract	AT	Region	England
% of FP17s for the same patient ID Re-attending within 3 months - Children	54	441	12.2%	9.2%	11.5%	12.0%
% of FP17s for the same patient ID Re-attending within 3 months - Adults	69	382	18.1%	13.4%	15.8%	15.9%
% of FP17s for the same patient ID Re-attending between 3 & 9 months - Children	305	441	69.2%	61.6%	60.5%	58.0%
% of FP17s for the same patient ID Re-attending between 3 & 9 months - Adults	216	382	56.5%	52.1%	51.8%	50.5%
% of FP17s for Band 1 Urgent Courses	37	764	4.8%	8.0%	9.5%	9.0%
% of FP17s Relating to Free Repair or Replacements	5	764	0.7%	0.8%	0.7%	0.8%
% of FP17s Relating to Continuations	0	764	0.0%	1.0%	1.0%	1.1%
% of Patients satisfied with the dentistry they have received	0	0	N/A	92.7%	92.1%	91.5%
% of Patients satisfied with the time they had to wait for an appointment	0	0	N/A	87.6%	88.3%	87.9%

^{*} This is based on patients treated on this contract for their most recent course of treatment.
Figures in italics indicate the base number of FP17s or Patient Questionnaire responses are less than 100. N/A is shown where the base number of responses is less than 10 during the period. % is calculated as Quantity/Base number*100



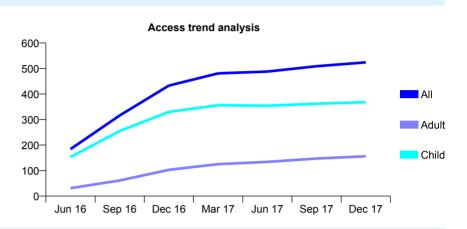
Q65 - Vital Signs At a Glance Contract Report for 100026/0000 - December 2017

Name or company name	Family Dental Practice
Contract type name	GDS Contract
Purpose of contract	General
Contract start date	01/02/2016
Contract end date	

17/18 Contracted general activity (UDA)	1,859
Carry forward general activity (UDA)	-27
17/18 Contracted orthodontic activity (UOA)	0
Carry forward orthodontic activity (UOA)	0
Baseline contract value	£48,063.48

ACCESS*

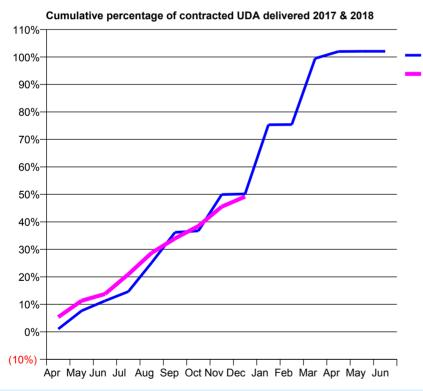
Patients seen in 24 months	Total	Change since previous quarter
Quarter ending December 2016	433	
Quarter ending March 2017	481	1
Quarter ending June 2017	488	\rightarrow
Quarter ending September 2017	509	1
Quarter ending December 2017	524	1
Variance since December 2016	21.0%	1



2017

2018

ACTIVITY



	Adjusted Scheduled Acti	vity (UDA)
Month	2017	2018
April	14	100
May	104	210
June	153	256
July	199	389
August	342	534
September	492	632
October	499	715
November	679	847
December	682	914
January	1,024	
February	1,025	
March	1,352	
April	1,386	
May	1,387	
June	1,387	

	Quantity	Base Number	Contract	AT	Region	England
% of FP17s for the same patient ID Re-attending within 3 months - Children	62	497	12.5%	9.7%	11.5%	12.0%
% of FP17s for the same patient ID Re-attending within 3 months - Adults	12	100	12.0%	14.3%	15.8%	15.9%
% of FP17s for the same patient ID Re-attending between 3 & 9 months - Children	358	497	72.0%	61.5%	60.5%	58.0%
% of FP17s for the same patient ID Re-attending between 3 & 9 months - Adults	48	100	48.0%	52.2%	51.8%	50.5%
% of FP17s for Band 1 Urgent Courses	15	580	2.6%	8.2%	9.5%	9.0%
% of FP17s Relating to Free Repair or Replacements	0	580	0.0%	0.8%	0.7%	0.8%
% of FP17s Relating to Continuations	1	580	0.2%	1.2%	1.0%	1.1%
% of Patients satisfied with the dentistry they have received	1	1	N/A	92.2%	92.1%	91.5%
% of Patients satisfied with the time they had to wait for an appointment	1	1	N/A	89.0%	88.3%	87.9%

^{*} This is based on patients treated on this contract for their most recent course of treatment.
Figures in italics indicate the base number of FP17s or Patient Questionnaire responses are less than 100. N/A is shown where the base number of responses is less than 10 during the period. % is calculated as Quantity/Base number*100



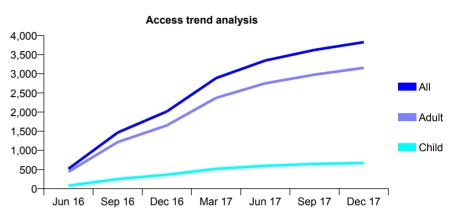
Q65 - Vital Signs At a Glance Contract Report for 100027/0000 - December 2017

Name or company name	Lympsham Dental Partnership
Contract type name	GDS Contract
Purpose of contract	General
Contract start date	01/02/2016
Contract end date	

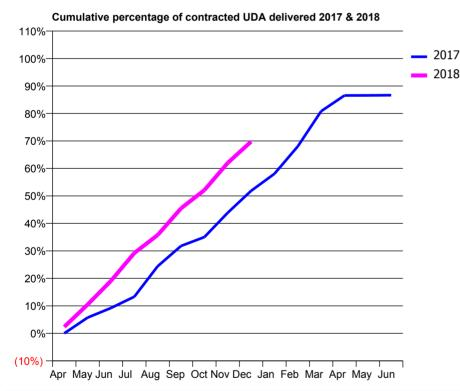
17/18 Contracted general activity (UDA)	13,238
Carry forward general activity (UDA)	0
17/18 Contracted orthodontic activity (UOA)	0
Carry forward orthodontic activity (UOA)	0
Baseline contract value	£307,820.54

ACCESS*

Patients seen in 24 months	Total	Change since previous quarter
Quarter ending December 2016	2,015	
Quarter ending March 2017	2,887	1
Quarter ending June 2017	3,348	1
Quarter ending September 2017	3,623	1
Quarter ending December 2017	3,827	1
Variance since December 2016	89.9%	1



ACTIVITY



	Adjusted Scheduled Activity (UDA)		
Month	2017	2018	
April	0	315	
May	760	1,388	
June	1,223	2,530	
July	1,766	3,870	
August	3,233	4,738	
September	4,210	6,022	
October	4,636	6,900	
November	5,808	8,210	
December	6,864	9,235	
January	7,687		
February	9,005		
March	10,699		
April	11,457		
May	11,462		
June	11,470		
·			

	Quantity	Base Number	Contract	AT	Region	England
% of FP17s for the same patient ID Re-attending within 3 months - Children	56	812	6.9%	9.7%	11.5%	12.0%
% of FP17s for the same patient ID Re-attending within 3 months - Adults	332	3,521	9.4%	14.3%	15.8%	15.9%
% of FP17s for the same patient ID Re-attending between 3 & 9 months - Children	399	812	49.1%	61.5%	60.5%	58.0%
% of FP17s for the same patient ID Re-attending between 3 & 9 months - Adults	1,560	3,521	44.3%	52.2%	51.8%	50.5%
% of FP17s for Band 1 Urgent Courses	278	4,066	6.8%	8.2%	9.5%	9.0%
% of FP17s Relating to Free Repair or Replacements	26	4,066	0.6%	0.8%	0.7%	0.8%
% of FP17s Relating to Continuations	10	4,066	0.2%	1.2%	1.0%	1.1%
% of Patients satisfied with the dentistry they have received	11	11	100.0%	92.2%	92.1%	91.5%
% of Patients satisfied with the time they had to wait for an appointment	10	11	90.9%	89.0%	88.3%	87.9%

^{*} This is based on patients treated on this contract for their most recent course of treatment.
Figures in italics indicate the base number of FP17s or Patient Questionnaire responses are less than 100. N/A is shown where the base number of responses is less than 10 during the period. % is calculated as Quantity/Base number*100



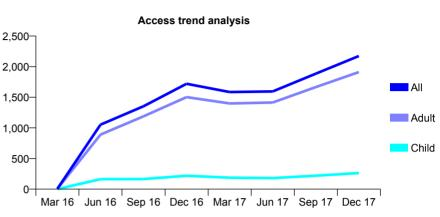
Q65 - Vital Signs At a Glance Contract Report for 100030/0000 - December 2017

	D 1 11 D 11D 1 11
Name or company name	Burnham House Dental Partnership
Contract type name	GDS Contract
Purpose of contract	General
Contract start date	01/02/2016
Contract end date	

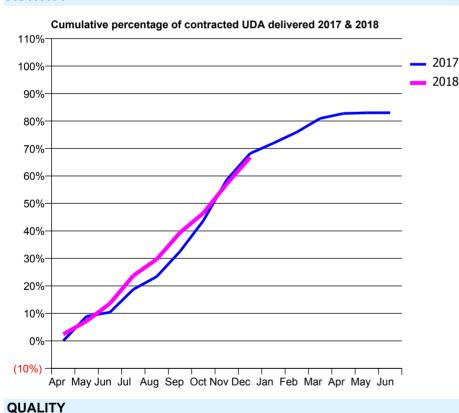
17/18 Contracted general activity (UDA)	8,740
Carry forward general activity (UDA)	0
17/18 Contracted orthodontic activity (UOA)	0
Carry forward orthodontic activity (UOA)	0
Baseline contract value	£165,865.41

ACCESS*





ACTIVITY



	Adjusted Scheduled Ac	tivity (UDA)
Month	2017	2018
April	2	213
May	603	628
June	703	1,192
July	1,264	2,076
August	1,575	2,596
September	2,194	3,445
October	2,949	4,064
November	3,948	4,990
December	4,596	5,837
January	4,848	
February	5,119	
March	5,456	
April	5,577	
May	5,592	
June	5,594	

AT

9.7%

14.3%

Region

11.5%

15.8%

England

12.0%

15.9%

% of FP17s for the same patient ID Re-attending within 3 months - Children162735.9%% of FP17s for the same patient ID Re-attending within 3 months - Adults2932,19113.4%% of FP17s for the same patient ID Re-attending between 3 & 9 months - Children7227326.4%% of FP17s for the same patient ID Re-attending between 3 & 9 months - Adults7072.19132.3%

		, -				
% of FP17s for the same patient ID Re-attending between 3 & 9 months - Children	72	273	26.4%	61.5%	60.5%	58.0%
% of FP17s for the same patient ID Re-attending between 3 & 9 months - Adults	707	2,191	32.3%	52.2%	51.8%	50.5%
% of FP17s for Band 1 Urgent Courses	195	2,390	8.2%	8.2%	9.5%	9.0%
% of FP17s Relating to Free Repair or Replacements	50	2,390	2.1%	0.8%	0.7%	0.8%
% of FP17s Relating to Continuations	25	2,390	1.0%	1.2%	1.0%	1.1%
% of Patients satisfied with the dentistry they have received	3	3	N/A	92.2%	92.1%	91.5%
% of Patients satisfied with the time they had to wait for an appointment	2	3	N/A	89.0%	88.3%	87.9%

^{*} This is based on patients treated on this contract for their most recent course of treatment.
Figures in italics indicate the base number of FP17s or Patient Questionnaire responses are less than 100. N/A is shown where the base number of responses is less than 10 during the period. % is calculated as Quantity/Base number*100



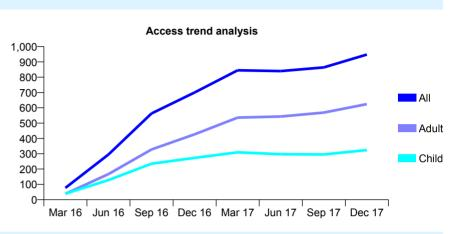
Q65 - Vital Signs At a Glance Contract Report for 100031/0000 - December 2017

Name or company name	Mr RK Hughes
Contract type name	GDS Contract
Purpose of contract	General
Contract start date	10/03/2016
Contract end date	

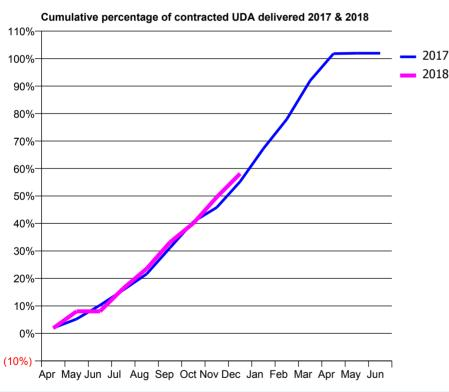
17/18 Contracted general activity (UDA)	2,268
Carry forward general activity (UDA)	-44
17/18 Contracted orthodontic activity (UOA)	0
Carry forward orthodontic activity (UOA)	0
Baseline contract value	£53,368.82

ACCESS*

Patients seen in 24 months	Total	Change since previous quarter
Quarter ending December 2016	700	
Quarter ending March 2017	845	1
Quarter ending June 2017	840	\rightarrow
Quarter ending September 2017	864	1
Quarter ending December 2017	948	1
Variance since December 2016	35.4%	1



ACTIVITY



	Adjusted Scheduled Activ	ity (UDA)
Month	2017	2018
April	45	44
May	119	183
June	233	183
July	359	372
August	491	535
September	707	753
October	921	909
November	1,040	1,125
December	1,253	1,318
January	1,525	
February	1,768	
March	2,086	
April	2,309	
May	2,312	
June	2,312	

	Quantity	Base Number	Contract	AT	Region	England
% of FP17s for the same patient ID Re-attending within 3 months - Children	12	369	3.3%	9.7%	11.5%	12.0%
% of FP17s for the same patient ID Re-attending within 3 months - Adults	90	621	14.5%	14.3%	15.8%	15.9%
% of FP17s for the same patient ID Re-attending between 3 & 9 months - Children	246	369	66.7%	61.5%	60.5%	58.0%
% of FP17s for the same patient ID Re-attending between 3 & 9 months - Adults	351	621	56.5%	52.2%	51.8%	50.5%
% of FP17s for Band 1 Urgent Courses	86	877	9.8%	8.2%	9.5%	9.0%
% of FP17s Relating to Free Repair or Replacements	5	877	0.6%	0.8%	0.7%	0.8%
% of FP17s Relating to Continuations	2	877	0.2%	1.2%	1.0%	1.1%
% of Patients satisfied with the dentistry they have received	0	0	N/A	92.2%	92.1%	91.5%
% of Patients satisfied with the time they had to wait for an appointment	0	0	N/A	89.0%	88.3%	87.9%



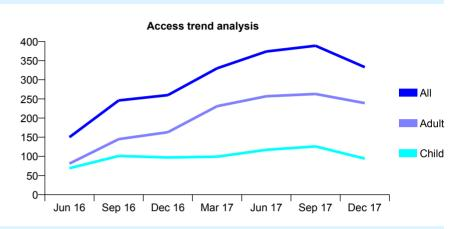
Q65 - Vital Signs At a Glance Contract Report for 100032/0000 - December 2017

Name or company name	Mr RK Hughes
Contract type name	GDS Contract
Purpose of contract	General
Contract start date	10/03/2016
Contract end date	

17/18 Contracted general activity (UDA)	850
Carry forward general activity (UDA)	-10
17/18 Contracted orthodontic activity (UOA)	0
Carry forward orthodontic activity (UOA)	0
Baseline contract value	£17,581.88

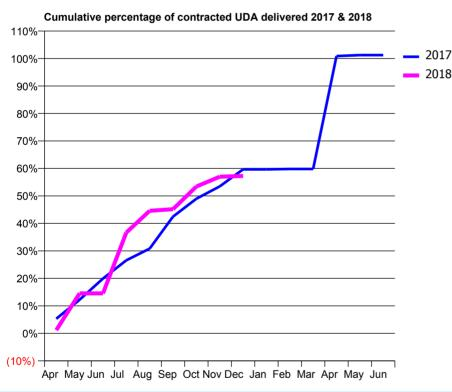
ACCESS*

Patients seen in 24 months	Total	Change since previous quarter
Quarter ending December 2016	260	
Quarter ending March 2017	330	1
Quarter ending June 2017	374	1
Quarter ending September 2017	389	↑
Quarter ending December 2017	333	→
Variance since December 2016	28.1%	1



2017

ACTIVITY



	Adjusted Scheduled Activi	ty (UDA)
Month	2017	2018
April	45	10
May	104	124
June	169	124
July	226	312
August	262	379
September	361	384
October	416	454
November	455	484
December	507	487
January	507	
February	508	_
March	508	
April	857	
May	860	
June	860	

Q0/12.1.						
	Quantity	Base Number	Contract	AT	Region	England
% of FP17s for the same patient ID Re-attending within 3 months - Children	2	148	1.4%	9.7%	11.5%	12.0%
% of FP17s for the same patient ID Re-attending within 3 months - Adults	21	322	6.5%	14.3%	15.8%	15.9%
% of FP17s for the same patient ID Re-attending between 3 & 9 months - Children	52	148	35.1%	61.5%	60.5%	58.0%
% of FP17s for the same patient ID Re-attending between 3 & 9 months - Adults	84	322	26.1%	52.2%	51.8%	50.5%
% of FP17s for Band 1 Urgent Courses	18	311	5.8%	8.2%	9.5%	9.0%
% of FP17s Relating to Free Repair or Replacements	4	311	1.3%	0.8%	0.7%	0.8%
% of FP17s Relating to Continuations	2	311	0.6%	1.2%	1.0%	1.1%
% of Patients satisfied with the dentistry they have received	0	0	N/A	92.2%	92.1%	91.5%
% of Patients satisfied with the time they had to wait for an appointment	0	0	N/A	89.0%	88.3%	87.9%



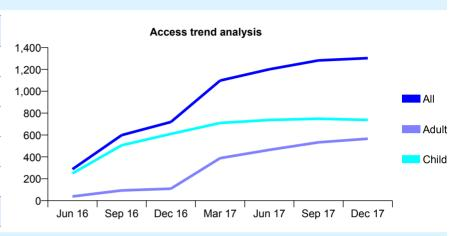
Q65 - Vital Signs At a Glance Contract Report for 100071/0000 - December 2017

Name or company name	Yarde House Partnership
Contract type name	GDS Contract
Purpose of contract	General
Contract start date	24/03/2016
Contract end date	

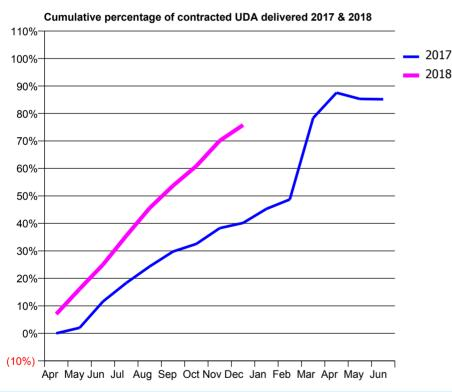
17/18 Contracted general activity (UDA)	2,600
Carry forward general activity (UDA)	0
17/18 Contracted orthodontic activity (UOA)	0
Carry forward orthodontic activity (UOA)	0
Baseline contract value	£64,399.84

ACCESS*

Patients seen in 24 months	Total	Change since previous quarter
Quarter ending December 2016	719	
Quarter ending March 2017	1,098	1
Quarter ending June 2017	1,201	1
Quarter ending September 2017	1,282	1
Quarter ending December 2017	1,303	\rightarrow
Variance since December 2016	81.2%	1



ACTIVITY



Adjusted Scheduled Activity (UDA)		
Month	2017	2018
April	0	183
May	53	420
June	301	650
July	477	924
August	633	1,186
September	774	1,397
October	846	1,583
November	995	1,822
December	1,045	1,971
January	1,178	
February	1,267	
March	2,037	
April	2,276	
May	2,217	
June	2,214	

Q07.2.1 .						
	Quantity	Base Number	Contract	AT	Region	England
% of FP17s for the same patient ID Re-attending within 3 months - Children	32	848	3.8%	9.7%	11.5%	12.0%
% of FP17s for the same patient ID Re-attending within 3 months - Adults	62	577	10.7%	14.3%	15.8%	15.9%
% of FP17s for the same patient ID Re-attending between 3 & 9 months - Children	495	848	58.4%	61.5%	60.5%	58.0%
% of FP17s for the same patient ID Re-attending between 3 & 9 months - Adults	250	577	43.3%	52.2%	51.8%	50.5%
% of FP17s for Band 1 Urgent Courses	64	1,293	4.9%	8.2%	9.5%	9.0%
% of FP17s Relating to Free Repair or Replacements	2	1,293	0.2%	0.8%	0.7%	0.8%
% of FP17s Relating to Continuations	3	1,293	0.2%	1.2%	1.0%	1.1%
% of Patients satisfied with the dentistry they have received	0	0	N/A	92.2%	92.1%	91.5%
% of Patients satisfied with the time they had to wait for an appointment	0	0	N/A	89.0%	88.3%	87.9%

^{*} This is based on patients treated on this contract for their most recent course of treatment.
Figures in italics indicate the base number of FP17s or Patient Questionnaire responses are less than 100. N/A is shown where the base number of responses is less than 10 during the period. % is calculated as Quantity/Base number*100



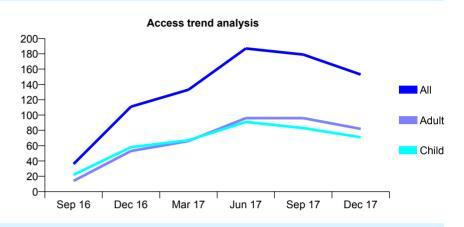
Q65 - Vital Signs At a Glance Contract Report for 100077/0000 - December 2017

Name or company name	Church Road Dental Clinic
Contract type name	GDS Contract
Purpose of contract	General
Contract start date	01/04/2016
Contract end date	

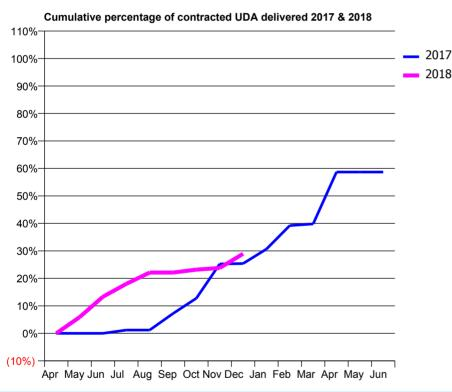
17/18 Contracted general activity (UDA)	660
Carry forward general activity (UDA)	0
17/18 Contracted orthodontic activity (UOA)	0
Carry forward orthodontic activity (UOA)	0
Baseline contract value	£15,475.43

ACCESS*

Patients seen in 24 months	Total	Change since previous quarter
Quarter ending December 2016	111	
Quarter ending March 2017	133	1
Quarter ending June 2017	187	1
Quarter ending September 2017	179	→
Quarter ending December 2017	153	→
Variance since December 2016	37.8%	1



ACTIVITY



	Adjusted Schedul	ed Activity (UDA)
Month	2017	2018
April	0	0
May	0	39
June	0	88
July	8	119
August	8	146
September	48	146
October	85	153
November	169	157
December	170	191
January	205	
February	262	
March	266	
April	392	
May	392	
June	392	

40712111						
	Quantity	Base Number	Contract	AT	Region	England
% of FP17s for the same patient ID Re-attending within 3 months - Children	2	90	2.2%	9.7%	11.5%	12.0%
% of FP17s for the same patient ID Re-attending within 3 months - Adults	0	80	0.0%	14.3%	15.8%	15.9%
% of FP17s for the same patient ID Re-attending between 3 & 9 months - Children	29	90	32.2%	61.5%	60.5%	58.0%
% of FP17s for the same patient ID Re-attending between 3 & 9 months - Adults	18	80	22.5%	52.2%	51.8%	50.5%
% of FP17s for Band 1 Urgent Courses	1	115	0.9%	8.2%	9.5%	9.0%
% of FP17s Relating to Free Repair or Replacements	0	115	0.0%	0.8%	0.7%	0.8%
% of FP17s Relating to Continuations	0	115	0.0%	1.2%	1.0%	1.1%
% of Patients satisfied with the dentistry they have received	0	0	N/A	92.2%	92.1%	91.5%
% of Patients satisfied with the time they had to wait for an appointment	0	0	N/A	89.0%	88.3%	87.9%

^{*} This is based on patients treated on this contract for their most recent course of treatment.
Figures in italics indicate the base number of FP17s or Patient Questionnaire responses are less than 100. N/A is shown where the base number of responses is less than 10 during the period. % is calculated as Quantity/Base number*100



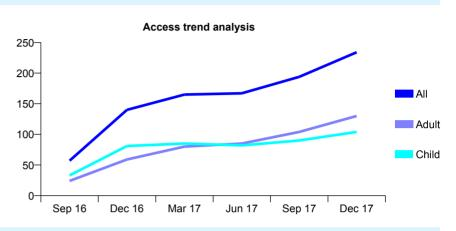
Q65 - Vital Signs At a Glance Contract Report for 100078/0000 - December 2017

Name or company name	Church Road Dental Clinic
Contract type name	GDS Contract
Purpose of contract	General
Contract start date	01/04/2016
Contract end date	

17/18 Contracted general activity (UDA)	900
Carry forward general activity (UDA)	0
17/18 Contracted orthodontic activity (UOA)	0
Carry forward orthodontic activity (UOA)	0
Baseline contract value	£23,241.49

ACCESS*

Patients seen in 24 months	Total	Change since previous quarter
Quarter ending December 2016	140	
Quarter ending March 2017	165	1
Quarter ending June 2017	167	\rightarrow
Quarter ending September 2017	194	1
Quarter ending December 2017	234	1
Variance since December 2016	67.1%	1



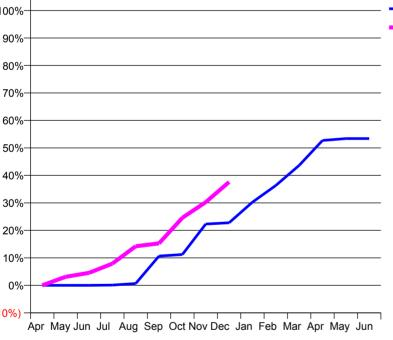
2017

2018

ACTIVITY



Cumulative percentage of contracted UDA delivered 2017 & 2018



	Adjusted Scheduled	Activity (UDA)
Month	2017	2018
April	0	0
May	0	28
June	0	41
July	1	71
August	6	128
September	95	137
October	100	221
November	199	272
December	204	338
January	271	
February	325	
March	390	
April	471	
May	477	
June	477	

Q0/12.1.						
	Quantity	Base Number	Contract	AT	Region	England
% of FP17s for the same patient ID Re-attending within 3 months - Children	3	109	2.8%	9.7%	11.5%	12.0%
% of FP17s for the same patient ID Re-attending within 3 months - Adults	2	107	1.9%	14.3%	15.8%	15.9%
% of FP17s for the same patient ID Re-attending between 3 & 9 months - Children	34	109	31.2%	61.5%	60.5%	58.0%
% of FP17s for the same patient ID Re-attending between 3 & 9 months - Adults	28	107	26.2%	52.2%	51.8%	50.5%
% of FP17s for Band 1 Urgent Courses	2	178	1.1%	8.2%	9.5%	9.0%
% of FP17s Relating to Free Repair or Replacements	1	178	0.6%	0.8%	0.7%	0.8%
% of FP17s Relating to Continuations	0	178	0.0%	1.2%	1.0%	1.1%
% of Patients satisfied with the dentistry they have received	2	2	N/A	92.2%	92.1%	91.5%
% of Patients satisfied with the time they had to wait for an appointment	2	2	N/A	89.0%	88.3%	87.9%

^{*} This is based on patients treated on this contract for their most recent course of treatment.
Figures in italics indicate the base number of FP17s or Patient Questionnaire responses are less than 100. N/A is shown where the base number of responses is less than 10 during the period. % is calculated as Quantity/Base number*100

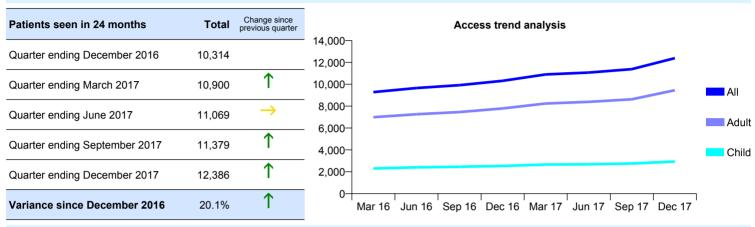


Q65 - Vital Signs At a Glance Contract Report for 101192/0002 - December 2017

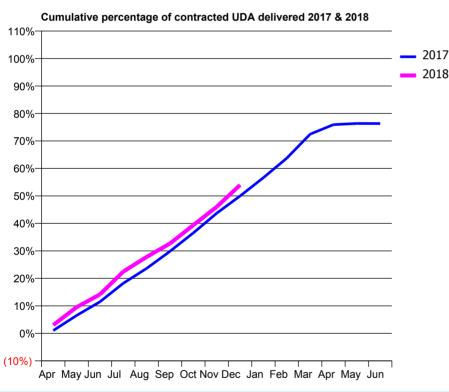
Name or company name	Community Dental Centres Ltd
Contract type name	GDS Contract
Purpose of contract	General
Contract start date	01/04/2006
Contract end date	

17/18 Contracted general activity (UDA)	45,767
Carry forward general activity (UDA)	0
17/18 Contracted orthodontic activity (UOA)	0
Carry forward orthodontic activity (UOA)	0
Baseline contract value	£1.101.297.04

ACCESS*



ACTIVITY



Adjusted Scheduled Ac	tivity (UDA)
2017	2018
476	1,396
2,984	4,361
5,261	6,488
8,348	10,285
10,821	12,728
13,663	14,965
16,731	18,030
20,011	21,072
22,878	24,703
25,922	
29,166	
33,172	
34,759	
34,941	
34,940	
	2017 476 2,984 5,261 8,348 10,821 13,663 16,731 20,011 22,878 25,922 29,166 33,172 34,759 34,941

Q0/12/1						
	Quantity	Base Number	Contract	AT	Region	England
% of FP17s for the same patient ID Re-attending within 3 months - Children	174	3,038	5.7%	9.7%	11.5%	12.0%
% of FP17s for the same patient ID Re-attending within 3 months - Adults	1,100	9,352	11.8%	14.3%	15.8%	15.9%
% of FP17s for the same patient ID Re-attending between 3 & 9 months - Children	1,815	3,038	59.7%	61.5%	60.5%	58.0%
% of FP17s for the same patient ID Re-attending between 3 & 9 months - Adults	4,804	9,352	51.4%	52.2%	51.8%	50.5%
% of FP17s for Band 1 Urgent Courses	781	11,677	6.7%	8.2%	9.5%	9.0%
% of FP17s Relating to Free Repair or Replacements	58	11,677	0.5%	0.8%	0.7%	0.8%
% of FP17s Relating to Continuations	183	11,677	1.6%	1.2%	1.0%	1.1%
% of Patients satisfied with the dentistry they have received	22	23	95.7%	92.2%	92.1%	91.5%
% of Patients satisfied with the time they had to wait for an appointment	21	23	91.3%	89.0%	88.3%	87.9%

^{*} This is based on patients treated on this contract for their most recent course of treatment.
Figures in italics indicate the base number of FP17s or Patient Questionnaire responses are less than 100. N/A is shown where the base number of responses is less than 10 during the period. % is calculated as Quantity/Base number*100



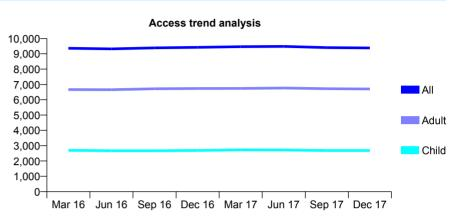
Q65 - Vital Signs At a Glance Contract Report for 101192/0006 - December 2017

Name or company name	Community Dental Centres Ltd
Contract type name	GDS Contract
Purpose of contract	General
Contract start date	01/04/2006
Contract end date	

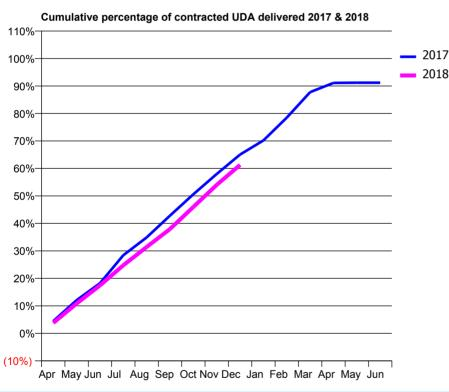
17/18 Contracted general activity (UDA)	28,047
Carry forward general activity (UDA)	0
17/18 Contracted orthodontic activity (UOA)	0
Carry forward orthodontic activity (UOA)	0
Baseline contract value	£739,721.86

ACCESS*





ACTIVITY



	Adjusted Scheduled Act	tivity (UDA)
Month	2017	2018
April	1,248	1,065
May	3,383	3,044
June	5,114	4,888
July	7,976	6,946
August	9,792	8,819
September	12,020	10,651
October	14,192	12,899
November	16,266	15,157
December	18,247	17,190
January	19,683	
February	22,015	
March	24,617	
April	25,556	
May	25,577	
June	25,577	

40 7 (201)						
	Quantity	Base Number	Contract	AT	Region	England
% of FP17s for the same patient ID Re-attending within 3 months - Children	168	3,017	5.6%	9.7%	11.5%	12.0%
% of FP17s for the same patient ID Re-attending within 3 months - Adults	715	6,306	11.3%	14.3%	15.8%	15.9%
% of FP17s for the same patient ID Re-attending between 3 & 9 months - Children	1,991	3,017	66.0%	61.5%	60.5%	58.0%
% of FP17s for the same patient ID Re-attending between 3 & 9 months - Adults	3,195	6,306	50.7%	52.2%	51.8%	50.5%
% of FP17s for Band 1 Urgent Courses	558	8,893	6.3%	8.2%	9.5%	9.0%
% of FP17s Relating to Free Repair or Replacements	42	8,893	0.5%	0.8%	0.7%	0.8%
% of FP17s Relating to Continuations	196	8,893	2.2%	1.2%	1.0%	1.1%
% of Patients satisfied with the dentistry they have received	13	14	92.9%	92.2%	92.1%	91.5%
% of Patients satisfied with the time they had to wait for an appointment	12	14	85.7%	89.0%	88.3%	87.9%

^{*} This is based on patients treated on this contract for their most recent course of treatment.

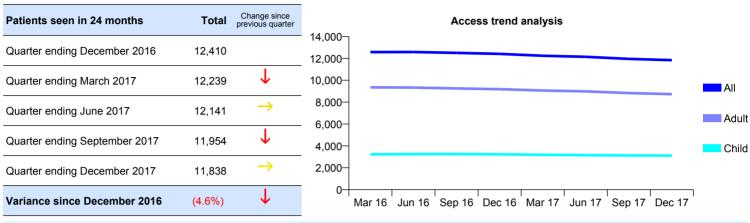


Q65 - Vital Signs At a Glance Contract Report for 101192/0009 - December 2017

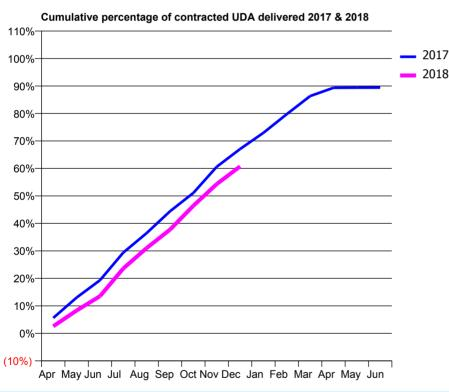
Name or company name	Community Dental Centres Ltd
Contract type name	GDS Contract
Purpose of contract	General
Contract start date	01/04/2006
Contract end date	

17/18 Contracted general activity (UDA)	41,308
Carry forward general activity (UDA)	0
17/18 Contracted orthodontic activity (UOA)	0
Carry forward orthodontic activity (UOA)	0
Baseline contract value	£1,073,767.87

ACCESS*



ACTIVITY



	Adjusted Scheduled Ac	tivity (UDA)
Month	2017	2018
April	2,323	1,064
May	5,381	3,436
June	7,983	5,592
July	12,143	9,757
August	15,069	12,823
September	18,352	15,591
October	21,104	19,184
November	25,038	22,439
December	27,699	25,098
January	30,136	
February	32,949	_
March	35,665	
April	36,903	
May	36,927	
June	36,930	

	Quantity	Base Number	Contract	AT	Region	England
% of FP17s for the same patient ID Re-attending within 3 months - Children	263	3,597	7.3%	9.7%	11.5%	12.0%
% of FP17s for the same patient ID Re-attending within 3 months - Adults	1,160	8,777	13.2%	14.3%	15.8%	15.9%
% of FP17s for the same patient ID Re-attending between 3 $&$ 9 months - Children	2,036	3,597	56.6%	61.5%	60.5%	58.0%
% of FP17s for the same patient ID Re-attending between 3 & 9 months - Adults	4,465	8,777	50.9%	52.2%	51.8%	50.5%
% of FP17s for Band 1 Urgent Courses	1,115	11,792	9.5%	8.2%	9.5%	9.0%
% of FP17s Relating to Free Repair or Replacements	60	11,792	0.5%	0.8%	0.7%	0.8%
% of FP17s Relating to Continuations	112	11,792	0.9%	1.2%	1.0%	1.1%
% of Patients satisfied with the dentistry they have received	17	19	89.5%	92.2%	92.1%	91.5%
% of Patients satisfied with the time they had to wait for an appointment	15	19	78.9%	89.0%	88.3%	87.9%

^{*} This is based on patients treated on this contract for their most recent course of treatment.
Figures in italics indicate the base number of FP17s or Patient Questionnaire responses are less than 100. N/A is shown where the base number of responses is less than 10 during the period. % is calculated as Quantity/Base number*100

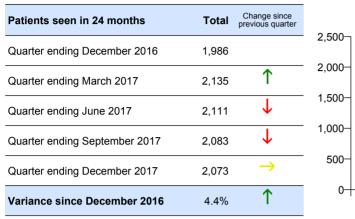


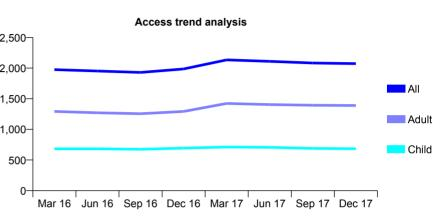
Q65 - Vital Signs At a Glance Contract Report for 101281/0080 - December 2017

Name or company name	OASIS DENTAL CARE LTD
Contract type name	GDS Contract
Purpose of contract	General
Contract start date	01/04/2006
Contract end date	

17/18 Contracted general activity (UDA)	4,535
Carry forward general activity (UDA)	-91
17/18 Contracted orthodontic activity (UOA)	0
Carry forward orthodontic activity (UOA)	0
Baseline contract value	£96,915.10

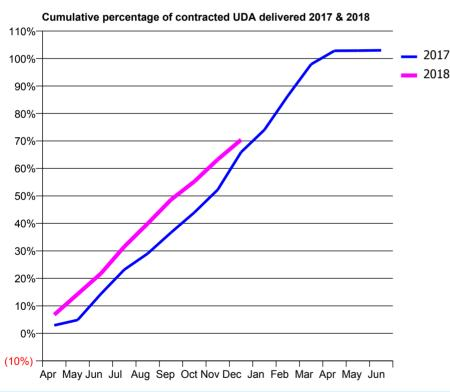
ACCESS*





2017

ACTIVITY



	Adjusted Scheduled Activ	vity (UDA)
Month	2017	2018
April	133	308
May	221	647
June	652	989
July	1,052	1,432
August	1,316	1,811
September	1,664	2,206
October	1,995	2,506
November	2,370	2,868
December	2,990	3,194
January	3,358	
February	3,918	
March	4,440	
April	4,663	
May	4,665	
June	4,670	

COALITI						
	Quantity	Base Number	Contract	AT	Region	England
% of FP17s for the same patient ID Re-attending within 3 months - Children	44	705	6.2%	9.7%	11.5%	12.0%
% of FP17s for the same patient ID Re-attending within 3 months - Adults	168	1,284	13.1%	14.3%	15.8%	15.9%
% of FP17s for the same patient ID Re-attending between 3 & 9 months - Children	482	705	68.4%	61.5%	60.5%	58.0%
% of FP17s for the same patient ID Re-attending between 3 & 9 months - Adults	721	1,284	56.2%	52.2%	51.8%	50.5%
% of FP17s for Band 1 Urgent Courses	102	1,878	5.4%	8.2%	9.5%	9.0%
% of FP17s Relating to Free Repair or Replacements	4	1,878	0.2%	0.8%	0.7%	0.8%
% of FP17s Relating to Continuations	21	1,878	1.1%	1.2%	1.0%	1.1%
% of Patients satisfied with the dentistry they have received	4	5	N/A	92.2%	92.1%	91.5%
% of Patients satisfied with the time they had to wait for an appointment	5	5	N/A	89.0%	88.3%	87.9%



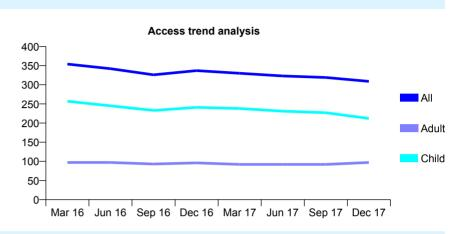
Q65 - Vital Signs At a Glance Contract Report for 101281/0085 - December 2017

Name or company name	OASIS DENTAL CARE LTD
Contract type name	GDS Contract
Purpose of contract	General
Contract start date	01/04/2006
Contract end date	

17/18 Contracted general activity (UDA)	517
Carry forward general activity (UDA)	-10
17/18 Contracted orthodontic activity (UOA)	0
Carry forward orthodontic activity (UOA)	0
Baseline contract value	£11,014.26

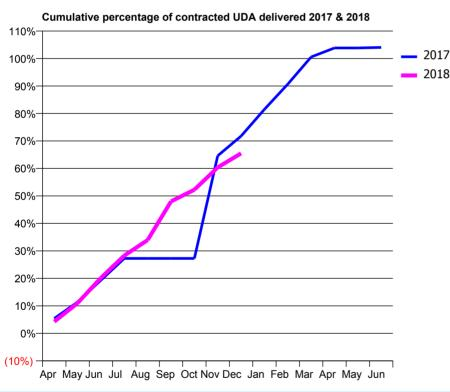
ACCESS*

Patients seen in 24 months	Total	Change since previous quarter
Quarter ending December 2016	337	
Quarter ending March 2017	330	1
Quarter ending June 2017	323	\
Quarter ending September 2017	319	\
Quarter ending December 2017	309	\
Variance since December 2016	(8.3%)	1



2017

ACTIVITY



	Adjusted Scheduled Activity	y (UDA)
Month	2017	2018
April	28	22
May	59	57
June	100	104
July	141	146
August	141	176
September	141	248
October	141	270
November	334	312
December	371	339
January	421	
February	469	
March	520	
April	537	
May	537	
June	538	

COALITI						
	Quantity	Base Number	Contract	AT	Region	England
% of FP17s for the same patient ID Re-attending within 3 months - Children	15	201	7.5%	9.7%	11.5%	12.0%
% of FP17s for the same patient ID Re-attending within 3 months - Adults	4	70	5.7%	14.3%	15.8%	15.9%
% of FP17s for the same patient ID Re-attending between 3 & 9 months - Children	99	201	49.3%	61.5%	60.5%	58.0%
% of FP17s for the same patient ID Re-attending between 3 & 9 months - Adults	33	70	47.1%	52.2%	51.8%	50.5%
% of FP17s for Band 1 Urgent Courses	8	261	3.1%	8.2%	9.5%	9.0%
% of FP17s Relating to Free Repair or Replacements	0	261	0.0%	0.8%	0.7%	0.8%
% of FP17s Relating to Continuations	0	261	0.0%	1.2%	1.0%	1.1%
% of Patients satisfied with the dentistry they have received	1	1	N/A	92.2%	92.1%	91.5%
% of Patients satisfied with the time they had to wait for an appointment	1	1	N/A	89.0%	88.3%	87.9%

^{*} This is based on patients treated on this contract for their most recent course of treatment.
Figures in italics indicate the base number of FP17s or Patient Questionnaire responses are less than 100. N/A is shown where the base number of responses is less than 10 during the period. % is calculated as Quantity/Base number*100



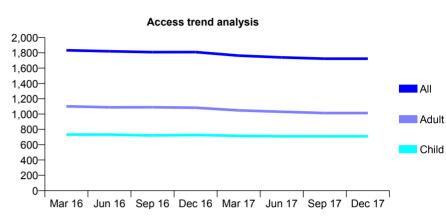
Q65 - Vital Signs At a Glance Contract Report for 101281/0094 - December 2017

Name or company name	OASIS DENTAL CARE LTD
Contract type name	GDS Contract
Purpose of contract	General
Contract start date	01/04/2006
Contract end date	

17/18 Contracted general activity (UDA)	5,393
Carry forward general activity (UDA)	-34
17/18 Contracted orthodontic activity (UOA)	0
Carry forward orthodontic activity (UOA)	0
Baseline contract value	£121,925.59

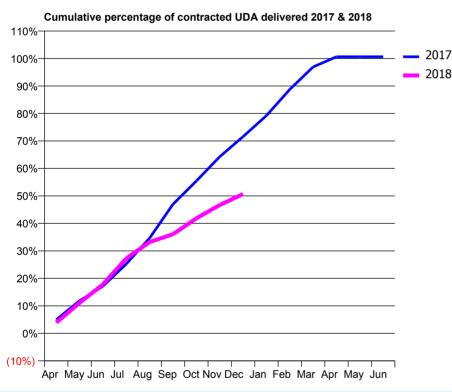
ACCESS*

Patients seen in 24 months	Total	Change since previous quarter
Quarter ending December 2016	1,810	
Quarter ending March 2017	1,763	1
Quarter ending June 2017	1,740	→
Quarter ending September 2017	1,723	\rightarrow
Quarter ending December 2017	1,723	\rightarrow
Variance since December 2016	(4.8%)	\



2017

ACTIVITY



	Adjusted Scheduled Activ	vity (UDA)
Month	2017	2018
April	269	211
May	641	599
June	926	961
July	1,363	1,472
August	1,870	1,792
September	2,534	1,945
October	2,990	2,257
November	3,466	2,518
December	3,860	2,734
January	4,272	
February	4,787	_
March	5,228	
April	5,426	
May	5,427	
June	5,427	

4071211						
	Quantity	Base Number	Contract	AT	Region	England
% of FP17s for the same patient ID Re-attending within 3 months - Children	88	690	12.8%	9.7%	11.5%	12.0%
% of FP17s for the same patient ID Re-attending within 3 months - Adults	209	937	22.3%	14.3%	15.8%	15.9%
% of FP17s for the same patient ID Re-attending between 3 & 9 months - Children	374	690	54.2%	61.5%	60.5%	58.0%
% of FP17s for the same patient ID Re-attending between 3 & 9 months - Adults	482	937	51.4%	52.2%	51.8%	50.5%
% of FP17s for Band 1 Urgent Courses	138	1,525	9.0%	8.2%	9.5%	9.0%
% of FP17s Relating to Free Repair or Replacements	7	1,525	0.5%	0.8%	0.7%	0.8%
% of FP17s Relating to Continuations	66	1,525	4.3%	1.2%	1.0%	1.1%
% of Patients satisfied with the dentistry they have received	2	2	N/A	92.2%	92.1%	91.5%
% of Patients satisfied with the time they had to wait for an appointment	2	2	N/A	89.0%	88.3%	87.9%

^{*} This is based on patients treated on this contract for their most recent course of treatment.
Figures in italics indicate the base number of FP17s or Patient Questionnaire responses are less than 100. N/A is shown where the base number of responses is less than 10 during the period. % is calculated as Quantity/Base number*100

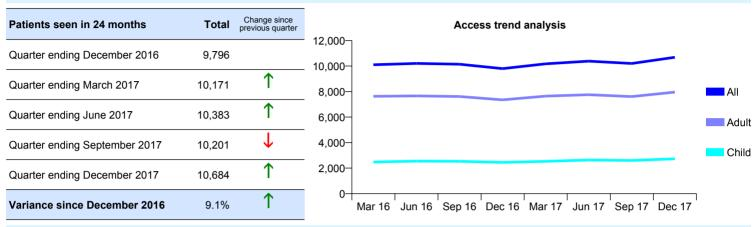


Q65 - Vital Signs At a Glance Contract Report for 101281/0226 - December 2017

Name or company name	OASIS DENTAL CARE LTD
Contract type name	GDS Contract
Purpose of contract	General
Contract start date	24/11/2010
Contract end date	

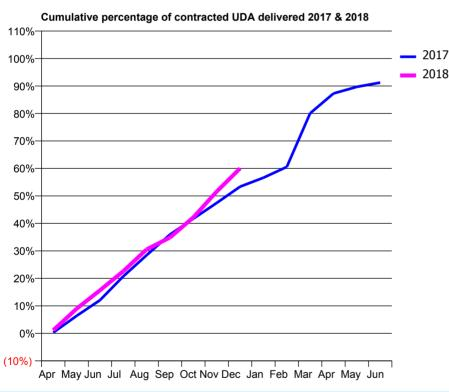
17/18 Contracted general activity (UDA)	31,290
Carry forward general activity (UDA)	0
17/18 Contracted orthodontic activity (UOA)	0
Carry forward orthodontic activity (UOA)	0
Baseline contract value	£840,951.16

ACCESS*



2017

ACTIVITY



	Adjusted Scheduled Ac	tivity (UDA)
Month	2017	2018
April	91	359
May	1,992	2,804
June	3,778	4,904
July	6,494	7,080
August	8,901	9,562
September	11,259	10,917
October	13,054	13,211
November	14,848	16,144
December	16,703	18,778
January	17,717	
February	18,946	_
March	25,057	
April	27,308	
May	28,060	
June	28,548	

COALITI						
	Quantity	Base Number	Contract	AT	Region	England
% of FP17s for the same patient ID Re-attending within 3 months - Children	207	2,884	7.2%	9.7%	11.5%	12.0%
% of FP17s for the same patient ID Re-attending within 3 months - Adults	1,176	7,982	14.7%	14.3%	15.8%	15.9%
% of FP17s for the same patient ID Re-attending between 3 & 9 months - Children	1,413	2,884	49.0%	61.5%	60.5%	58.0%
% of FP17s for the same patient ID Re-attending between 3 & 9 months - Adults	3,506	7,982	43.9%	52.2%	51.8%	50.5%
% of FP17s for Band 1 Urgent Courses	774	9,324	8.3%	8.2%	9.5%	9.0%
% of FP17s Relating to Free Repair or Replacements	48	9,324	0.5%	0.8%	0.7%	0.8%
% of FP17s Relating to Continuations	184	9,324	2.0%	1.2%	1.0%	1.1%
% of Patients satisfied with the dentistry they have received	8	9	N/A	92.2%	92.1%	91.5%
% of Patients satisfied with the time they had to wait for an appointment	8	9	N/A	89.0%	88.3%	87.9%

^{*} This is based on patients treated on this contract for their most recent course of treatment.
Figures in italics indicate the base number of FP17s or Patient Questionnaire responses are less than 100. N/A is shown where the base number of responses is less than 10 during the period. % is calculated as Quantity/Base number*100

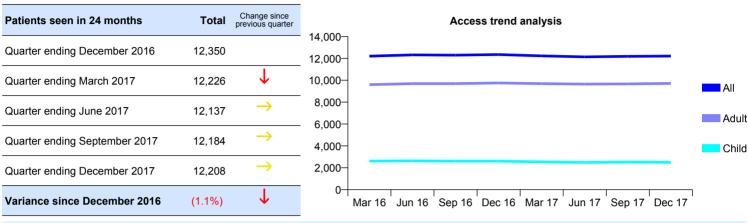


Q65 - Vital Signs At a Glance Contract Report for 101281/0253 - December 2017

Name or company name	OASIS DENTAL CARE LTD
Contract type name	GDS Contract
Purpose of contract	General
Contract start date	05/04/2013
Contract end date	

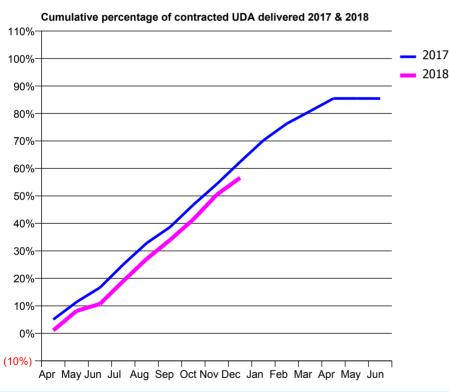
17/18 Contracted general activity (UDA)	41,045
Carry forward general activity (UDA)	0
17/18 Contracted orthodontic activity (UOA)	0
Carry forward orthodontic activity (UOA)	0
Baseline contract value	£1,211,252.71

ACCESS*



2017

ACTIVITY



	Adjusted Scheduled A	ctivity (UDA)
Month	2017	2018
April	2,066	440
May	4,689	3,354
June	6,838	4,395
July	10,297	7,816
August	13,484	11,117
September	15,872	13,941
October	19,205	17,027
November	22,289	20,701
December	25,600	23,234
January	28,825	
February	31,318	
March	33,182	
April	35,079	
May	35,076	
June	35,068	

QUALITY

Q0/12.1.						
	Quantity	Base Number	Contract	AT	Region	England
% of FP17s for the same patient ID Re-attending within 3 months - Children	149	2,680	5.6%	9.7%	11.5%	12.0%
% of FP17s for the same patient ID Re-attending within 3 months - Adults	1,581	10,224	15.5%	14.3%	15.8%	15.9%
% of FP17s for the same patient ID Re-attending between 3 & 9 months - Children	1,584	2,680	59.1%	61.5%	60.5%	58.0%
% of FP17s for the same patient ID Re-attending between 3 & 9 months - Adults	5,353	10,224	52.4%	52.2%	51.8%	50.5%
% of FP17s for Band 1 Urgent Courses	1,371	12,017	11.4%	8.2%	9.5%	9.0%
% of FP17s Relating to Free Repair or Replacements	243	12,017	2.0%	0.8%	0.7%	0.8%
% of FP17s Relating to Continuations	96	12,017	0.8%	1.2%	1.0%	1.1%
% of Patients satisfied with the dentistry they have received	34	35	97.1%	92.2%	92.1%	91.5%
% of Patients satisfied with the time they had to wait for an appointment	32	35	91.4%	89.0%	88.3%	87.9%

* This is based on patients treated on this contract for their most recent course of treatment.
Figures in italics indicate the base number of FP17s or Patient Questionnaire responses are less than 100. N/A is shown where the base number of responses is less than 10 during the period. % is calculated as Quantity/Base number*100

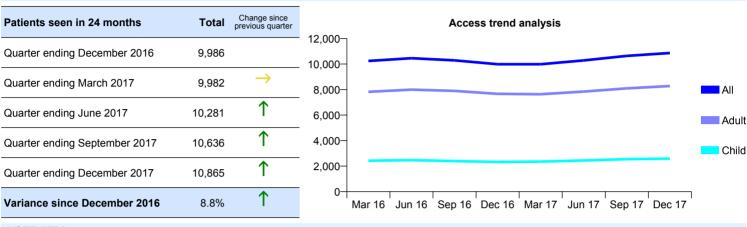


Q65 - Vital Signs At a Glance Contract Report for 101338/0029 - December 2017

Name or company name	Whitecross Dental Care Limited
Contract type name	GDS Contract
Purpose of contract	General
Contract start date	01/04/2006
Contract end date	

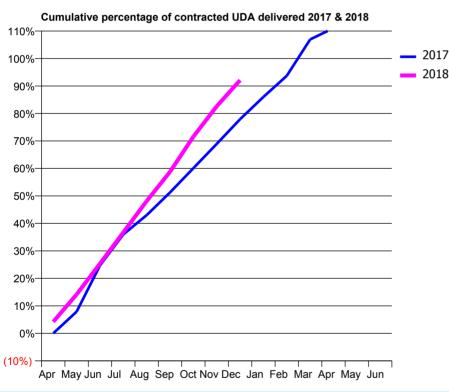
17/18 Contracted general activity (UDA)	22,095
Carry forward general activity (UDA)	0
17/18 Contracted orthodontic activity (UOA)	0
Carry forward orthodontic activity (UOA)	0
Baseline contract value	£465,086.17

ACCESS*



2017

ACTIVITY



Adjusted Scheduled Activity (UDA)				
Month	2017	2018		
April	0	936		
May	1,745	3,128		
June	5,454	5,604		
July	7,953	8,117		
August	9,501	10,637		
September	11,324	12,989		
October	13,279	15,816		
November	15,233	18,254		
December	17,214	20,353		
January	19,004			
February	20,706	_		
March	23,625			
April	24,533			
May	24,581			
June	24,585			

COALITI						
	Quantity	Base Number	Contract	AT	Region	England
% of FP17s for the same patient ID Re-attending within 3 months - Children	68	2,777	2.4%	9.7%	11.5%	12.0%
% of FP17s for the same patient ID Re-attending within 3 months - Adults	527	8,172	6.4%	14.3%	15.8%	15.9%
% of FP17s for the same patient ID Re-attending between 3 & 9 months - Children	1,501	2,777	54.1%	61.5%	60.5%	58.0%
% of FP17s for the same patient ID Re-attending between 3 & 9 months - Adults	3,593	8,172	44.0%	52.2%	51.8%	50.5%
% of FP17s for Band 1 Urgent Courses	421	10,459	4.0%	8.2%	9.5%	9.0%
% of FP17s Relating to Free Repair or Replacements	34	10,459	0.3%	0.8%	0.7%	0.8%
% of FP17s Relating to Continuations	64	10,459	0.6%	1.2%	1.0%	1.1%
% of Patients satisfied with the dentistry they have received	13	14	92.9%	92.2%	92.1%	91.5%
% of Patients satisfied with the time they had to wait for an appointment	12	14	85.7%	89.0%	88.3%	87.9%

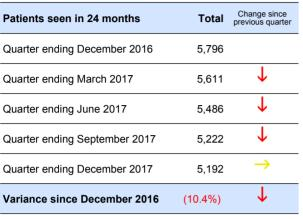


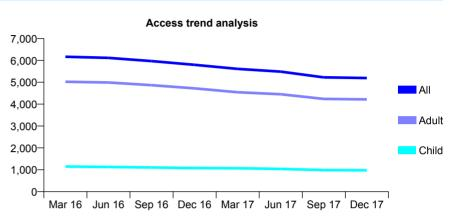
Q65 - Vital Signs At a Glance Contract Report for 101338/0060 - December 2017

Name or company name	Whitecross Dental Care Limited
Contract type name	GDS Contract
Purpose of contract	General
Contract start date	01/01/2008
Contract end date	

17/18 Contracted general activity (UDA)	18,000
Carry forward general activity (UDA)	0
17/18 Contracted orthodontic activity (UOA)	0
Carry forward orthodontic activity (UOA)	0
Baseline contract value	£472.609.71

ACCESS*

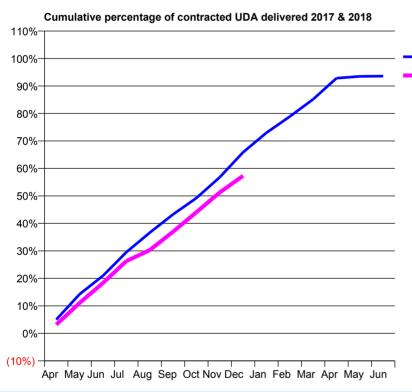




2017

2018

ACTIVITY



	Adjusted Scheduled Activity (UDA)				
Month	2017	2018			
April	803	568			
May	2,281	1,993			
June	3,354	3,302			
July	4,722	4,733			
August	5,859	5,447			
September	6,925	6,655			
October	7,875	7,935			
November	9,089	9,227			
December	10,540	10,318			
January	11,677				
February	12,621	_			
March	13,628				
April	14,853				
May	14,957				
June	14,974				

40712111						
	Quantity	Base Number	Contract	AT	Region	England
% of FP17s for the same patient ID Re-attending within 3 months - Children	68	1,100	6.2%	9.7%	11.5%	12.0%
% of FP17s for the same patient ID Re-attending within 3 months - Adults	415	4,037	10.3%	14.3%	15.8%	15.9%
% of FP17s for the same patient ID Re-attending between 3 & 9 months - Children	563	1,100	51.2%	61.5%	60.5%	58.0%
% of FP17s for the same patient ID Re-attending between 3 & 9 months - Adults	1,863	4,037	46.1%	52.2%	51.8%	50.5%
% of FP17s for Band 1 Urgent Courses	307	4,413	7.0%	8.2%	9.5%	9.0%
% of FP17s Relating to Free Repair or Replacements	19	4,413	0.4%	0.8%	0.7%	0.8%
% of FP17s Relating to Continuations	66	4,413	1.5%	1.2%	1.0%	1.1%
% of Patients satisfied with the dentistry they have received	4	5	N/A	92.2%	92.1%	91.5%
% of Patients satisfied with the time they had to wait for an appointment	3	5	N/A	89.0%	88.3%	87.9%

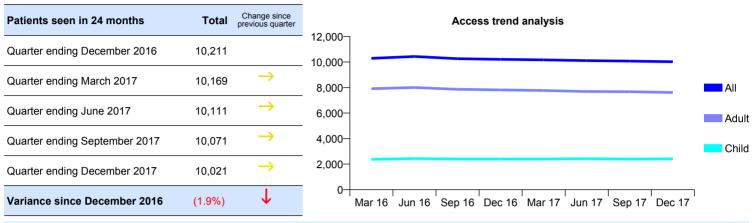


Q65 - Vital Signs At a Glance Contract Report for 101338/0066 - December 2017

Name or company name	Whitecross Dental Care Limited
Contract type name	GDS Contract
Purpose of contract	General
Contract start date	01/06/2008
Contract end date	

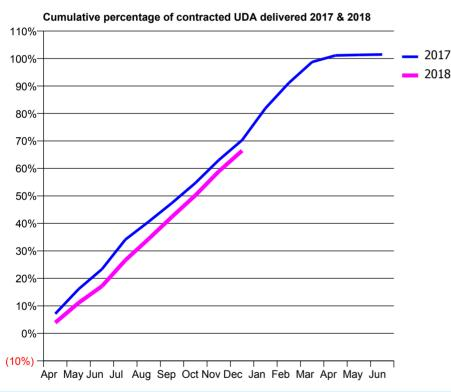
17/18 Contracted general activity (UDA)	28,500
Carry forward general activity (UDA)	-363
17/18 Contracted orthodontic activity (UOA)	0
Carry forward orthodontic activity (UOA)	0
Baseline contract value	£692,963.56

ACCESS*



2017

ACTIVITY



	Adjusted Scheduled Act	tivity (UDA)
Month	2017	2018
April	1,796	1,113
May	4,068	3,167
June	5,898	4,899
July	8,614	7,585
August	10,262	9,794
September	11,981	12,096
October	13,812	14,314
November	15,916	16,791
December	17,750	18,943
January	20,678	
February	22,998	
March	24,930	
April	25,527	
May	25,579	
June	25,613	

40 7 (201)						
	Quantity	Base Number	Contract	AT	Region	England
% of FP17s for the same patient ID Re-attending within 3 months - Children	124	2,301	5.4%	9.7%	11.5%	12.0%
% of FP17s for the same patient ID Re-attending within 3 months - Adults	831	6,727	12.4%	14.3%	15.8%	15.9%
% of FP17s for the same patient ID Re-attending between 3 & 9 months - Children	1,192	2,301	51.8%	61.5%	60.5%	58.0%
% of FP17s for the same patient ID Re-attending between 3 & 9 months - Adults	2,884	6,727	42.9%	52.2%	51.8%	50.5%
% of FP17s for Band 1 Urgent Courses	957	8,701	11.0%	8.2%	9.5%	9.0%
% of FP17s Relating to Free Repair or Replacements	28	8,701	0.3%	0.8%	0.7%	0.8%
% of FP17s Relating to Continuations	82	8,701	0.9%	1.2%	1.0%	1.1%
% of Patients satisfied with the dentistry they have received	11	11	100.0%	92.2%	92.1%	91.5%
% of Patients satisfied with the time they had to wait for an appointment	9	11	81.8%	89.0%	88.3%	87.9%

^{*} This is based on patients treated on this contract for their most recent course of treatment.

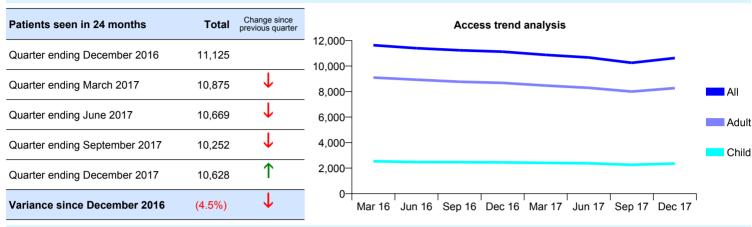


Q65 - Vital Signs At a Glance Contract Report for 101338/0097 - December 2017

Name or company name	Whitecross Dental Care Limited
Contract type name	GDS Contract
Purpose of contract	General
Contract start date	01/09/2009
Contract end date	

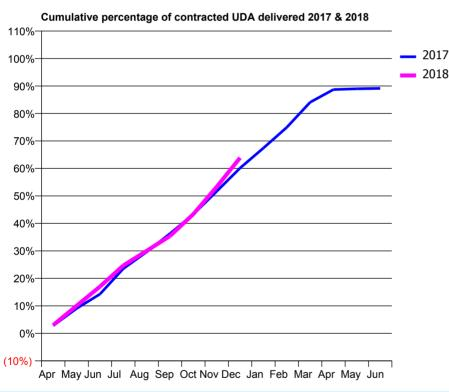
17/18 Contracted general activity (UDA)	32,000
Carry forward general activity (UDA)	0
17/18 Contracted orthodontic activity (UOA)	0
Carry forward orthodontic activity (UOA)	0
Baseline contract value	£858,357.10

ACCESS*



2017

ACTIVITY



	Adjusted Scheduled Ac	tivity (UDA)
Month	2017	2018
April	894	967
May	2,902	3,221
June	4,568	5,448
July	7,533	7,898
August	9,477	9,610
September	11,622	11,332
October	13,862	13,891
November	16,540	17,064
December	19,248	20,442
January	21,576	
February	23,982	
March	26,903	
April	28,386	
May	28,468	
June	28,521	

COALITI						
	Quantity	Base Number	Contract	AT	Region	England
% of FP17s for the same patient ID Re-attending within 3 months - Children	97	2,220	4.4%	9.7%	11.5%	12.0%
% of FP17s for the same patient ID Re-attending within 3 months - Adults	837	7,148	11.7%	14.3%	15.8%	15.9%
% of FP17s for the same patient ID Re-attending between 3 & 9 months - Children	1,211	2,220	54.5%	61.5%	60.5%	58.0%
% of FP17s for the same patient ID Re-attending between 3 & 9 months - Adults	2,814	7,148	39.4%	52.2%	51.8%	50.5%
% of FP17s for Band 1 Urgent Courses	882	8,820	10.0%	8.2%	9.5%	9.0%
% of FP17s Relating to Free Repair or Replacements	86	8,820	1.0%	0.8%	0.7%	0.8%
% of FP17s Relating to Continuations	112	8,820	1.3%	1.2%	1.0%	1.1%
% of Patients satisfied with the dentistry they have received	27	29	93.1%	92.2%	92.1%	91.5%
% of Patients satisfied with the time they had to wait for an appointment	27	29	93.1%	89.0%	88.3%	87.9%

^{*} This is based on patients treated on this contract for their most recent course of treatment.
Figures in italics indicate the base number of FP17s or Patient Questionnaire responses are less than 100. N/A is shown where the base number of responses is less than 10 during the period. % is calculated as Quantity/Base number*100

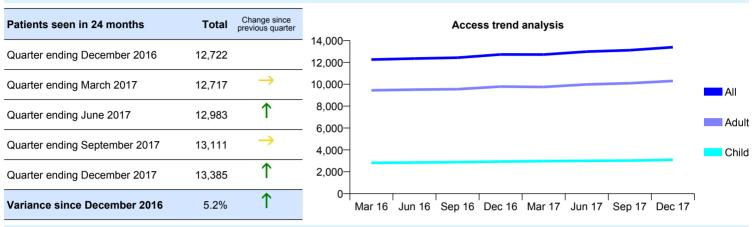


Q65 - Vital Signs At a Glance Contract Report for 101362/0045 - December 2017

Name or company name	Rodericks Dental Limited
Contract type name	GDS Contract
Purpose of contract	General and Orthodontic
Contract start date	01/02/2012
Contract end date	

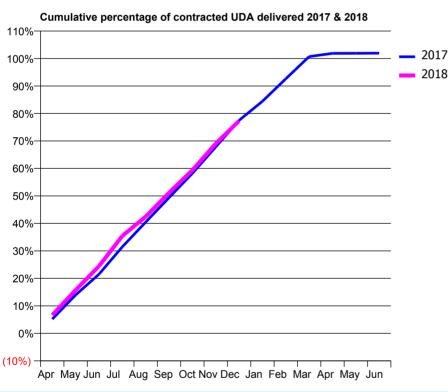
17/18 Contracted general activity (UDA)	33,727
Carry forward general activity (UDA)	-649
17/18 Contracted orthodontic activity (UOA)	954
Carry forward orthodontic activity (UOA)	3
Baseline contract value	£767.406.54

ACCESS*



2017

ACTIVITY



	Adjusted Scheduled Act	ivity (UDA)
Month	2017	2018
April	1,746	2,248
May	4,713	5,317
June	7,259	8,244
July	10,620	11,953
August	13,651	14,329
September	16,655	17,249
October	19,629	20,023
November	22,872	23,281
December	26,137	26,074
January	28,481	
February	31,235	
March	33,958	
April	34,357	
May	34,361	
June	34,376	

Q0/12.1.						
	Quantity	Base Number	Contract	AT	Region	England
% of FP17s for the same patient ID Re-attending within 3 months - Children	183	3,176	5.8%	9.7%	11.5%	12.0%
% of FP17s for the same patient ID Re-attending within 3 months - Adults	1,101	9,437	11.7%	14.3%	15.8%	15.9%
% of FP17s for the same patient ID Re-attending between 3 & 9 months - Children	1,903	3,176	59.9%	61.5%	60.5%	58.0%
% of FP17s for the same patient ID Re-attending between 3 & 9 months - Adults	4,237	9,437	44.9%	52.2%	51.8%	50.5%
% of FP17s for Band 1 Urgent Courses	822	12,344	6.7%	8.2%	9.5%	9.0%
% of FP17s Relating to Free Repair or Replacements	180	12,344	1.5%	0.8%	0.7%	0.8%
% of FP17s Relating to Continuations	136	12,344	1.1%	1.2%	1.0%	1.1%
% of Patients satisfied with the dentistry they have received	19	20	95.0%	92.2%	92.1%	91.5%
% of Patients satisfied with the time they had to wait for an appointment	16	20	80.0%	89.0%	88.3%	87.9%

^{*} This is based on patients treated on this contract for their most recent course of treatment.
Figures in italics indicate the base number of FP17s or Patient Questionnaire responses are less than 100. N/A is shown where the base number of responses is less than 10 during the period. % is calculated as Quantity/Base number*100



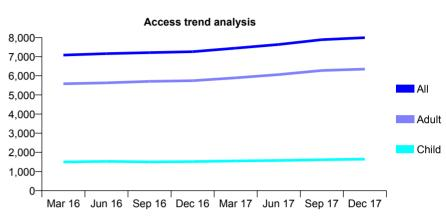
Q65 - Vital Signs At a Glance Contract Report for 101362/0046 - December 2017

Name or company name	Rodericks Dental Limited
Contract type name	GDS Contract
Purpose of contract	General
Contract start date	01/02/2012
Contract end date	

17/18 Contracted general activity (UDA)	20,083
Carry forward general activity (UDA)	-140
17/18 Contracted orthodontic activity (UOA)	0
Carry forward orthodontic activity (UOA)	0
Baseline contract value	£504,516.67

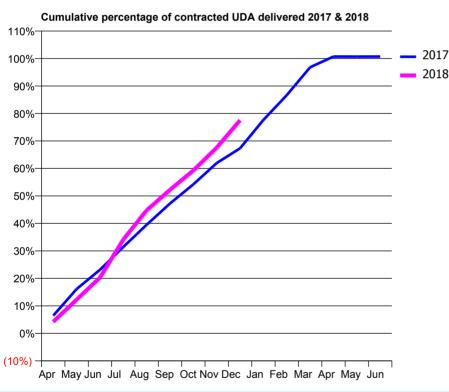
ACCESS*





2017

ACTIVITY



	Adjusted Scheduled Acti	vity (UDA)
Month	2017	2018
April	1,300	846
May	3,239	2,462
June	4,645	4,074
July	6,318	6,853
August	7,937	8,988
September	9,489	10,488
October	10,892	11,904
November	12,444	13,572
December	13,523	15,569
January	15,598	
February	17,405	
March	19,443	
April	20,221	
May	20,217	
June	20,223	

COALITI						
	Quantity	Base Number	Contract	AT	Region	England
% of FP17s for the same patient ID Re-attending within 3 months - Children	149	1,701	8.8%	9.7%	11.5%	12.0%
% of FP17s for the same patient ID Re-attending within 3 months - Adults	847	5,946	14.2%	14.3%	15.8%	15.9%
% of FP17s for the same patient ID Re-attending between 3 & 9 months - Children	854	1,701	50.2%	61.5%	60.5%	58.0%
% of FP17s for the same patient ID Re-attending between 3 & 9 months - Adults	2,475	5,946	41.6%	52.2%	51.8%	50.5%
% of FP17s for Band 1 Urgent Courses	909	7,299	12.5%	8.2%	9.5%	9.0%
% of FP17s Relating to Free Repair or Replacements	81	7,299	1.1%	0.8%	0.7%	0.8%
% of FP17s Relating to Continuations	57	7,299	0.8%	1.2%	1.0%	1.1%
% of Patients satisfied with the dentistry they have received	12	14	85.7%	92.2%	92.1%	91.5%
% of Patients satisfied with the time they had to wait for an appointment	12	14	85.7%	89.0%	88.3%	87.9%

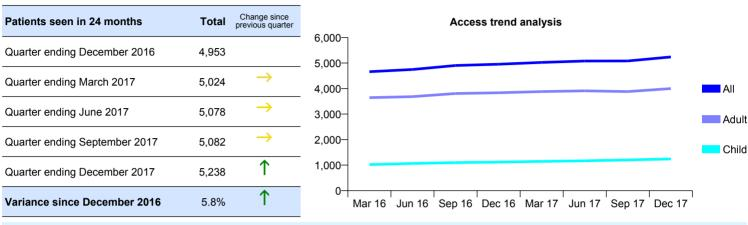


Q65 - Vital Signs At a Glance Contract Report for 101362/0047 - December 2017

Name or company name	Rodericks Dental Limited
Contract type name	GDS Contract
Purpose of contract	General
Contract start date	01/02/2012
Contract end date	

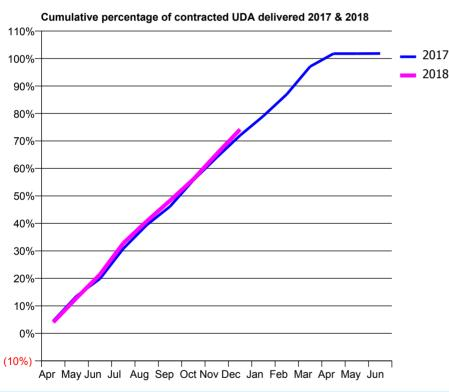
17/18 Contracted general activity (UDA)	13,456
Carry forward general activity (UDA)	-243
17/18 Contracted orthodontic activity (UOA)	0
Carry forward orthodontic activity (UOA)	0
Baseline contract value	£405,688.88

ACCESS*



2017

ACTIVITY



	Adjusted Scheduled Act	ivity (UDA)
Month	2017	2018
April	613	543
May	1,829	1,735
June	2,672	2,886
July	4,149	4,417
August	5,300	5,487
September	6,212	6,501
October	7,498	7,545
November	8,612	8,784
December	9,689	9,985
January	10,643	
February	11,704	
March	13,063	
April	13,695	
May	13,695	
June	13,699	

Q0/12.1.						
	Quantity	Base Number	Contract	AT	Region	England
% of FP17s for the same patient ID Re-attending within 3 months - Children	113	1,543	7.3%	9.7%	11.5%	12.0%
% of FP17s for the same patient ID Re-attending within 3 months - Adults	600	4,230	14.2%	14.3%	15.8%	15.9%
% of FP17s for the same patient ID Re-attending between 3 & 9 months - Children	1,015	1,543	65.8%	61.5%	60.5%	58.0%
% of FP17s for the same patient ID Re-attending between 3 & 9 months - Adults	1,829	4,230	43.2%	52.2%	51.8%	50.5%
% of FP17s for Band 1 Urgent Courses	323	4,526	7.1%	8.2%	9.5%	9.0%
% of FP17s Relating to Free Repair or Replacements	64	4,526	1.4%	0.8%	0.7%	0.8%
% of FP17s Relating to Continuations	111	4,526	2.5%	1.2%	1.0%	1.1%
% of Patients satisfied with the dentistry they have received	6	6	N/A	92.2%	92.1%	91.5%
% of Patients satisfied with the time they had to wait for an appointment	6	6	N/A	89.0%	88.3%	87.9%

^{*} This is based on patients treated on this contract for their most recent course of treatment.
Figures in italics indicate the base number of FP17s or Patient Questionnaire responses are less than 100. N/A is shown where the base number of responses is less than 10 during the period. % is calculated as Quantity/Base number*100

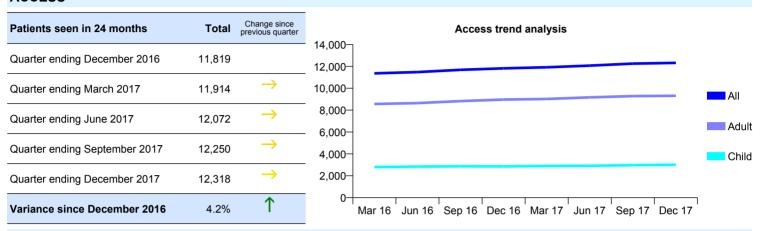


Q65 - Vital Signs At a Glance Contract Report for 101362/0048 - December 2017

Name or company name	Rodericks Dental Limited
Contract type name	GDS Contract
Purpose of contract	General
Contract start date	01/02/2012
Contract end date	

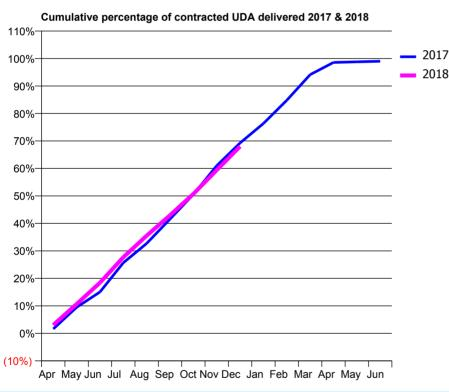
17/18 Contracted general activity (UDA)	36,000
Carry forward general activity (UDA)	364
17/18 Contracted orthodontic activity (UOA)	0
Carry forward orthodontic activity (UOA)	0
Baseline contract value	£821,939.41

ACCESS*



2017

ACTIVITY



	Adjusted Scheduled Act	tivity (UDA)
Month	2017	2018
April	578	1,095
May	3,412	3,843
June	5,418	6,631
July	9,248	9,975
August	11,779	12,790
September	14,974	15,477
October	18,197	18,259
November	21,954	21,378
December	24,934	24,480
January	27,485	
February	30,532	
March	33,885	
April	35,485	
May	35,562	
June	35,636	

QUALITY

Q0/12.1.						
	Quantity	Base Number	Contract	AT	Region	England
% of FP17s for the same patient ID Re-attending within 3 months - Children	167	2,967	5.6%	9.7%	11.5%	12.0%
% of FP17s for the same patient ID Re-attending within 3 months - Adults	944	7,985	11.8%	14.3%	15.8%	15.9%
% of FP17s for the same patient ID Re-attending between 3 & 9 months - Children	1,591	2,967	53.6%	61.5%	60.5%	58.0%
% of FP17s for the same patient ID Re-attending between 3 & 9 months - Adults	3,352	7,985	42.0%	52.2%	51.8%	50.5%
% of FP17s for Band 1 Urgent Courses	870	10,352	8.4%	8.2%	9.5%	9.0%
% of FP17s Relating to Free Repair or Replacements	97	10,352	0.9%	0.8%	0.7%	0.8%
% of FP17s Relating to Continuations	70	10,352	0.7%	1.2%	1.0%	1.1%
% of Patients satisfied with the dentistry they have received	18	18	100.0%	92.2%	92.1%	91.5%
% of Patients satisfied with the time they had to wait for an appointment	18	18	100.0%	89.0%	88.3%	87.9%

* This is based on patients treated on this contract for their most recent course of treatment.
Figures in italics indicate the base number of FP17s or Patient Questionnaire responses are less than 100. N/A is shown where the base number of responses is less than 10 during the period. % is calculated as Quantity/Base number*100



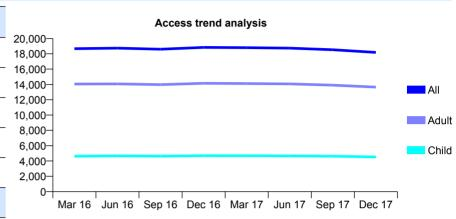
Q65 - Vital Signs At a Glance Contract Report for 101370/0030 - December 2017

Name or company name	Petrie Tucker and Partners Ltd
Contract type name	GDS Contract
Purpose of contract	General
Contract start date	01/04/2006
Contract end date	

17/18 Contracted general activity (UDA)	61,735
Carry forward general activity (UDA)	0
17/18 Contracted orthodontic activity (UOA)	0
Carry forward orthodontic activity (UOA)	0
Baseline contract value	£1,339,667.08

ACCESS*

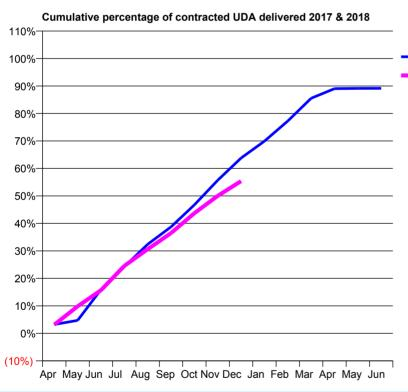




2017

2018

ACTIVITY



	Adjusted Scheduled Acti	ivity (UDA)
Month	2017	2018
April	2,002	1,944
May	2,920	6,074
June	9,815	9,680
July	14,971	15,157
August	20,013	18,892
September	23,919	22,525
October	28,864	26,993
November	34,386	30,880
December	39,380	34,202
January	43,170	
February	47,692	
March	52,801	
April	54,955	
May	55,025	
June	55,040	

Q0/12.1.						
	Quantity	Base Number	Contract	AT	Region	England
% of FP17s for the same patient ID Re-attending within 3 months - Children	331	4,833	6.8%	9.7%	11.5%	12.0%
% of FP17s for the same patient ID Re-attending within 3 months - Adults	1,751	13,906	12.6%	14.3%	15.8%	15.9%
% of FP17s for the same patient ID Re-attending between 3 & 9 months - Children	3,077	4,833	63.7%	61.5%	60.5%	58.0%
% of FP17s for the same patient ID Re-attending between 3 & 9 months - Adults	8,215	13,906	59.1%	52.2%	51.8%	50.5%
% of FP17s for Band 1 Urgent Courses	1,048	17,693	5.9%	8.2%	9.5%	9.0%
% of FP17s Relating to Free Repair or Replacements	120	17,693	0.7%	0.8%	0.7%	0.8%
% of FP17s Relating to Continuations	360	17,693	2.0%	1.2%	1.0%	1.1%
% of Patients satisfied with the dentistry they have received	12	13	92.3%	92.2%	92.1%	91.5%
% of Patients satisfied with the time they had to wait for an appointment	12	13	92.3%	89.0%	88.3%	87.9%

^{*} This is based on patients treated on this contract for their most recent course of treatment.
Figures in italics indicate the base number of FP17s or Patient Questionnaire responses are less than 100. N/A is shown where the base number of responses is less than 10 during the period. % is calculated as Quantity/Base number*100



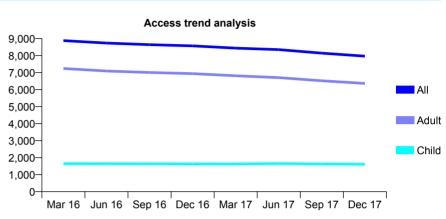
Q65 - Vital Signs At a Glance Contract Report for 101370/0031 - December 2017

Name or company name	Petrie Tucker and Partners Ltd
Contract type name	GDS Contract
Purpose of contract	General
Contract start date	01/04/2006
Contract end date	

17/18 Contracted general activity (UDA)	29,000
Carry forward general activity (UDA)	0
17/18 Contracted orthodontic activity (UOA)	0
Carry forward orthodontic activity (UOA)	0
Baseline contract value	£616,072.34

ACCESS*

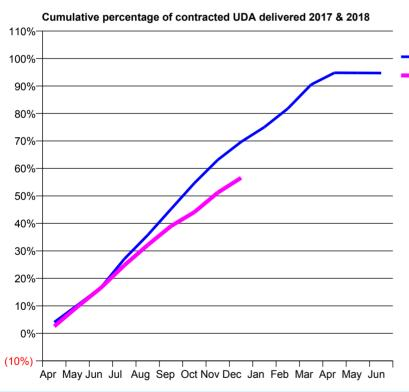




2017

2018

ACTIVITY



	Adjusted Scheduled Act	ivity (UDA)
Month	2017	2018
April	1,181	745
May	2,995	2,822
June	4,845	4,810
July	7,851	7,182
August	10,361	9,314
September	13,117	11,321
October	15,854	12,790
November	18,302	14,844
December	20,204	16,411
January	21,760	
February	23,710	
March	26,244	
April	27,494	
May	27,476	
June	27,467	

40712111						
	Quantity	Base Number	Contract	AT	Region	England
% of FP17s for the same patient ID Re-attending within 3 months - Children	107	1,495	7.2%	9.7%	11.5%	12.0%
% of FP17s for the same patient ID Re-attending within 3 months - Adults	554	5,259	10.5%	14.3%	15.8%	15.9%
% of FP17s for the same patient ID Re-attending between 3 & 9 months - Children	772	1,495	51.6%	61.5%	60.5%	58.0%
% of FP17s for the same patient ID Re-attending between 3 & 9 months - Adults	2,501	5,259	47.6%	52.2%	51.8%	50.5%
% of FP17s for Band 1 Urgent Courses	324	6,370	5.1%	8.2%	9.5%	9.0%
% of FP17s Relating to Free Repair or Replacements	34	6,370	0.5%	0.8%	0.7%	0.8%
% of FP17s Relating to Continuations	147	6,370	2.3%	1.2%	1.0%	1.1%
% of Patients satisfied with the dentistry they have received	8	8	N/A	92.2%	92.1%	91.5%
% of Patients satisfied with the time they had to wait for an appointment	7	8	N/A	89.0%	88.3%	87.9%

^{*} This is based on patients treated on this contract for their most recent course of treatment.
Figures in italics indicate the base number of FP17s or Patient Questionnaire responses are less than 100. N/A is shown where the base number of responses is less than 10 during the period. % is calculated as Quantity/Base number*100



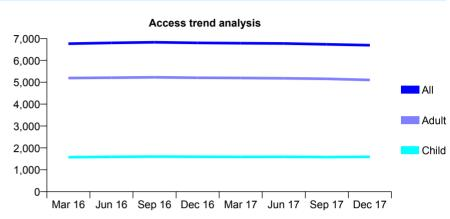
Q65 - Vital Signs At a Glance Contract Report for 101370/0041 - December 2017

Name or company name	Petrie Tucker and Partners Ltd
Contract type name	GDS Contract
Purpose of contract	General
Contract start date	01/04/2006
Contract end date	

17/18 Contracted general activity (UDA)	18,250
Carry forward general activity (UDA)	308
17/18 Contracted orthodontic activity (UOA)	0
Carry forward orthodontic activity (UOA)	0
Baseline contract value	£411,361.00

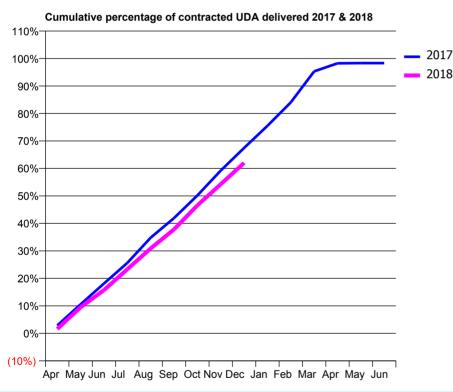
ACCESS*





2017

ACTIVITY



	Adjusted Scheduled Act	tivity (UDA)
Month	2017	2018
April	523	291
May	1,930	1,736
June	3,310	2,873
July	4,677	4,255
August	6,352	5,639
September	7,657	6,901
October	9,157	8,495
November	10,807	9,900
December	12,312	11,318
January	13,779	
February	15,335	
March	17,392	
April	17,930	
May	17,942	
June	17,942	

40 /12/1						
	Quantity	Base Number	Contract	AT	Region	England
% of FP17s for the same patient ID Re-attending within 3 months - Children	132	1,731	7.6%	9.7%	11.5%	12.0%
% of FP17s for the same patient ID Re-attending within 3 months - Adults	589	4,814	12.2%	14.3%	15.8%	15.9%
% of FP17s for the same patient ID Re-attending between 3 & 9 months - Children	993	1,731	57.4%	61.5%	60.5%	58.0%
% of FP17s for the same patient ID Re-attending between 3 & 9 months - Adults	2,297	4,814	47.7%	52.2%	51.8%	50.5%
% of FP17s for Band 1 Urgent Courses	418	5,749	7.3%	8.2%	9.5%	9.0%
% of FP17s Relating to Free Repair or Replacements	62	5,749	1.1%	0.8%	0.7%	0.8%
% of FP17s Relating to Continuations	64	5,749	1.1%	1.2%	1.0%	1.1%
% of Patients satisfied with the dentistry they have received	5	6	N/A	92.2%	92.1%	91.5%
% of Patients satisfied with the time they had to wait for an appointment	5	6	N/A	89.0%	88.3%	87.9%

^{*} This is based on patients treated on this contract for their most recent course of treatment.
Figures in italics indicate the base number of FP17s or Patient Questionnaire responses are less than 100. N/A is shown where the base number of responses is less than 10 during the period. % is calculated as Quantity/Base number*100



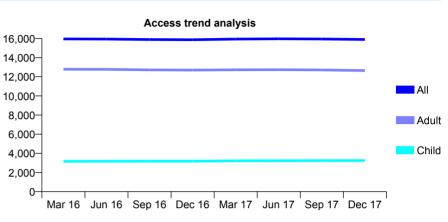
Q65 - Vital Signs At a Glance Contract Report for 101370/0050 - December 2017

Name or company name	Petrie Tucker and Partners Ltd
Contract type name	GDS Contract
Purpose of contract	General
Contract start date	01/04/2006
Contract end date	

17/18 Contracted general activity (UDA)	53,726
Carry forward general activity (UDA)	1,276
17/18 Contracted orthodontic activity (UOA)	0
Carry forward orthodontic activity (UOA)	0
Baseline contract value	£1,165,673.73

ACCESS*

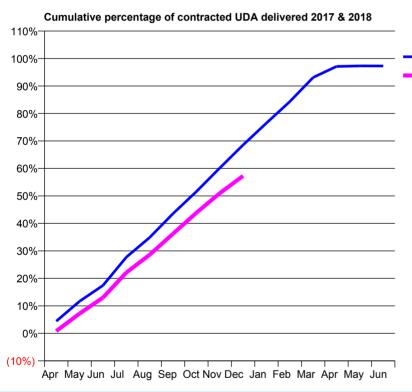




2017

2018

ACTIVITY



	Adjusted Scheduled Ac	tivity (UDA)
Month	2017	2018
April	2,074	455
May	5,460	3,872
June	8,143	6,984
July	12,956	11,881
August	16,299	15,368
September	20,358	19,473
October	24,106	23,565
November	28,108	27,382
December	32,027	30,771
January	35,743	
February	39,402	
March	43,500	
April	45,369	
May	45,462	
June	45,450	

COALITI						
	Quantity	Base Number	Contract	AT	Region	England
% of FP17s for the same patient ID Re-attending within 3 months - Children	230	3,698	6.2%	9.7%	11.5%	12.0%
% of FP17s for the same patient ID Re-attending within 3 months - Adults	1,241	12,619	9.8%	14.3%	15.8%	15.9%
% of FP17s for the same patient ID Re-attending between 3 & 9 months - Children	2,395	3,698	64.8%	61.5%	60.5%	58.0%
% of FP17s for the same patient ID Re-attending between 3 & 9 months - Adults	7,528	12,619	59.7%	52.2%	51.8%	50.5%
% of FP17s for Band 1 Urgent Courses	758	15,488	4.9%	8.2%	9.5%	9.0%
% of FP17s Relating to Free Repair or Replacements	56	15,488	0.4%	0.8%	0.7%	0.8%
% of FP17s Relating to Continuations	229	15,488	1.5%	1.2%	1.0%	1.1%
% of Patients satisfied with the dentistry they have received	27	30	90.0%	92.2%	92.1%	91.5%
% of Patients satisfied with the time they had to wait for an appointment	28	30	93.3%	89.0%	88.3%	87.9%



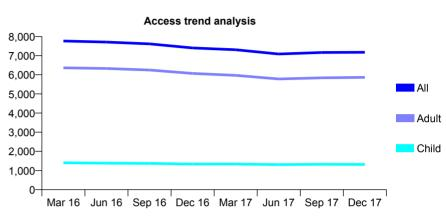
Q65 - Vital Signs At a Glance Contract Report for 101370/0055 - December 2017

Name or company name	Petrie Tucker and Partners Ltd
Contract type name	GDS Contract
Purpose of contract	General
Contract start date	01/04/2006
Contract end date	

17/18 Contracted general activity (UDA)	25,485
Carry forward general activity (UDA)	741
17/18 Contracted orthodontic activity (UOA)	0
Carry forward orthodontic activity (UOA)	0
Baseline contract value	£579,753.32

ACCESS*

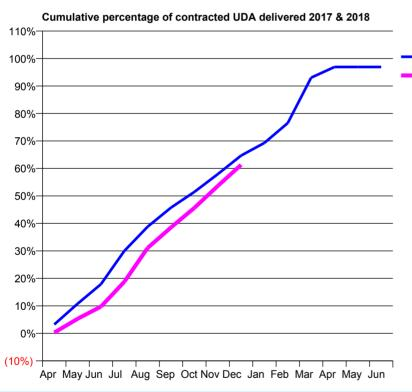




2017

2018

ACTIVITY



	Adjusted Scheduled Act	tivity (UDA)
Month	2017	2018
April	776	73
May	2,584	1,351
June	4,281	2,482
July	7,174	4,783
August	9,291	7,923
September	10,953	9,823
October	12,314	11,639
November	13,859	13,664
December	15,481	15,626
January	16,587	
February	18,315	_
March	22,264	
April	23,194	
May	23,194	
June	23,194	

Q0/12.1.						
	Quantity	Base Number	Contract	AT	Region	England
% of FP17s for the same patient ID Re-attending within 3 months - Children	82	1,288	6.4%	9.7%	11.5%	12.0%
% of FP17s for the same patient ID Re-attending within 3 months - Adults	557	5,120	10.9%	14.3%	15.8%	15.9%
% of FP17s for the same patient ID Re-attending between 3 & 9 months - Children	630	1,288	48.9%	61.5%	60.5%	58.0%
% of FP17s for the same patient ID Re-attending between 3 & 9 months - Adults	2,305	5,120	45.0%	52.2%	51.8%	50.5%
% of FP17s for Band 1 Urgent Courses	475	6,064	7.8%	8.2%	9.5%	9.0%
% of FP17s Relating to Free Repair or Replacements	48	6,064	0.8%	0.8%	0.7%	0.8%
% of FP17s Relating to Continuations	55	6,064	0.9%	1.2%	1.0%	1.1%
% of Patients satisfied with the dentistry they have received	13	14	92.9%	92.2%	92.1%	91.5%
% of Patients satisfied with the time they had to wait for an appointment	12	14	85.7%	89.0%	88.3%	87.9%

^{*} This is based on patients treated on this contract for their most recent course of treatment.
Figures in italics indicate the base number of FP17s or Patient Questionnaire responses are less than 100. N/A is shown where the base number of responses is less than 10 during the period. % is calculated as Quantity/Base number*100



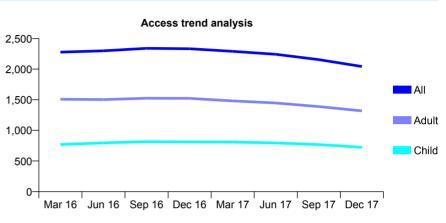
Q65 - Vital Signs At a Glance Contract Report for 101370/0070 - December 2017

Name or company name	Whitecross Dental Care Limited
Contract type name	GDS Contract
Purpose of contract	General
Contract start date	01/07/2006
Contract end date	28/02/2018

17/18 Contracted general activity (UDA)	6,117
Carry forward general activity (UDA)	0
17/18 Contracted orthodontic activity (UOA)	0
Carry forward orthodontic activity (UOA)	0
Baseline contract value	£159,392.52

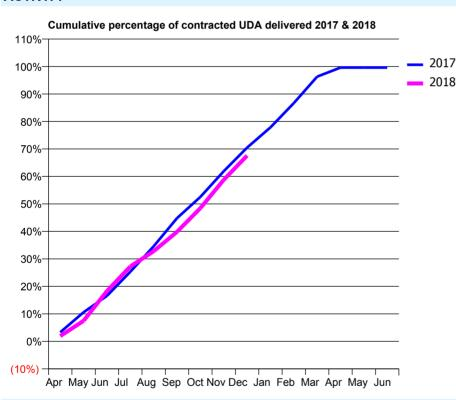
ACCESS*





2017

ACTIVITY



	Adjusted Scheduled Act	ivity (UDA)
Month	2017	2018
April	221	118
May	706	457
June	1,105	1,120
July	1,689	1,666
August	2,308	2,006
September	2,991	2,438
October	3,507	2,965
November	4,131	3,595
December	4,704	4,134
January	5,193	
February	5,783	
March	6,426	
April	6,646	
May	6,646	
June	6,646	

Q0/12.1.						
	Quantity	Base Number	Contract	AT	Region	England
% of FP17s for the same patient ID Re-attending within 3 months - Children	45	682	6.6%	9.7%	11.5%	12.0%
% of FP17s for the same patient ID Re-attending within 3 months - Adults	104	1,189	8.7%	14.3%	15.8%	15.9%
% of FP17s for the same patient ID Re-attending between 3 & 9 months - Children	431	682	63.2%	61.5%	60.5%	58.0%
% of FP17s for the same patient ID Re-attending between 3 & 9 months - Adults	719	1,189	60.5%	52.2%	51.8%	50.5%
% of FP17s for Band 1 Urgent Courses	25	1,755	1.4%	8.2%	9.5%	9.0%
% of FP17s Relating to Free Repair or Replacements	4	1,755	0.2%	0.8%	0.7%	0.8%
% of FP17s Relating to Continuations	40	1,755	2.3%	1.2%	1.0%	1.1%
% of Patients satisfied with the dentistry they have received	3	4	N/A	92.2%	92.1%	91.5%
% of Patients satisfied with the time they had to wait for an appointment	4	4	N/A	89.0%	88.3%	87.9%

^{*} This is based on patients treated on this contract for their most recent course of treatment.
Figures in italics indicate the base number of FP17s or Patient Questionnaire responses are less than 100. N/A is shown where the base number of responses is less than 10 during the period. % is calculated as Quantity/Base number*100

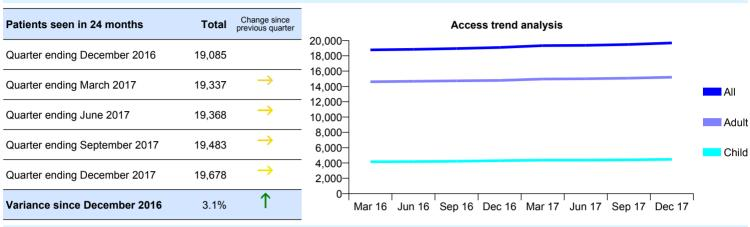


Q65 - Vital Signs At a Glance Contract Report for 101435/0006 - December 2017

Name or company name	IDH Limited
Contract type name	GDS Contract
Purpose of contract	General
Contract start date	01/04/2006
Contract end date	

17/18 Contracted general activity (UDA)	54,360
Carry forward general activity (UDA)	0
17/18 Contracted orthodontic activity (UOA)	0
Carry forward orthodontic activity (UOA)	0
Baseline contract value	£1,193,941.93

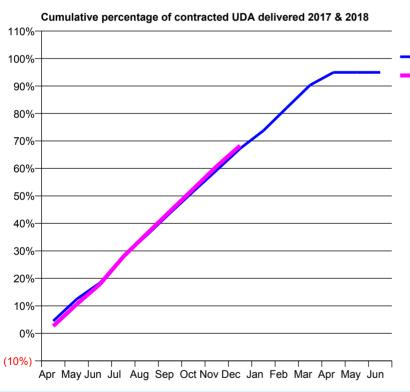
ACCESS*



2017

2018

ACTIVITY



	Adjusted Scheduled Ac	tivity (UDA)
Month	2017	2018
April	2,489	1,429
May	6,867	5,749
June	10,152	9,716
July	15,517	15,168
August	19,703	19,691
September	24,166	24,151
October	28,525	28,576
November	32,791	33,048
December	37,126	37,131
January	40,734	
February	45,333	_
March	49,885	
April	52,428	
May	52,435	
June	52,427	

COALITI						
	Quantity	Base Number	Contract	AT	Region	England
% of FP17s for the same patient ID Re-attending within 3 months - Children	242	4,303	5.6%	9.7%	11.5%	12.0%
% of FP17s for the same patient ID Re-attending within 3 months - Adults	1,377	13,743	10.0%	14.3%	15.8%	15.9%
% of FP17s for the same patient ID Re-attending between 3 & 9 months - Children	2,119	4,303	49.2%	61.5%	60.5%	58.0%
% of FP17s for the same patient ID Re-attending between 3 & 9 months - Adults	6,420	13,743	46.7%	52.2%	51.8%	50.5%
% of FP17s for Band 1 Urgent Courses	728	17,048	4.3%	8.2%	9.5%	9.0%
% of FP17s Relating to Free Repair or Replacements	58	17,048	0.3%	0.8%	0.7%	0.8%
% of FP17s Relating to Continuations	359	17,048	2.1%	1.2%	1.0%	1.1%
% of Patients satisfied with the dentistry they have received	31	33	93.9%	92.2%	92.1%	91.5%
% of Patients satisfied with the time they had to wait for an appointment	30	33	90.9%	89.0%	88.3%	87.9%

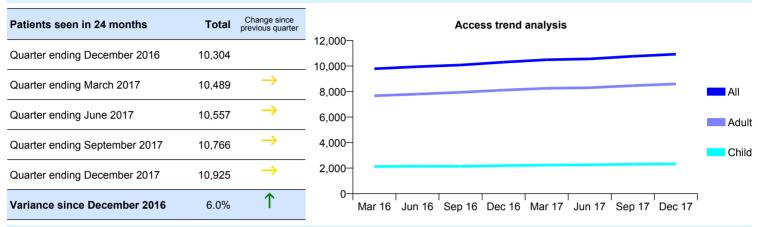


Q65 - Vital Signs At a Glance Contract Report for 101435/0007 - December 2017

Name or company name	IDH Limited
Contract type name	GDS Contract
Purpose of contract	General
Contract start date	01/04/2006
Contract end date	_

17/18 Contracted general activity (UDA)	32,000
Carry forward general activity (UDA)	1,266
17/18 Contracted orthodontic activity (UOA)	0
Carry forward orthodontic activity (UOA)	0
Baseline contract value	£764,216.62

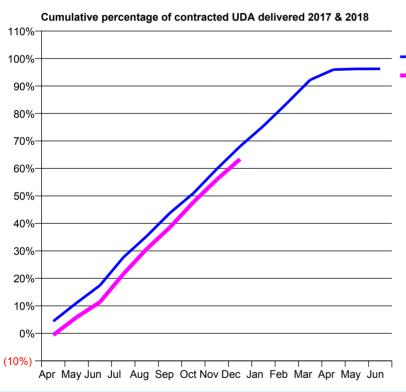
ACCESS*



2017

2018

ACTIVITY



Adjusted Scheduled Act	tivity (UDA)
2017	2018
1,476	-201
3,716	1,876
5,851	3,649
9,257	6,908
11,844	9,820
14,681	12,362
17,074	15,271
20,020	17,895
22,785	20,290
25,269	
28,032	
30,879	
32,143	
32,226	
32,227	
	2017 1,476 3,716 5,851 9,257 11,844 14,681 17,074 20,020 22,785 25,269 28,032 30,879 32,143 32,226

COALITI						
	Quantity	Base Number	Contract	AT	Region	England
% of FP17s for the same patient ID Re-attending within 3 months - Children	86	2,188	3.9%	9.7%	11.5%	12.0%
% of FP17s for the same patient ID Re-attending within 3 months - Adults	716	7,344	9.7%	14.3%	15.8%	15.9%
% of FP17s for the same patient ID Re-attending between 3 & 9 months - Children	1,156	2,188	52.8%	61.5%	60.5%	58.0%
% of FP17s for the same patient ID Re-attending between 3 & 9 months - Adults	3,310	7,344	45.1%	52.2%	51.8%	50.5%
% of FP17s for Band 1 Urgent Courses	736	9,031	8.1%	8.2%	9.5%	9.0%
% of FP17s Relating to Free Repair or Replacements	84	9,031	0.9%	0.8%	0.7%	0.8%
% of FP17s Relating to Continuations	104	9,031	1.2%	1.2%	1.0%	1.1%
% of Patients satisfied with the dentistry they have received	17	17	100.0%	92.2%	92.1%	91.5%
% of Patients satisfied with the time they had to wait for an appointment	16	17	94.1%	89.0%	88.3%	87.9%

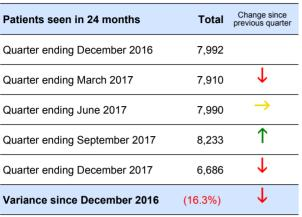


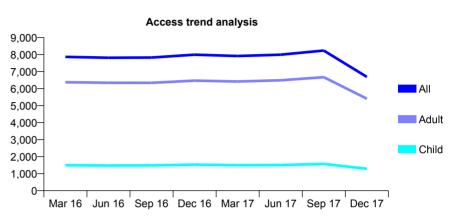
Q65 - Vital Signs At a Glance Contract Report for 101435/0012 - December 2017

Name or company name	IDH Limited
Contract type name	GDS Contract
Purpose of contract	General
Contract start date	01/04/2006
Contract end date	31/10/2017

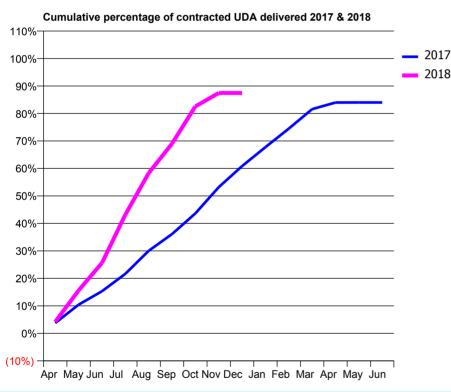
17/18 Contracted general activity (UDA)	14,515
Carry forward general activity (UDA)	0
17/18 Contracted orthodontic activity (UOA)	0
Carry forward orthodontic activity (UOA)	0
Baseline contract value	£276,221.33

ACCESS*





ACTIVITY



	Adjusted Scheduled Acti	vity (UDA)
Month	2017	2018
April	870	616
May	2,404	2,268
June	3,523	3,718
July	4,983	6,268
August	6,909	8,461
September	8,307	10,019
October	10,039	11,983
November	12,230	12,692
December	13,994	12,692
January	15,583	
February	17,130	
March	18,765	
April	19,312	
May	19,319	
June	19,319	

Q0712111						
	Quantity	Base Number	Contract	AT	Region	England
% of FP17s for the same patient ID Re-attending within 3 months - Children	54	1,494	3.6%	9.7%	11.5%	12.0%
% of FP17s for the same patient ID Re-attending within 3 months - Adults	480	5,576	8.6%	14.3%	15.8%	15.9%
% of FP17s for the same patient ID Re-attending between 3 & 9 months - Children	841	1,494	56.3%	61.5%	60.5%	58.0%
% of FP17s for the same patient ID Re-attending between 3 & 9 months - Adults	2,946	5,576	52.8%	52.2%	51.8%	50.5%
% of FP17s for Band 1 Urgent Courses	353	6,780	5.2%	8.2%	9.5%	9.0%
% of FP17s Relating to Free Repair or Replacements	28	6,780	0.4%	0.8%	0.7%	0.8%
% of FP17s Relating to Continuations	85	6,780	1.3%	1.2%	1.0%	1.1%
% of Patients satisfied with the dentistry they have received	14	14	100.0%	92.2%	92.1%	91.5%
% of Patients satisfied with the time they had to wait for an appointment	12	14	85.7%	89.0%	88.3%	87.9%

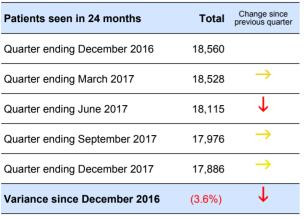


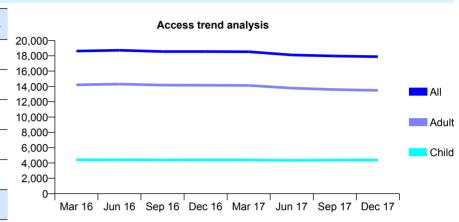
Q65 - Vital Signs At a Glance Contract Report for 101435/0020 - December 2017

Name or company name	IDH Limited
Contract type name	GDS Contract
Purpose of contract	General
Contract start date	01/04/2006
Contract end date	

17/18 Contracted general activity (UDA)	58,560
Carry forward general activity (UDA)	0
17/18 Contracted orthodontic activity (UOA)	0
Carry forward orthodontic activity (UOA)	0
Baseline contract value	£1,509,865.05

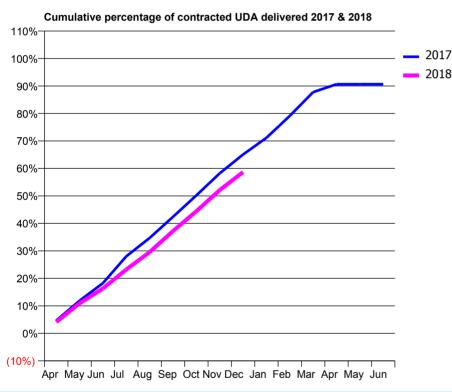
ACCESS*





2017

ACTIVITY



	Adjusted Scheduled Acti	vity (UDA)
Month	2017	2018
April	2,832	2,410
May	7,262	6,401
June	11,149	9,550
July	17,105	13,613
August	21,180	17,319
September	25,872	21,789
October	30,622	26,009
November	35,525	30,514
December	39,694	34,349
January	43,390	
February	48,266	
March	53,533	
April	55,275	
May	55,300	
June	55,295	

40 /12/1						
	Quantity	Base Number	Contract	AT	Region	England
% of FP17s for the same patient ID Re-attending within 3 months - Children	277	3,953	7.0%	9.7%	11.5%	12.0%
% of FP17s for the same patient ID Re-attending within 3 months - Adults	1,340	11,076	12.1%	14.3%	15.8%	15.9%
% of FP17s for the same patient ID Re-attending between 3 & 9 months - Children	1,946	3,953	49.2%	61.5%	60.5%	58.0%
% of FP17s for the same patient ID Re-attending between 3 & 9 months - Adults	4,948	11,076	44.7%	52.2%	51.8%	50.5%
% of FP17s for Band 1 Urgent Courses	1,589	14,361	11.1%	8.2%	9.5%	9.0%
% of FP17s Relating to Free Repair or Replacements	55	14,361	0.4%	0.8%	0.7%	0.8%
% of FP17s Relating to Continuations	214	14,361	1.5%	1.2%	1.0%	1.1%
% of Patients satisfied with the dentistry they have received	26	29	89.7%	92.2%	92.1%	91.5%
% of Patients satisfied with the time they had to wait for an appointment	27	29	93.1%	89.0%	88.3%	87.9%

^{*} This is based on patients treated on this contract for their most recent course of treatment.
Figures in italics indicate the base number of FP17s or Patient Questionnaire responses are less than 100. N/A is shown where the base number of responses is less than 10 during the period. % is calculated as Quantity/Base number*100

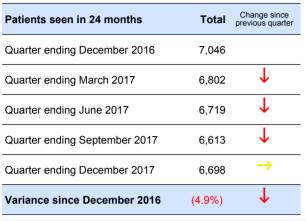


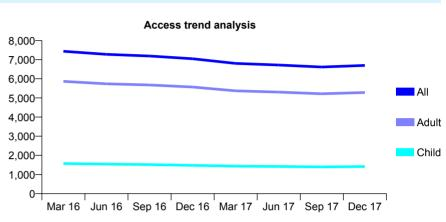
Q65 - Vital Signs At a Glance Contract Report for 101435/0055 - December 2017

Name or company name	IDH Limited
Contract type name	GDS Contract
Purpose of contract	General
Contract start date	02/01/2007
Contract end date	

17/18 Contracted general activity (UDA)	21,000
Carry forward general activity (UDA)	689
17/18 Contracted orthodontic activity (UOA)	0
Carry forward orthodontic activity (UOA)	0
Baseline contract value	£480,454.92

ACCESS*

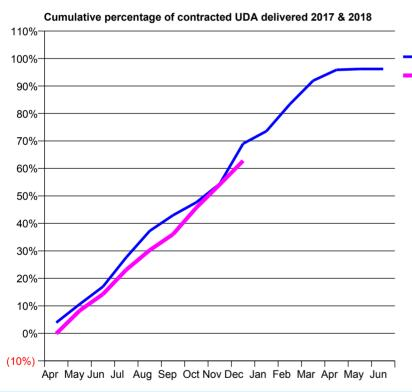




2017

2018

ACTIVITY



	Adjusted Scheduled Ac	tivity (UDA)
Month	2017	2018
April	706	-23
May	1,908	1,736
June	3,059	2,998
July	4,981	4,863
August	6,706	6,354
September	7,733	7,572
October	8,583	9,606
November	9,792	11,374
December	12,419	13,180
January	13,241	
February	15,003	
March	16,549	
April	17,255	
May	17,311	
June	17,311	

40712111						
	Quantity	Base Number	Contract	AT	Region	England
% of FP17s for the same patient ID Re-attending within 3 months - Children	76	1,431	5.3%	9.7%	11.5%	12.0%
% of FP17s for the same patient ID Re-attending within 3 months - Adults	707	5,299	13.3%	14.3%	15.8%	15.9%
% of FP17s for the same patient ID Re-attending between 3 & 9 months - Children	735	1,431	51.4%	61.5%	60.5%	58.0%
% of FP17s for the same patient ID Re-attending between 3 & 9 months - Adults	2,582	5,299	48.7%	52.2%	51.8%	50.5%
% of FP17s for Band 1 Urgent Courses	605	6,411	9.4%	8.2%	9.5%	9.0%
% of FP17s Relating to Free Repair or Replacements	72	6,411	1.1%	0.8%	0.7%	0.8%
% of FP17s Relating to Continuations	68	6,411	1.1%	1.2%	1.0%	1.1%
% of Patients satisfied with the dentistry they have received	23	24	95.8%	92.2%	92.1%	91.5%
% of Patients satisfied with the time they had to wait for an appointment	17	24	70.8%	89.0%	88.3%	87.9%

^{*} This is based on patients treated on this contract for their most recent course of treatment.
Figures in italics indicate the base number of FP17s or Patient Questionnaire responses are less than 100. N/A is shown where the base number of responses is less than 10 during the period. % is calculated as Quantity/Base number*100



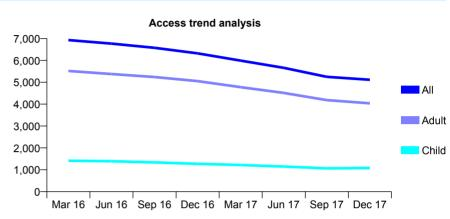
Q65 - Vital Signs At a Glance Contract Report for 101435/0069 - December 2017

Name or company name	IDH Limited
Contract type name	GDS Contract
Purpose of contract	General
Contract start date	07/09/2007
Contract end date	

17/18 Contracted general activity (UDA)	21,132
Carry forward general activity (UDA)	0
17/18 Contracted orthodontic activity (UOA)	0
Carry forward orthodontic activity (UOA)	0
Baseline contract value	£428,526.43

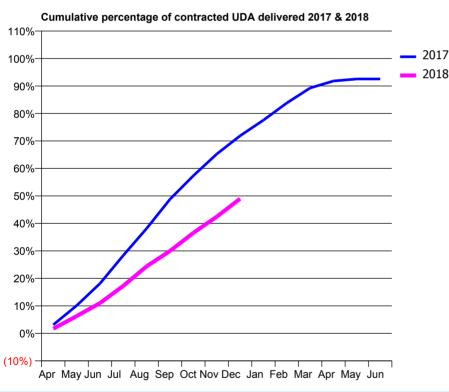
ACCESS*





2017

ACTIVITY



	Adjusted Scheduled Act	ivity (UDA)
Month	2017	2018
April	457	358
May	1,480	1,326
June	2,653	2,327
July	4,151	3,654
August	5,588	5,157
September	7,144	6,336
October	8,392	7,725
November	9,546	8,968
December	10,517	10,349
January	11,351	
February	12,264	_
March	13,063	
April	13,434	
May	13,541	
June	13,541	

Q0/12.1.						
	Quantity	Base Number	Contract	AT	Region	England
% of FP17s for the same patient ID Re-attending within 3 months - Children	59	1,087	5.4%	9.7%	11.5%	12.0%
% of FP17s for the same patient ID Re-attending within 3 months - Adults	467	3,522	13.3%	14.3%	15.8%	15.9%
% of FP17s for the same patient ID Re-attending between 3 & 9 months - Children	510	1,087	46.9%	61.5%	60.5%	58.0%
% of FP17s for the same patient ID Re-attending between 3 & 9 months - Adults	1,281	3,522	36.4%	52.2%	51.8%	50.5%
% of FP17s for Band 1 Urgent Courses	379	4,362	8.7%	8.2%	9.5%	9.0%
% of FP17s Relating to Free Repair or Replacements	15	4,362	0.3%	0.8%	0.7%	0.8%
% of FP17s Relating to Continuations	62	4,362	1.4%	1.2%	1.0%	1.1%
% of Patients satisfied with the dentistry they have received	11	14	78.6%	92.2%	92.1%	91.5%
% of Patients satisfied with the time they had to wait for an appointment	11	14	78.6%	89.0%	88.3%	87.9%

^{*} This is based on patients treated on this contract for their most recent course of treatment.
Figures in italics indicate the base number of FP17s or Patient Questionnaire responses are less than 100. N/A is shown where the base number of responses is less than 10 during the period. % is calculated as Quantity/Base number*100



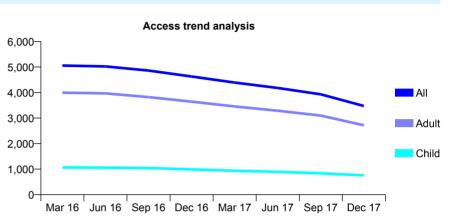
Q65 - Vital Signs At a Glance Contract Report for 101435/0080 - December 2017

Name or company name	IDH Limited
Contract type name	GDS Contract
Purpose of contract	General
Contract start date	18/01/2008
Contract end date	31/12/2017

17/18 Contracted general activity (UDA)	11,638
Carry forward general activity (UDA)	0
17/18 Contracted orthodontic activity (UOA)	0
Carry forward orthodontic activity (UOA)	0
Baseline contract value	£232,785.60

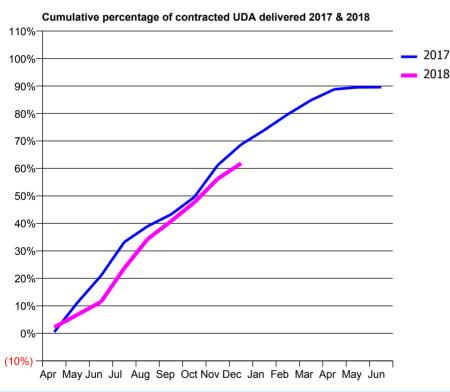
ACCESS*





2017

ACTIVITY



	Adjusted Scheduled Activ	ity (UDA)
Month	2017	2018
April	48	261
May	1,074	794
June	1,994	1,332
July	3,161	2,764
August	3,711	3,995
September	4,117	4,749
October	4,719	5,547
November	5,824	6,545
December	6,538	7,197
January	7,042	
February	7,585	
March	8,074	
April	8,452	
May	8,518	
June	8,523	

Q0/12/11						
	Quantity	Base Number	Contract	AT	Region	England
% of FP17s for the same patient ID Re-attending within 3 months - Children	24	657	3.7%	9.7%	11.5%	12.0%
% of FP17s for the same patient ID Re-attending within 3 months - Adults	277	2,251	12.3%	14.3%	15.8%	15.9%
% of FP17s for the same patient ID Re-attending between 3 & 9 months - Children	288	657	43.8%	61.5%	60.5%	58.0%
% of FP17s for the same patient ID Re-attending between 3 & 9 months - Adults	615	2,251	27.3%	52.2%	51.8%	50.5%
% of FP17s for Band 1 Urgent Courses	110	2,766	4.0%	8.2%	9.5%	9.0%
% of FP17s Relating to Free Repair or Replacements	28	2,766	1.0%	0.8%	0.7%	0.8%
% of FP17s Relating to Continuations	69	2,766	2.5%	1.2%	1.0%	1.1%
% of Patients satisfied with the dentistry they have received	4	5	N/A	92.2%	92.1%	91.5%
% of Patients satisfied with the time they had to wait for an appointment	3	5	N/A	89.0%	88.3%	87.9%



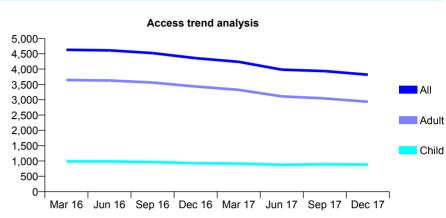
Q65 - Vital Signs At a Glance Contract Report for 101435/0084 - December 2017

Name or company name	IDH Limited
Contract type name	GDS Contract
Purpose of contract	General
Contract start date	01/02/2008
Contract end date	

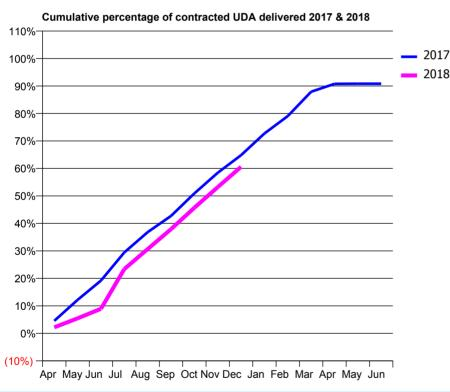
17/18 Contracted general activity (UDA)	12,011
Carry forward general activity (UDA)	0
17/18 Contracted orthodontic activity (UOA)	0
Carry forward orthodontic activity (UOA)	0
Baseline contract value	£280,787.91

ACCESS*





ACTIVITY



	Adjusted Scheduled Acti	vity (UDA)
Month	2017	2018
April	546	264
May	1,465	658
June	2,308	1,075
July	3,538	2,812
August	4,424	3,684
September	5,131	4,553
October	6,116	5,491
November	7,018	6,391
December	7,786	7,277
January	8,733	
February	9,495	_
March	10,559	
April	10,902	
May	10,908	
June	10,908	

40712111						
	Quantity	Base Number	Contract	AT	Region	England
% of FP17s for the same patient ID Re-attending within 3 months - Children	40	720	5.6%	9.7%	11.5%	12.0%
% of FP17s for the same patient ID Re-attending within 3 months - Adults	329	2,415	13.6%	14.3%	15.8%	15.9%
% of FP17s for the same patient ID Re-attending between 3 & 9 months - Children	351	720	48.8%	61.5%	60.5%	58.0%
% of FP17s for the same patient ID Re-attending between 3 & 9 months - Adults	992	2,415	41.1%	52.2%	51.8%	50.5%
% of FP17s for Band 1 Urgent Courses	153	2,982	5.1%	8.2%	9.5%	9.0%
% of FP17s Relating to Free Repair or Replacements	4	2,982	0.1%	0.8%	0.7%	0.8%
% of FP17s Relating to Continuations	91	2,982	3.1%	1.2%	1.0%	1.1%
% of Patients satisfied with the dentistry they have received	5	5	N/A	92.2%	92.1%	91.5%
% of Patients satisfied with the time they had to wait for an appointment	5	5	N/A	89.0%	88.3%	87.9%



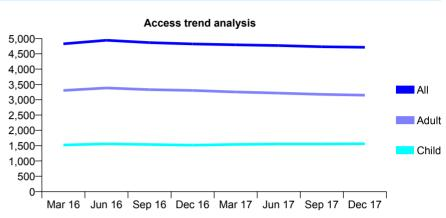
Q65 - Vital Signs At a Glance Contract Report for 101435/0107 - December 2017

Name or company name	IDH Limited
Contract type name	GDS Contract
Purpose of contract	General
Contract start date	01/07/2008
Contract end date	

17/18 Contracted general activity (UDA)	15,000
Carry forward general activity (UDA)	0
17/18 Contracted orthodontic activity (UOA)	0
Carry forward orthodontic activity (UOA)	0
Baseline contract value	£311,601.56

ACCESS*

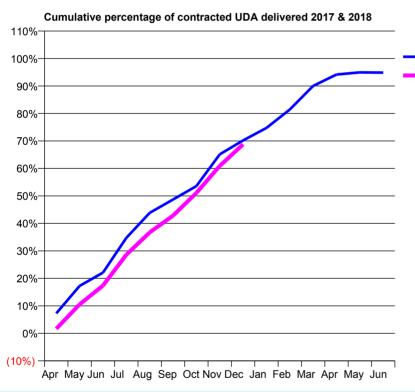




2017

2018

ACTIVITY



	Adjusted Scheduled Acti	vity (UDA)
Month	2017	2018
April	1,089	253
May	2,589	1,582
June	3,314	2,607
July	5,210	4,289
August	6,575	5,509
September	7,305	6,422
October	8,035	7,663
November	9,769	9,137
December	10,529	10,314
January	11,209	
February	12,215	
March	13,502	
April	14,124	
May	14,241	
June	14,229	

Q0/12.1.						
	Quantity	Base Number	Contract	AT	Region	England
% of FP17s for the same patient ID Re-attending within 3 months - Children	155	1,729	9.0%	9.7%	11.5%	12.0%
% of FP17s for the same patient ID Re-attending within 3 months - Adults	376	2,974	12.6%	14.3%	15.8%	15.9%
% of FP17s for the same patient ID Re-attending between 3 & 9 months - Children	965	1,729	55.8%	61.5%	60.5%	58.0%
% of FP17s for the same patient ID Re-attending between 3 & 9 months - Adults	1,484	2,974	49.9%	52.2%	51.8%	50.5%
% of FP17s for Band 1 Urgent Courses	462	4,404	10.5%	8.2%	9.5%	9.0%
% of FP17s Relating to Free Repair or Replacements	11	4,404	0.2%	0.8%	0.7%	0.8%
% of FP17s Relating to Continuations	89	4,404	2.0%	1.2%	1.0%	1.1%
% of Patients satisfied with the dentistry they have received	4	4	N/A	92.2%	92.1%	91.5%
% of Patients satisfied with the time they had to wait for an appointment	4	4	N/A	89.0%	88.3%	87.9%

^{*} This is based on patients treated on this contract for their most recent course of treatment.
Figures in italics indicate the base number of FP17s or Patient Questionnaire responses are less than 100. N/A is shown where the base number of responses is less than 10 during the period. % is calculated as Quantity/Base number*100

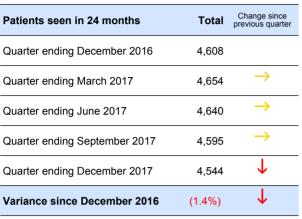


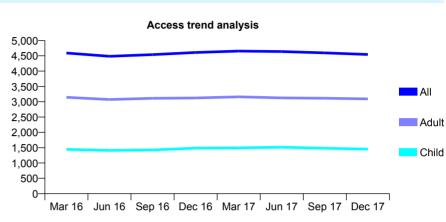
Q65 - Vital Signs At a Glance Contract Report for 101435/0119 - December 2017

Name or company name	IDH Limited
Contract type name	GDS Contract
Purpose of contract	General
Contract start date	08/12/2008
Contract end date	28/02/2018

17/18 Contracted general activity (UDA)	14,316
Carry forward general activity (UDA)	0
17/18 Contracted orthodontic activity (UOA)	0
Carry forward orthodontic activity (UOA)	0
Baseline contract value	£297,695.57

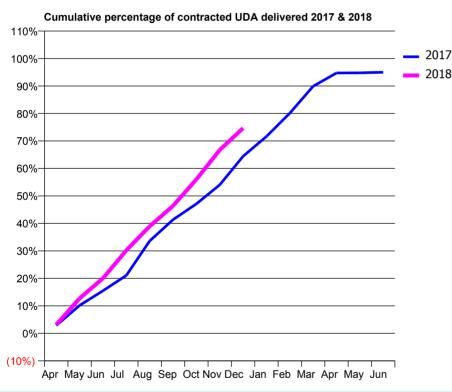
ACCESS*





2017

ACTIVITY



	Adjusted Scheduled Act	tivity (UDA)
Month	2017	2018
April	451	458
May	1,590	1,822
June	2,418	2,868
July	3,293	4,323
August	5,252	5,578
September	6,459	6,640
October	7,359	8,021
November	8,437	9,552
December	10,061	10,688
January	11,187	
February	12,509	
March	14,039	
April	14,794	
May	14,800	
June	14,833	

COALITI						
	Quantity	Base Number	Contract	AT	Region	England
% of FP17s for the same patient ID Re-attending within 3 months - Children	110	1,451	7.6%	9.7%	11.5%	12.0%
% of FP17s for the same patient ID Re-attending within 3 months - Adults	398	2,777	14.3%	14.3%	15.8%	15.9%
% of FP17s for the same patient ID Re-attending between 3 & 9 months - Children	833	1,451	57.4%	61.5%	60.5%	58.0%
% of FP17s for the same patient ID Re-attending between 3 & 9 months - Adults	1,363	2,777	49.1%	52.2%	51.8%	50.5%
% of FP17s for Band 1 Urgent Courses	269	3,941	6.8%	8.2%	9.5%	9.0%
% of FP17s Relating to Free Repair or Replacements	14	3,941	0.4%	0.8%	0.7%	0.8%
% of FP17s Relating to Continuations	79	3,941	2.0%	1.2%	1.0%	1.1%
% of Patients satisfied with the dentistry they have received	6	8	N/A	92.2%	92.1%	91.5%
% of Patients satisfied with the time they had to wait for an appointment	7	8	N/A	89.0%	88.3%	87.9%

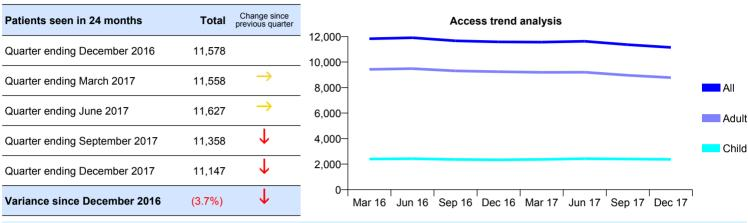


Q65 - Vital Signs At a Glance Contract Report for 101435/0122 - December 2017

Name or company name	IDH Limited
Contract type name	GDS Contract
Purpose of contract	General
Contract start date	01/04/2009
Contract end date	

17/18 Contracted general activity (UDA)	36,500
Carry forward general activity (UDA)	0
17/18 Contracted orthodontic activity (UOA)	0
Carry forward orthodontic activity (UOA)	0
Baseline contract value	£827,978.40

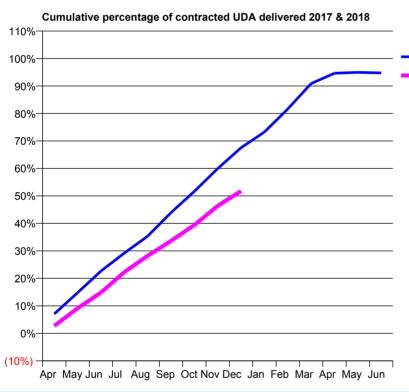
ACCESS*



2017

2018

ACTIVITY



	Adjusted Scheduled Ac	tivity (UDA)
Month	2017	2018
April	2,286	1,000
May	4,788	3,331
June	7,325	5,422
July	9,434	8,133
August	11,424	10,302
September	14,188	12,280
October	16,692	14,390
November	19,369	16,940
December	21,815	18,900
January	23,656	
February	26,375	_
March	29,357	
April	30,564	
May	30,669	
June	30,604	

4071211						
	Quantity	Base Number	Contract	AT	Region	England
% of FP17s for the same patient ID Re-attending within 3 months - Children	128	2,426	5.3%	9.7%	11.5%	12.0%
% of FP17s for the same patient ID Re-attending within 3 months - Adults	713	8,101	8.8%	14.3%	15.8%	15.9%
% of FP17s for the same patient ID Re-attending between 3 & 9 months - Children	1,433	2,426	59.1%	61.5%	60.5%	58.0%
% of FP17s for the same patient ID Re-attending between 3 & 9 months - Adults	4,196	8,101	51.8%	52.2%	51.8%	50.5%
% of FP17s for Band 1 Urgent Courses	576	9,993	5.8%	8.2%	9.5%	9.0%
% of FP17s Relating to Free Repair or Replacements	47	9,993	0.5%	0.8%	0.7%	0.8%
% of FP17s Relating to Continuations	109	9,993	1.1%	1.2%	1.0%	1.1%
% of Patients satisfied with the dentistry they have received	8	9	N/A	92.2%	92.1%	91.5%
% of Patients satisfied with the time they had to wait for an appointment	6	9	N/A	89.0%	88.3%	87.9%

^{*} This is based on patients treated on this contract for their most recent course of treatment.
Figures in italics indicate the base number of FP17s or Patient Questionnaire responses are less than 100. N/A is shown where the base number of responses is less than 10 during the period. % is calculated as Quantity/Base number*100

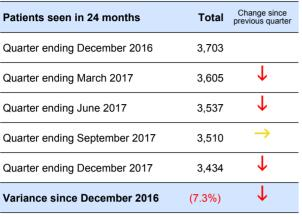


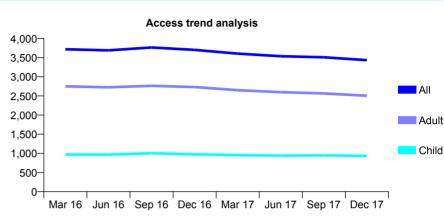
Q65 - Vital Signs At a Glance Contract Report for 101435/0124 - December 2017

Name or company name	IDH Limited
Contract type name	GDS Contract
Purpose of contract	General
Contract start date	01/03/2010
Contract end date	_

17/18 Contracted general activity (UDA)	12,116
Carry forward general activity (UDA)	0
17/18 Contracted orthodontic activity (UOA)	0
Carry forward orthodontic activity (UOA)	0
Baseline contract value	£306,293.97

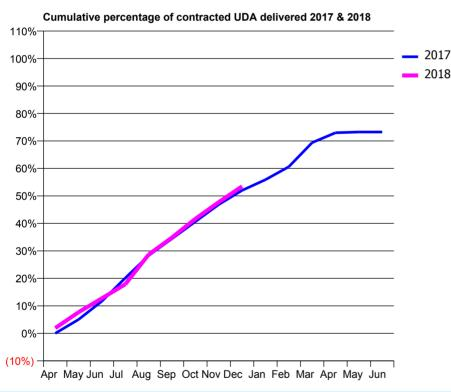
ACCESS*





2017

ACTIVITY



	Adjusted Scheduled Activi	ity (UDA)
Month	2017	2018
April	-1	233
May	612	933
June	1,421	1,547
July	2,442	2,166
August	3,430	3,478
September	4,172	4,225
October	4,927	5,049
November	5,679	5,781
December	6,303	6,483
January	6,773	
February	7,344	
March	8,409	
April	8,843	
May	8,875	
June	8,875	

40/12/1						
	Quantity	Base Number	Contract	AT	Region	England
% of FP17s for the same patient ID Re-attending within 3 months - Children	82	893	9.2%	9.7%	11.5%	12.0%
% of FP17s for the same patient ID Re-attending within 3 months - Adults	357	2,027	17.6%	14.3%	15.8%	15.9%
% of FP17s for the same patient ID Re-attending between 3 & 9 months - Children	454	893	50.8%	61.5%	60.5%	58.0%
% of FP17s for the same patient ID Re-attending between 3 & 9 months - Adults	751	2,027	37.0%	52.2%	51.8%	50.5%
% of FP17s for Band 1 Urgent Courses	346	2,747	12.6%	8.2%	9.5%	9.0%
% of FP17s Relating to Free Repair or Replacements	5	2,747	0.2%	0.8%	0.7%	0.8%
% of FP17s Relating to Continuations	63	2,747	2.3%	1.2%	1.0%	1.1%
% of Patients satisfied with the dentistry they have received	2	2	N/A	92.2%	92.1%	91.5%
% of Patients satisfied with the time they had to wait for an appointment	2	2	N/A	89.0%	88.3%	87.9%

^{*} This is based on patients treated on this contract for their most recent course of treatment.
Figures in italics indicate the base number of FP17s or Patient Questionnaire responses are less than 100. N/A is shown where the base number of responses is less than 10 during the period. % is calculated as Quantity/Base number*100



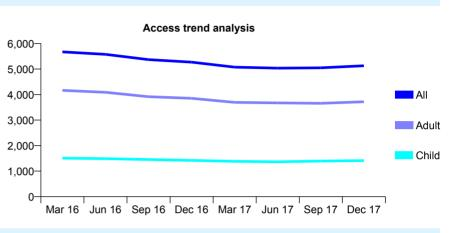
Q65 - Vital Signs At a Glance Contract Report for 101435/0131 - December 2017

Name or company name	IDH Limited
Contract type name	GDS Contract
Purpose of contract	General
Contract start date	01/04/2010
Contract end date	_

17/18 Contracted general activity (UDA)	17,467
Carry forward general activity (UDA)	0
17/18 Contracted orthodontic activity (UOA)	0
Carry forward orthodontic activity (UOA)	0
Baseline contract value	£441,510.42

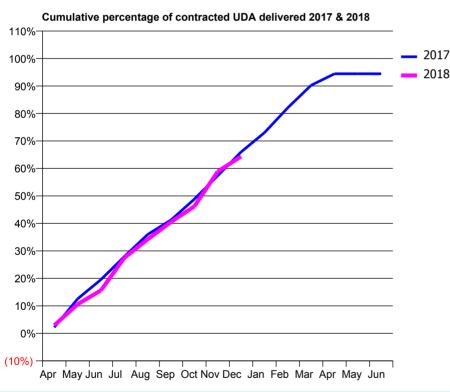
ACCESS*





2017

ACTIVITY



	Adjusted Scheduled Ac	tivity (UDA)
Month	2017	2018
April	383	510
May	2,193	1,850
June	3,420	2,734
July	4,882	4,802
August	6,284	5,976
September	7,210	7,079
October	8,532	8,068
November	10,017	10,285
December	11,527	11,239
January	12,752	
February	14,337	_
March	15,765	
April	16,496	
May	16,495	
June	16,495	-

40712111						
	Quantity	Base Number	Contract	AT	Region	England
% of FP17s for the same patient ID Re-attending within 3 months - Children	112	1,320	8.5%	9.7%	11.5%	12.0%
% of FP17s for the same patient ID Re-attending within 3 months - Adults	406	3,135	13.0%	14.3%	15.8%	15.9%
% of FP17s for the same patient ID Re-attending between 3 & 9 months - Children	603	1,320	45.7%	61.5%	60.5%	58.0%
% of FP17s for the same patient ID Re-attending between 3 & 9 months - Adults	1,294	3,135	41.3%	52.2%	51.8%	50.5%
% of FP17s for Band 1 Urgent Courses	282	4,204	6.7%	8.2%	9.5%	9.0%
% of FP17s Relating to Free Repair or Replacements	15	4,204	0.4%	0.8%	0.7%	0.8%
% of FP17s Relating to Continuations	97	4,204	2.3%	1.2%	1.0%	1.1%
% of Patients satisfied with the dentistry they have received	4	4	N/A	92.2%	92.1%	91.5%
% of Patients satisfied with the time they had to wait for an appointment	4	4	N/A	89.0%	88.3%	87.9%



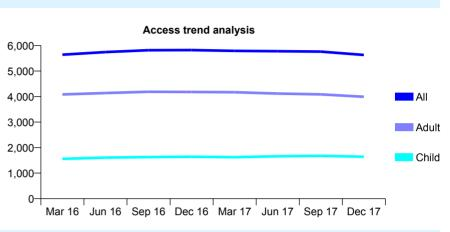
Q65 - Vital Signs At a Glance Contract Report for 101435/0138 - December 2017

Name or company name	IDH Limited
Contract type name	GDS Contract
Purpose of contract	General
Contract start date	16/08/2010
Contract end date	

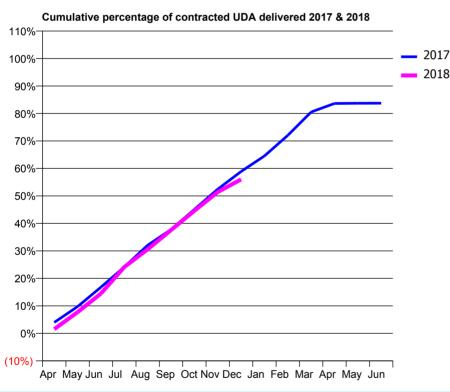
17/18 Contracted general activity (UDA)	22,590
Carry forward general activity (UDA)	0
17/18 Contracted orthodontic activity (UOA)	0
Carry forward orthodontic activity (UOA)	0
Baseline contract value	£570,037.28

ACCESS*





ACTIVITY



	Adjusted Scheduled Act	tivity (UDA)
Month	2017	2018
April	903	348
May	2,202	1,747
June	3,801	3,274
July	5,457	5,454
August	7,247	6,908
September	8,532	8,489
October	10,190	10,074
November	11,852	11,611
December	13,303	12,654
January	14,577	
February	16,271	_
March	18,191	
April	18,892	
May	18,911	
June	18,915	-

40712111						
	Quantity	Base Number	Contract	AT	Region	England
% of FP17s for the same patient ID Re-attending within 3 months - Children	168	2,054	8.2%	9.7%	11.5%	12.0%
% of FP17s for the same patient ID Re-attending within 3 months - Adults	483	3,930	12.3%	14.3%	15.8%	15.9%
% of FP17s for the same patient ID Re-attending between 3 & 9 months - Children	1,337	2,054	65.1%	61.5%	60.5%	58.0%
% of FP17s for the same patient ID Re-attending between 3 & 9 months - Adults	2,263	3,930	57.6%	52.2%	51.8%	50.5%
% of FP17s for Band 1 Urgent Courses	345	5,700	6.1%	8.2%	9.5%	9.0%
% of FP17s Relating to Free Repair or Replacements	18	5,700	0.3%	0.8%	0.7%	0.8%
% of FP17s Relating to Continuations	111	5,700	1.9%	1.2%	1.0%	1.1%
% of Patients satisfied with the dentistry they have received	6	7	N/A	92.2%	92.1%	91.5%
% of Patients satisfied with the time they had to wait for an appointment	6	7	N/A	89.0%	88.3%	87.9%

^{*} This is based on patients treated on this contract for their most recent course of treatment.
Figures in italics indicate the base number of FP17s or Patient Questionnaire responses are less than 100. N/A is shown where the base number of responses is less than 10 during the period. % is calculated as Quantity/Base number*100

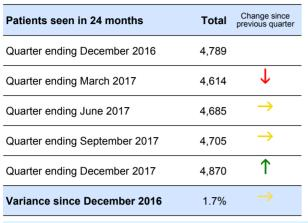


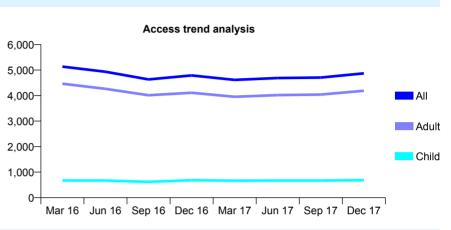
Q65 - Vital Signs At a Glance Contract Report for 101435/0140 - December 2017

Name or company name	IDH Limited
Contract type name	GDS Contract
Purpose of contract	General
Contract start date	16/08/2010
Contract end date	

17/18 Contracted general activity (UDA)	16,000
Carry forward general activity (UDA)	124
17/18 Contracted orthodontic activity (UOA)	0
Carry forward orthodontic activity (UOA)	0
Baseline contract value	£401.177.76

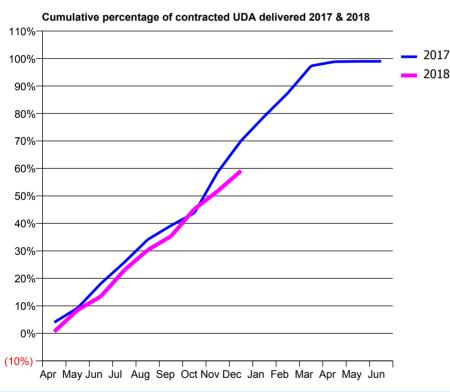
ACCESS*





2017

ACTIVITY



	Adjusted Scheduled Activi	ity (UDA)
Month	2017	2018
April	481	101
May	1,107	1,361
June	2,179	2,156
July	3,099	3,680
August	4,094	4,853
September	4,707	5,656
October	5,257	7,236
November	7,039	8,285
December	8,408	9,463
January	9,480	
February	10,491	
March	11,679	
April	11,861	
May	11,875	
June	11,876	

Q0/12.1.						
	Quantity	Base Number	Contract	AT	Region	England
% of FP17s for the same patient ID Re-attending within 3 months - Children	57	623	9.1%	9.7%	11.5%	12.0%
% of FP17s for the same patient ID Re-attending within 3 months - Adults	401	3,374	11.9%	14.3%	15.8%	15.9%
% of FP17s for the same patient ID Re-attending between 3 & 9 months - Children	255	623	40.9%	61.5%	60.5%	58.0%
% of FP17s for the same patient ID Re-attending between 3 & 9 months - Adults	1,033	3,374	30.6%	52.2%	51.8%	50.5%
% of FP17s for Band 1 Urgent Courses	298	3,910	7.6%	8.2%	9.5%	9.0%
% of FP17s Relating to Free Repair or Replacements	28	3,910	0.7%	0.8%	0.7%	0.8%
% of FP17s Relating to Continuations	91	3,910	2.3%	1.2%	1.0%	1.1%
% of Patients satisfied with the dentistry they have received	2	2	N/A	92.2%	92.1%	91.5%
% of Patients satisfied with the time they had to wait for an appointment	2	2	N/A	89.0%	88.3%	87.9%



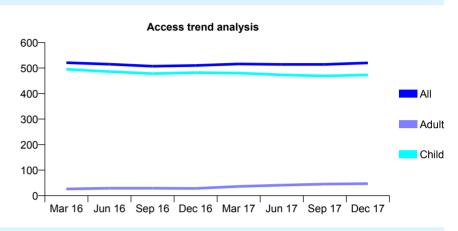
Q65 - Vital Signs At a Glance Contract Report for 104310/0001 - December 2017

Name or company name	Henleaze Dental Practice Ltd
Contract type name	GDS Contract
Purpose of contract	General
Contract start date	01/07/2010
Contract end date	

17/18 Contracted general activity (UDA)	612
Carry forward general activity (UDA)	-12
17/18 Contracted orthodontic activity (UOA)	0
Carry forward orthodontic activity (UOA)	0
Baseline contract value	£11,509.08

ACCESS*

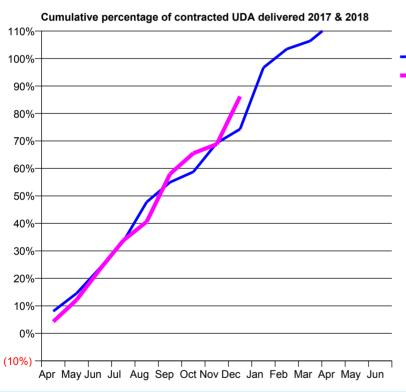
Patients seen in 24 months	Total	Change since previous quarter
Quarter ending December 2016	510	
Quarter ending March 2017	516	\rightarrow
Quarter ending June 2017	514	\rightarrow
Quarter ending September 2017	514	\rightarrow
Quarter ending December 2017	520	\rightarrow
Variance since December 2016	2.0%	\rightarrow



2017

2018

ACTIVITY



	Adjusted Scheduled Activity	y (UDA)
Month	2017	2018
April	49	26
May	89	75
June	146	143
July	205	207
August	292	249
September	336	355
October	360	401
November	424	421
December	455	527
January	592	
February	633	
March	651	
April	693	
May	702	
June	710	

QUALITY

40712111						
	Quantity	Base Number	Contract	AT	Region	England
% of FP17s for the same patient ID Re-attending within 3 months - Children	28	445	6.3%	9.7%	11.5%	12.0%
% of FP17s for the same patient ID Re-attending within 3 months - Adults	0	0	N/A	14.3%	15.8%	15.9%
% of FP17s for the same patient ID Re-attending between 3 & 9 months - Children	103	445	23.1%	61.5%	60.5%	58.0%
% of FP17s for the same patient ID Re-attending between 3 & 9 months - Adults	0	0	N/A	52.2%	51.8%	50.5%
% of FP17s for Band 1 Urgent Courses	17	407	4.2%	8.2%	9.5%	9.0%
% of FP17s Relating to Free Repair or Replacements	0	407	0.0%	0.8%	0.7%	0.8%
% of FP17s Relating to Continuations	0	407	0.0%	1.2%	1.0%	1.1%
% of Patients satisfied with the dentistry they have received	0	0	N/A	92.2%	92.1%	91.5%
% of Patients satisfied with the time they had to wait for an appointment	0	0	N/A	89.0%	88.3%	87.9%

* This is based on patients treated on this contract for their most recent course of treatment.
Figures in italics indicate the base number of FP17s or Patient Questionnaire responses are less than 100. N/A is shown where the base number of responses is less than 10 during the period. % is calculated as Quantity/Base number*100



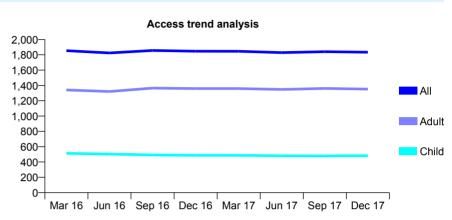
Q65 - Vital Signs At a Glance Contract Report for 106089/0001 - December 2017

Name or company name	Church Street Dental Practice Ltd
Contract type name	GDS Contract
Purpose of contract	General and Orthodontic
Contract start date	01/04/2010
Contract end date	

17/18 Contracted general activity (UDA)	3,250
Carry forward general activity (UDA)	30
17/18 Contracted orthodontic activity (UOA)	462
Carry forward orthodontic activity (UOA)	0
Baseline contract value	£101,364.32

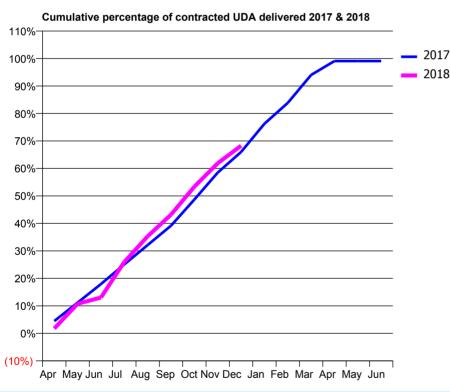
ACCESS*

Patients seen in 24 months	Total	Change since previous quarter
Quarter ending December 2016	1,847	
Quarter ending March 2017	1,846	\rightarrow
Quarter ending June 2017	1,829	\rightarrow
Quarter ending September 2017	1,841	\rightarrow
Quarter ending December 2017	1,834	\rightarrow
Variance since December 2016	(0.7%)	\rightarrow



2017

ACTIVITY



	Adjusted Scheduled Activ	ity (UDA)
Month	2017	2018
April	145	57
May	363	350
June	583	424
July	816	845
August	1,045	1,148
September	1,273	1,404
October	1,582	1,734
November	1,901	2,012
December	2,145	2,219
January	2,478	
February	2,726	
March	3,055	
April	3,220	
May	3,220	
June	3,220	

40712111						
	Quantity	Base Number	Contract	AT	Region	England
% of FP17s for the same patient ID Re-attending within 3 months - Children	61	571	10.7%	9.7%	11.5%	12.0%
% of FP17s for the same patient ID Re-attending within 3 months - Adults	235	1,357	17.3%	14.3%	15.8%	15.9%
% of FP17s for the same patient ID Re-attending between 3 & 9 months - Children	338	571	59.2%	61.5%	60.5%	58.0%
% of FP17s for the same patient ID Re-attending between 3 & 9 months - Adults	721	1,357	53.1%	52.2%	51.8%	50.5%
% of FP17s for Band 1 Urgent Courses	69	1,058	6.5%	8.2%	9.5%	9.0%
% of FP17s Relating to Free Repair or Replacements	7	1,058	0.7%	0.8%	0.7%	0.8%
% of FP17s Relating to Continuations	28	1,058	2.6%	1.2%	1.0%	1.1%
% of Patients satisfied with the dentistry they have received	4	4	N/A	92.2%	92.1%	91.5%
% of Patients satisfied with the time they had to wait for an appointment	4	4	N/A	89.0%	88.3%	87.9%

^{*} This is based on patients treated on this contract for their most recent course of treatment.
Figures in italics indicate the base number of FP17s or Patient Questionnaire responses are less than 100. N/A is shown where the base number of responses is less than 10 during the period. % is calculated as Quantity/Base number*100



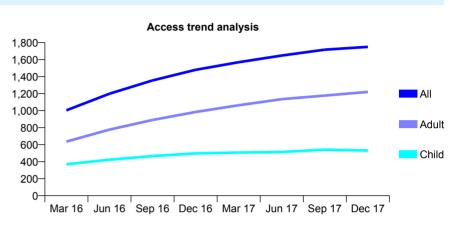
Q65 - Vital Signs At a Glance Contract Report for 106305/0001 - December 2017

Name or company name	G S Worrall & Associates
Contract type name	GDS Contract
Purpose of contract	General
Contract start date	02/09/2015
Contract end date	

17/18 Contracted general activity (UDA)	4,147
Carry forward general activity (UDA)	0
17/18 Contracted orthodontic activity (UOA)	0
Carry forward orthodontic activity (UOA)	0
Baseline contract value	£112,378.92

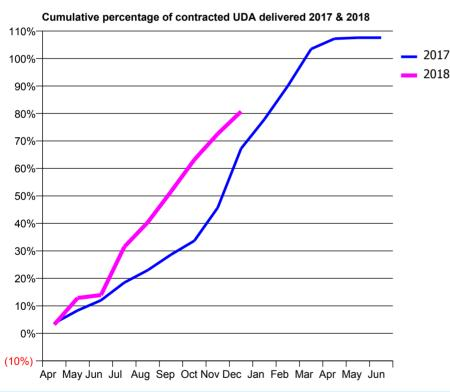
ACCESS*

Patients seen in 24 months	Total	Change since previous quarter
Quarter ending December 2016	1,479	
Quarter ending March 2017	1,568	1
Quarter ending June 2017	1,647	1
Quarter ending September 2017	1,716	1
Quarter ending December 2017	1,749	\rightarrow
Variance since December 2016	18.3%	1



2017

ACTIVITY



	Adjusted Scheduled Acti	vity (UDA)
Month	2017	2018
April	125	134
May	281	534
June	404	578
July	622	1,304
August	773	1,674
September	964	2,139
October	1,134	2,621
November	1,539	3,011
December	2,263	3,346
January	2,621	
February	3,029	_
March	3,482	
April	3,608	
May	3,620	
June	3,620	

40712111						
	Quantity	Base Number	Contract	AT	Region	England
% of FP17s for the same patient ID Re-attending within 3 months - Children	46	603	7.6%	9.7%	11.5%	12.0%
% of FP17s for the same patient ID Re-attending within 3 months - Adults	183	1,260	14.5%	14.3%	15.8%	15.9%
% of FP17s for the same patient ID Re-attending between 3 & 9 months - Children	378	603	62.7%	61.5%	60.5%	58.0%
% of FP17s for the same patient ID Re-attending between 3 & 9 months - Adults	687	1,260	54.5%	52.2%	51.8%	50.5%
% of FP17s for Band 1 Urgent Courses	112	1,782	6.3%	8.2%	9.5%	9.0%
% of FP17s Relating to Free Repair or Replacements	8	1,782	0.4%	0.8%	0.7%	0.8%
% of FP17s Relating to Continuations	8	1,782	0.4%	1.2%	1.0%	1.1%
% of Patients satisfied with the dentistry they have received	2	2	N/A	92.2%	92.1%	91.5%
% of Patients satisfied with the time they had to wait for an appointment	2	2	N/A	89.0%	88.3%	87.9%

^{*} This is based on patients treated on this contract for their most recent course of treatment.
Figures in italics indicate the base number of FP17s or Patient Questionnaire responses are less than 100. N/A is shown where the base number of responses is less than 10 during the period. % is calculated as Quantity/Base number*100



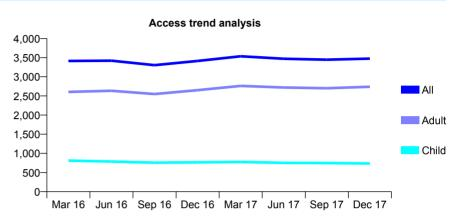
Q65 - Vital Signs At a Glance Contract Report for 107034/0003 - December 2017

Name or company name	TDK Dental Limited
Contract type name	GDS Contract
Purpose of contract	General
Contract start date	01/09/2008
Contract end date	

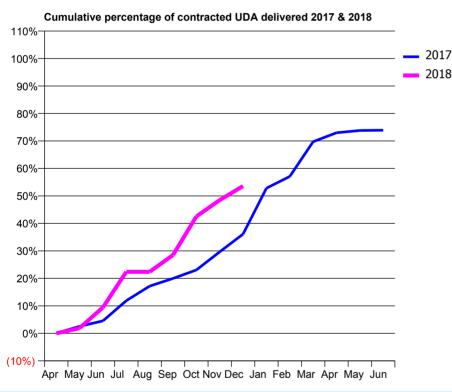
17/18 Contracted general activity (UDA)	13,778
Carry forward general activity (UDA)	0
17/18 Contracted orthodontic activity (UOA)	0
Carry forward orthodontic activity (UOA)	0
Baseline contract value	£347,819.72

ACCESS*





ACTIVITY



	Adjusted Scheduled A	Activity (UDA)
Month	2017	2018
April	7	0
May	353	262
June	626	1,304
July	1,641	3,085
August	2,368	3,085
September	2,754	3,928
October	3,177	5,860
November	4,088	6,683
December	4,978	7,384
January	7,277	
February	7,867	
March	9,607	
April	10,057	
May	10,169	
June	10,183	

40 7 (201)						
	Quantity	Base Number	Contract	AT	Region	England
% of FP17s for the same patient ID Re-attending within 3 months - Children	78	872	8.9%	9.7%	11.5%	12.0%
% of FP17s for the same patient ID Re-attending within 3 months - Adults	569	3,112	18.3%	14.3%	15.8%	15.9%
% of FP17s for the same patient ID Re-attending between 3 & 9 months - Children	524	872	60.1%	61.5%	60.5%	58.0%
% of FP17s for the same patient ID Re-attending between 3 & 9 months - Adults	1,763	3,112	56.7%	52.2%	51.8%	50.5%
% of FP17s for Band 1 Urgent Courses	331	3,737	8.9%	8.2%	9.5%	9.0%
% of FP17s Relating to Free Repair or Replacements	24	3,737	0.6%	0.8%	0.7%	0.8%
% of FP17s Relating to Continuations	43	3,737	1.2%	1.2%	1.0%	1.1%
% of Patients satisfied with the dentistry they have received	8	9	N/A	92.2%	92.1%	91.5%
% of Patients satisfied with the time they had to wait for an appointment	9	9	N/A	89.0%	88.3%	87.9%

^{*} This is based on patients treated on this contract for their most recent course of treatment.

Figures in italics indicate the base number of FP17s or Patient Questionnaire responses are less than 100. N/A is shown where the base number of responses is less than 10 during the period. % is calculated as Quantity/Base number*100

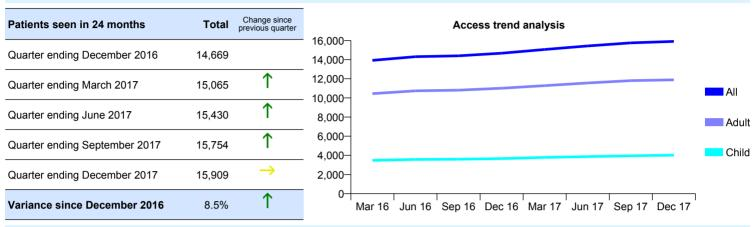


Q65 - Vital Signs At a Glance Contract Report for 107263/0001 - December 2017

Name or company name	Smile Line (UK) Ltd
Contract type name	GDS Contract
Purpose of contract	General
Contract start date	01/06/2014
Contract end date	

17/18 Contracted general activity (UDA)	54,160
Carry forward general activity (UDA)	985
17/18 Contracted orthodontic activity (UOA)	0
Carry forward orthodontic activity (UOA)	0
Baseline contract value	£1,440,831.64

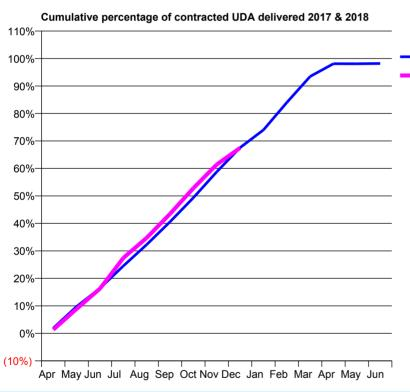
ACCESS*



2017

2018

ACTIVITY



	Adjusted Scheduled A	Activity (UDA)
Month	2017	2018
April	1,034	726
May	5,296	4,819
June	8,881	8,814
July	13,275	14,862
August	17,482	18,822
September	21,980	23,548
October	26,721	28,610
November	31,822	33,266
December	36,594	36,544
January	40,079	
February	45,484	
March	50,626	
April	53,127	
May	53,122	
June	53,175	

Q0/12.1.						
	Quantity	Base Number	Contract	AT	Region	England
% of FP17s for the same patient ID Re-attending within 3 months - Children	245	4,587	5.3%	9.7%	11.5%	12.0%
% of FP17s for the same patient ID Re-attending within 3 months - Adults	1,288	11,934	10.8%	14.3%	15.8%	15.9%
% of FP17s for the same patient ID Re-attending between 3 & 9 months - Children	3,016	4,587	65.8%	61.5%	60.5%	58.0%
% of FP17s for the same patient ID Re-attending between 3 & 9 months - Adults	6,913	11,934	57.9%	52.2%	51.8%	50.5%
% of FP17s for Band 1 Urgent Courses	1,385	15,500	8.9%	8.2%	9.5%	9.0%
% of FP17s Relating to Free Repair or Replacements	58	15,500	0.4%	0.8%	0.7%	0.8%
% of FP17s Relating to Continuations	42	15,500	0.3%	1.2%	1.0%	1.1%
% of Patients satisfied with the dentistry they have received	15	16	93.8%	92.2%	92.1%	91.5%
% of Patients satisfied with the time they had to wait for an appointment	13	16	81.3%	89.0%	88.3%	87.9%

^{*} This is based on patients treated on this contract for their most recent course of treatment.
Figures in italics indicate the base number of FP17s or Patient Questionnaire responses are less than 100. N/A is shown where the base number of responses is less than 10 during the period. % is calculated as Quantity/Base number*100



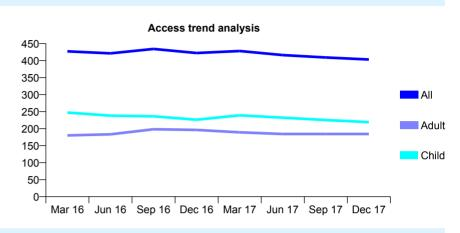
Q65 - Vital Signs At a Glance Contract Report for 109681/0001 - December 2017

Name or company name	Backwell Dental Care Ltd
Contract type name	GDS Contract
Purpose of contract	General
Contract start date	01/06/2010
Contract end date	

17/18 Contracted general activity (UDA)	1,205
Carry forward general activity (UDA)	0
17/18 Contracted orthodontic activity (UOA)	0
Carry forward orthodontic activity (UOA)	0
Baseline contract value	£36,097.55

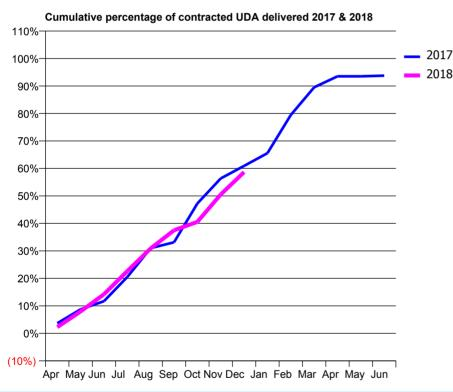
ACCESS*

Patients seen in 24 months	Total	Change since previous quarter
Quarter ending December 2016	422	
Quarter ending March 2017	428	\rightarrow
Quarter ending June 2017	416	\
Quarter ending September 2017	409	\
Quarter ending December 2017	403	\
Variance since December 2016	(4.5%)	1



2017

ACTIVITY



Adjusted Scheduled Activity (UDA)				
Month	2017	2018		
April	44	27		
May	105	96		
June	141	171		
July	247	273		
August	374	372		
September	399	452		
October	570	489		
November	679	609		
December	734	707		
January	790			
February	957	_		
March	1,079			
April	1,127			
May	1,127			
June	1,130			

40712111						
	Quantity	Base Number	Contract	AT	Region	England
% of FP17s for the same patient ID Re-attending within 3 months - Children	25	292	8.6%	9.7%	11.5%	12.0%
% of FP17s for the same patient ID Re-attending within 3 months - Adults	15	179	8.4%	14.3%	15.8%	15.9%
% of FP17s for the same patient ID Re-attending between 3 & 9 months - Children	214	292	73.3%	61.5%	60.5%	58.0%
% of FP17s for the same patient ID Re-attending between 3 & 9 months - Adults	119	179	66.5%	52.2%	51.8%	50.5%
% of FP17s for Band 1 Urgent Courses	20	443	4.5%	8.2%	9.5%	9.0%
% of FP17s Relating to Free Repair or Replacements	0	443	0.0%	0.8%	0.7%	0.8%
% of FP17s Relating to Continuations	0	443	0.0%	1.2%	1.0%	1.1%
% of Patients satisfied with the dentistry they have received	0	0	N/A	92.2%	92.1%	91.5%
% of Patients satisfied with the time they had to wait for an appointment	0	0	N/A	89.0%	88.3%	87.9%

^{*} This is based on patients treated on this contract for their most recent course of treatment.
Figures in italics indicate the base number of FP17s or Patient Questionnaire responses are less than 100. N/A is shown where the base number of responses is less than 10 during the period. % is calculated as Quantity/Base number*100



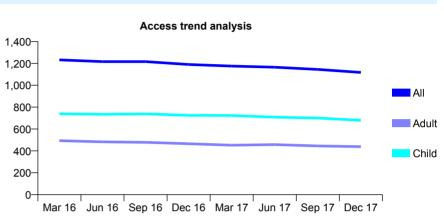
Q65 - Vital Signs At a Glance Contract Report for 111333/0001 - December 2017

Name or company name	Connor Hichens
Contract type name	GDS Contract
Purpose of contract	General and Orthodontic
Contract start date	01/12/2012
Contract end date	

17/18 Contracted general activity (UDA)	2,700
Carry forward general activity (UDA)	56
17/18 Contracted orthodontic activity (UOA)	233
Carry forward orthodontic activity (UOA)	0
Baseline contract value	£73,982.15

ACCESS*

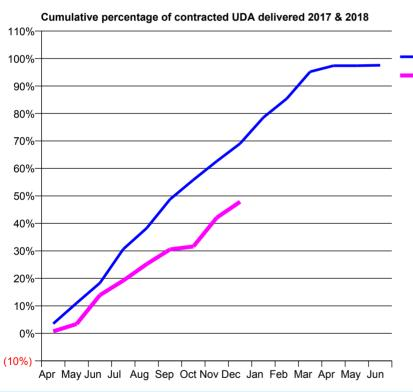




2017

2018

ACTIVITY



Adjusted Scheduled Activity (UDA				
Month	2017	2018		
April	81	20		
May	253	92		
June	422	376		
July	705	519		
August	880	680		
September	1,122	825		
October	1,285	854		
November	1,440	1,136		
December	1,588	1,293		
January	1,807			
February	1,965			
March	2,189			
April	2,240			
May	2,240			
June	2,244			

	Quantity	Base Number	Contract	AT	Region	England
% of FP17s for the same patient ID Re-attending within 3 months - Children	86	762	11.3%	9.7%	11.5%	12.0%
% of FP17s for the same patient ID Re-attending within 3 months - Adults	20	288	6.9%	14.3%	15.8%	15.9%
% of FP17s for the same patient ID Re-attending between 3 & 9 months - Children	415	762	54.5%	61.5%	60.5%	58.0%
% of FP17s for the same patient ID Re-attending between 3 & 9 months - Adults	138	288	47.9%	52.2%	51.8%	50.5%
% of FP17s for Band 1 Urgent Courses	38	985	3.9%	8.2%	9.5%	9.0%
% of FP17s Relating to Free Repair or Replacements	0	985	0.0%	0.8%	0.7%	0.8%
% of FP17s Relating to Continuations	0	985	0.0%	1.2%	1.0%	1.1%
% of Patients satisfied with the dentistry they have received	0	0	N/A	92.2%	92.1%	91.5%
% of Patients satisfied with the time they had to wait for an appointment	0	0	N/A	89.0%	88.3%	87.9%

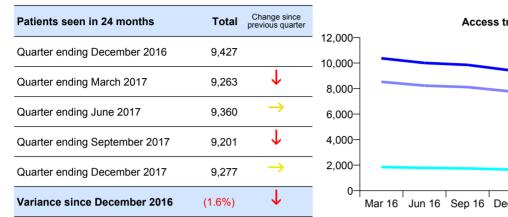


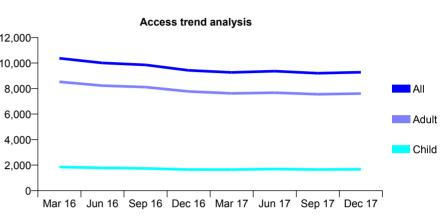
Q65 - Vital Signs At a Glance Contract Report for 112194/0001 - December 2017

Name or company name	High Street Dental Practice
Contract type name	GDS Contract
Purpose of contract	General
Contract start date	01/04/2006
Contract end date	

17/18 Contracted general activity (UDA)	27,000
Carry forward general activity (UDA)	0
17/18 Contracted orthodontic activity (UOA)	0
Carry forward orthodontic activity (UOA)	0
Baseline contract value	£714,324.53

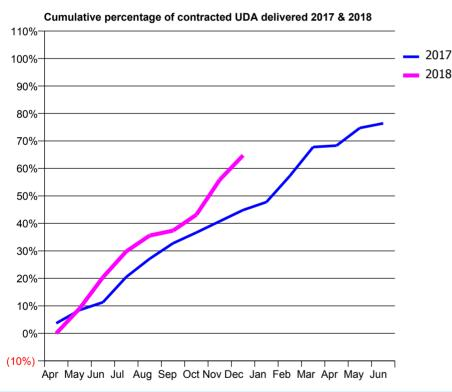
ACCESS*





2017

ACTIVITY



	Adjusted Scheduled Activity (UDA				
Month	2017	2018			
April	1,142	0			
May	2,630	2,445			
June	3,510	5,514			
July	6,368	8,058			
August	8,413	9,610			
September	10,161	10,095			
October	11,370	11,655			
November	12,643	15,088			
December	13,904	17,482			
January	14,811				
February	17,749				
March	21,012				
April	21,169				
May	23,168				
June	23,686				

	Quantity	Base Number	Contract	AT	Region	England
% of FP17s for the same patient ID Re-attending within 3 months - Children	104	1,932	5.4%	9.7%	11.5%	12.0%
% of FP17s for the same patient ID Re-attending within 3 months - Adults	1,139	7,179	15.9%	14.3%	15.8%	15.9%
% of FP17s for the same patient ID Re-attending between 3 & 9 months - Children	1,068	1,932	55.3%	61.5%	60.5%	58.0%
% of FP17s for the same patient ID Re-attending between 3 & 9 months - Adults	1,982	7,179	27.6%	52.2%	51.8%	50.5%
% of FP17s for Band 1 Urgent Courses	715	7,891	9.1%	8.2%	9.5%	9.0%
% of FP17s Relating to Free Repair or Replacements	57	7,891	0.7%	0.8%	0.7%	0.8%
% of FP17s Relating to Continuations	294	7,891	3.7%	1.2%	1.0%	1.1%
% of Patients satisfied with the dentistry they have received	17	17	100.0%	92.2%	92.1%	91.5%
% of Patients satisfied with the time they had to wait for an appointment	15	17	88.2%	89.0%	88.3%	87.9%



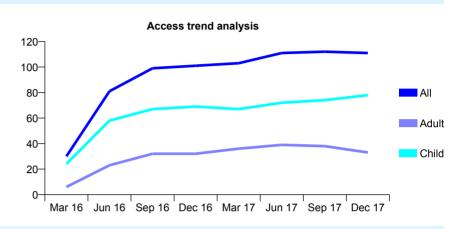
Q65 - Vital Signs At a Glance Contract Report for 114669/0001 - December 2017

Name or company name	MR MI STEWART
Contract type name	GDS Contract
Purpose of contract	General
Contract start date	01/09/2015
Contract end date	

17/18 Contracted general activity (UDA)	200
Carry forward general activity (UDA)	-4
17/18 Contracted orthodontic activity (UOA)	0
Carry forward orthodontic activity (UOA)	0
Baseline contract value	£4,255.36

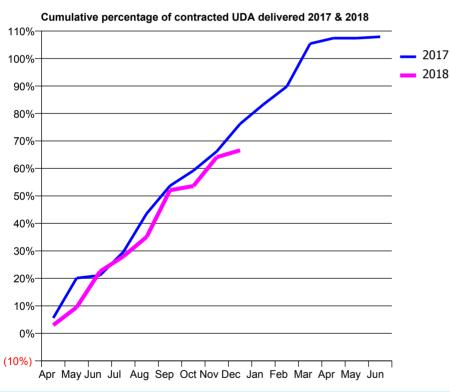
ACCESS*

Patients seen in 24 months	Total	Change since previous quarter
Quarter ending December 2016	101	
Quarter ending March 2017	103	\rightarrow
Quarter ending June 2017	111	1
Quarter ending September 2017	112	\rightarrow
Quarter ending December 2017	111	\rightarrow
Variance since December 2016	9.9%	1



2017

ACTIVITY



	Adjusted Scheduled Activity (UDA				
Month	2017	2018			
April	11	6			
May	40	19			
June	42	45			
July	59	56			
August	87	70			
September	107	104			
October	118	107			
November	132	128			
December	152	133			
January	167				
February	180				
March	211				
April	215				
May	215				
June	216				

40 7 (201)						
	Quantity	Base Number	Contract	AT	Region	England
% of FP17s for the same patient ID Re-attending within 3 months - Children		90	2.2%	9.7%	11.5%	12.0%
% of FP17s for the same patient ID Re-attending within 3 months - Adults	1	22	4.5%	14.3%	15.8%	15.9%
% of FP17s for the same patient ID Re-attending between 3 & 9 months - Children	57	90	63.3%	61.5%	60.5%	58.0%
% of FP17s for the same patient ID Re-attending between 3 & 9 months - Adults	15	22	68.2%	52.2%	51.8%	50.5%
% of FP17s for Band 1 Urgent Courses	1	107	0.9%	8.2%	9.5%	9.0%
% of FP17s Relating to Free Repair or Replacements	0	107	0.0%	0.8%	0.7%	0.8%
% of FP17s Relating to Continuations	1	107	0.9%	1.2%	1.0%	1.1%
% of Patients satisfied with the dentistry they have received	0	0	N/A	92.2%	92.1%	91.5%
% of Patients satisfied with the time they had to wait for an appointment	0	0	N/A	89.0%	88.3%	87.9%

^{*} This is based on patients treated on this contract for their most recent course of treatment.
Figures in italics indicate the base number of FP17s or Patient Questionnaire responses are less than 100. N/A is shown where the base number of responses is less than 10 during the period. % is calculated as Quantity/Base number*100



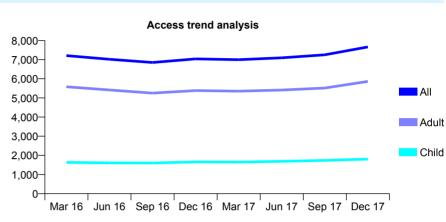
Q65 - Vital Signs At a Glance Contract Report for 115371/0001 - December 2017

Name or company name	Bahram Ltd.
Contract type name	GDS Contract
Purpose of contract	General
Contract start date	01/11/2008
Contract end date	

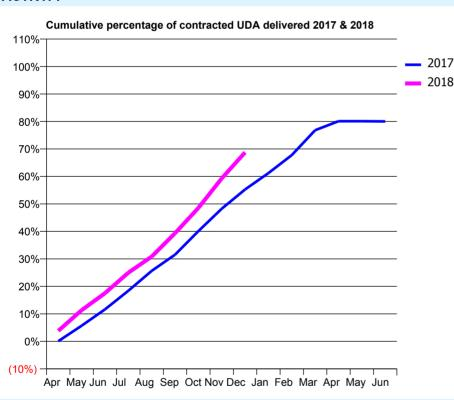
17/18 Contracted general activity (UDA)	21,238
Carry forward general activity (UDA)	0
17/18 Contracted orthodontic activity (UOA)	0
Carry forward orthodontic activity (UOA)	0
Baseline contract value	£539,265.31

ACCESS*





ACTIVITY



	Adjusted Scheduled Act	ivity (UDA)
Month	2017	2018
April	15	812
May	1,211	2,411
June	2,471	3,724
July	3,908	5,305
August	5,443	6,548
September	6,700	8,358
October	8,516	10,311
November	10,248	12,593
December	11,737	14,605
January	12,998	
February	14,392	
March	16,315	
April	17,013	
May	17,009	
June	16,996	

Q0/12/11						
	Quantity	Base Number	Contract	AT	Region	England
% of FP17s for the same patient ID Re-attending within 3 months - Children	156	2,192	7.1%	9.7%	11.5%	12.0%
% of FP17s for the same patient ID Re-attending within 3 months - Adults	981	6,452	15.2%	14.3%	15.8%	15.9%
% of FP17s for the same patient ID Re-attending between 3 & 9 months - Children	1,434	2,192	65.4%	61.5%	60.5%	58.0%
% of FP17s for the same patient ID Re-attending between 3 & 9 months - Adults	3,620	6,452	56.1%	52.2%	51.8%	50.5%
% of FP17s for Band 1 Urgent Courses	696	7,829	8.9%	8.2%	9.5%	9.0%
% of FP17s Relating to Free Repair or Replacements	45	7,829	0.6%	0.8%	0.7%	0.8%
% of FP17s Relating to Continuations	70	7,829	0.9%	1.2%	1.0%	1.1%
% of Patients satisfied with the dentistry they have received	15	17	88.2%	92.2%	92.1%	91.5%
% of Patients satisfied with the time they had to wait for an appointment	14	17	82.4%	89.0%	88.3%	87.9%

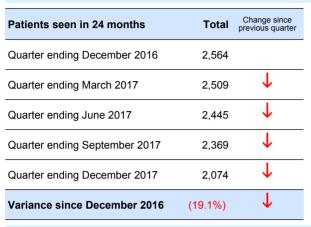


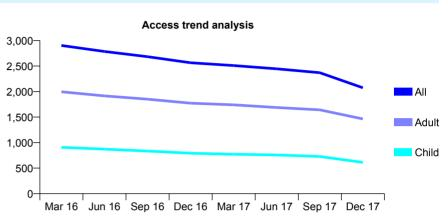
Q65 - Vital Signs At a Glance Contract Report for 115754/0001 - December 2017

Name or company name	Catherine Court Dentistry Limited
Contract type name	GDS Contract
Purpose of contract	General
Contract start date	01/02/2013
Contract end date	30/11/2017

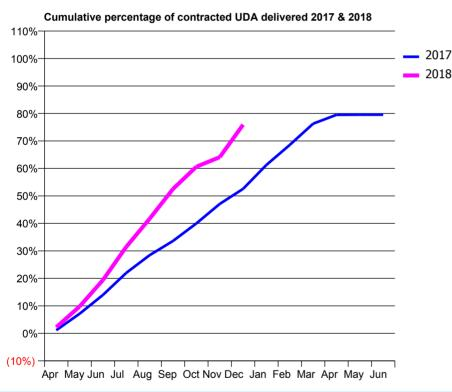
17/18 Contracted general activity (UDA)	6,667
Carry forward general activity (UDA)	0
17/18 Contracted orthodontic activity (UOA)	0
Carry forward orthodontic activity (UOA)	0
Baseline contract value	£158,658.82

ACCESS*





ACTIVITY



	Adjusted Scheduled Activ	vity (UDA)
Month	2017	2018
April	115	150
May	714	652
June	1,399	1,295
July	2,203	2,101
August	2,846	2,782
September	3,363	3,504
October	4,001	4,042
November	4,710	4,273
December	5,257	5,061
January	6,128	
February	6,856	_
March	7,629	
April	7,950	
May	7,955	
June	7,955	

40712111						
	Quantity	Base Number	Contract	AT	Region	England
% of FP17s for the same patient ID Re-attending within 3 months - Children	43	687	6.3%	9.7%	11.5%	12.0%
% of FP17s for the same patient ID Re-attending within 3 months - Adults	199	1,581	12.6%	14.3%	15.8%	15.9%
% of FP17s for the same patient ID Re-attending between 3 & 9 months - Children	456	687	66.4%	61.5%	60.5%	58.0%
% of FP17s for the same patient ID Re-attending between 3 & 9 months - Adults	1,141	1,581	72.2%	52.2%	51.8%	50.5%
% of FP17s for Band 1 Urgent Courses	182	2,124	8.6%	8.2%	9.5%	9.0%
% of FP17s Relating to Free Repair or Replacements	16	2,124	0.8%	0.8%	0.7%	0.8%
% of FP17s Relating to Continuations	1	2,124	0.0%	1.2%	1.0%	1.1%
% of Patients satisfied with the dentistry they have received	4	4	N/A	92.2%	92.1%	91.5%
% of Patients satisfied with the time they had to wait for an appointment	4	4	N/A	89.0%	88.3%	87.9%

^{*} This is based on patients treated on this contract for their most recent course of treatment.
Figures in italics indicate the base number of FP17s or Patient Questionnaire responses are less than 100. N/A is shown where the base number of responses is less than 10 during the period. % is calculated as Quantity/Base number*100



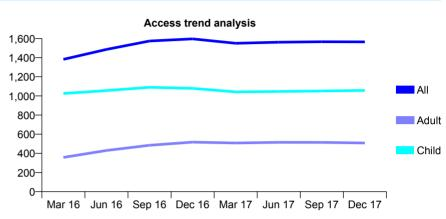
Q65 - Vital Signs At a Glance Contract Report for 115827/0001 - December 2017

Name or company name	College Street Dental Practice
Contract type name	GDS Contract
Purpose of contract	General
Contract start date	28/07/2014
Contract end date	

17/18 Contracted general activity (UDA)	4,000
Carry forward general activity (UDA)	5
17/18 Contracted orthodontic activity (UOA)	0
Carry forward orthodontic activity (UOA)	0
Baseline contract value	£98,970.03

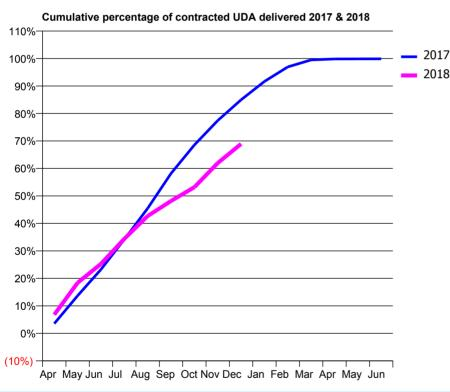
ACCESS*





2017

ACTIVITY



Adjusted Scheduled Acti	ivity (UDA)
2017	2018
142	272
548	737
931	1,012
1,367	1,376
1,820	1,708
2,327	1,926
2,741	2,127
3,097	2,479
3,399	2,757
3,666	
3,878	_
3,979	
3,992	
3,993	
3,995	
	2017 142 548 931 1,367 1,820 2,327 2,741 3,097 3,399 3,666 3,878 3,979 3,992 3,993

40712111						
	Quantity	Base Number	Contract	AT	Region	England
% of FP17s for the same patient ID Re-attending within 3 months - Children	111	1,412	7.9%	9.7%	11.5%	12.0%
% of FP17s for the same patient ID Re-attending within 3 months - Adults	79	436	18.1%	14.3%	15.8%	15.9%
% of FP17s for the same patient ID Re-attending between 3 & 9 months - Children	1,035	1,412	73.3%	61.5%	60.5%	58.0%
% of FP17s for the same patient ID Re-attending between 3 & 9 months - Adults	280	436	64.2%	52.2%	51.8%	50.5%
% of FP17s for Band 1 Urgent Courses	135	1,834	7.4%	8.2%	9.5%	9.0%
% of FP17s Relating to Free Repair or Replacements	2	1,834	0.1%	0.8%	0.7%	0.8%
% of FP17s Relating to Continuations	2	1,834	0.1%	1.2%	1.0%	1.1%
% of Patients satisfied with the dentistry they have received	3	3	N/A	92.2%	92.1%	91.5%
% of Patients satisfied with the time they had to wait for an appointment	3	3	N/A	89.0%	88.3%	87.9%

^{*} This is based on patients treated on this contract for their most recent course of treatment.
Figures in italics indicate the base number of FP17s or Patient Questionnaire responses are less than 100. N/A is shown where the base number of responses is less than 10 during the period. % is calculated as Quantity/Base number*100



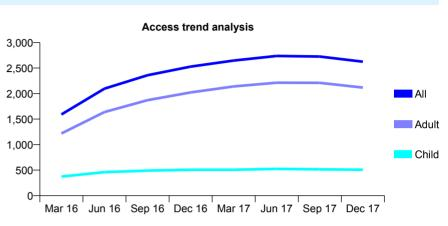
Q65 - Vital Signs At a Glance Contract Report for 116424/0001 - December 2017

Name or company name	White Dental Partnership
Contract type name	GDS Contract
Purpose of contract	General
Contract start date	01/09/2015
Contract end date	

17/18 Contracted general activity (UDA)	7,059
Carry forward general activity (UDA)	70
17/18 Contracted orthodontic activity (UOA)	0
Carry forward orthodontic activity (UOA)	0
Baseline contract value	£152,912.66

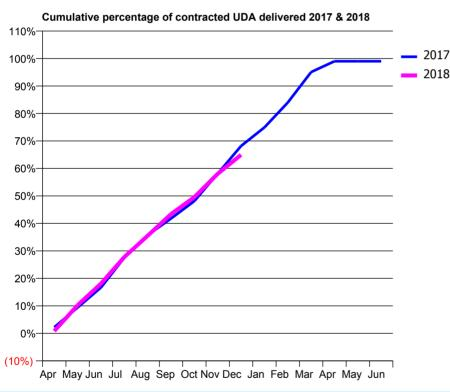
ACCESS*





2017

ACTIVITY



	Adjusted Scheduled Activ	vity (UDA)
Month	2017	2018
April	157	59
May	664	724
June	1,178	1,278
July	1,944	1,961
August	2,522	2,507
September	2,949	3,064
October	3,397	3,498
November	4,104	4,098
December	4,813	4,584
January	5,289	
February	5,928	
March	6,711	
April	6,988	
May	6,988	
June	6,989	

Q0/12.1.						
	Quantity	Base Number	Contract	AT	Region	England
% of FP17s for the same patient ID Re-attending within 3 months - Children	40	620	6.5%	9.7%	11.5%	12.0%
% of FP17s for the same patient ID Re-attending within 3 months - Adults	197	1,905	10.3%	14.3%	15.8%	15.9%
% of FP17s for the same patient ID Re-attending between 3 & 9 months - Children	411	620	66.3%	61.5%	60.5%	58.0%
% of FP17s for the same patient ID Re-attending between 3 & 9 months - Adults	921	1,905	48.3%	52.2%	51.8%	50.5%
% of FP17s for Band 1 Urgent Courses	157	2,408	6.5%	8.2%	9.5%	9.0%
% of FP17s Relating to Free Repair or Replacements	11	2,408	0.5%	0.8%	0.7%	0.8%
% of FP17s Relating to Continuations	15	2,408	0.6%	1.2%	1.0%	1.1%
% of Patients satisfied with the dentistry they have received	2	2	N/A	92.2%	92.1%	91.5%
% of Patients satisfied with the time they had to wait for an appointment	2	2	N/A	89.0%	88.3%	87.9%

^{*} This is based on patients treated on this contract for their most recent course of treatment.
Figures in italics indicate the base number of FP17s or Patient Questionnaire responses are less than 100. N/A is shown where the base number of responses is less than 10 during the period. % is calculated as Quantity/Base number*100



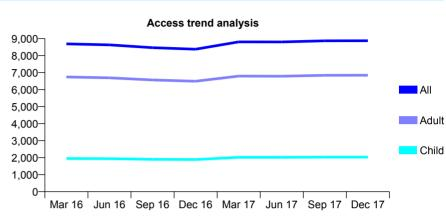
Q65 - Vital Signs At a Glance Contract Report for 118583/0001 - December 2017

Name or company name	Execudent Ltd
Contract type name	GDS Contract
Purpose of contract	General
Contract start date	01/10/2012
Contract end date	

17/18 Contracted general activity (UDA)	27,280
Carry forward general activity (UDA)	0
17/18 Contracted orthodontic activity (UOA)	0
Carry forward orthodontic activity (UOA)	0
Baseline contract value	£727,560.31

ACCESS*

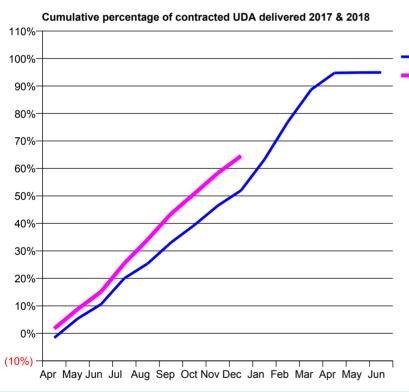




2017

2018

ACTIVITY



	Adjusted Scheduled Ad	ctivity (UDA)
Month	2017	2018
April	-446	475
May	1,457	2,397
June	2,881	4,127
July	5,466	6,946
August	6,929	9,314
September	9,018	11,869
October	10,750	13,862
November	12,667	15,895
December	14,190	17,613
January	17,255	
February	20,984	_
March	24,183	
April	25,847	
May	25,880	
June	25,892	

Q0/12.1.						
	Quantity	Base Number	Contract	AT	Region	England
% of FP17s for the same patient ID Re-attending within 3 months - Children	206	2,266	9.1%	9.7%	11.5%	12.0%
% of FP17s for the same patient ID Re-attending within 3 months - Adults	976	7,246	13.5%	14.3%	15.8%	15.9%
% of FP17s for the same patient ID Re-attending between 3 & 9 months - Children	1,447	2,266	63.9%	61.5%	60.5%	58.0%
% of FP17s for the same patient ID Re-attending between 3 & 9 months - Adults	4,501	7,246	62.1%	52.2%	51.8%	50.5%
% of FP17s for Band 1 Urgent Courses	466	8,866	5.3%	8.2%	9.5%	9.0%
% of FP17s Relating to Free Repair or Replacements	74	8,866	0.8%	0.8%	0.7%	0.8%
% of FP17s Relating to Continuations	97	8,866	1.1%	1.2%	1.0%	1.1%
% of Patients satisfied with the dentistry they have received	15	17	88.2%	92.2%	92.1%	91.5%
% of Patients satisfied with the time they had to wait for an appointment	16	17	94.1%	89.0%	88.3%	87.9%

^{*} This is based on patients treated on this contract for their most recent course of treatment.
Figures in italics indicate the base number of FP17s or Patient Questionnaire responses are less than 100. N/A is shown where the base number of responses is less than 10 during the period. % is calculated as Quantity/Base number*100



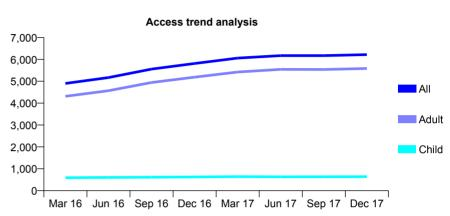
Q65 - Vital Signs At a Glance Contract Report for 118583/0002 - December 2017

Name or company name	Execudent Ltd
Contract type name	GDS Contract
Purpose of contract	General
Contract start date	01/10/2012
Contract end date	

17/18 Contracted general activity (UDA)	14,299
Carry forward general activity (UDA)	140
17/18 Contracted orthodontic activity (UOA)	0
Carry forward orthodontic activity (UOA)	0
Baseline contract value	£317,753.51

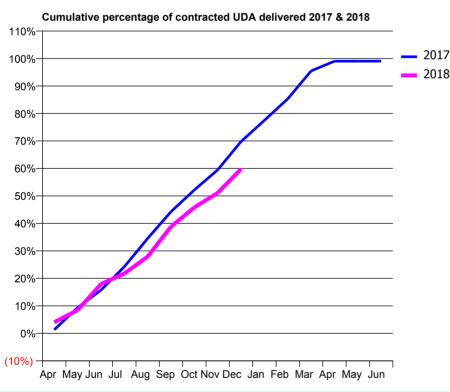
ACCESS*





2017

ACTIVITY



	Adjusted Scheduled Acti	vity (UDA)
Month	2017	2018
April	189	579
May	1,336	1,201
June	2,249	2,567
July	3,466	3,106
August	4,940	3,988
September	6,332	5,550
October	7,463	6,549
November	8,506	7,306
December	9,981	8,545
January	11,082	
February	12,203	_
March	13,653	
April	14,159	
May	14,159	
June	14,159	

40712111						
	Quantity	Base Number	Contract	AT	Region	England
% of FP17s for the same patient ID Re-attending within 3 months - Children	55	603	9.1%	9.7%	11.5%	12.0%
% of FP17s for the same patient ID Re-attending within 3 months - Adults	500	4,600	10.9%	14.3%	15.8%	15.9%
% of FP17s for the same patient ID Re-attending between 3 & 9 months - Children	349	603	57.9%	61.5%	60.5%	58.0%
% of FP17s for the same patient ID Re-attending between 3 & 9 months - Adults	2,242	4,600	48.7%	52.2%	51.8%	50.5%
% of FP17s for Band 1 Urgent Courses	362	5,019	7.2%	8.2%	9.5%	9.0%
% of FP17s Relating to Free Repair or Replacements	53	5,019	1.1%	0.8%	0.7%	0.8%
% of FP17s Relating to Continuations	32	5,019	0.6%	1.2%	1.0%	1.1%
% of Patients satisfied with the dentistry they have received	6	6	N/A	92.2%	92.1%	91.5%
% of Patients satisfied with the time they had to wait for an appointment	6	6	N/A	89.0%	88.3%	87.9%

^{*} This is based on patients treated on this contract for their most recent course of treatment.
Figures in italics indicate the base number of FP17s or Patient Questionnaire responses are less than 100. N/A is shown where the base number of responses is less than 10 during the period. % is calculated as Quantity/Base number*100



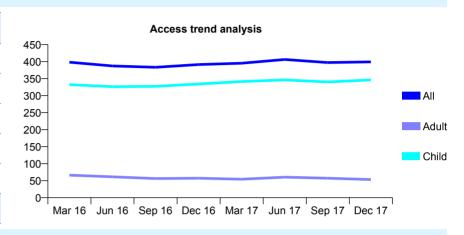
Q65 - Vital Signs At a Glance Contract Report for 118613/0001 - December 2017

Name or company name	The Bruton Dental Practice Limited
Contract type name	GDS Contract
Purpose of contract	General
Contract start date	01/12/2009
Contract end date	

17/18 Contracted general activity (UDA)	874
Carry forward general activity (UDA)	0
17/18 Contracted orthodontic activity (UOA)	0
Carry forward orthodontic activity (UOA)	0
Baseline contract value	£18,752.96

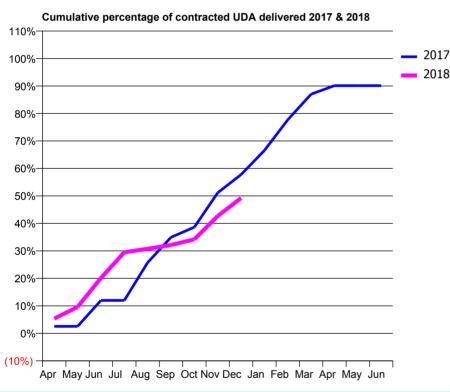
ACCESS*

Patients seen in 24 months	Total	Change since previous quarter
Quarter ending December 2016	391	
Quarter ending March 2017	395	\rightarrow
Quarter ending June 2017	406	1
Quarter ending September 2017	397	1
Quarter ending December 2017	399	\rightarrow
Variance since December 2016	2.0%	1



2017

ACTIVITY



Adjusted Scheduled Activity (UDA)		
Month	2017	2018
April	22	47
May	22	84
June	105	176
July	105	258
August	225	269
September	306	281
October	338	299
November	447	373
December	505	430
January	582	
February	679	
March	761	
April	788	
May	788	
June	788	

Q0/12.1.						
	Quantity	Base Number	Contract	AT	Region	England
% of FP17s for the same patient ID Re-attending within 3 months - Children	21	344	6.1%	9.7%	11.5%	12.0%
% of FP17s for the same patient ID Re-attending within 3 months - Adults	2	20	10.0%	14.3%	15.8%	15.9%
% of FP17s for the same patient ID Re-attending between 3 & 9 months - Children	236	344	68.6%	61.5%	60.5%	58.0%
% of FP17s for the same patient ID Re-attending between 3 & 9 months - Adults	11	20	55.0%	52.2%	51.8%	50.5%
% of FP17s for Band 1 Urgent Courses	16	343	4.7%	8.2%	9.5%	9.0%
% of FP17s Relating to Free Repair or Replacements	0	343	0.0%	0.8%	0.7%	0.8%
% of FP17s Relating to Continuations	0	343	0.0%	1.2%	1.0%	1.1%
% of Patients satisfied with the dentistry they have received	0	0	N/A	92.2%	92.1%	91.5%
% of Patients satisfied with the time they had to wait for an appointment	0	0	N/A	89.0%	88.3%	87.9%

^{*} This is based on patients treated on this contract for their most recent course of treatment.
Figures in italics indicate the base number of FP17s or Patient Questionnaire responses are less than 100. N/A is shown where the base number of responses is less than 10 during the period. % is calculated as Quantity/Base number*100



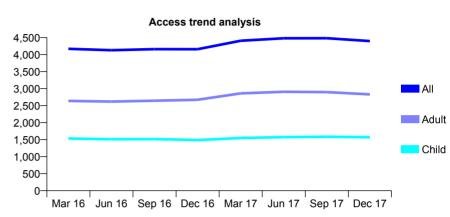
Q65 - Vital Signs At a Glance Contract Report for 119466/0001 - December 2017

Name or company name	Davidson, Smith and Associates
Contract type name	GDS Contract
Purpose of contract	General
Contract start date	01/04/2011
Contract end date	

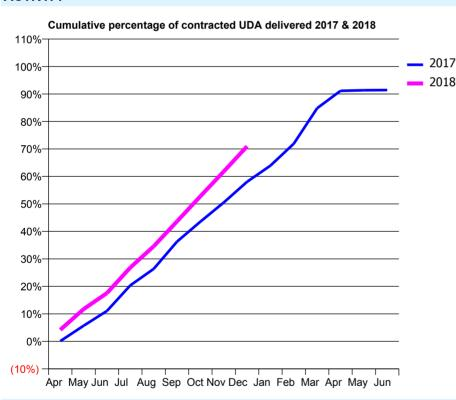
17/18 Contracted general activity (UDA)	12,029
Carry forward general activity (UDA)	0
17/18 Contracted orthodontic activity (UOA)	0
Carry forward orthodontic activity (UOA)	0
Baseline contract value	£305,851.91

ACCESS*





ACTIVITY



	Adjusted Scheduled Activity (UDA)		
Month	2017	2018	
April	9	504	
May	685	1,411	
June	1,333	2,115	
July	2,451	3,231	
August	3,172	4,161	
September	4,365	5,249	
October	5,240	6,350	
November	6,077	7,434	
December	6,984	8,538	
January	7,689		
February	8,651		
March	10,203		
April	10,963		
May	10,989		
June	10,997		

40712111						
	Quantity	Base Number	Contract	AT	Region	England
% of FP17s for the same patient ID Re-attending within 3 months - Children	225	2,003	11.2%	9.7%	11.5%	12.0%
% of FP17s for the same patient ID Re-attending within 3 months - Adults	488	3,167	15.4%	14.3%	15.8%	15.9%
% of FP17s for the same patient ID Re-attending between 3 & 9 months - Children	1,270	2,003	63.4%	61.5%	60.5%	58.0%
% of FP17s for the same patient ID Re-attending between 3 & 9 months - Adults	2,000	3,167	63.2%	52.2%	51.8%	50.5%
% of FP17s for Band 1 Urgent Courses	291	4,484	6.5%	8.2%	9.5%	9.0%
% of FP17s Relating to Free Repair or Replacements	26	4,484	0.6%	0.8%	0.7%	0.8%
% of FP17s Relating to Continuations	12	4,484	0.3%	1.2%	1.0%	1.1%
% of Patients satisfied with the dentistry they have received	21	23	91.3%	92.2%	92.1%	91.5%
% of Patients satisfied with the time they had to wait for an appointment	19	23	82.6%	89.0%	88.3%	87.9%



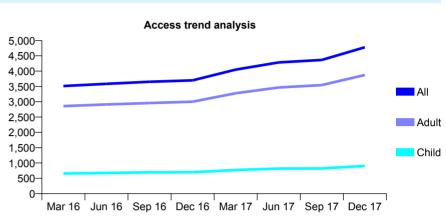
Q65 - Vital Signs At a Glance Contract Report for 121193/0001 - December 2017

Name or company name	Easton Dental Practice
Contract type name	GDS Contract
Purpose of contract	General
Contract start date	26/11/2009
Contract end date	

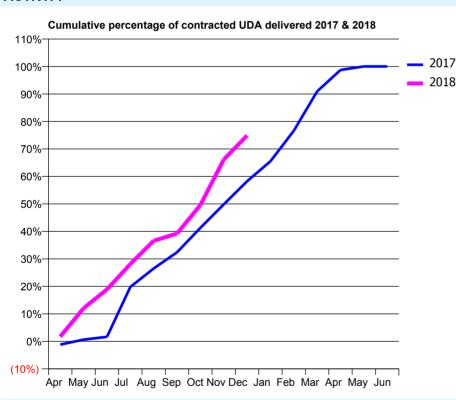
17/18 Contracted general activity (UDA)	19,012
Carry forward general activity (UDA)	-2
17/18 Contracted orthodontic activity (UOA)	0
Carry forward orthodontic activity (UOA)	0
Baseline contract value	£451,368.95

ACCESS*

Patients seen in 24 months	Total	Change since previous quarter
Quarter ending December 2016	3,699	
Quarter ending March 2017	4,048	1
Quarter ending June 2017	4,284	1
Quarter ending September 2017	4,364	\rightarrow
Quarter ending December 2017	4,779	↑
Variance since December 2016	29.2%	1



ACTIVITY



	Adjusted Scheduled Act	tivity (UDA)
Month	2017	2018
April	-182	331
May	98	2,291
June	247	3,591
July	2,972	5,344
August	3,980	6,956
September	4,865	7,459
October	6,199	9,424
November	7,479	12,568
December	8,744	14,234
January	9,835	
February	11,503	
March	13,653	
April	14,820	
May	15,014	
June	15,014	

Q0/12.1.						
	Quantity	Base Number	Contract	AT	Region	England
% of FP17s for the same patient ID Re-attending within 3 months - Children	104	972	10.7%	9.7%	11.5%	12.0%
% of FP17s for the same patient ID Re-attending within 3 months - Adults	682	4,014	17.0%	14.3%	15.8%	15.9%
% of FP17s for the same patient ID Re-attending between 3 & 9 months - Children	443	972	45.6%	61.5%	60.5%	58.0%
% of FP17s for the same patient ID Re-attending between 3 & 9 months - Adults	1,616	4,014	40.3%	52.2%	51.8%	50.5%
% of FP17s for Band 1 Urgent Courses	706	4,668	15.1%	8.2%	9.5%	9.0%
% of FP17s Relating to Free Repair or Replacements	17	4,668	0.4%	0.8%	0.7%	0.8%
% of FP17s Relating to Continuations	32	4,668	0.7%	1.2%	1.0%	1.1%
% of Patients satisfied with the dentistry they have received	14	20	70.0%	92.2%	92.1%	91.5%
% of Patients satisfied with the time they had to wait for an appointment	14	20	70.0%	89.0%	88.3%	87.9%

^{*} This is based on patients treated on this contract for their most recent course of treatment.
Figures in italics indicate the base number of FP17s or Patient Questionnaire responses are less than 100. N/A is shown where the base number of responses is less than 10 during the period. % is calculated as Quantity/Base number*100



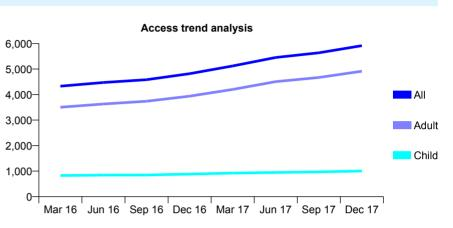
Q65 - Vital Signs At a Glance Contract Report for 121193/0002 - December 2017

Name or company name	Omega Dental
Contract type name	GDS Contract
Purpose of contract	General
Contract start date	01/04/2011
Contract end date	

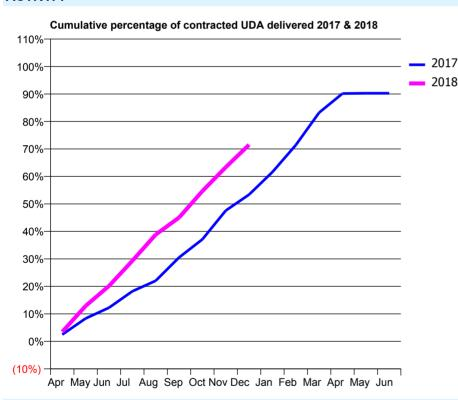
17/18 Contracted general activity (UDA)	14,903
Carry forward general activity (UDA)	0
17/18 Contracted orthodontic activity (UOA)	0
Carry forward orthodontic activity (UOA)	0
Baseline contract value	£359,359.06

ACCESS*





ACTIVITY



Adjusted Scheduled Activity (UDA)				
Month	2017	2018		
April	369	521		
May	1,242	1,921		
June	1,825	3,003		
July	2,713	4,369		
August	3,287	5,788		
September	4,549	6,710		
October	5,531	8,148		
November	7,089	9,442		
December	7,957	10,661		
January	9,180			
February	10,641			
March	12,402			
April	13,437			
May	13,451			
June	13,451			

40 /12/1						
	Quantity	Base Number	Contract	AT	Region	England
% of FP17s for the same patient ID Re-attending within 3 months - Children	65	953	6.8%	9.7%	11.5%	12.0%
% of FP17s for the same patient ID Re-attending within 3 months - Adults	371	4,218	8.8%	14.3%	15.8%	15.9%
% of FP17s for the same patient ID Re-attending between 3 & 9 months - Children	479	953	50.3%	61.5%	60.5%	58.0%
% of FP17s for the same patient ID Re-attending between 3 & 9 months - Adults	1,901	4,218	45.1%	52.2%	51.8%	50.5%
% of FP17s for Band 1 Urgent Courses	421	4,818	8.7%	8.2%	9.5%	9.0%
% of FP17s Relating to Free Repair or Replacements	26	4,818	0.5%	0.8%	0.7%	0.8%
% of FP17s Relating to Continuations	21	4,818	0.4%	1.2%	1.0%	1.1%
% of Patients satisfied with the dentistry they have received	13	13	100.0%	92.2%	92.1%	91.5%
% of Patients satisfied with the time they had to wait for an appointment	10	13	76.9%	89.0%	88.3%	87.9%

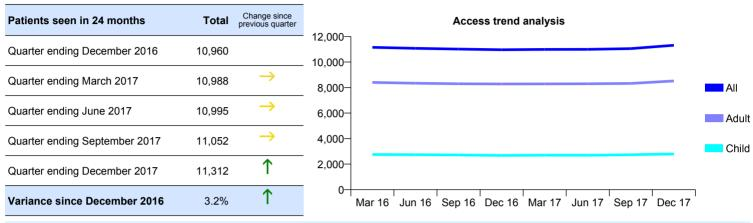


Q65 - Vital Signs At a Glance Contract Report for 122165/0001 - December 2017

Name or company name	Passage House Dental Care
Contract type name	GDS Contract
Purpose of contract	General and Orthodontic
Contract start date	01/10/2008
Contract end date	

17/18 Contracted general activity (UDA)	29,967
Carry forward general activity (UDA)	0
17/18 Contracted orthodontic activity (UOA)	784
Carry forward orthodontic activity (UOA)	0
Baseline contract value	£798,559.00

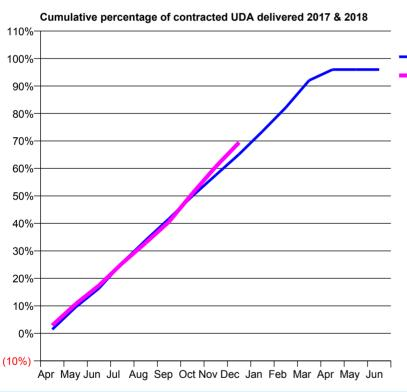
ACCESS*



2017

2018

ACTIVITY



	Adjusted Scheduled Act	tivity (UDA)
Month	2017	2018
April	415	870
May	2,739	3,193
June	4,712	5,226
July	7,404	7,653
August	9,749	9,869
September	12,004	12,172
October	14,367	15,254
November	16,563	18,167
December	18,747	20,806
January	21,143	
February	23,637	_
March	26,476	
April	27,607	
May	27,609	
June	27,609	

Q0/12/1						
	Quantity	Base Number	Contract	AT	Region	England
% of FP17s for the same patient ID Re-attending within 3 months - Children	322	3,507	9.2%	9.7%	11.5%	12.0%
% of FP17s for the same patient ID Re-attending within 3 months - Adults	1,651	10,302	16.0%	14.3%	15.8%	15.9%
% of FP17s for the same patient ID Re-attending between 3 & 9 months - Children	2,329	3,507	66.4%	61.5%	60.5%	58.0%
% of FP17s for the same patient ID Re-attending between 3 & 9 months - Adults	6,225	10,302	60.4%	52.2%	51.8%	50.5%
% of FP17s for Band 1 Urgent Courses	911	12,359	7.4%	8.2%	9.5%	9.0%
% of FP17s Relating to Free Repair or Replacements	154	12,359	1.2%	0.8%	0.7%	0.8%
% of FP17s Relating to Continuations	72	12,359	0.6%	1.2%	1.0%	1.1%
% of Patients satisfied with the dentistry they have received	16	17	94.1%	92.2%	92.1%	91.5%
% of Patients satisfied with the time they had to wait for an appointment	16	17	94.1%	89.0%	88.3%	87.9%

^{*} This is based on patients treated on this contract for their most recent course of treatment.
Figures in italics indicate the base number of FP17s or Patient Questionnaire responses are less than 100. N/A is shown where the base number of responses is less than 10 during the period. % is calculated as Quantity/Base number*100



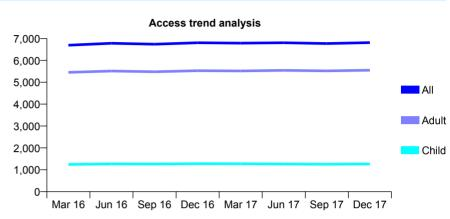
Q65 - Vital Signs At a Glance Contract Report for 123870/0001 - December 2017

Name or company name	Bramcote Dental Practice
Contract type name	GDS Contract
Purpose of contract	General
Contract start date	01/01/2013
Contract end date	

17/18 Contracted general activity (UDA)	22,500
Carry forward general activity (UDA)	0
17/18 Contracted orthodontic activity (UOA)	0
Carry forward orthodontic activity (UOA)	0
Baseline contract value	£505,735.26

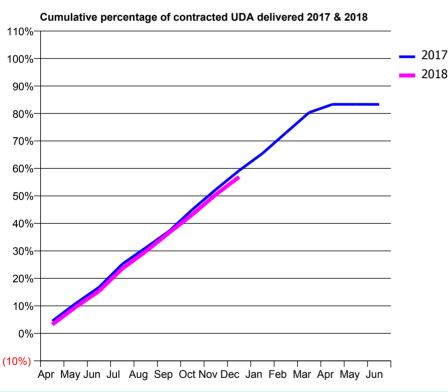
ACCESS*

Patients seen in 24 months	Total	Change since previous quarter
Quarter ending December 2016	6,805	
Quarter ending March 2017	6,789	\rightarrow
Quarter ending June 2017	6,805	\rightarrow
Quarter ending September 2017	6,771	\rightarrow
Quarter ending December 2017	6,813	\rightarrow
Variance since December 2016	0.1%	\rightarrow



2017

ACTIVITY



	Adjusted Scheduled Ac	tivity (UDA)
Month	2017	2018
April	1,007	722
May	2,447	2,157
June	3,778	3,458
July	5,675	5,304
August	7,008	6,700
September	8,360	8,235
October	10,138	9,728
November	11,770	11,357
December	13,324	12,807
January	14,727	
February	16,408	
March	18,077	
April	18,748	
May	18,746	
June	18,744	

QUALITY

40 /12/17						
	Quantity	Base Number	Contract	AT	Region	England
% of FP17s for the same patient ID Re-attending within 3 months - Children	89	1,483	6.0%	9.7%	11.5%	12.0%
% of FP17s for the same patient ID Re-attending within 3 months - Adults	915	6,271	14.6%	14.3%	15.8%	15.9%
% of FP17s for the same patient ID Re-attending between 3 & 9 months - Children	1,010	1,483	68.1%	61.5%	60.5%	58.0%
% of FP17s for the same patient ID Re-attending between 3 & 9 months - Adults	3,274	6,271	52.2%	52.2%	51.8%	50.5%
% of FP17s for Band 1 Urgent Courses	949	7,368	12.9%	8.2%	9.5%	9.0%
% of FP17s Relating to Free Repair or Replacements	90	7,368	1.2%	0.8%	0.7%	0.8%
% of FP17s Relating to Continuations	51	7,368	0.7%	1.2%	1.0%	1.1%
% of Patients satisfied with the dentistry they have received	18	18	100.0%	92.2%	92.1%	91.5%
% of Patients satisfied with the time they had to wait for an appointment	16	18	88.9%	89.0%	88.3%	87.9%

* This is based on patients treated on this contract for their most recent course of treatment.
Figures in italics indicate the base number of FP17s or Patient Questionnaire responses are less than 100. N/A is shown where the base number of responses is less than 10 during the period. % is calculated as Quantity/Base number*100



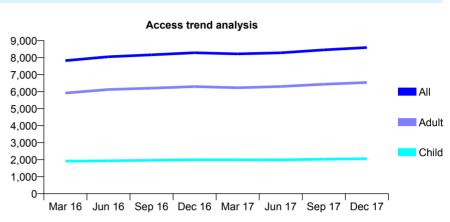
Q65 - Vital Signs At a Glance Contract Report for 125385/0005 - December 2017

Name or company name	Dr Michael Frain Ltd
Contract type name	GDS Contract
Purpose of contract	General
Contract start date	01/04/2008
Contract end date	

17/18 Contracted general activity (UDA)	22,571
Carry forward general activity (UDA)	-308
17/18 Contracted orthodontic activity (UOA)	0
Carry forward orthodontic activity (UOA)	0
Baseline contract value	£469.800.62

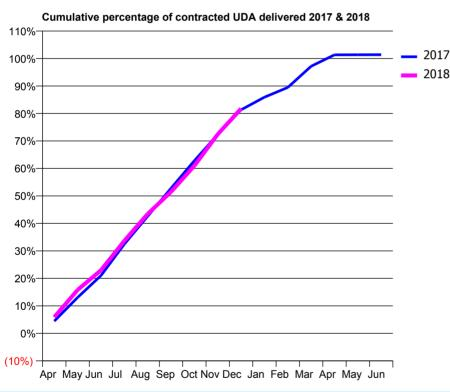
ACCESS*





2017

ACTIVITY



	Adjusted Scheduled Act	ivity (UDA)
Month	2017	2018
April	1,007	1,331
May	2,947	3,568
June	4,747	5,183
July	7,328	7,599
August	9,616	9,806
September	11,917	11,623
October	14,178	13,761
November	16,331	16,347
December	18,359	18,453
January	19,394	
February	20,191	
March	21,934	
April	22,872	
May	22,876	
June	22,879	

Q0/12.1.						
	Quantity	Base Number	Contract	AT	Region	England
% of FP17s for the same patient ID Re-attending within 3 months - Children	118	2,215	5.3%	9.7%	11.5%	12.0%
% of FP17s for the same patient ID Re-attending within 3 months - Adults	767	7,016	10.9%	14.3%	15.8%	15.9%
% of FP17s for the same patient ID Re-attending between 3 & 9 months - Children	980	2,215	44.2%	61.5%	60.5%	58.0%
% of FP17s for the same patient ID Re-attending between 3 & 9 months - Adults	2,507	7,016	35.7%	52.2%	51.8%	50.5%
% of FP17s for Band 1 Urgent Courses	581	8,764	6.6%	8.2%	9.5%	9.0%
% of FP17s Relating to Free Repair or Replacements	49	8,764	0.6%	0.8%	0.7%	0.8%
% of FP17s Relating to Continuations	83	8,764	0.9%	1.2%	1.0%	1.1%
% of Patients satisfied with the dentistry they have received	14	15	93.3%	92.2%	92.1%	91.5%
% of Patients satisfied with the time they had to wait for an appointment	15	15	100.0%	89.0%	88.3%	87.9%

^{*} This is based on patients treated on this contract for their most recent course of treatment.
Figures in italics indicate the base number of FP17s or Patient Questionnaire responses are less than 100. N/A is shown where the base number of responses is less than 10 during the period. % is calculated as Quantity/Base number*100

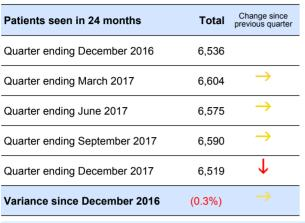


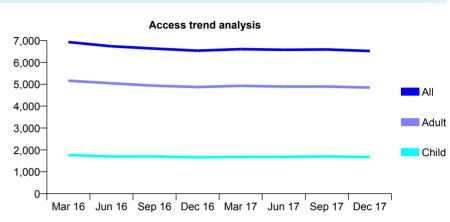
Q65 - Vital Signs At a Glance Contract Report for 126322/0001 - December 2017

Name or company name	Bishopsworth Dental Surgery
Contract type name	GDS Contract
Purpose of contract	General
Contract start date	01/04/2010
Contract end date	

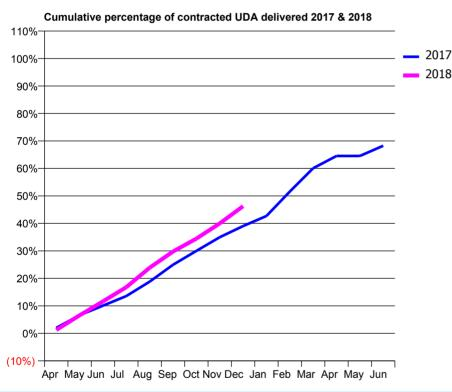
17/18 Contracted general activity (UDA)	30,000
Carry forward general activity (UDA)	0
17/18 Contracted orthodontic activity (UOA)	0
Carry forward orthodontic activity (UOA)	0
Baseline contract value	£678,305.55

ACCESS*





ACTIVITY



	Adjusted Scheduled Ad	tivity (UDA)
Month	2017	2018
April	579	375
May	1,921	1,968
June	2,928	3,490
July	3,941	5,044
August	5,457	7,168
September	7,245	8,929
October	8,708	10,340
November	10,147	12,002
December	11,324	13,879
January	12,390	
February	14,969	
March	17,430	
April	18,725	
May	18,725	
June	19,801	

	Quantity	Base Number	Contract	AT	Region	England
% of FP17s for the same patient ID Re-attending within 3 months - Children	129	1,714	7.5%	9.7%	11.5%	12.0%
% of FP17s for the same patient ID Re-attending within 3 months - Adults	589	4,796	12.3%	14.3%	15.8%	15.9%
% of FP17s for the same patient ID Re-attending between 3 & 9 months - Children	1,015	1,714	59.2%	61.5%	60.5%	58.0%
% of FP17s for the same patient ID Re-attending between 3 & 9 months - Adults	2,747	4,796	57.3%	52.2%	51.8%	50.5%
% of FP17s for Band 1 Urgent Courses	504	5,966	8.4%	8.2%	9.5%	9.0%
% of FP17s Relating to Free Repair or Replacements	53	5,966	0.9%	0.8%	0.7%	0.8%
% of FP17s Relating to Continuations	20	5,966	0.3%	1.2%	1.0%	1.1%
% of Patients satisfied with the dentistry they have received	13	14	92.9%	92.2%	92.1%	91.5%
% of Patients satisfied with the time they had to wait for an appointment	12	14	85.7%	89.0%	88.3%	87.9%

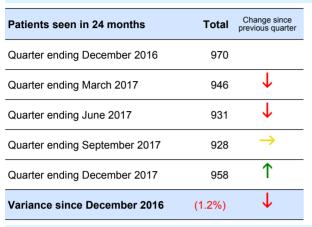


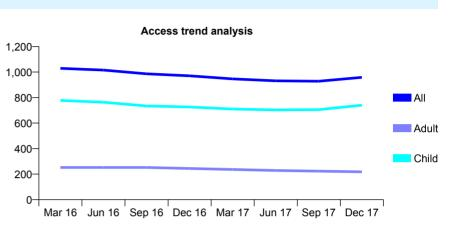
Q65 - Vital Signs At a Glance Contract Report for 126373/0001 - December 2017

Name or company name	Welshmill Dental Practice
Contract type name	GDS Contract
Purpose of contract	General
Contract start date	01/04/2006
Contract end date	

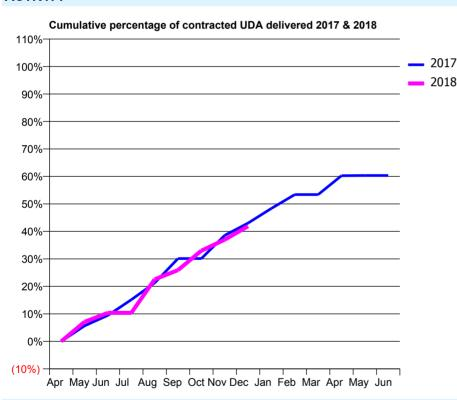
17/18 Contracted general activity (UDA)	3,700
Carry forward general activity (UDA)	0
17/18 Contracted orthodontic activity (UOA)	0
Carry forward orthodontic activity (UOA)	0
Baseline contract value	£89,178.91

ACCESS*





ACTIVITY



	Adjusted Scheduled Ad	ctivity (UDA)
Month	2017	2018
April	0	0
May	210	263
June	351	383
July	561	383
August	787	834
September	1,115	960
October	1,115	1,221
November	1,427	1,369
December	1,593	1,550
January	1,790	
February	1,976	
March	1,976	
April	2,230	
May	2,233	
June	2,233	

40.12.1						
	Quantity	Base Number	Contract	AT	Region	England
% of FP17s for the same patient ID Re-attending within 3 months - Children	49	971	5.0%	9.7%	11.5%	12.0%
% of FP17s for the same patient ID Re-attending within 3 months - Adults	57	227	25.1%	14.3%	15.8%	15.9%
% of FP17s for the same patient ID Re-attending between 3 & 9 months - Children	684	971	70.4%	61.5%	60.5%	58.0%
% of FP17s for the same patient ID Re-attending between 3 & 9 months - Adults	142	227	62.6%	52.2%	51.8%	50.5%
% of FP17s for Band 1 Urgent Courses	45	1,028	4.4%	8.2%	9.5%	9.0%
% of FP17s Relating to Free Repair or Replacements	1	1,028	0.1%	0.8%	0.7%	0.8%
% of FP17s Relating to Continuations	13	1,028	1.3%	1.2%	1.0%	1.1%
% of Patients satisfied with the dentistry they have received	0	0	N/A	92.2%	92.1%	91.5%
% of Patients satisfied with the time they had to wait for an appointment	0	0	N/A	89.0%	88.3%	87.9%

^{*} This is based on patients treated on this contract for their most recent course of treatment.

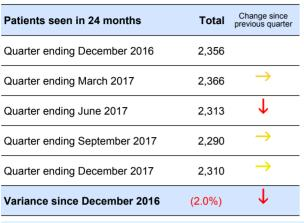


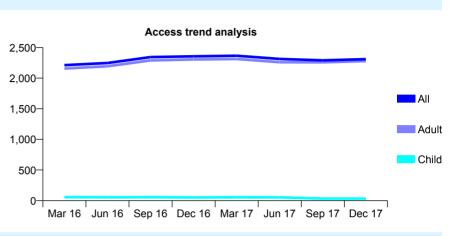
Q65 - Vital Signs At a Glance Contract Report for 126705/0001 - December 2017

Name or company name	BASDAC (2011) LLP
Contract type name	PDS Contract
Purpose of contract	General
Contract start date	01/10/2012
Contract end date	30/09/2022

17/18 Contracted general activity (UDA)	7,225
Carry forward general activity (UDA)	-56
17/18 Contracted orthodontic activity (UOA)	0
Carry forward orthodontic activity (UOA)	0
Baseline contract value	£485,346.11

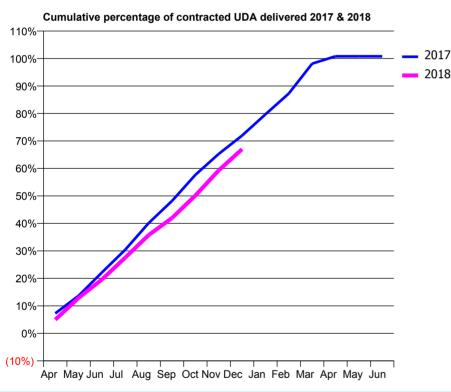
ACCESS*





2017

ACTIVITY



	Adjusted Scheduled Activ	ity (UDA)
Month	2017	2018
April	510	360
May	963	932
June	1,557	1,418
July	2,140	1,993
August	2,818	2,584
September	3,385	3,032
October	4,052	3,623
November	4,587	4,284
December	5,055	4,842
January	5,598	
February	6,129	
March	6,893	
April	7,081	
May	7,081	
June	7,081	

Q0/12.1.						
	Quantity	Base Number	Contract	AT	Region	England
% of FP17s for the same patient ID Re-attending within 3 months - Children	1	32	3.1%	9.7%	11.5%	12.0%
% of FP17s for the same patient ID Re-attending within 3 months - Adults	10	1,657	0.6%	14.3%	15.8%	15.9%
% of FP17s for the same patient ID Re-attending between 3 & 9 months - Children	0	32	0.0%	61.5%	60.5%	58.0%
% of FP17s for the same patient ID Re-attending between 3 & 9 months - Adults	6	1,657	0.4%	52.2%	51.8%	50.5%
% of FP17s for Band 1 Urgent Courses	1	1,625	0.1%	8.2%	9.5%	9.0%
% of FP17s Relating to Free Repair or Replacements	0	1,625	0.0%	0.8%	0.7%	0.8%
% of FP17s Relating to Continuations	3	1,625	0.2%	1.2%	1.0%	1.1%
% of Patients satisfied with the dentistry they have received	1	1	N/A	92.2%	92.1%	91.5%
% of Patients satisfied with the time they had to wait for an appointment	1	1	N/A	89.0%	88.3%	87.9%

^{*} This is based on patients treated on this contract for their most recent course of treatment.
Figures in italics indicate the base number of FP17s or Patient Questionnaire responses are less than 100. N/A is shown where the base number of responses is less than 10 during the period. % is calculated as Quantity/Base number*100



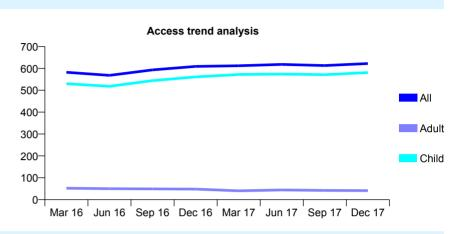
Q65 - Vital Signs At a Glance Contract Report for 127507/0001 - December 2017

Name or company name	Andrew Horne
Contract type name	GDS Contract
Purpose of contract	General
Contract start date	01/04/2009
Contract end date	

17/18 Contracted general activity (UDA)	1,322
Carry forward general activity (UDA)	-26
17/18 Contracted orthodontic activity (UOA)	0
Carry forward orthodontic activity (UOA)	0
Baseline contract value	£38.136.01

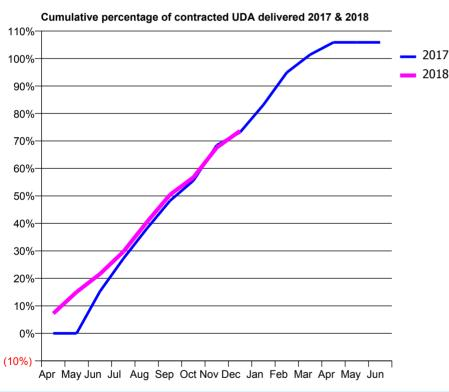
ACCESS*

Patients seen in 24 months	Total	Change since previous quarter
Quarter ending December 2016	609	
Quarter ending March 2017	612	\rightarrow
Quarter ending June 2017	618	\rightarrow
Quarter ending September 2017	613	\rightarrow
Quarter ending December 2017	622	\rightarrow
Variance since December 2016	2.1%	1



2017

ACTIVITY



	Adjusted Scheduled Activ	ity (UDA)
Month	2017	2018
April	0	96
May	0	199
June	202	286
July	359	393
August	503	534
September	638	667
October	734	750
November	904	894
December	967	974
January	1,099	
February	1,254	
March	1,340	
April	1,400	
May	1,400	
June	1,400	-

40712111						
	Quantity	Base Number	Contract	AT	Region	England
% of FP17s for the same patient ID Re-attending within 3 months - Children	70	695	10.1%	9.7%	11.5%	12.0%
% of FP17s for the same patient ID Re-attending within 3 months - Adults	0	0	N/A	14.3%	15.8%	15.9%
% of FP17s for the same patient ID Re-attending between 3 & 9 months - Children	427	695	61.4%	61.5%	60.5%	58.0%
% of FP17s for the same patient ID Re-attending between 3 & 9 months - Adults	0	0	N/A	52.2%	51.8%	50.5%
% of FP17s for Band 1 Urgent Courses	29	652	4.4%	8.2%	9.5%	9.0%
% of FP17s Relating to Free Repair or Replacements	0	652	0.0%	0.8%	0.7%	0.8%
% of FP17s Relating to Continuations	0	652	0.0%	1.2%	1.0%	1.1%
% of Patients satisfied with the dentistry they have received	0	0	N/A	92.2%	92.1%	91.5%
% of Patients satisfied with the time they had to wait for an appointment	0	0	N/A	89.0%	88.3%	87.9%

^{*} This is based on patients treated on this contract for their most recent course of treatment.
Figures in italics indicate the base number of FP17s or Patient Questionnaire responses are less than 100. N/A is shown where the base number of responses is less than 10 during the period. % is calculated as Quantity/Base number*100



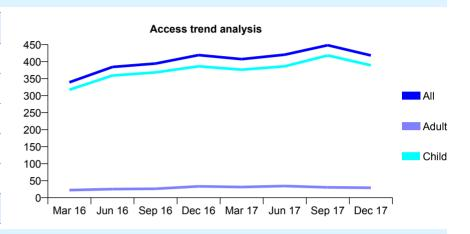
Q65 - Vital Signs At a Glance Contract Report for 129496/0001 - December 2017

Name or company name	Smile Solutions Orthodontics
Contract type name	PDS Contract
Purpose of contract	General and Orthodontic
Contract start date	01/04/2006
Contract end date	31/03/2018

17/18 Contracted general activity (UDA)	900
Carry forward general activity (UDA)	0
17/18 Contracted orthodontic activity (UOA)	8,008
Carry forward orthodontic activity (UOA)	37
Baseline contract value	£567.095.09

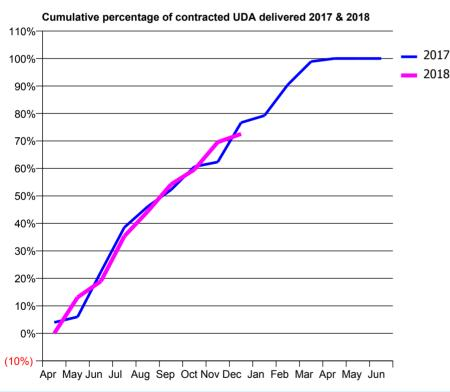
ACCESS*

Patients seen in 24 months	Total	Change since previous quarter
Quarter ending December 2016	419	
Quarter ending March 2017	407	1
Quarter ending June 2017	420	1
Quarter ending September 2017	448	1
Quarter ending December 2017	418	1
Variance since December 2016	(0.2%)	\rightarrow



2017

ACTIVITY



Adjusted Scheduled Activity (UDA)			
2017	2018		
36	0		
54	118		
202	171		
347	318		
415	399		
470	488		
546	536		
561	626		
690	653		
713			
814			
890			
900			
900			
900			
	2017 36 54 202 347 415 470 546 561 690 713 814 890 900 900		

Q0/12/1						
	Quantity	Base Number	Contract	AT	Region	England
% of FP17s for the same patient ID Re-attending within 3 months - Children	296	1,399	21.2%	9.7%	11.5%	12.0%
% of FP17s for the same patient ID Re-attending within 3 months - Adults	1	6	16.7%	14.3%	15.8%	15.9%
% of FP17s for the same patient ID Re-attending between 3 & 9 months - Children	64	1,399	4.6%	61.5%	60.5%	58.0%
% of FP17s for the same patient ID Re-attending between 3 & 9 months - Adults	1	6	16.7%	52.2%	51.8%	50.5%
% of FP17s for Band 1 Urgent Courses	0	275	0.0%	8.2%	9.5%	9.0%
% of FP17s Relating to Free Repair or Replacements	0	275	0.0%	0.8%	0.7%	0.8%
% of FP17s Relating to Continuations	0	275	0.0%	1.2%	1.0%	1.1%
% of Patients satisfied with the dentistry they have received	0	0	N/A	92.2%	92.1%	91.5%
% of Patients satisfied with the time they had to wait for an appointment	0	0	N/A	89.0%	88.3%	87.9%

^{*} This is based on patients treated on this contract for their most recent course of treatment.
Figures in italics indicate the base number of FP17s or Patient Questionnaire responses are less than 100. N/A is shown where the base number of responses is less than 10 during the period. % is calculated as Quantity/Base number*100

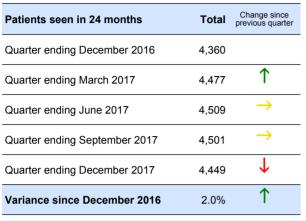


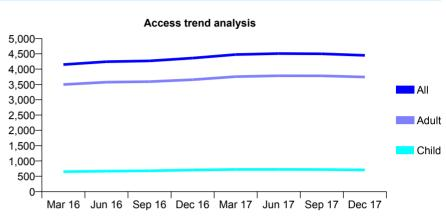
Q65 - Vital Signs At a Glance Contract Report for 129690/0001 - December 2017

Name or company name	Dulverton Dental Practice Ltd
Contract type name	GDS Contract
Purpose of contract	General and Orthodontic
Contract start date	02/04/2007
Contract end date	

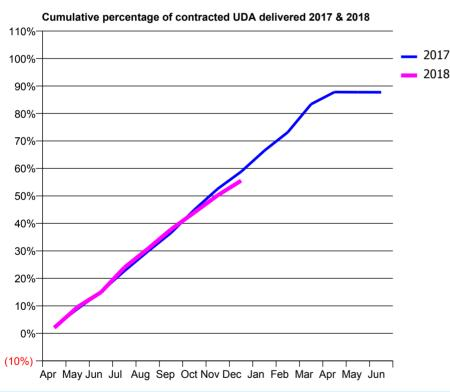
17/18 Contracted general activity (UDA)	16,500
Carry forward general activity (UDA)	0
17/18 Contracted orthodontic activity (UOA)	504
Carry forward orthodontic activity (UOA)	3
Baseline contract value	£494,357.27

ACCESS*





ACTIVITY



Adjusted Scheduled Activity (UDA)				
Month	2017	2018		
April	392	333		
May	1,476	1,588		
June	2,491	2,463		
July	3,741	3,949		
August	4,910	5,067		
September	6,031	6,246		
October	7,422	7,256		
November	8,677	8,289		
December	9,705	9,165		
January	10,968			
February	12,075			
March	13,758			
April	14,485			
May	14,475			
June	14,473			

40 7 (201)						
	Quantity	Base Number	Contract	AT	Region	England
% of FP17s for the same patient ID Re-attending within 3 months - Children	133	850	15.6%	9.7%	11.5%	12.0%
% of FP17s for the same patient ID Re-attending within 3 months - Adults	798	3,939	20.3%	14.3%	15.8%	15.9%
% of FP17s for the same patient ID Re-attending between 3 & 9 months - Children	540	850	63.5%	61.5%	60.5%	58.0%
% of FP17s for the same patient ID Re-attending between 3 & 9 months - Adults	1,913	3,939	48.6%	52.2%	51.8%	50.5%
% of FP17s for Band 1 Urgent Courses	555	4,511	12.3%	8.2%	9.5%	9.0%
% of FP17s Relating to Free Repair or Replacements	74	4,511	1.6%	0.8%	0.7%	0.8%
% of FP17s Relating to Continuations	49	4,511	1.1%	1.2%	1.0%	1.1%
% of Patients satisfied with the dentistry they have received	9	9	N/A	92.2%	92.1%	91.5%
% of Patients satisfied with the time they had to wait for an appointment	9	9	N/A	89.0%	88.3%	87.9%

^{*} This is based on patients treated on this contract for their most recent course of treatment.

Figures in italics indicate the base number of FP17s or Patient Questionnaire responses are less than 100. N/A is shown where the base number of responses is less than 10 during the period. % is calculated as Quantity/Base number*100



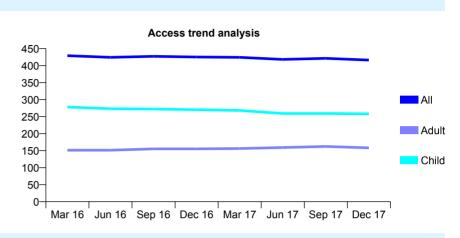
Q65 - Vital Signs At a Glance Contract Report for 130281/0001 - December 2017

Name or company name	PDSP 1864
Contract type name	GDS Contract
Purpose of contract	General
Contract start date	01/08/2010
Contract end date	

17/18 Contracted general activity (UDA)	1,100
Carry forward general activity (UDA)	0
17/18 Contracted orthodontic activity (UOA)	0
Carry forward orthodontic activity (UOA)	0
Baseline contract value	£25.602.11

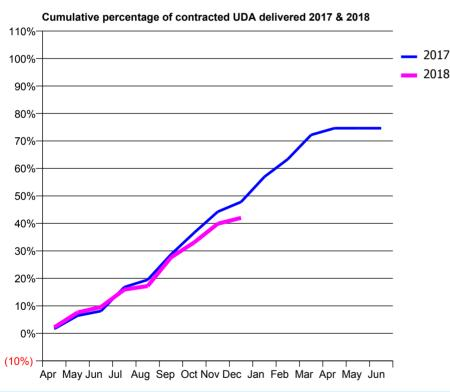
ACCESS*

Patients seen in 24 months	Total	Change since previous quarter
Quarter ending December 2016	425	
Quarter ending March 2017	424	\rightarrow
Quarter ending June 2017	418	1
Quarter ending September 2017	421	\rightarrow
Quarter ending December 2017	416	1
Variance since December 2016	(2.1%)	1



2017

ACTIVITY



	Adjusted Scheduled Activit	y (UDA)
Month	2017	2018
April	18	24
May	71	84
June	89	106
July	185	175
August	214	189
September	316	304
October	404	364
November	487	439
December	526	462
January	627	
February	697	
March	794	
April	821	
May	821	
June	821	

40712111						
	Quantity	Base Number	Contract	AT	Region	England
% of FP17s for the same patient ID Re-attending within 3 months - Children	13	300	4.3%	9.7%	11.5%	12.0%
% of FP17s for the same patient ID Re-attending within 3 months - Adults	18	90	20.0%	14.3%	15.8%	15.9%
% of FP17s for the same patient ID Re-attending between 3 & 9 months - Children	197	300	65.7%	61.5%	60.5%	58.0%
% of FP17s for the same patient ID Re-attending between 3 & 9 months - Adults	36	90	40.0%	52.2%	51.8%	50.5%
% of FP17s for Band 1 Urgent Courses	21	365	5.8%	8.2%	9.5%	9.0%
% of FP17s Relating to Free Repair or Replacements	0	365	0.0%	0.8%	0.7%	0.8%
% of FP17s Relating to Continuations	0	365	0.0%	1.2%	1.0%	1.1%
% of Patients satisfied with the dentistry they have received	1	1	N/A	92.2%	92.1%	91.5%
% of Patients satisfied with the time they had to wait for an appointment	1	1	N/A	89.0%	88.3%	87.9%



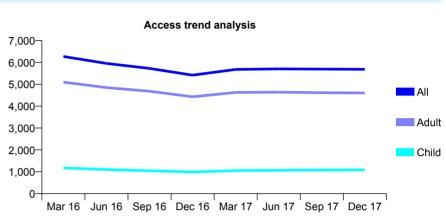
Q65 - Vital Signs At a Glance Contract Report for 131504/0001 - December 2017

Name or company name	Clevedon Dental Care
Contract type name	GDS Contract
Purpose of contract	General
Contract start date	01/04/2010
Contract end date	_

17/18 Contracted general activity (UDA)	20,315
Carry forward general activity (UDA)	589
17/18 Contracted orthodontic activity (UOA)	0
Carry forward orthodontic activity (UOA)	0
Baseline contract value	£424,641.24

ACCESS*

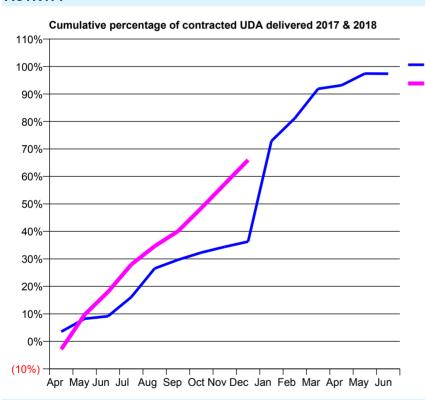




2017

2018

ACTIVITY



	Adjusted Scheduled	d Activity (UDA)
Month	2017	2018
April	786	-589
May	1,841	1,974
June	2,039	3,654
July	3,600	5,683
August	5,924	7,035
September	6,620	8,141
October	7,208	9,860
November	7,677	11,631
December	8,099	13,405
January	16,264	
February	18,113	
March	20,506	
April	20,787	
May	21,739	
June	21,726	

Q0/12.1.						
	Quantity	Base Number	Contract	AT	Region	England
% of FP17s for the same patient ID Re-attending within 3 months - Children	95	1,221	7.8%	9.7%	11.5%	12.0%
% of FP17s for the same patient ID Re-attending within 3 months - Adults	710	4,939	14.4%	14.3%	15.8%	15.9%
% of FP17s for the same patient ID Re-attending between 3 & 9 months - Children	768	1,221	62.9%	61.5%	60.5%	58.0%
% of FP17s for the same patient ID Re-attending between 3 & 9 months - Adults	2,826	4,939	57.2%	52.2%	51.8%	50.5%
% of FP17s for Band 1 Urgent Courses	307	5,727	5.4%	8.2%	9.5%	9.0%
% of FP17s Relating to Free Repair or Replacements	96	5,727	1.7%	0.8%	0.7%	0.8%
% of FP17s Relating to Continuations	212	5,727	3.7%	1.2%	1.0%	1.1%
% of Patients satisfied with the dentistry they have received	16	18	88.9%	92.2%	92.1%	91.5%
% of Patients satisfied with the time they had to wait for an appointment	14	18	77.8%	89.0%	88.3%	87.9%

^{*} This is based on patients treated on this contract for their most recent course of treatment.
Figures in italics indicate the base number of FP17s or Patient Questionnaire responses are less than 100. N/A is shown where the base number of responses is less than 10 during the period. % is calculated as Quantity/Base number*100



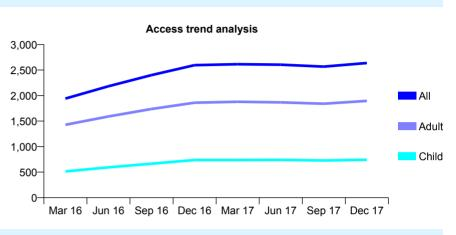
Q65 - Vital Signs At a Glance Contract Report for 131563/0001 - December 2017

Name or company name	Broadwalk Dental Centre Practice Partners
Contract type name	GDS Contract
Purpose of contract	General
Contract start date	01/04/2008
Contract end date	

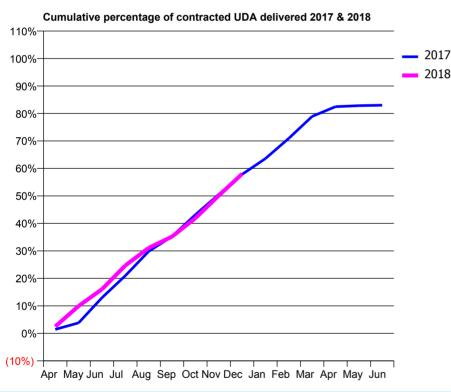
17/18 Contracted general activity (UDA)	10,000
Carry forward general activity (UDA)	0
17/18 Contracted orthodontic activity (UOA)	0
Carry forward orthodontic activity (UOA)	0
Baseline contract value	£236,929.01

ACCESS*





ACTIVITY



	Adjusted Scheduled Activ	vity (UDA)
Month	2017	2018
April	143	249
May	383	995
June	1,296	1,604
July	2,099	2,468
August	2,985	3,109
September	3,527	3,520
October	4,316	4,191
November	5,053	5,010
December	5,783	5,801
January	6,360	
February	7,095	_
March	7,892	
April	8,247	
May	8,283	
June	8,300	

40 71 2 111						
	Quantity	Base Number	Contract	AT	Region	England
% of FP17s for the same patient ID Re-attending within 3 months - Children	66	1,015	6.5%	9.7%	11.5%	12.0%
% of FP17s for the same patient ID Re-attending within 3 months - Adults	218	2,153	10.1%	14.3%	15.8%	15.9%
% of FP17s for the same patient ID Re-attending between 3 & 9 months - Children	684	1,015	67.4%	61.5%	60.5%	58.0%
% of FP17s for the same patient ID Re-attending between 3 & 9 months - Adults	1,295	2,153	60.1%	52.2%	51.8%	50.5%
% of FP17s for Band 1 Urgent Courses	191	2,999	6.4%	8.2%	9.5%	9.0%
% of FP17s Relating to Free Repair or Replacements	15	2,999	0.5%	0.8%	0.7%	0.8%
% of FP17s Relating to Continuations	47	2,999	1.6%	1.2%	1.0%	1.1%
% of Patients satisfied with the dentistry they have received	8	8	N/A	92.2%	92.1%	91.5%
% of Patients satisfied with the time they had to wait for an appointment	7	8	N/A	89.0%	88.3%	87.9%



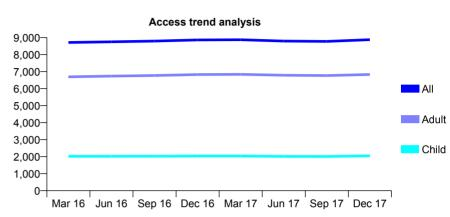
Q65 - Vital Signs At a Glance Contract Report for 135739/0001 - December 2017

Name or company name	Woodburn Cottage Services Ltd
Contract type name	GDS Contract
Purpose of contract	General
Contract start date	01/04/2010
Contract end date	

17/18 Contracted general activity (UDA)	28,795
Carry forward general activity (UDA)	123
17/18 Contracted orthodontic activity (UOA)	0
Carry forward orthodontic activity (UOA)	0
Baseline contract value	£667,970.89

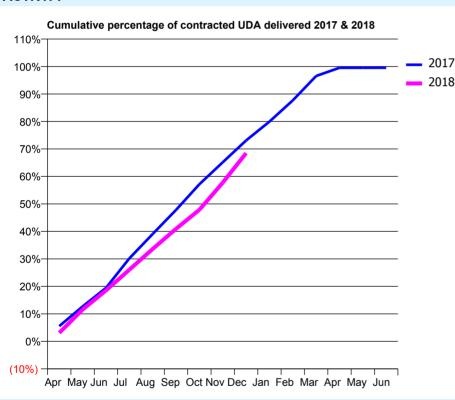
ACCESS*





2017

ACTIVITY



	Adjusted Scheduled Activ	vity (UDA)
Month	2017	2018
April	1,543	894
May	3,531	3,329
June	5,407	5,338
July	8,385	7,503
August	10,853	9,682
September	13,294	11,790
October	15,889	13,786
November	18,110	16,630
December	20,314	19,717
January	22,218	
February	24,365	
March	26,838	
April	27,663	
May	27,665	
June	27,672	

Q0712111						
	Quantity	Base Number	Contract	AT	Region	England
% of FP17s for the same patient ID Re-attending within 3 months - Children	119	2,387	5.0%	9.7%	11.5%	12.0%
% of FP17s for the same patient ID Re-attending within 3 months - Adults	862	7,510	11.5%	14.3%	15.8%	15.9%
% of FP17s for the same patient ID Re-attending between 3 & 9 months - Children	1,563	2,387	65.5%	61.5%	60.5%	58.0%
% of FP17s for the same patient ID Re-attending between 3 & 9 months - Adults	4,639	7,510	61.8%	52.2%	51.8%	50.5%
% of FP17s for Band 1 Urgent Courses	567	9,422	6.0%	8.2%	9.5%	9.0%
% of FP17s Relating to Free Repair or Replacements	104	9,422	1.1%	0.8%	0.7%	0.8%
% of FP17s Relating to Continuations	76	9,422	0.8%	1.2%	1.0%	1.1%
% of Patients satisfied with the dentistry they have received	18	19	94.7%	92.2%	92.1%	91.5%
% of Patients satisfied with the time they had to wait for an appointment	16	19	84.2%	89.0%	88.3%	87.9%



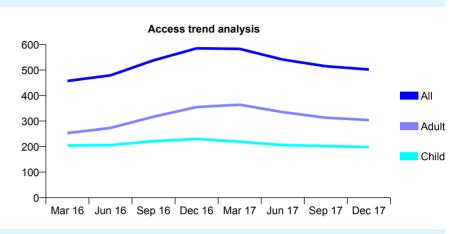
Q65 - Vital Signs At a Glance Contract Report for 141216/0001 - December 2017

Name or company name	Gairloch House Dental Practice
Contract type name	GDS Contract
Purpose of contract	General
Contract start date	01/08/2013
Contract end date	

17/18 Contracted general activity (UDA)	1,170
Carry forward general activity (UDA)	0
17/18 Contracted orthodontic activity (UOA)	0
Carry forward orthodontic activity (UOA)	0
Baseline contract value	£28,079.39

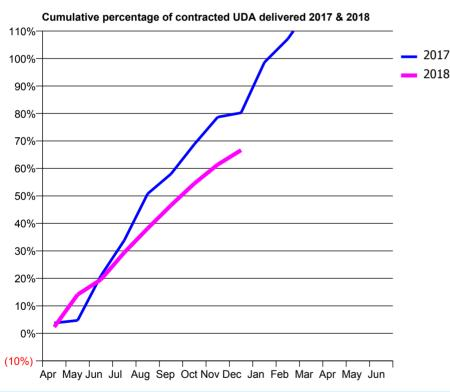
ACCESS*

Patients seen in 24 months	Total	Change since previous quarter
Quarter ending December 2016	585	
Quarter ending March 2017	583	\rightarrow
Quarter ending June 2017	541	1
Quarter ending September 2017	515	1
Quarter ending December 2017	502	1
Variance since December 2016	(14.2%)	1



2017

ACTIVITY



	Adjusted Scheduled Act	ivity (UDA)
Month	2017	2018
April	44	27
May	55	165
June	246	229
July	396	344
August	594	447
September	679	545
October	805	638
November	921	719
December	939	780
January	1,154	
February	1,253	
March	1,393	
April	1,423	
May	1,424	
June	1,442	

Q0/12/11						
	Quantity	Base Number	Contract	AT	Region	England
% of FP17s for the same patient ID Re-attending within 3 months - Children	9	228	3.9%	9.7%	11.5%	12.0%
% of FP17s for the same patient ID Re-attending within 3 months - Adults	37	284	13.0%	14.3%	15.8%	15.9%
% of FP17s for the same patient ID Re-attending between 3 & 9 months - Children	154	228	67.5%	61.5%	60.5%	58.0%
% of FP17s for the same patient ID Re-attending between 3 & 9 months - Adults	191	284	67.3%	52.2%	51.8%	50.5%
% of FP17s for Band 1 Urgent Courses	23	486	4.7%	8.2%	9.5%	9.0%
% of FP17s Relating to Free Repair or Replacements	1	486	0.2%	0.8%	0.7%	0.8%
% of FP17s Relating to Continuations	5	486	1.0%	1.2%	1.0%	1.1%
% of Patients satisfied with the dentistry they have received	0	0	N/A	92.2%	92.1%	91.5%
% of Patients satisfied with the time they had to wait for an appointment	0	0	N/A	89.0%	88.3%	87.9%

^{*} This is based on patients treated on this contract for their most recent course of treatment.
Figures in italics indicate the base number of FP17s or Patient Questionnaire responses are less than 100. N/A is shown where the base number of responses is less than 10 during the period. % is calculated as Quantity/Base number*100



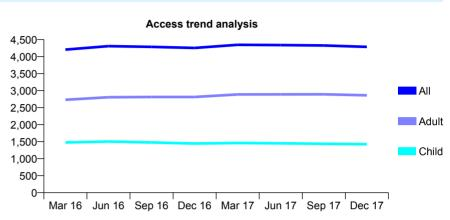
Q65 - Vital Signs At a Glance Contract Report for 146706/0001 - December 2017

Name or company name	Coly House Ltd
Contract type name	GDS Contract
Purpose of contract	General
Contract start date	01/04/2010
Contract end date	

17/18 Contracted general activity (UDA)	10,000
Carry forward general activity (UDA)	0
17/18 Contracted orthodontic activity (UOA)	0
Carry forward orthodontic activity (UOA)	0
Baseline contract value	£222,833.90

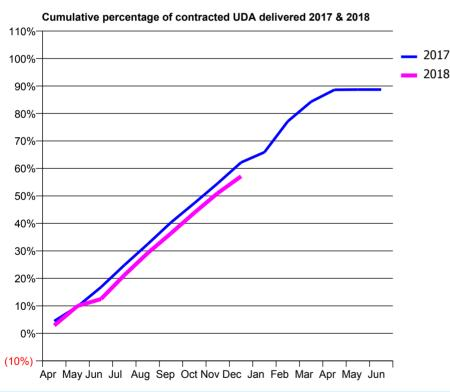
ACCESS*





2017

ACTIVITY



	Adjusted Scheduled Activ	vity (UDA)
Month	2017	2018
April	447	288
May	982	999
June	1,679	1,249
July	2,482	2,118
August	3,245	2,919
September	4,037	3,642
October	4,738	4,390
November	5,460	5,102
December	6,217	5,715
January	6,591	
February	7,712	_
March	8,430	
April	8,861	
May	8,868	
June	8,868	

Q0/12/1						
	Quantity	Base Number	Contract	AT	Region	England
% of FP17s for the same patient ID Re-attending within 3 months - Children	181	1,918	9.4%	9.7%	11.5%	12.0%
% of FP17s for the same patient ID Re-attending within 3 months - Adults	504	3,435	14.7%	14.3%	15.8%	15.9%
% of FP17s for the same patient ID Re-attending between 3 & 9 months - Children	1,355	1,918	70.6%	61.5%	60.5%	58.0%
% of FP17s for the same patient ID Re-attending between 3 & 9 months - Adults	2,238	3,435	65.2%	52.2%	51.8%	50.5%
% of FP17s for Band 1 Urgent Courses	249	3,301	7.5%	8.2%	9.5%	9.0%
% of FP17s Relating to Free Repair or Replacements	39	3,301	1.2%	0.8%	0.7%	0.8%
% of FP17s Relating to Continuations	40	3,301	1.2%	1.2%	1.0%	1.1%
% of Patients satisfied with the dentistry they have received	8	9	N/A	92.2%	92.1%	91.5%
% of Patients satisfied with the time they had to wait for an appointment	7	9	N/A	89.0%	88.3%	87.9%

^{*} This is based on patients treated on this contract for their most recent course of treatment.
Figures in italics indicate the base number of FP17s or Patient Questionnaire responses are less than 100. N/A is shown where the base number of responses is less than 10 during the period. % is calculated as Quantity/Base number*100



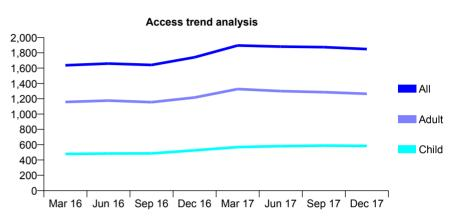
Q65 - Vital Signs At a Glance Contract Report for 148172/0001 - December 2017

Name or company name	Stokes Lane Dental Practice
Contract type name	GDS Contract
Purpose of contract	General
Contract start date	01/04/2011
Contract end date	

17/18 Contracted general activity (UDA)	5,819
Carry forward general activity (UDA)	128
17/18 Contracted orthodontic activity (UOA)	0
Carry forward orthodontic activity (UOA)	0
Baseline contract value	£126,634.39

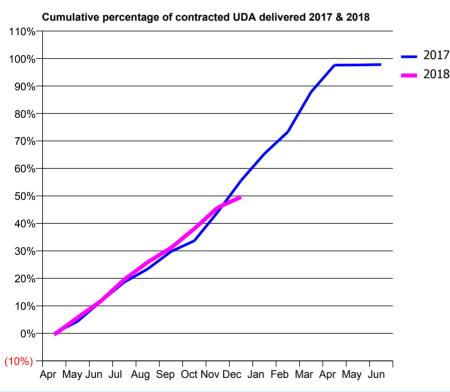
ACCESS*





2017

ACTIVITY



Adjusted Scheduled Activity (UDA				
Month	2017	2018		
April	0	-28		
May	254	335		
June	680	685		
July	1,084	1,140		
August	1,363	1,508		
September	1,731	1,811		
October	1,961	2,216		
November	2,568	2,662		
December	3,236	2,889		
January	3,804			
February	4,264	_		
March	5,111			
April	5,679			
May	5,682			
June	5,691			

40.12.1						
	Quantity	Base Number	Contract	AT	Region	England
% of FP17s for the same patient ID Re-attending within 3 months - Children	54	631	8.6%	9.7%	11.5%	12.0%
% of FP17s for the same patient ID Re-attending within 3 months - Adults	214	1,283	16.7%	14.3%	15.8%	15.9%
% of FP17s for the same patient ID Re-attending between 3 & 9 months - Children	402	631	63.7%	61.5%	60.5%	58.0%
% of FP17s for the same patient ID Re-attending between 3 & 9 months - Adults	863	1,283	67.3%	52.2%	51.8%	50.5%
% of FP17s for Band 1 Urgent Courses	126	1,702	7.4%	8.2%	9.5%	9.0%
% of FP17s Relating to Free Repair or Replacements	43	1,702	2.5%	0.8%	0.7%	0.8%
% of FP17s Relating to Continuations	11	1,702	0.6%	1.2%	1.0%	1.1%
% of Patients satisfied with the dentistry they have received	5	6	N/A	92.2%	92.1%	91.5%
% of Patients satisfied with the time they had to wait for an appointment	5	6	N/A	89.0%	88.3%	87.9%

^{*} This is based on patients treated on this contract for their most recent course of treatment.

Figures in italics indicate the base number of FP17s or Patient Questionnaire responses are less than 100. N/A is shown where the base number of responses is less than 10 during the period. % is calculated as Quantity/Base number*100



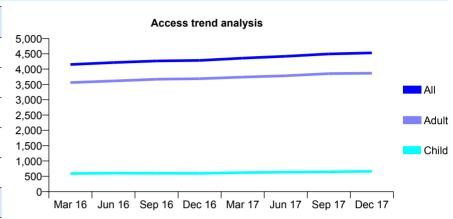
Q65 - Vital Signs At a Glance Contract Report for 151416/0001 - December 2017

Name or company name	Holloway House Dental Surgery
Contract type name	GDS Contract
Purpose of contract	General
Contract start date	01/09/2013
Contract end date	

17/18 Contracted general activity (UDA)	16,000
Carry forward general activity (UDA)	-167
17/18 Contracted orthodontic activity (UOA)	0
Carry forward orthodontic activity (UOA)	0
Baseline contract value	£344,607.25

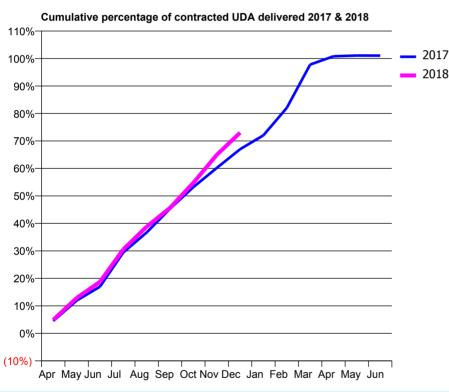
ACCESS*





2017

ACTIVITY



	Adjusted Scheduled Act	tivity (UDA)
Month	2017	2018
April	720	788
May	1,908	2,061
June	2,720	3,001
July	4,712	4,895
August	5,873	6,211
September	7,254	7,305
October	8,514	8,766
November	9,627	10,389
December	10,718	11,680
January	11,528	
February	13,125	_
March	15,646	
April	16,128	
May	16,168	
June	16,167	

44.						
	Quantity	Base Number	Contract	AT	Region	England
% of FP17s for the same patient ID Re-attending within 3 months - Children	74	626	11.8%	9.7%	11.5%	12.0%
% of FP17s for the same patient ID Re-attending within 3 months - Adults	648	3,949	16.4%	14.3%	15.8%	15.9%
% of FP17s for the same patient ID Re-attending between 3 & 9 months - Children	300	626	47.9%	61.5%	60.5%	58.0%
% of FP17s for the same patient ID Re-attending between 3 & 9 months - Adults	2,094	3,949	53.0%	52.2%	51.8%	50.5%
% of FP17s for Band 1 Urgent Courses	389	4,416	8.8%	8.2%	9.5%	9.0%
% of FP17s Relating to Free Repair or Replacements	79	4,416	1.8%	0.8%	0.7%	0.8%
% of FP17s Relating to Continuations	43	4,416	1.0%	1.2%	1.0%	1.1%
% of Patients satisfied with the dentistry they have received	28	28	100.0%	92.2%	92.1%	91.5%
% of Patients satisfied with the time they had to wait for an appointment	27	28	96.4%	89.0%	88.3%	87.9%

^{*} This is based on patients treated on this contract for their most recent course of treatment. Figures in italics indicate the base number of FP17s or Patient Questionnaire responses are less than 100. N/A is shown where the base number of responses is less than 10 during the period. % is calculated as Quantity/Base number*100



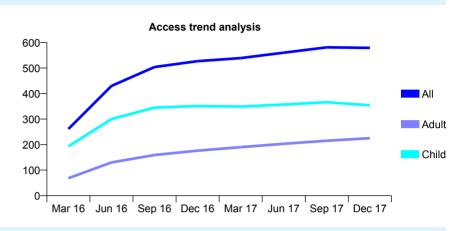
Q65 - Vital Signs At a Glance Contract Report for 152277/0001 - December 2017

Name or company name	Myridakis and Myridaki
Contract type name	GDS Contract
Purpose of contract	General
Contract start date	17/12/2015
Contract end date	

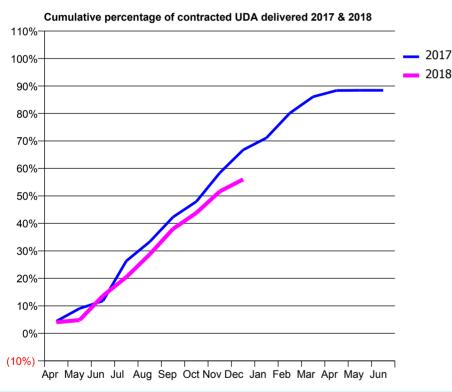
17/18 Contracted general activity (UDA)	1,800
Carry forward general activity (UDA)	0
17/18 Contracted orthodontic activity (UOA)	0
Carry forward orthodontic activity (UOA)	0
Baseline contract value	£38,746.28

ACCESS*

Patients seen in 24 months	Total	Change since previous quarter
Quarter ending December 2016	527	
Quarter ending March 2017	539	1
Quarter ending June 2017	560	1
Quarter ending September 2017	581	1
Quarter ending December 2017	579	\rightarrow
Variance since December 2016	9.9%	1



ACTIVITY



	Adjusted Scheduled Activity (UDA)				
Month	2017	2018			
April	79	73			
May	163	87			
June	213	246			
July	474	369			
August	599	517			
September	762	684			
October	863	789			
November	1,051	929			
December	1,201	1,008			
January	1,280				
February	1,442				
March	1,549				
April	1,590				
May	1,591				
June	1,591				

	Quantity	Base Number	Contract	AT	Region	England
% of FP17s for the same patient ID Re-attending within 3 months - Children	26	377	6.9%	9.7%	11.5%	12.0%
% of FP17s for the same patient ID Re-attending within 3 months - Adults	16	177	9.0%	14.3%	15.8%	15.9%
% of FP17s for the same patient ID Re-attending between 3 & 9 months - Children	220	377	58.4%	61.5%	60.5%	58.0%
% of FP17s for the same patient ID Re-attending between 3 & 9 months - Adults	112	177	63.3%	52.2%	51.8%	50.5%
% of FP17s for Band 1 Urgent Courses	7	534	1.3%	8.2%	9.5%	9.0%
% of FP17s Relating to Free Repair or Replacements	0	534	0.0%	0.8%	0.7%	0.8%
% of FP17s Relating to Continuations	0	534	0.0%	1.2%	1.0%	1.1%
% of Patients satisfied with the dentistry they have received	0	0	N/A	92.2%	92.1%	91.5%
% of Patients satisfied with the time they had to wait for an appointment	0	0	N/A	89.0%	88.3%	87.9%



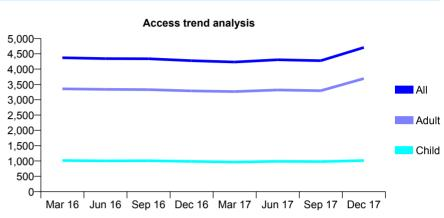
Q65 - Vital Signs At a Glance Contract Report for 153753/0001 - December 2017

Name or company name	Redland Park DS Ltd
Contract type name	GDS Contract
Purpose of contract	General
Contract start date	01/04/2011
Contract end date	

17/18 Contracted general activity (UDA)	13,224
Carry forward general activity (UDA)	-164
17/18 Contracted orthodontic activity (UOA)	0
Carry forward orthodontic activity (UOA)	0
Baseline contract value	£434,087.11

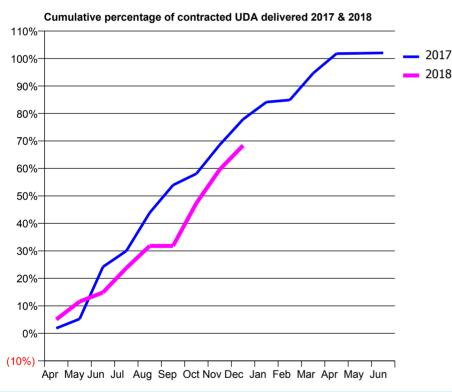
ACCESS*





2017

ACTIVITY



	Adjusted Scheduled Acti	ivity (UDA)
Month	2017	2018
April	153	669
May	432	1,530
June	1,990	1,970
July	2,467	3,144
August	3,607	4,207
September	4,436	4,207
October	4,777	6,264
November	5,640	7,882
December	6,406	9,041
January	6,921	
February	6,982	
March	7,783	
April	8,370	
May	8,380	
June	8,391	

COALITI						
	Quantity	Base Number	Contract	AT	Region	England
% of FP17s for the same patient ID Re-attending within 3 months - Children	63	1,460	4.3%	9.7%	11.5%	12.0%
% of FP17s for the same patient ID Re-attending within 3 months - Adults	613	4,463	13.7%	14.3%	15.8%	15.9%
% of FP17s for the same patient ID Re-attending between 3 & 9 months - Children	956	1,460	65.5%	61.5%	60.5%	58.0%
% of FP17s for the same patient ID Re-attending between 3 & 9 months - Adults	1,855	4,463	41.6%	52.2%	51.8%	50.5%
% of FP17s for Band 1 Urgent Courses	492	4,685	10.5%	8.2%	9.5%	9.0%
% of FP17s Relating to Free Repair or Replacements	36	4,685	0.8%	0.8%	0.7%	0.8%
% of FP17s Relating to Continuations	19	4,685	0.4%	1.2%	1.0%	1.1%
% of Patients satisfied with the dentistry they have received	20	20	100.0%	92.2%	92.1%	91.5%
% of Patients satisfied with the time they had to wait for an appointment	19	20	95.0%	89.0%	88.3%	87.9%



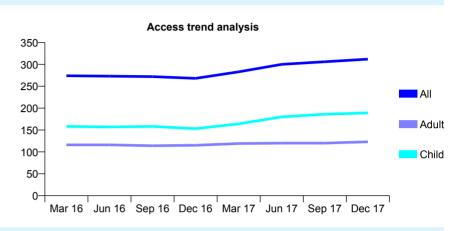
Q65 - Vital Signs At a Glance Contract Report for 154091/0001 - December 2017

Name or company name	RCST Ltd
Contract type name	GDS Contract
Purpose of contract	General
Contract start date	01/10/2012
Contract end date	

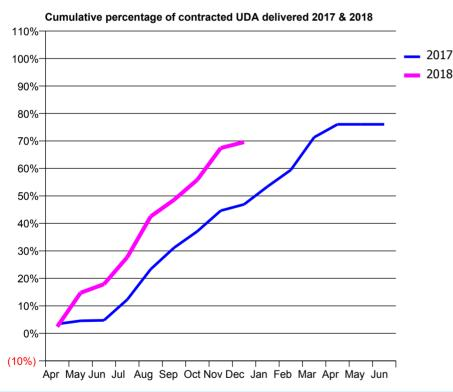
17/18 Contracted general activity (UDA)	616
Carry forward general activity (UDA)	0
17/18 Contracted orthodontic activity (UOA)	0
Carry forward orthodontic activity (UOA)	0
Baseline contract value	£14,515.44

ACCESS*

Patients seen in 24 months	Total	Change since previous quarter
Quarter ending December 2016	268	
Quarter ending March 2017	283	1
Quarter ending June 2017	300	1
Quarter ending September 2017	306	1
Quarter ending December 2017	312	\rightarrow
Variance since December 2016	16.4%	1



ACTIVITY



	Adjusted Scheduled Activ	vity (UDA)
Month	2017	2018
April	21	15
May	28	91
June	29	110
July	76	171
August	144	262
September	192	299
October	229	344
November	275	415
December	289	429
January	329	
February	366	
March	439	
April	468	
May	468	
June	468	

Q0/12/11						
	Quantity	Base Number	Contract	AT	Region	England
% of FP17s for the same patient ID Re-attending within 3 months - Children	14	234	6.0%	9.7%	11.5%	12.0%
% of FP17s for the same patient ID Re-attending within 3 months - Adults	11	96	11.5%	14.3%	15.8%	15.9%
% of FP17s for the same patient ID Re-attending between 3 & 9 months - Children	137	234	58.5%	61.5%	60.5%	58.0%
% of FP17s for the same patient ID Re-attending between 3 & 9 months - Adults	41	96	42.7%	52.2%	51.8%	50.5%
% of FP17s for Band 1 Urgent Courses	10	312	3.2%	8.2%	9.5%	9.0%
% of FP17s Relating to Free Repair or Replacements	0	312	0.0%	0.8%	0.7%	0.8%
% of FP17s Relating to Continuations	0	312	0.0%	1.2%	1.0%	1.1%
% of Patients satisfied with the dentistry they have received	1	1	N/A	92.2%	92.1%	91.5%
% of Patients satisfied with the time they had to wait for an appointment	1	1	N/A	89.0%	88.3%	87.9%



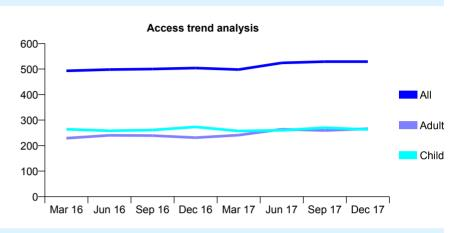
Q65 - Vital Signs At a Glance Contract Report for 158151/0001 - December 2017

Name or company name	The Dental Touch
Contract type name	GDS Contract
Purpose of contract	General
Contract start date	28/02/2011
Contract end date	

17/18 Contracted general activity (UDA)	1,156
Carry forward general activity (UDA)	-1
17/18 Contracted orthodontic activity (UOA)	0
Carry forward orthodontic activity (UOA)	0
Baseline contract value	£31.675.04

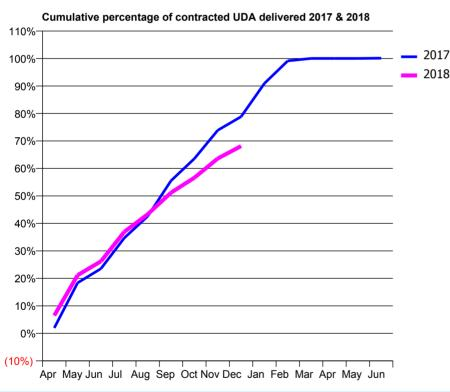
ACCESS*

Patients seen in 24 months	Total	Change since previous quarter
Quarter ending December 2016	504	
Quarter ending March 2017	498	1
Quarter ending June 2017	524	1
Quarter ending September 2017	529	\rightarrow
Quarter ending December 2017	529	\rightarrow
Variance since December 2016	5.0%	1



2017

ACTIVITY



	Adjusted Scheduled Activ	vity (UDA)
Month	2017	2018
April	23	75
May	213	245
June	272	303
July	401	427
August	493	501
September	642	592
October	735	655
November	854	735
December	911	788
January	1,051	
February	1,146	
March	1,156	
April	1,156	
May	1,156	
June	1,157	

Q0/12.1.						
	Quantity	Base Number	Contract	AT	Region	England
% of FP17s for the same patient ID Re-attending within 3 months - Children	24	345	7.0%	9.7%	11.5%	12.0%
% of FP17s for the same patient ID Re-attending within 3 months - Adults	8	168	4.8%	14.3%	15.8%	15.9%
% of FP17s for the same patient ID Re-attending between 3 & 9 months - Children	225	345	65.2%	61.5%	60.5%	58.0%
% of FP17s for the same patient ID Re-attending between 3 & 9 months - Adults	52	168	31.0%	52.2%	51.8%	50.5%
% of FP17s for Band 1 Urgent Courses	23	512	4.5%	8.2%	9.5%	9.0%
% of FP17s Relating to Free Repair or Replacements	0	512	0.0%	0.8%	0.7%	0.8%
% of FP17s Relating to Continuations	2	512	0.4%	1.2%	1.0%	1.1%
% of Patients satisfied with the dentistry they have received	0	0	N/A	92.2%	92.1%	91.5%
% of Patients satisfied with the time they had to wait for an appointment	0	0	N/A	89.0%	88.3%	87.9%

^{*} This is based on patients treated on this contract for their most recent course of treatment.
Figures in italics indicate the base number of FP17s or Patient Questionnaire responses are less than 100. N/A is shown where the base number of responses is less than 10 during the period. % is calculated as Quantity/Base number*100



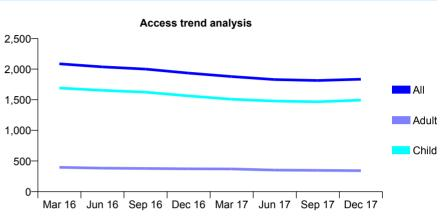
Q65 - Vital Signs At a Glance Contract Report for 159808/0001 - December 2017

Name or company name	Redland Dental Practice
Contract type name	GDS Contract
Purpose of contract	General
Contract start date	01/04/2006
Contract end date	

17/18 Contracted general activity (UDA)	5,000
Carry forward general activity (UDA)	0
17/18 Contracted orthodontic activity (UOA)	0
Carry forward orthodontic activity (UOA)	0
Baseline contract value	£124,812.30

ACCESS*

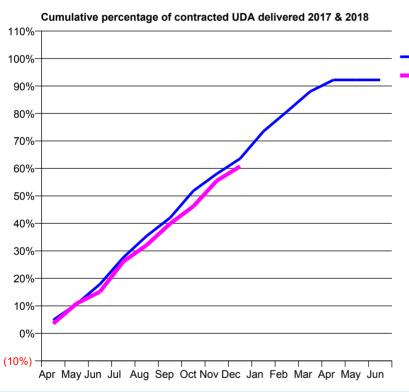




2017

2018

ACTIVITY



	Adjusted Scheduled Acti	ivity (UDA)
Month	2017	2018
April	242	178
May	536	543
June	895	758
July	1,380	1,307
August	1,772	1,606
September	2,101	1,994
October	2,592	2,311
November	2,902	2,775
December	3,179	3,037
January	3,675	
February	4,032	
March	4,399	
April	4,610	
May	4,610	
June	4,610	
		_

Q0/12/11						
	Quantity	Base Number	Contract	AT	Region	England
% of FP17s for the same patient ID Re-attending within 3 months - Children	121	1,669	7.2%	9.7%	11.5%	12.0%
% of FP17s for the same patient ID Re-attending within 3 months - Adults	37	187	19.8%	14.3%	15.8%	15.9%
% of FP17s for the same patient ID Re-attending between 3 & 9 months - Children	1,037	1,669	62.1%	61.5%	60.5%	58.0%
% of FP17s for the same patient ID Re-attending between 3 & 9 months - Adults	100	187	53.5%	52.2%	51.8%	50.5%
% of FP17s for Band 1 Urgent Courses	61	1,765	3.5%	8.2%	9.5%	9.0%
% of FP17s Relating to Free Repair or Replacements	0	1,765	0.0%	0.8%	0.7%	0.8%
% of FP17s Relating to Continuations	15	1,765	0.8%	1.2%	1.0%	1.1%
% of Patients satisfied with the dentistry they have received	0	0	N/A	92.2%	92.1%	91.5%
% of Patients satisfied with the time they had to wait for an appointment	0	0	N/A	89.0%	88.3%	87.9%



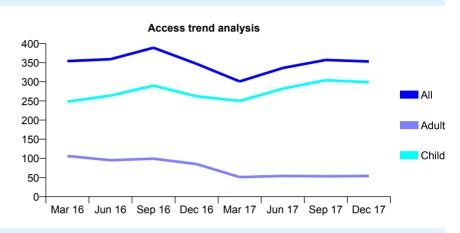
Q65 - Vital Signs At a Glance Contract Report for 161136/0001 - December 2017

Name or company name	Straight & Bright Dental LTD
Contract type name	PDS Contract
Purpose of contract	General and Orthodontic
Contract start date	01/04/2011
Contract end date	31/03/2021

17/18 Contracted general activity (UDA)	388
Carry forward general activity (UDA)	10
17/18 Contracted orthodontic activity (UOA)	6,957
Carry forward orthodontic activity (UOA)	0
Baseline contract value	£508,763.47

ACCESS*

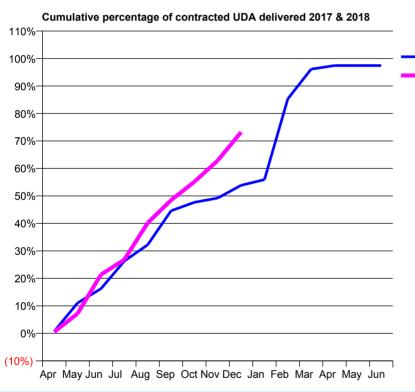
Patients seen in 24 months	Total	Change since previous quarter
Quarter ending December 2016	347	
Quarter ending March 2017	301	1
Quarter ending June 2017	336	1
Quarter ending September 2017	357	1
Quarter ending December 2017	353	1
Variance since December 2016	1.7%	\rightarrow



2017

2018

ACTIVITY



	Adjusted Scheduled Activ	vity (UDA)
Month	2017	2018
April	3	2
May	43	28
June	63	83
July	102	104
August	125	156
September	173	188
October	185	214
November	191	244
December	209	284
January	217	
February	331	
March	373	
April	378	
May	378	
June	378	

Q0712111						
	Quantity	Base Number	Contract	AT	Region	England
% of FP17s for the same patient ID Re-attending within 3 months - Children	64	1,207	5.3%	9.7%	11.5%	12.0%
% of FP17s for the same patient ID Re-attending within 3 months - Adults	0	36	0.0%	14.3%	15.8%	15.9%
% of FP17s for the same patient ID Re-attending between 3 & 9 months - Children	71	1,207	5.9%	61.5%	60.5%	58.0%
% of FP17s for the same patient ID Re-attending between 3 & 9 months - Adults	4	36	11.1%	52.2%	51.8%	50.5%
% of FP17s for Band 1 Urgent Courses	0	160	0.0%	8.2%	9.5%	9.0%
% of FP17s Relating to Free Repair or Replacements	0	160	0.0%	0.8%	0.7%	0.8%
% of FP17s Relating to Continuations	0	160	0.0%	1.2%	1.0%	1.1%
% of Patients satisfied with the dentistry they have received	0	0	N/A	92.2%	92.1%	91.5%
% of Patients satisfied with the time they had to wait for an appointment	0	0	N/A	89.0%	88.3%	87.9%

^{*} This is based on patients treated on this contract for their most recent course of treatment.
Figures in italics indicate the base number of FP17s or Patient Questionnaire responses are less than 100. N/A is shown where the base number of responses is less than 10 during the period. % is calculated as Quantity/Base number*100



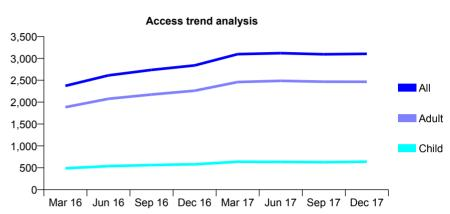
Q65 - Vital Signs At a Glance Contract Report for 162493/0001 - December 2017

Name or company name	Honeycomb Dental Clinic
Contract type name	GDS Contract
Purpose of contract	General
Contract start date	01/03/2015
Contract end date	

17/18 Contracted general activity (UDA)	11,478
Carry forward general activity (UDA)	226
17/18 Contracted orthodontic activity (UOA)	0
Carry forward orthodontic activity (UOA)	0
Baseline contract value	£255,514.79

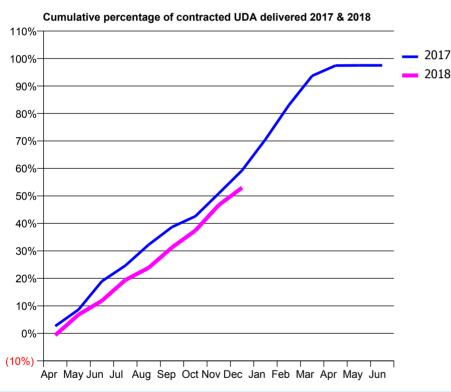
ACCESS*





2017

ACTIVITY



	Adjusted Scheduled Acti	vity (UDA)
Month	2017	2018
April	237	-81
May	778	784
June	1,704	1,363
July	2,212	2,228
August	2,897	2,741
September	3,474	3,588
October	3,826	4,295
November	4,571	5,354
December	5,323	6,084
January	6,335	
February	7,451	
March	8,411	
April	8,747	
May	8,752	
June	8,752	

40712111						
	Quantity	Base Number	Contract	AT	Region	England
% of FP17s for the same patient ID Re-attending within 3 months - Children	34	686	5.0%	9.7%	11.5%	12.0%
% of FP17s for the same patient ID Re-attending within 3 months - Adults	379	2,524	15.0%	14.3%	15.8%	15.9%
% of FP17s for the same patient ID Re-attending between 3 & 9 months - Children	437	686	63.7%	61.5%	60.5%	58.0%
% of FP17s for the same patient ID Re-attending between 3 & 9 months - Adults	1,479	2,524	58.6%	52.2%	51.8%	50.5%
% of FP17s for Band 1 Urgent Courses	222	3,066	7.2%	8.2%	9.5%	9.0%
% of FP17s Relating to Free Repair or Replacements	55	3,066	1.8%	0.8%	0.7%	0.8%
% of FP17s Relating to Continuations	4	3,066	0.1%	1.2%	1.0%	1.1%
% of Patients satisfied with the dentistry they have received	5	6	N/A	92.2%	92.1%	91.5%
% of Patients satisfied with the time they had to wait for an appointment	4	6	N/A	89.0%	88.3%	87.9%

^{*} This is based on patients treated on this contract for their most recent course of treatment.
Figures in italics indicate the base number of FP17s or Patient Questionnaire responses are less than 100. N/A is shown where the base number of responses is less than 10 during the period. % is calculated as Quantity/Base number*100



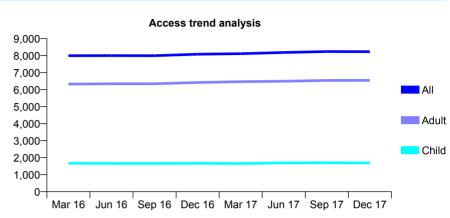
Q65 - Vital Signs At a Glance Contract Report for 163341/0001 - December 2017

Name or company name	The Ile Dental Centre Ltd
Contract type name	GDS Contract
Purpose of contract	General
Contract start date	01/05/2012
Contract end date	

17/18 Contracted general activity (UDA)	23,500
Carry forward general activity (UDA)	-331
17/18 Contracted orthodontic activity (UOA)	0
Carry forward orthodontic activity (UOA)	0
Baseline contract value	£529.776.56

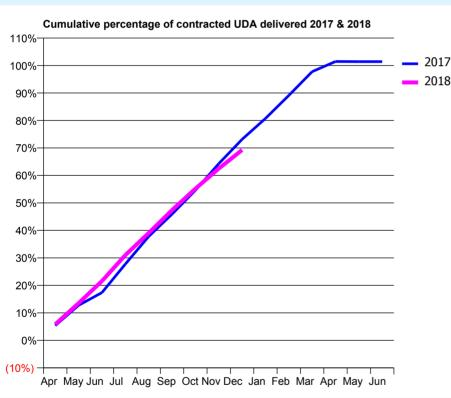
ACCESS*





2017

ACTIVITY



	Adjusted Scheduled Act	tivity (UDA)
Month	2017	2018
April	1,264	1,370
May	2,994	3,180
June	4,089	5,073
July	6,524	7,287
August	8,884	9,179
September	10,789	11,134
October	12,829	12,966
November	15,106	14,680
December	17,187	16,278
January	18,969	
February	20,940	
March	22,972	
April	23,842	
May	23,831	
June	23,831	-

40.12.1						
	Quantity	Base Number	Contract	AT	Region	England
% of FP17s for the same patient ID Re-attending within 3 months - Children	171	2,050	8.3%	9.7%	11.5%	12.0%
% of FP17s for the same patient ID Re-attending within 3 months - Adults	1,199	7,280	16.5%	14.3%	15.8%	15.9%
% of FP17s for the same patient ID Re-attending between 3 & 9 months - Children	1,396	2,050	68.1%	61.5%	60.5%	58.0%
% of FP17s for the same patient ID Re-attending between 3 & 9 months - Adults	3,937	7,280	54.1%	52.2%	51.8%	50.5%
% of FP17s for Band 1 Urgent Courses	662	8,880	7.5%	8.2%	9.5%	9.0%
% of FP17s Relating to Free Repair or Replacements	118	8,880	1.3%	0.8%	0.7%	0.8%
% of FP17s Relating to Continuations	130	8,880	1.5%	1.2%	1.0%	1.1%
% of Patients satisfied with the dentistry they have received	12	13	92.3%	92.2%	92.1%	91.5%
% of Patients satisfied with the time they had to wait for an appointment	13	13	100.0%	89.0%	88.3%	87.9%

^{*} This is based on patients treated on this contract for their most recent course of treatment.

Figures in italics indicate the base number of FP17s or Patient Questionnaire responses are less than 100. N/A is shown where the base number of responses is less than 10 during the period. % is calculated as Quantity/Base number*100



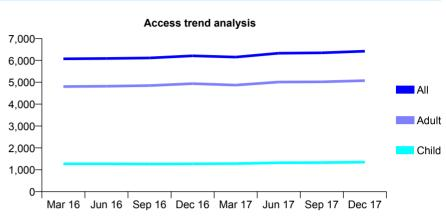
Q65 - Vital Signs At a Glance Contract Report for 163341/0002 - December 2017

Name or company name	The Ile Dental Centre Ltd
Contract type name	GDS Contract
Purpose of contract	General
Contract start date	01/05/2012
Contract end date	

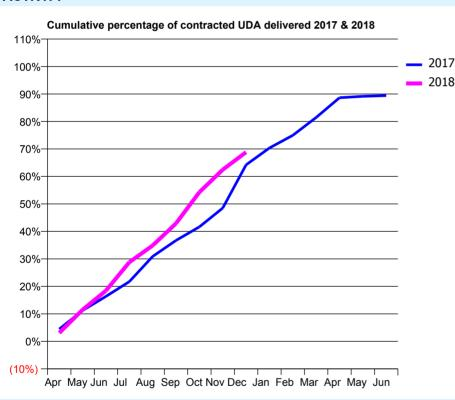
17/18 Contracted general activity (UDA)	17,000
Carry forward general activity (UDA)	0
17/18 Contracted orthodontic activity (UOA)	0
Carry forward orthodontic activity (UOA)	0
Baseline contract value	£434,112.87

ACCESS*





ACTIVITY



Adjusted Scheduled Activity (UDA			
Month	2017	2018	
April	834	523	
May	2,102	1,958	
June	3,057	3,136	
July	4,057	4,896	
August	5,773	5,929	
September	6,860	7,294	
October	7,780	9,228	
November	9,059	10,617	
December	11,991	11,701	
January	13,138		
February	13,999		
March	15,209		
April	16,553		
May	16,646		
June	16,697		
	·		

Q0/12/1						
	Quantity	Base Number	Contract	AT	Region	England
% of FP17s for the same patient ID Re-attending within 3 months - Children	113	1,635	6.9%	9.7%	11.5%	12.0%
% of FP17s for the same patient ID Re-attending within 3 months - Adults	980	6,227	15.7%	14.3%	15.8%	15.9%
% of FP17s for the same patient ID Re-attending between 3 & 9 months - Children	1,078	1,635	65.9%	61.5%	60.5%	58.0%
% of FP17s for the same patient ID Re-attending between 3 & 9 months - Adults	3,654	6,227	58.7%	52.2%	51.8%	50.5%
% of FP17s for Band 1 Urgent Courses	720	6,871	10.5%	8.2%	9.5%	9.0%
% of FP17s Relating to Free Repair or Replacements	60	6,871	0.9%	0.8%	0.7%	0.8%
% of FP17s Relating to Continuations	23	6,871	0.3%	1.2%	1.0%	1.1%
% of Patients satisfied with the dentistry they have received	24	26	92.3%	92.2%	92.1%	91.5%
% of Patients satisfied with the time they had to wait for an appointment	24	26	92.3%	89.0%	88.3%	87.9%

^{*} This is based on patients treated on this contract for their most recent course of treatment.
Figures in italics indicate the base number of FP17s or Patient Questionnaire responses are less than 100. N/A is shown where the base number of responses is less than 10 during the period. % is calculated as Quantity/Base number*100

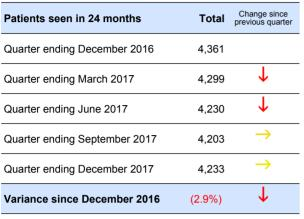


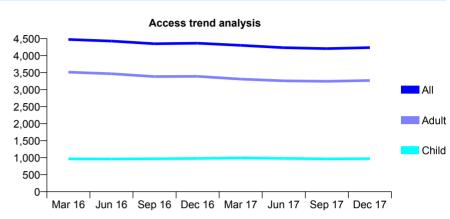
Q65 - Vital Signs At a Glance Contract Report for 163341/0003 - December 2017

Name or company name	The Ile Dental Centre Ltd
Contract type name	GDS Contract
Purpose of contract	General
Contract start date	01/05/2012
Contract end date	

17/18 Contracted general activity (UDA)	13,200
Carry forward general activity (UDA)	0
17/18 Contracted orthodontic activity (UOA)	0
Carry forward orthodontic activity (UOA)	0
Baseline contract value	£337,195.06

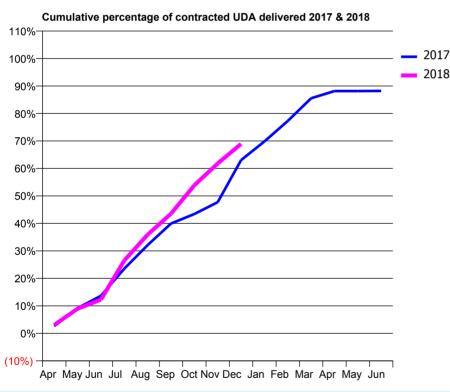
ACCESS*





2017

ACTIVITY



	Adjusted Scheduled Activ	rity (UDA)
Month	2017	2018
April	367	407
May	1,285	1,184
June	1,913	1,622
July	3,298	3,501
August	4,495	4,744
September	5,592	5,748
October	6,081	7,113
November	6,682	8,161
December	8,824	9,099
January	9,777	
February	10,821	
March	11,972	
April	12,342	
May	12,341	
June	12,347	

Q0/12.1.						
	Quantity	Base Number	Contract	AT	Region	England
% of FP17s for the same patient ID Re-attending within 3 months - Children	109	1,065	10.2%	9.7%	11.5%	12.0%
% of FP17s for the same patient ID Re-attending within 3 months - Adults	643	3,752	17.1%	14.3%	15.8%	15.9%
% of FP17s for the same patient ID Re-attending between 3 & 9 months - Children	645	1,065	60.6%	61.5%	60.5%	58.0%
% of FP17s for the same patient ID Re-attending between 3 & 9 months - Adults	2,190	3,752	58.4%	52.2%	51.8%	50.5%
% of FP17s for Band 1 Urgent Courses	458	4,597	10.0%	8.2%	9.5%	9.0%
% of FP17s Relating to Free Repair or Replacements	19	4,597	0.4%	0.8%	0.7%	0.8%
% of FP17s Relating to Continuations	49	4,597	1.1%	1.2%	1.0%	1.1%
% of Patients satisfied with the dentistry they have received	10	11	90.9%	92.2%	92.1%	91.5%
% of Patients satisfied with the time they had to wait for an appointment	10	11	90.9%	89.0%	88.3%	87.9%



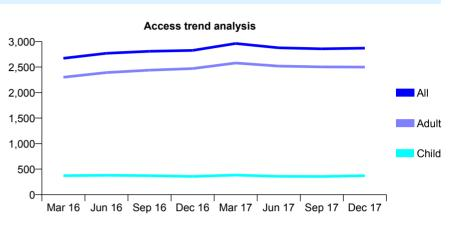
Q65 - Vital Signs At a Glance Contract Report for 165573/0001 - December 2017

Name or company name	Dentaz Limited
Contract type name	GDS Contract
Purpose of contract	General
Contract start date	01/04/2015
Contract end date	

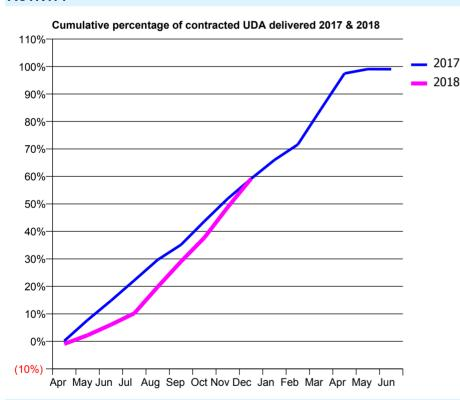
17/18 Contracted general activity (UDA)	9,500
Carry forward general activity (UDA)	92
17/18 Contracted orthodontic activity (UOA)	0
Carry forward orthodontic activity (UOA)	0
Baseline contract value	£237,327.39

ACCESS*





ACTIVITY



	Adjusted Scheduled Act	tivity (UDA)
Month	2017	2018
April	16	-92
May	738	213
June	1,408	578
July	2,109	969
August	2,819	1,881
September	3,338	2,761
October	4,151	3,584
November	4,931	4,638
December	5,619	5,621
January	6,270	
February	6,802	
March	8,037	
April	9,259	
May	9,409	
June	9,408	

COALITI						
	Quantity	Base Number	Contract	AT	Region	England
% of FP17s for the same patient ID Re-attending within 3 months - Children	16	395	4.1%	9.7%	11.5%	12.0%
% of FP17s for the same patient ID Re-attending within 3 months - Adults	282	2,599	10.9%	14.3%	15.8%	15.9%
% of FP17s for the same patient ID Re-attending between 3 & 9 months - Children	230	395	58.2%	61.5%	60.5%	58.0%
% of FP17s for the same patient ID Re-attending between 3 & 9 months - Adults	1,238	2,599	47.6%	52.2%	51.8%	50.5%
% of FP17s for Band 1 Urgent Courses	100	2,433	4.1%	8.2%	9.5%	9.0%
% of FP17s Relating to Free Repair or Replacements	14	2,433	0.6%	0.8%	0.7%	0.8%
% of FP17s Relating to Continuations	25	2,433	1.0%	1.2%	1.0%	1.1%
% of Patients satisfied with the dentistry they have received	68	77	88.3%	92.2%	92.1%	91.5%
% of Patients satisfied with the time they had to wait for an appointment	66	77	85.7%	89.0%	88.3%	87.9%

^{*} This is based on patients treated on this contract for their most recent course of treatment.
Figures in italics indicate the base number of FP17s or Patient Questionnaire responses are less than 100. N/A is shown where the base number of responses is less than 10 during the period. % is calculated as Quantity/Base number*100



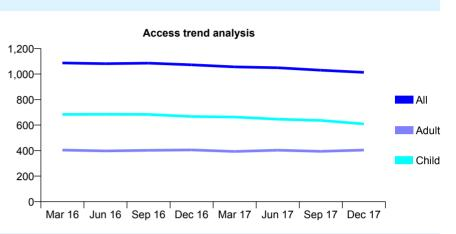
Q65 - Vital Signs At a Glance Contract Report for 167991/0001 - December 2017

Name or company name	Bridge Street Dental Centre
Contract type name	GDS Contract
Purpose of contract	General
Contract start date	01/04/2009
Contract end date	

17/18 Contracted general activity (UDA)	2,675
Carry forward general activity (UDA)	0
17/18 Contracted orthodontic activity (UOA)	0
Carry forward orthodontic activity (UOA)	0
Baseline contract value	£58,037.57

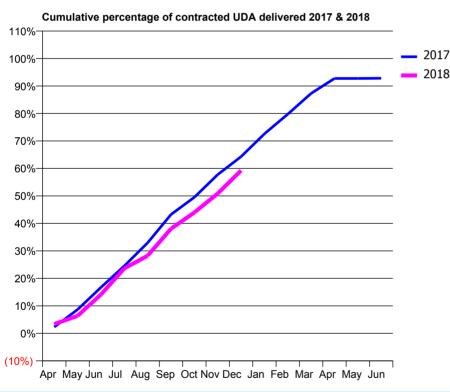
ACCESS*





2017

ACTIVITY



	Adjusted Scheduled Acti	vity (UDA)
Month	2017	2018
April	62	90
May	232	171
June	447	378
July	657	632
August	882	756
September	1,157	1,018
October	1,325	1,177
November	1,545	1,361
December	1,720	1,585
January	1,942	
February	2,133	_
March	2,336	
April	2,481	
May	2,481	
June	2,483	

Q0/12/1						
	Quantity	Base Number	Contract	AT	Region	England
% of FP17s for the same patient ID Re-attending within 3 months - Children	68	734	9.3%	9.7%	11.5%	12.0%
% of FP17s for the same patient ID Re-attending within 3 months - Adults	42	368	11.4%	14.3%	15.8%	15.9%
% of FP17s for the same patient ID Re-attending between 3 & 9 months - Children	444	734	60.5%	61.5%	60.5%	58.0%
% of FP17s for the same patient ID Re-attending between 3 & 9 months - Adults	238	368	64.7%	52.2%	51.8%	50.5%
% of FP17s for Band 1 Urgent Courses	19	1,019	1.9%	8.2%	9.5%	9.0%
% of FP17s Relating to Free Repair or Replacements	0	1,019	0.0%	0.8%	0.7%	0.8%
% of FP17s Relating to Continuations	0	1,019	0.0%	1.2%	1.0%	1.1%
% of Patients satisfied with the dentistry they have received	0	0	N/A	92.2%	92.1%	91.5%
% of Patients satisfied with the time they had to wait for an appointment	0	0	N/A	89.0%	88.3%	87.9%

^{*} This is based on patients treated on this contract for their most recent course of treatment.
Figures in italics indicate the base number of FP17s or Patient Questionnaire responses are less than 100. N/A is shown where the base number of responses is less than 10 during the period. % is calculated as Quantity/Base number*100



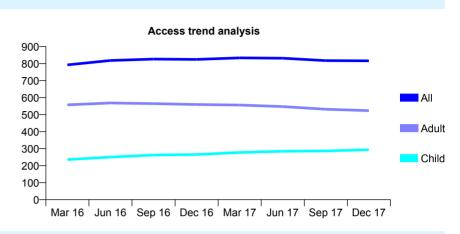
Q65 - Vital Signs At a Glance Contract Report for 170089/0001 - December 2017

Name or company name	Your Dentist Limited
Contract type name	GDS Contract
Purpose of contract	General
Contract start date	01/04/2011
Contract end date	

17/18 Contracted general activity (UDA)	2,527
Carry forward general activity (UDA)	-51
17/18 Contracted orthodontic activity (UOA)	0
Carry forward orthodontic activity (UOA)	0
Baseline contract value	£73,340.08

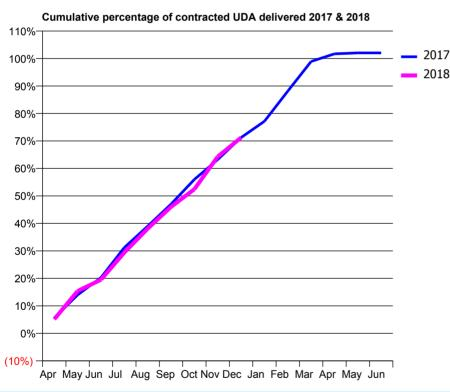
ACCESS*

Patients seen in 24 months	Total	Change since previous quarter
Quarter ending December 2016	824	
Quarter ending March 2017	833	\rightarrow
Quarter ending June 2017	831	\rightarrow
Quarter ending September 2017	817	1
Quarter ending December 2017	816	\rightarrow
Variance since December 2016	(1.0%)	\rightarrow



2017

ACTIVITY



	Adjusted Scheduled	Activity (UDA)
Month	2017	2018
April	142	129
May	354	389
June	513	493
July	789	743
August	985	963
September	1,188	1,163
October	1,415	1,325
November	1,598	1,625
December	1,800	1,800
January	1,950	
February	2,227	
March	2,500	
April	2,570	
May	2,579	
June	2,579	

Q0/12.1.						
	Quantity	Base Number	Contract	AT	Region	England
% of FP17s for the same patient ID Re-attending within 3 months - Children	22	307	7.2%	9.7%	11.5%	12.0%
% of FP17s for the same patient ID Re-attending within 3 months - Adults	61	438	13.9%	14.3%	15.8%	15.9%
% of FP17s for the same patient ID Re-attending between 3 & 9 months - Children	160	307	52.1%	61.5%	60.5%	58.0%
% of FP17s for the same patient ID Re-attending between 3 & 9 months - Adults	212	438	48.4%	52.2%	51.8%	50.5%
% of FP17s for Band 1 Urgent Courses	28	715	3.9%	8.2%	9.5%	9.0%
% of FP17s Relating to Free Repair or Replacements	0	715	0.0%	0.8%	0.7%	0.8%
% of FP17s Relating to Continuations	0	715	0.0%	1.2%	1.0%	1.1%
% of Patients satisfied with the dentistry they have received	0	0	N/A	92.2%	92.1%	91.5%
% of Patients satisfied with the time they had to wait for an appointment	0	0	N/A	89.0%	88.3%	87.9%

^{*} This is based on patients treated on this contract for their most recent course of treatment.
Figures in italics indicate the base number of FP17s or Patient Questionnaire responses are less than 100. N/A is shown where the base number of responses is less than 10 during the period. % is calculated as Quantity/Base number*100



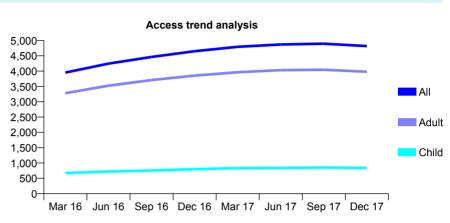
Q65 - Vital Signs At a Glance Contract Report for 172081/0001 - December 2017

Name or company name	Hounds Road Dental Practice Partnership
Contract type name	GDS Contract
Purpose of contract	General
Contract start date	01/06/2015
Contract end date	

17/18 Contracted general activity (UDA)	12,406
Carry forward general activity (UDA)	-12
17/18 Contracted orthodontic activity (UOA)	0
Carry forward orthodontic activity (UOA)	0
Baseline contract value	£282,610.27

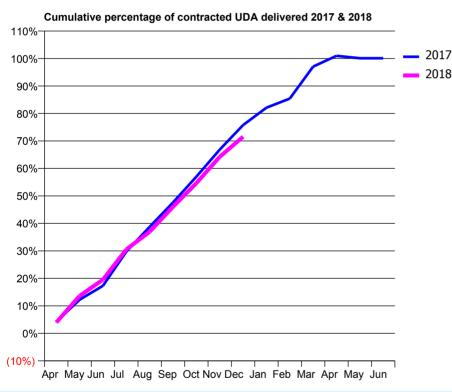
ACCESS*





2017

ACTIVITY



	Adjusted Scheduled Acti	ivity (UDA)
Month	2017	2018
April	523	489
May	1,520	1,692
June	2,149	2,427
July	3,689	3,788
August	4,809	4,588
September	5,907	5,712
October	7,072	6,781
November	8,292	7,966
December	9,399	8,874
January	10,186	
February	10,594	
March	12,041	
April	12,527	
May	12,417	
June	12,418	

40712111						
	Quantity	Base Number	Contract	AT	Region	England
% of FP17s for the same patient ID Re-attending within 3 months - Children	70	1,004	7.0%	9.7%	11.5%	12.0%
% of FP17s for the same patient ID Re-attending within 3 months - Adults	495	4,255	11.6%	14.3%	15.8%	15.9%
% of FP17s for the same patient ID Re-attending between 3 & 9 months - Children	634	1,004	63.1%	61.5%	60.5%	58.0%
% of FP17s for the same patient ID Re-attending between 3 & 9 months - Adults	2,263	4,255	53.2%	52.2%	51.8%	50.5%
% of FP17s for Band 1 Urgent Courses	401	5,006	8.0%	8.2%	9.5%	9.0%
% of FP17s Relating to Free Repair or Replacements	37	5,006	0.7%	0.8%	0.7%	0.8%
% of FP17s Relating to Continuations	37	5,006	0.7%	1.2%	1.0%	1.1%
% of Patients satisfied with the dentistry they have received	17	17	100.0%	92.2%	92.1%	91.5%
% of Patients satisfied with the time they had to wait for an appointment	16	17	94.1%	89.0%	88.3%	87.9%



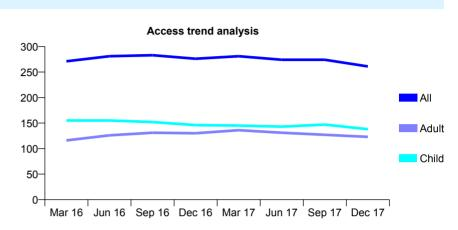
Q65 - Vital Signs At a Glance Contract Report for 172863/0001 - December 2017

Name or company name	Southwoods Dental Practice Ltd
Contract type name	GDS Contract
Purpose of contract	General
Contract start date	01/04/2010
Contract end date	

17/18 Contracted general activity (UDA)	750
Carry forward general activity (UDA)	30
17/18 Contracted orthodontic activity (UOA)	0
Carry forward orthodontic activity (UOA)	0
Baseline contract value	£19.292.33

ACCESS*

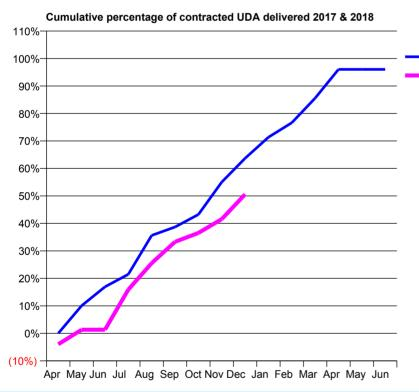
Patients seen in 24 months	Total	Change since previous quarter
Quarter ending December 2016	276	
Quarter ending March 2017	281	\rightarrow
Quarter ending June 2017	274	↓
Quarter ending September 2017	274	\rightarrow
Quarter ending December 2017	261	1
Variance since December 2016	(5.4%)	1



2017

2018

ACTIVITY



	Adjusted Scheduled Activit	y (UDA)
Month	2017	2018
April	0	-30
May	75	10
June	127	10
July	161	119
August	267	192
September	290	250
October	324	274
November	413	312
December	478	379
January	535	
February	575	
March	642	
April	720	
May	720	
June	720	

40712111						
	Quantity	Base Number	Contract	AT	Region	England
% of FP17s for the same patient ID Re-attending within 3 months - Children	16	157	10.2%	9.7%	11.5%	12.0%
% of FP17s for the same patient ID Re-attending within 3 months - Adults	17	123	13.8%	14.3%	15.8%	15.9%
% of FP17s for the same patient ID Re-attending between 3 & 9 months - Children	84	157	53.5%	61.5%	60.5%	58.0%
% of FP17s for the same patient ID Re-attending between 3 & 9 months - Adults	86	123	69.9%	52.2%	51.8%	50.5%
% of FP17s for Band 1 Urgent Courses	27	254	10.6%	8.2%	9.5%	9.0%
% of FP17s Relating to Free Repair or Replacements	0	254	0.0%	0.8%	0.7%	0.8%
% of FP17s Relating to Continuations	0	254	0.0%	1.2%	1.0%	1.1%
% of Patients satisfied with the dentistry they have received	0	0	N/A	92.2%	92.1%	91.5%
% of Patients satisfied with the time they had to wait for an appointment	0	0	N/A	89.0%	88.3%	87.9%

^{*} This is based on patients treated on this contract for their most recent course of treatment.
Figures in italics indicate the base number of FP17s or Patient Questionnaire responses are less than 100. N/A is shown where the base number of responses is less than 10 during the period. % is calculated as Quantity/Base number*100



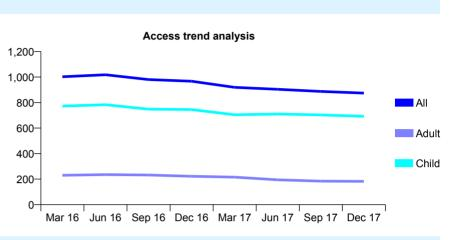
Q65 - Vital Signs At a Glance Contract Report for 176710/0001 - December 2017

Name or company name	Q Dental Care Limited
Contract type name	PDS Contract
Purpose of contract	General and Orthodontic
Contract start date	01/04/2008
Contract end date	31/03/2018

17/18 Contracted general activity (UDA)	630
Carry forward general activity (UDA)	0
17/18 Contracted orthodontic activity (UOA)	15,713
Carry forward orthodontic activity (UOA)	59
Baseline contract value	£1,081,022.62

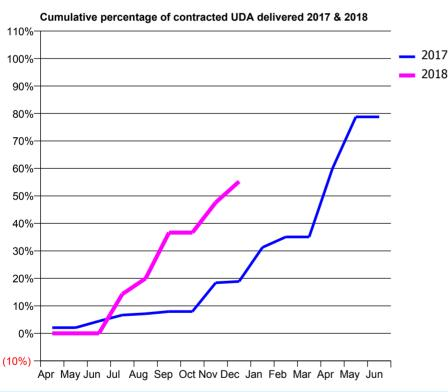
ACCESS*





2017

ACTIVITY



	Adjusted Scheduled Ac	tivity (UDA)
Month	2017	2018
April	13	0
May	13	0
June	28	0
July	42	90
August	45	126
September	50	231
October	50	231
November	116	300
December	119	348
January	197	
February	221	_
March	221	
April	378	
May	496	
June	496	

40712111						
	Quantity	Base Number	Contract	AT	Region	England
% of FP17s for the same patient ID Re-attending within 3 months - Children	32	1,602	2.0%	9.7%	11.5%	12.0%
% of FP17s for the same patient ID Re-attending within 3 months - Adults	1	64	1.6%	14.3%	15.8%	15.9%
% of FP17s for the same patient ID Re-attending between 3 & 9 months - Children	19	1,602	1.2%	61.5%	60.5%	58.0%
% of FP17s for the same patient ID Re-attending between 3 & 9 months - Adults	0	64	0.0%	52.2%	51.8%	50.5%
% of FP17s for Band 1 Urgent Courses	0	116	0.0%	8.2%	9.5%	9.0%
% of FP17s Relating to Free Repair or Replacements	0	116	0.0%	0.8%	0.7%	0.8%
% of FP17s Relating to Continuations	0	116	0.0%	1.2%	1.0%	1.1%
% of Patients satisfied with the dentistry they have received	0	0	N/A	92.2%	92.1%	91.5%
% of Patients satisfied with the time they had to wait for an appointment	0	0	N/A	89.0%	88.3%	87.9%

^{*} This is based on patients treated on this contract for their most recent course of treatment.
Figures in italics indicate the base number of FP17s or Patient Questionnaire responses are less than 100. N/A is shown where the base number of responses is less than 10 during the period. % is calculated as Quantity/Base number*100

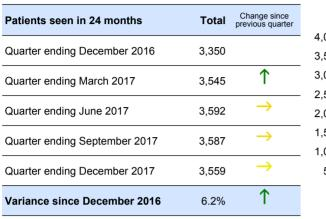


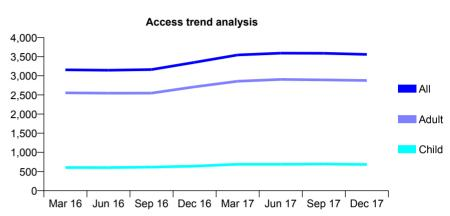
Q65 - Vital Signs At a Glance Contract Report for 177911/0001 - December 2017

Name or company name	Linden Lodge Dental Care Ltd.
Contract type name	GDS Contract
Purpose of contract	General
Contract start date	01/04/2011
Contract end date	

17/18 Contracted general activity (UDA)	9,256
Carry forward general activity (UDA)	-154
17/18 Contracted orthodontic activity (UOA)	0
Carry forward orthodontic activity (UOA)	0
Baseline contract value	£248,474.56

ACCESS*

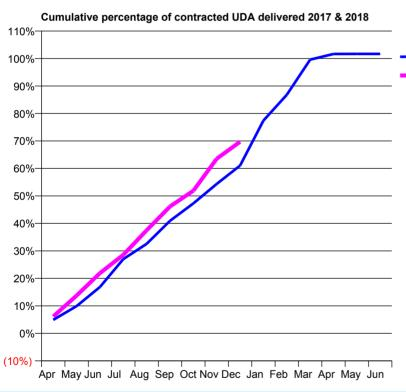




2017

2018

ACTIVITY



	Adjusted Scheduled Activ	vity (UDA)
Month	2017	2018
April	454	570
May	918	1,272
June	1,561	2,030
July	2,501	2,645
August	3,015	3,472
September	3,790	4,274
October	4,377	4,803
November	5,033	5,881
December	5,651	6,452
January	7,165	
February	8,033	_
March	9,216	
April	9,408	
May	9,410	
June	9,410	

QUALITY

40 7 (201)						
	Quantity	Base Number	Contract	AT	Region	England
% of FP17s for the same patient ID Re-attending within 3 months - Children	66	818	8.1%	9.7%	11.5%	12.0%
% of FP17s for the same patient ID Re-attending within 3 months - Adults	440	3,259	13.5%	14.3%	15.8%	15.9%
% of FP17s for the same patient ID Re-attending between 3 & 9 months - Children	573	818	70.0%	61.5%	60.5%	58.0%
% of FP17s for the same patient ID Re-attending between 3 & 9 months - Adults	2,208	3,259	67.8%	52.2%	51.8%	50.5%
% of FP17s for Band 1 Urgent Courses	261	3,981	6.6%	8.2%	9.5%	9.0%
% of FP17s Relating to Free Repair or Replacements	8	3,981	0.2%	0.8%	0.7%	0.8%
% of FP17s Relating to Continuations	27	3,981	0.7%	1.2%	1.0%	1.1%
% of Patients satisfied with the dentistry they have received	6	7	N/A	92.2%	92.1%	91.5%
% of Patients satisfied with the time they had to wait for an appointment	6	7	N/A	89.0%	88.3%	87.9%

^{*} This is based on patients treated on this contract for their most recent course of treatment.

Figures in italics indicate the base number of FP17s or Patient Questionnaire responses are less than 100. N/A is shown where the base number of responses is less than 10 during the period. % is calculated as Quantity/Base number*100



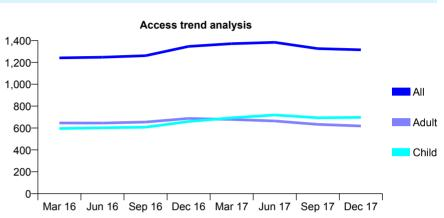
Q65 - Vital Signs At a Glance Contract Report for 180319/0001 - December 2017

Name or company name	High Street Dental Practice Ltd
Contract type name	GDS Contract
Purpose of contract	General
Contract start date	01/08/2008
Contract end date	

17/18 Contracted general activity (UDA)	4,843
Carry forward general activity (UDA)	-48
17/18 Contracted orthodontic activity (UOA)	0
Carry forward orthodontic activity (UOA)	0
Baseline contract value	£106,798.09

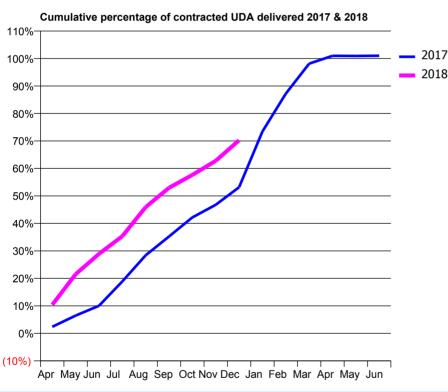
ACCESS*





2017

ACTIVITY



	Adjusted Scheduled Activ	vity (UDA)
Month	2017	2018
April	116	504
May	313	1,042
June	486	1,400
July	915	1,712
August	1,376	2,225
September	1,707	2,565
October	2,043	2,791
November	2,266	3,040
December	2,575	3,402
January	3,557	
February	4,224	
March	4,752	
April	4,890	
May	4,888	
June	4,891	

40712111						
	Quantity	Base Number	Contract	AT	Region	England
% of FP17s for the same patient ID Re-attending within 3 months - Children		828	8.5%	9.7%	11.5%	12.0%
% of FP17s for the same patient ID Re-attending within 3 months - Adults	129	630	20.5%	14.3%	15.8%	15.9%
% of FP17s for the same patient ID Re-attending between 3 & 9 months - Children	556	828	67.1%	61.5%	60.5%	58.0%
% of FP17s for the same patient ID Re-attending between 3 & 9 months - Adults	366	630	58.1%	52.2%	51.8%	50.5%
% of FP17s for Band 1 Urgent Courses	112	1,413	7.9%	8.2%	9.5%	9.0%
% of FP17s Relating to Free Repair or Replacements	0	1,413	0.0%	0.8%	0.7%	0.8%
% of FP17s Relating to Continuations	0	1,413	0.0%	1.2%	1.0%	1.1%
% of Patients satisfied with the dentistry they have received	0	1	N/A	92.2%	92.1%	91.5%
% of Patients satisfied with the time they had to wait for an appointment	0	1	N/A	89.0%	88.3%	87.9%



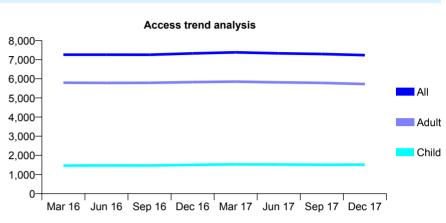
Q65 - Vital Signs At a Glance Contract Report for 181773/0001 - December 2017

Name or company name	Frampton Dental Practice
Contract type name	GDS Contract
Purpose of contract	General
Contract start date	06/01/2012
Contract end date	

17/18 Contracted general activity (UDA)	16,609
Carry forward general activity (UDA)	-61
17/18 Contracted orthodontic activity (UOA)	0
Carry forward orthodontic activity (UOA)	0
Baseline contract value	£336,749.49

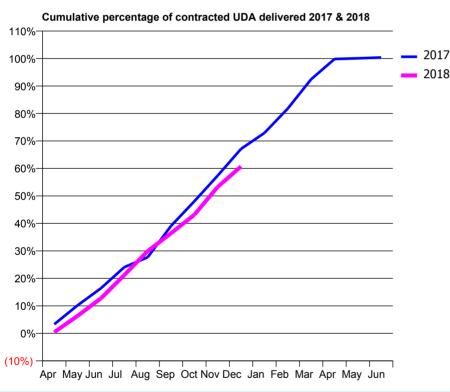
ACCESS*





2017

ACTIVITY



	Adjusted Scheduled Act	ivity (UDA)
Month	2017	2018
April	551	71
May	1,693	1,059
June	2,728	2,119
July	4,000	3,523
August	4,598	4,973
September	6,493	6,049
October	7,983	7,168
November	9,536	8,852
December	11,152	10,087
January	12,110	
February	13,584	_
March	15,356	
April	16,576	
May	16,619	
June	16,670	

COALITI						
	Quantity	Base Number	Contract	AT	Region	England
% of FP17s for the same patient ID Re-attending within 3 months - Children	92	1,512	6.1%	9.7%	11.5%	12.0%
% of FP17s for the same patient ID Re-attending within 3 months - Adults	840	5,506	15.3%	14.3%	15.8%	15.9%
% of FP17s for the same patient ID Re-attending between 3 & 9 months - Children	866	1,512	57.3%	61.5%	60.5%	58.0%
% of FP17s for the same patient ID Re-attending between 3 & 9 months - Adults	2,479	5,506	45.0%	52.2%	51.8%	50.5%
% of FP17s for Band 1 Urgent Courses	847	6,324	13.4%	8.2%	9.5%	9.0%
% of FP17s Relating to Free Repair or Replacements	63	6,324	1.0%	0.8%	0.7%	0.8%
% of FP17s Relating to Continuations	45	6,324	0.7%	1.2%	1.0%	1.1%
% of Patients satisfied with the dentistry they have received	22	23	95.7%	92.2%	92.1%	91.5%
% of Patients satisfied with the time they had to wait for an appointment	22	23	95.7%	89.0%	88.3%	87.9%



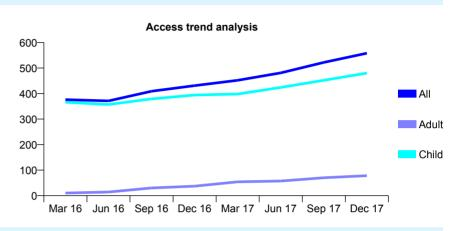
Q65 - Vital Signs At a Glance Contract Report for 183644/0001 - December 2017

Name or company name	Frome Dental Surgery Limited
Contract type name	GDS Contract
Purpose of contract	General
Contract start date	16/03/2015
Contract end date	

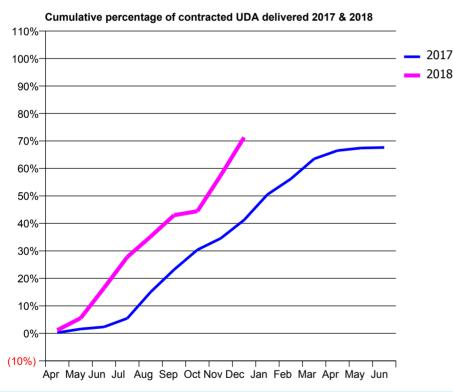
17/18 Contracted general activity (UDA)	1,630
Carry forward general activity (UDA)	0
17/18 Contracted orthodontic activity (UOA)	0
Carry forward orthodontic activity (UOA)	0
Baseline contract value	£39,222.33

ACCESS*

Patients seen in 24 months	Total	Change since previous quarter
Quarter ending December 2016	431	
Quarter ending March 2017	452	1
Quarter ending June 2017	481	1
Quarter ending September 2017	522	1
Quarter ending December 2017	558	1
Variance since December 2016	29.5%	1



ACTIVITY



	Adjusted Scheduled	d Activity (UDA)
Month	2017	2018
April	4	19
May	26	90
June	38	269
July	89	453
August	245	574
September	378	701
October	495	725
November	564	937
December	672	1,162
January	823	
February	916	
March	1,035	
April	1,084	
May	1,099	
June	1,102	

Q0712111						
	Quantity	Base Number	Contract	AT	Region	England
% of FP17s for the same patient ID Re-attending within 3 months - Children	44	679	6.5%	9.7%	11.5%	12.0%
% of FP17s for the same patient ID Re-attending within 3 months - Adults	2	35	5.7%	14.3%	15.8%	15.9%
% of FP17s for the same patient ID Re-attending between 3 & 9 months - Children	451	679	66.4%	61.5%	60.5%	58.0%
% of FP17s for the same patient ID Re-attending between 3 & 9 months - Adults	14	35	40.0%	52.2%	51.8%	50.5%
% of FP17s for Band 1 Urgent Courses	15	684	2.2%	8.2%	9.5%	9.0%
% of FP17s Relating to Free Repair or Replacements	0	684	0.0%	0.8%	0.7%	0.8%
% of FP17s Relating to Continuations	3	684	0.4%	1.2%	1.0%	1.1%
% of Patients satisfied with the dentistry they have received	1	1	N/A	92.2%	92.1%	91.5%
% of Patients satisfied with the time they had to wait for an appointment	1	1	N/A	89.0%	88.3%	87.9%



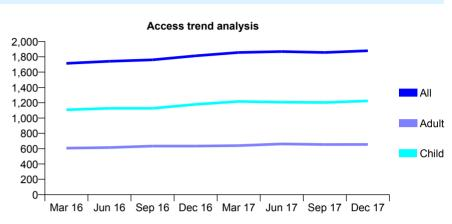
Q65 - Vital Signs At a Glance Contract Report for 183733/0001 - December 2017

Name or company name	Rock House Dental Practice
Contract type name	GDS Contract
Purpose of contract	General
Contract start date	26/02/2014
Contract end date	

17/18 Contracted general activity (UDA)	3,500
Carry forward general activity (UDA)	60
17/18 Contracted orthodontic activity (UOA)	0
Carry forward orthodontic activity (UOA)	0
Baseline contract value	£110,738.72

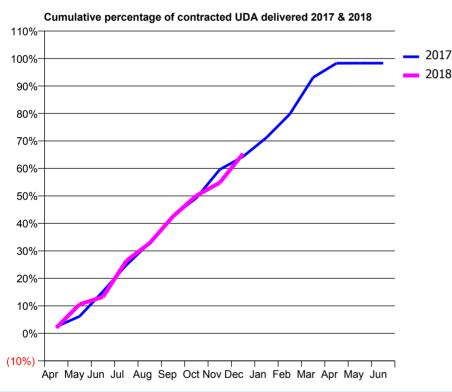
ACCESS*

Patients seen in 24 months	Total	Change since previous quarter
Quarter ending December 2016	1,813	
Quarter ending March 2017	1,857	1
Quarter ending June 2017	1,869	\rightarrow
Quarter ending September 2017	1,857	\rightarrow
Quarter ending December 2017	1,879	\rightarrow
Variance since December 2016	3.6%	1



2017

ACTIVITY



Adjusted Scheduled A	ctivity (UDA)
2017	2018
85	71
217	371
534	465
869	924
1,154	1,149
1,493	1,489
1,725	1,754
2,085	1,918
2,251	2,289
2,493	
2,792	
3,258	
3,439	
3,440	
3,440	
	2017 85 217 534 869 1,154 1,493 1,725 2,085 2,251 2,493 2,792 3,258 3,439 3,440

40712111						
	Quantity	Base Number	Contract	AT	Region	England
% of FP17s for the same patient ID Re-attending within 3 months - Children	91	1,282	7.1%	9.7%	11.5%	12.0%
% of FP17s for the same patient ID Re-attending within 3 months - Adults	49	413	11.9%	14.3%	15.8%	15.9%
% of FP17s for the same patient ID Re-attending between 3 & 9 months - Children	763	1,282	59.5%	61.5%	60.5%	58.0%
% of FP17s for the same patient ID Re-attending between 3 & 9 months - Adults	172	413	41.6%	52.2%	51.8%	50.5%
% of FP17s for Band 1 Urgent Courses	79	1,592	5.0%	8.2%	9.5%	9.0%
% of FP17s Relating to Free Repair or Replacements	0	1,592	0.0%	0.8%	0.7%	0.8%
% of FP17s Relating to Continuations	0	1,592	0.0%	1.2%	1.0%	1.1%
% of Patients satisfied with the dentistry they have received	3	4	N/A	92.2%	92.1%	91.5%
% of Patients satisfied with the time they had to wait for an appointment	4	4	N/A	89.0%	88.3%	87.9%



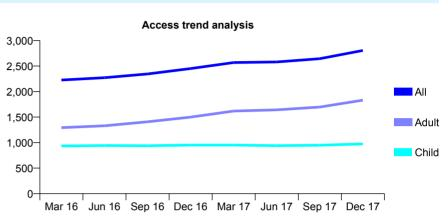
Q65 - Vital Signs At a Glance Contract Report for 183849/0001 - December 2017

Name or company name	Kings Road Dental Practice
Contract type name	GDS Contract
Purpose of contract	General
Contract start date	01/03/2011
Contract end date	

17/18 Contracted general activity (UDA)	9,580
Carry forward general activity (UDA)	358
17/18 Contracted orthodontic activity (UOA)	0
Carry forward orthodontic activity (UOA)	0
Baseline contract value	£245,714.18

ACCESS*

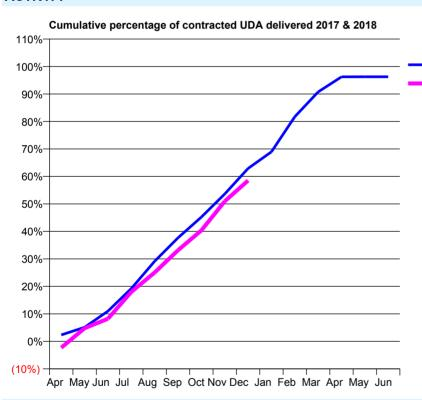




2017

2018

ACTIVITY



	Adjusted Scheduled Activ	vity (UDA)
Month	2017	2018
April	224	-221
May	493	460
June	1,055	790
July	1,843	1,724
August	2,793	2,400
September	3,609	3,176
October	4,332	3,868
November	5,136	4,881
December	6,026	5,606
January	6,606	
February	7,829	
March	8,693	
April	9,220	
May	9,222	
June	9,222	

COALITI						
	Quantity	Base Number	Contract	AT	Region	England
% of FP17s for the same patient ID Re-attending within 3 months - Children	107	1,105	9.7%	9.7%	11.5%	12.0%
% of FP17s for the same patient ID Re-attending within 3 months - Adults	249	1,731	14.4%	14.3%	15.8%	15.9%
% of FP17s for the same patient ID Re-attending between 3 & 9 months - Children	663	1,105	60.0%	61.5%	60.5%	58.0%
% of FP17s for the same patient ID Re-attending between 3 & 9 months - Adults	819	1,731	47.3%	52.2%	51.8%	50.5%
% of FP17s for Band 1 Urgent Courses	247	2,667	9.3%	8.2%	9.5%	9.0%
% of FP17s Relating to Free Repair or Replacements	10	2,667	0.4%	0.8%	0.7%	0.8%
% of FP17s Relating to Continuations	5	2,667	0.2%	1.2%	1.0%	1.1%
% of Patients satisfied with the dentistry they have received	2	3	N/A	92.2%	92.1%	91.5%
% of Patients satisfied with the time they had to wait for an appointment	3	3	N/A	89.0%	88.3%	87.9%

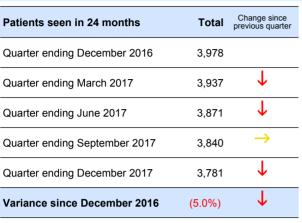


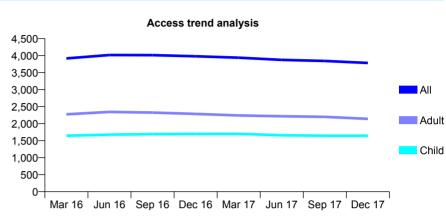
Q65 - Vital Signs At a Glance Contract Report for 185086/0001 - December 2017

Name or company name	The New Chestnuts Dental Practice
Contract type name	GDS Contract
Purpose of contract	General
Contract start date	01/04/2006
Contract end date	

17/18 Contracted general activity (UDA)	9,148
Carry forward general activity (UDA)	0
17/18 Contracted orthodontic activity (UOA)	0
Carry forward orthodontic activity (UOA)	0
Baseline contract value	£202,952.98

ACCESS*

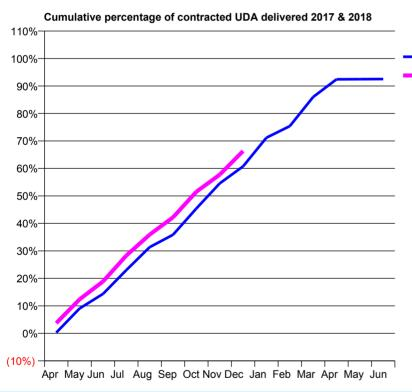




2017

2018

ACTIVITY



Activity (UDA)
2018
341
1,134
1,725
2,589
3,288
3,863
4,713
5,281
6,069

Q0/12/11						
	Quantity	Base Number	Contract	AT	Region	England
% of FP17s for the same patient ID Re-attending within 3 months - Children	177	1,997	8.9%	9.7%	11.5%	12.0%
% of FP17s for the same patient ID Re-attending within 3 months - Adults	290	2,283	12.7%	14.3%	15.8%	15.9%
% of FP17s for the same patient ID Re-attending between 3 & 9 months - Children	1,304	1,997	65.3%	61.5%	60.5%	58.0%
% of FP17s for the same patient ID Re-attending between 3 & 9 months - Adults	1,477	2,283	64.7%	52.2%	51.8%	50.5%
% of FP17s for Band 1 Urgent Courses	286	3,907	7.3%	8.2%	9.5%	9.0%
% of FP17s Relating to Free Repair or Replacements	6	3,907	0.2%	0.8%	0.7%	0.8%
% of FP17s Relating to Continuations	15	3,907	0.4%	1.2%	1.0%	1.1%
% of Patients satisfied with the dentistry they have received	5	7	N/A	92.2%	92.1%	91.5%
% of Patients satisfied with the time they had to wait for an appointment	7	7	N/A	89.0%	88.3%	87.9%

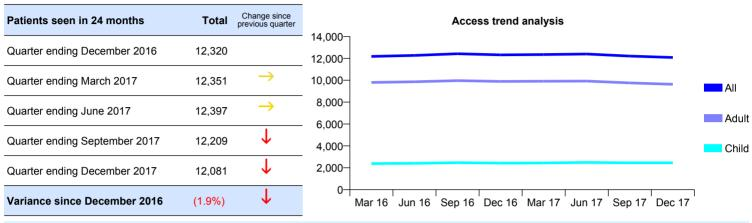


Q65 - Vital Signs At a Glance Contract Report for 186619/0001 - December 2017

Name or company name	Nigel Reynolds Limited
Contract type name	GDS Contract
Purpose of contract	General
Contract start date	01/06/2008
Contract end date	

17/18 Contracted general activity (UDA)	34,077
Carry forward general activity (UDA)	818
17/18 Contracted orthodontic activity (UOA)	0
Carry forward orthodontic activity (UOA)	0
Baseline contract value	£774,981.02

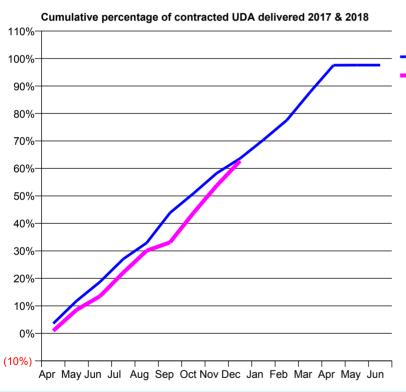
ACCESS*



2017

2018

ACTIVITY



	Adjusted Scheduled Ac	tivity (UDA)
Month	2017	2018
April	1,219	318
May	4,028	2,922
June	6,379	4,600
July	9,223	7,537
August	11,222	10,248
September	14,945	11,287
October	17,340	14,918
November	19,863	18,322
December	21,687	21,369
January	23,993	
February	26,424	
March	29,918	
April	33,235	
May	33,255	
June	33,259	

40712111						
	Quantity	Base Number	Contract	AT	Region	England
% of FP17s for the same patient ID Re-attending within 3 months - Children	221	3,135	7.0%	9.7%	11.5%	12.0%
% of FP17s for the same patient ID Re-attending within 3 months - Adults	1,747	11,717	14.9%	14.3%	15.8%	15.9%
% of FP17s for the same patient ID Re-attending between 3 & 9 months - Children	2,095	3,135	66.8%	61.5%	60.5%	58.0%
% of FP17s for the same patient ID Re-attending between 3 & 9 months - Adults	7,236	11,717	61.8%	52.2%	51.8%	50.5%
% of FP17s for Band 1 Urgent Courses	953	13,002	7.3%	8.2%	9.5%	9.0%
% of FP17s Relating to Free Repair or Replacements	109	13,002	0.8%	0.8%	0.7%	0.8%
% of FP17s Relating to Continuations	65	13,002	0.5%	1.2%	1.0%	1.1%
% of Patients satisfied with the dentistry they have received	28	32	87.5%	92.2%	92.1%	91.5%
% of Patients satisfied with the time they had to wait for an appointment	26	32	81.3%	89.0%	88.3%	87.9%

^{*} This is based on patients treated on this contract for their most recent course of treatment.
Figures in italics indicate the base number of FP17s or Patient Questionnaire responses are less than 100. N/A is shown where the base number of responses is less than 10 during the period. % is calculated as Quantity/Base number*100

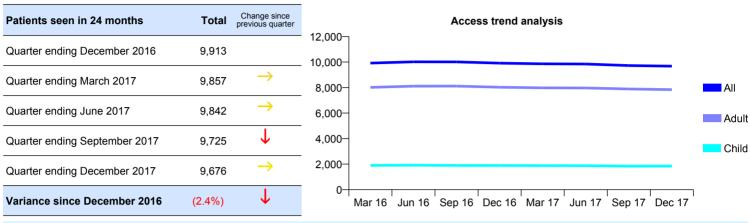


Q65 - Vital Signs At a Glance Contract Report for 186716/0001 - December 2017

Name or company name	Parkfield Dental Surgery Ltd
Contract type name	GDS Contract
Purpose of contract	General and Orthodontic
Contract start date	01/04/2007
Contract end date	

17/18 Contracted general activity (UDA)	29,027
Carry forward general activity (UDA)	0
17/18 Contracted orthodontic activity (UOA)	260
Carry forward orthodontic activity (UOA)	0
Baseline contract value	£710,891.38

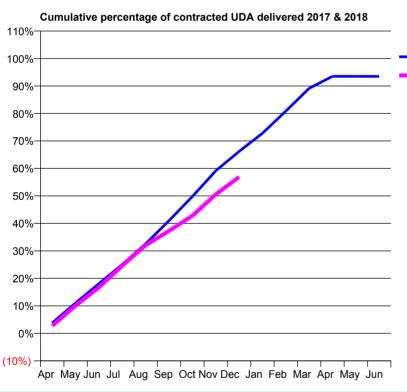
ACCESS*



2017

2018

ACTIVITY



	Adjusted Scheduled Ad	ctivity (UDA)
Month	2017	2018
April	1,109	798
May	3,206	2,934
June	5,260	4,860
July	7,283	7,152
August	9,466	9,308
September	11,900	10,820
October	14,454	12,415
November	17,162	14,672
December	19,210	16,514
January	21,125	
February	23,467	_
March	25,877	
April	27,146	
May	27,147	
June	27,138	

Q0/12.1.						
	Quantity	Base Number	Contract	AT	Region	England
% of FP17s for the same patient ID Re-attending within 3 months - Children	137	2,104	6.5%	9.7%	11.5%	12.0%
% of FP17s for the same patient ID Re-attending within 3 months - Adults	1,233	8,252	14.9%	14.3%	15.8%	15.9%
% of FP17s for the same patient ID Re-attending between 3 & 9 months - Children	1,397	2,104	66.4%	61.5%	60.5%	58.0%
% of FP17s for the same patient ID Re-attending between 3 & 9 months - Adults	3,923	8,252	47.5%	52.2%	51.8%	50.5%
% of FP17s for Band 1 Urgent Courses	754	8,840	8.5%	8.2%	9.5%	9.0%
% of FP17s Relating to Free Repair or Replacements	77	8,840	0.9%	0.8%	0.7%	0.8%
% of FP17s Relating to Continuations	97	8,840	1.1%	1.2%	1.0%	1.1%
% of Patients satisfied with the dentistry they have received	15	17	88.2%	92.2%	92.1%	91.5%
% of Patients satisfied with the time they had to wait for an appointment	14	17	82.4%	89.0%	88.3%	87.9%

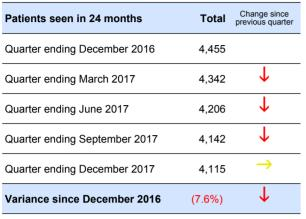


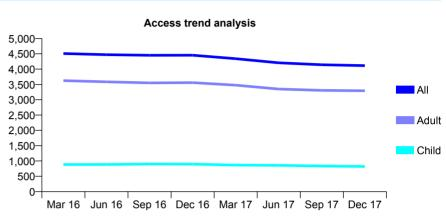
Q65 - Vital Signs At a Glance Contract Report for 186716/0003 - December 2017

Name or company name	Parkfield Dental Surgery Ltd
Contract type name	GDS Contract
Purpose of contract	General
Contract start date	01/03/2010
Contract end date	

17/18 Contracted general activity (UDA)	14,550
Carry forward general activity (UDA)	0
17/18 Contracted orthodontic activity (UOA)	0
Carry forward orthodontic activity (UOA)	0
Baseline contract value	£333,889.02

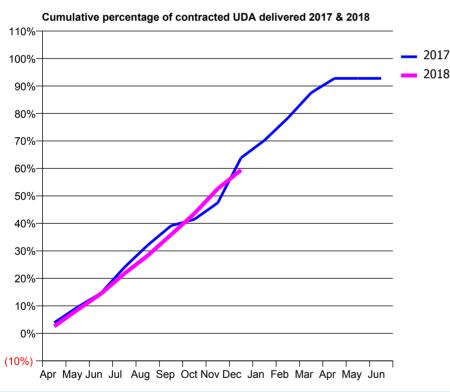
ACCESS*





2017

ACTIVITY



	Adjusted Scheduled Acti	ivity (UDA)
Month	2017	2018
April	566	372
May	1,392	1,251
June	2,131	2,096
July	3,490	3,162
August	4,667	4,116
September	5,698	5,219
October	6,037	6,342
November	6,909	7,652
December	9,290	8,647
January	10,218	
February	11,397	
March	12,734	
April	13,496	
May	13,495	
June	13,495	

Q0/12.1.						
	Quantity	Base Number	Contract	AT	Region	England
% of FP17s for the same patient ID Re-attending within 3 months - Children	105	881	11.9%	9.7%	11.5%	12.0%
% of FP17s for the same patient ID Re-attending within 3 months - Adults	703	3,860	18.2%	14.3%	15.8%	15.9%
% of FP17s for the same patient ID Re-attending between 3 & 9 months - Children	485	881	55.1%	61.5%	60.5%	58.0%
% of FP17s for the same patient ID Re-attending between 3 & 9 months - Adults	2,323	3,860	60.2%	52.2%	51.8%	50.5%
% of FP17s for Band 1 Urgent Courses	379	4,464	8.5%	8.2%	9.5%	9.0%
% of FP17s Relating to Free Repair or Replacements	81	4,464	1.8%	0.8%	0.7%	0.8%
% of FP17s Relating to Continuations	73	4,464	1.6%	1.2%	1.0%	1.1%
% of Patients satisfied with the dentistry they have received	10	15	66.7%	92.2%	92.1%	91.5%
% of Patients satisfied with the time they had to wait for an appointment	13	15	86.7%	89.0%	88.3%	87.9%



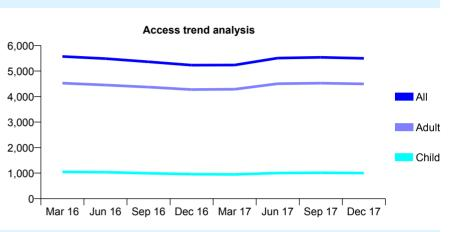
Q65 - Vital Signs At a Glance Contract Report for 186716/0004 - December 2017

Name or company name	Parkfield Dental Surgery Ltd
Contract type name	GDS Contract
Purpose of contract	General
Contract start date	09/05/2011
Contract end date	

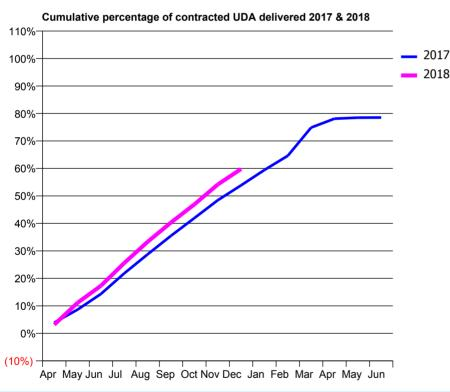
17/18 Contracted general activity (UDA)	18,000
Carry forward general activity (UDA)	0
17/18 Contracted orthodontic activity (UOA)	0
Carry forward orthodontic activity (UOA)	0
Baseline contract value	£483,093.12

ACCESS*





ACTIVITY



	Adjusted Scheduled Act	ivity (UDA)
Month	2017	2018
April	704	569
May	1,555	2,006
June	2,584	3,122
July	3,932	4,612
August	5,177	6,000
September	6,393	7,263
October	7,549	8,445
November	8,715	9,749
December	9,695	10,764
January	10,699	
February	11,629	
March	13,477	
April	14,060	
May	14,125	
June	14,133	

40712111						
	Quantity	Base Number	Contract	AT	Region	England
% of FP17s for the same patient ID Re-attending within 3 months - Children	75	1,315	5.7%	9.7%	11.5%	12.0%
% of FP17s for the same patient ID Re-attending within 3 months - Adults	968	6,167	15.7%	14.3%	15.8%	15.9%
% of FP17s for the same patient ID Re-attending between 3 & 9 months - Children	862	1,315	65.6%	61.5%	60.5%	58.0%
% of FP17s for the same patient ID Re-attending between 3 & 9 months - Adults	3,687	6,167	59.8%	52.2%	51.8%	50.5%
% of FP17s for Band 1 Urgent Courses	496	5,924	8.4%	8.2%	9.5%	9.0%
% of FP17s Relating to Free Repair or Replacements	167	5,924	2.8%	0.8%	0.7%	0.8%
% of FP17s Relating to Continuations	86	5,924	1.5%	1.2%	1.0%	1.1%
% of Patients satisfied with the dentistry they have received	10	13	76.9%	92.2%	92.1%	91.5%
% of Patients satisfied with the time they had to wait for an appointment	10	13	76.9%	89.0%	88.3%	87.9%

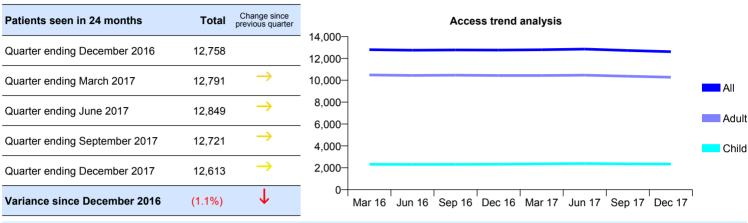


Q65 - Vital Signs At a Glance Contract Report for 187321/0001 - December 2017

Name or company name	Phoenix Dental Ltd.,
Contract type name	GDS Contract
Purpose of contract	General
Contract start date	01/05/2007
Contract end date	

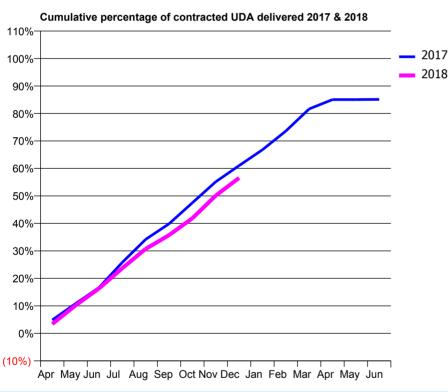
17/18 Contracted general activity (UDA)	39,546
Carry forward general activity (UDA)	0
17/18 Contracted orthodontic activity (UOA)	0
Carry forward orthodontic activity (UOA)	0
Baseline contract value	£847,545.28

ACCESS*



2017

ACTIVITY



	Adjusted Scheduled Ac	tivity (UDA)
Month	2017	2018
April	1,930	1,347
May	4,289	4,032
June	6,591	6,458
July	10,219	9,377
August	13,529	12,157
September	15,766	14,129
October	18,782	16,558
November	21,810	19,818
December	24,131	22,362
January	26,414	
February	29,098	
March	32,287	
April	33,629	
May	33,631	
June	33,664	

40712111						
	Quantity	Base Number	Contract	AT	Region	England
% of FP17s for the same patient ID Re-attending within 3 months - Children	126	2,301	5.5%	9.7%	11.5%	12.0%
% of FP17s for the same patient ID Re-attending within 3 months - Adults	1,051	10,103	10.4%	14.3%	15.8%	15.9%
% of FP17s for the same patient ID Re-attending between 3 & 9 months - Children	1,290	2,301	56.1%	61.5%	60.5%	58.0%
% of FP17s for the same patient ID Re-attending between 3 & 9 months - Adults	5,149	10,103	51.0%	52.2%	51.8%	50.5%
% of FP17s for Band 1 Urgent Courses	612	11,753	5.2%	8.2%	9.5%	9.0%
% of FP17s Relating to Free Repair or Replacements	85	11,753	0.7%	0.8%	0.7%	0.8%
% of FP17s Relating to Continuations	193	11,753	1.6%	1.2%	1.0%	1.1%
% of Patients satisfied with the dentistry they have received	16	18	88.9%	92.2%	92.1%	91.5%
% of Patients satisfied with the time they had to wait for an appointment	14	18	77.8%	89.0%	88.3%	87.9%

^{*} This is based on patients treated on this contract for their most recent course of treatment.
Figures in italics indicate the base number of FP17s or Patient Questionnaire responses are less than 100. N/A is shown where the base number of responses is less than 10 during the period. % is calculated as Quantity/Base number*100

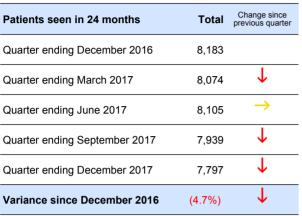


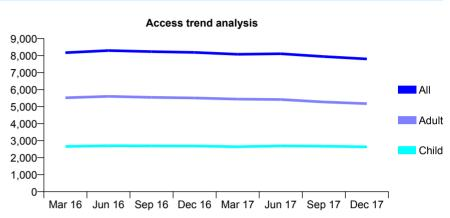
Q65 - Vital Signs At a Glance Contract Report for 187321/0002 - December 2017

Name or company name	Phoenix Dental Ltd.,
Contract type name	GDS Contract
Purpose of contract	General
Contract start date	01/04/2009
Contract end date	

17/18 Contracted general activity (UDA)	20,500
Carry forward general activity (UDA)	0
17/18 Contracted orthodontic activity (UOA)	0
Carry forward orthodontic activity (UOA)	0
Baseline contract value	£484,160.09

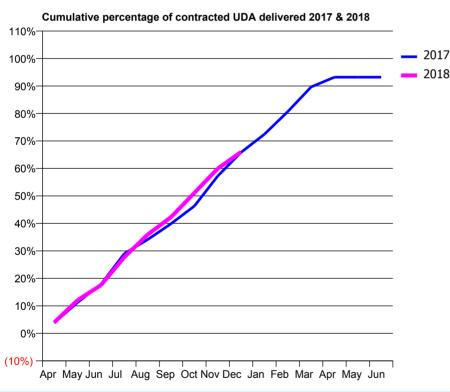
ACCESS*





2017

ACTIVITY



	Adjusted Scheduled Ac	tivity (UDA)
Month	2017	2018
April	784	821
May	2,309	2,480
June	3,663	3,596
July	5,947	5,686
August	6,997	7,369
September	8,177	8,668
October	9,492	10,475
November	11,732	12,292
December	13,497	13,527
January	14,851	
February	16,536	_
March	18,379	
April	19,105	
May	19,106	
June	19,106	-

40 7 (201)						
	Quantity	Base Number	Contract	AT	Region	England
% of FP17s for the same patient ID Re-attending within 3 months - Children	164	2,889	5.7%	9.7%	11.5%	12.0%
% of FP17s for the same patient ID Re-attending within 3 months - Adults	577	4,825	12.0%	14.3%	15.8%	15.9%
% of FP17s for the same patient ID Re-attending between 3 & 9 months - Children	1,838	2,889	63.6%	61.5%	60.5%	58.0%
% of FP17s for the same patient ID Re-attending between 3 & 9 months - Adults	2,523	4,825	52.3%	52.2%	51.8%	50.5%
% of FP17s for Band 1 Urgent Courses	388	7,337	5.3%	8.2%	9.5%	9.0%
% of FP17s Relating to Free Repair or Replacements	62	7,337	0.8%	0.8%	0.7%	0.8%
% of FP17s Relating to Continuations	148	7,337	2.0%	1.2%	1.0%	1.1%
% of Patients satisfied with the dentistry they have received	13	16	81.3%	92.2%	92.1%	91.5%
% of Patients satisfied with the time they had to wait for an appointment	13	16	81.3%	89.0%	88.3%	87.9%

^{*} This is based on patients treated on this contract for their most recent course of treatment.

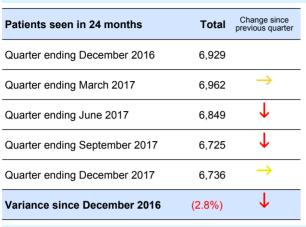


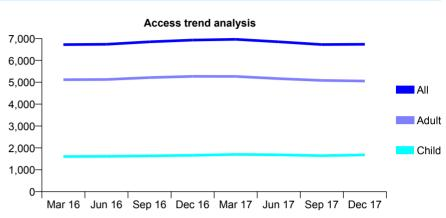
Q65 - Vital Signs At a Glance Contract Report for 187321/0003 - December 2017

Name or company name	Phoenix Dental Ltd.,
Contract type name	GDS Contract
Purpose of contract	General
Contract start date	25/10/2010
Contract end date	

17/18 Contracted general activity (UDA)	20,700
Carry forward general activity (UDA)	0
17/18 Contracted orthodontic activity (UOA)	0
Carry forward orthodontic activity (UOA)	0
Baseline contract value	£542,358.39

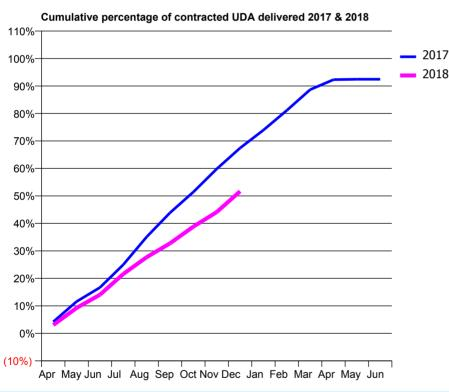
ACCESS*





2017

ACTIVITY



Adjusted Scheduled Activity (UDA)		
Month	2017	2018
April	801	629
May	2,201	1,916
June	3,169	2,912
July	4,753	4,475
August	6,668	5,738
September	8,339	6,778
October	9,773	8,039
November	11,367	9,135
December	12,812	10,695
January	14,050	
February	15,412	
March	16,846	
April	17,537	
May	17,565	
June	17,567	

Q0/12/1						
	Quantity	Base Number	Contract	AT	Region	England
% of FP17s for the same patient ID Re-attending within 3 months - Children	56	1,582	3.5%	9.7%	11.5%	12.0%
% of FP17s for the same patient ID Re-attending within 3 months - Adults	238	3,982	6.0%	14.3%	15.8%	15.9%
% of FP17s for the same patient ID Re-attending between 3 & 9 months - Children	961	1,582	60.7%	61.5%	60.5%	58.0%
% of FP17s for the same patient ID Re-attending between 3 & 9 months - Adults	1,693	3,982	42.5%	52.2%	51.8%	50.5%
% of FP17s for Band 1 Urgent Courses	201	5,272	3.8%	8.2%	9.5%	9.0%
% of FP17s Relating to Free Repair or Replacements	23	5,272	0.4%	0.8%	0.7%	0.8%
% of FP17s Relating to Continuations	33	5,272	0.6%	1.2%	1.0%	1.1%
% of Patients satisfied with the dentistry they have received	7	7	N/A	92.2%	92.1%	91.5%
% of Patients satisfied with the time they had to wait for an appointment	5	7	N/A	89.0%	88.3%	87.9%

^{*} This is based on patients treated on this contract for their most recent course of treatment.
Figures in italics indicate the base number of FP17s or Patient Questionnaire responses are less than 100. N/A is shown where the base number of responses is less than 10 during the period. % is calculated as Quantity/Base number*100



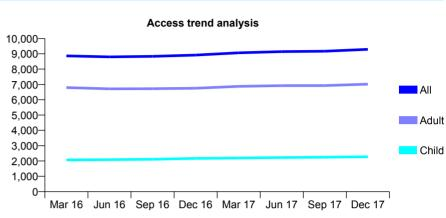
Q65 - Vital Signs At a Glance Contract Report for 190195/0007 - December 2017

Name or company name	Xeon Smiles UK Ltd
Contract type name	GDS Contract
Purpose of contract	General
Contract start date	01/11/2010
Contract end date	_

17/18 Contracted general activity (UDA)	34,772
Carry forward general activity (UDA)	-102
17/18 Contracted orthodontic activity (UOA)	0
Carry forward orthodontic activity (UOA)	0
Baseline contract value	£879,903.22

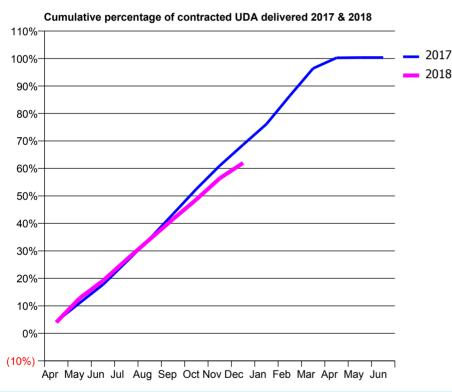
ACCESS*





2017

ACTIVITY



	Adjusted Scheduled Ad	ctivity (UDA)
Month	2017	2018
April	1,364	1,386
May	3,513	4,445
June	5,629	6,666
July	8,262	9,312
August	10,926	11,883
September	13,795	14,454
October	16,686	16,942
November	19,382	19,618
December	21,798	21,555
January	24,194	
February	27,458	_
March	30,628	
April	31,845	
May	31,874	
June	31,874	-

Q0/12/11						
	Quantity	Base Number	Contract	AT	Region	England
% of FP17s for the same patient ID Re-attending within 3 months - Children	170	2,069	8.2%	9.7%	11.5%	12.0%
% of FP17s for the same patient ID Re-attending within 3 months - Adults	973	5,977	16.3%	14.3%	15.8%	15.9%
% of FP17s for the same patient ID Re-attending between 3 & 9 months - Children	1,019	2,069	49.3%	61.5%	60.5%	58.0%
% of FP17s for the same patient ID Re-attending between 3 & 9 months - Adults	2,494	5,977	41.7%	52.2%	51.8%	50.5%
% of FP17s for Band 1 Urgent Courses	1,133	7,657	14.8%	8.2%	9.5%	9.0%
% of FP17s Relating to Free Repair or Replacements	103	7,657	1.3%	0.8%	0.7%	0.8%
% of FP17s Relating to Continuations	49	7,657	0.6%	1.2%	1.0%	1.1%
% of Patients satisfied with the dentistry they have received	9	12	75.0%	92.2%	92.1%	91.5%
% of Patients satisfied with the time they had to wait for an appointment	10	12	83.3%	89.0%	88.3%	87.9%



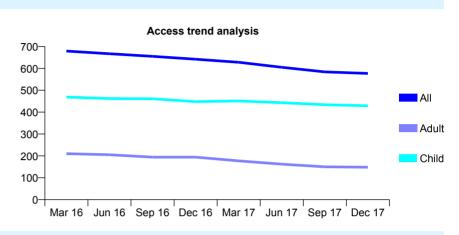
Q65 - Vital Signs At a Glance Contract Report for 190365/0001 - December 2017

Name or company name	Main Dental Partners
Contract type name	GDS Contract
Purpose of contract	General
Contract start date	01/03/2013
Contract end date	_

17/18 Contracted general activity (UDA)	1,600
Carry forward general activity (UDA)	0
17/18 Contracted orthodontic activity (UOA)	0
Carry forward orthodontic activity (UOA)	0
Baseline contract value	£36,105.37

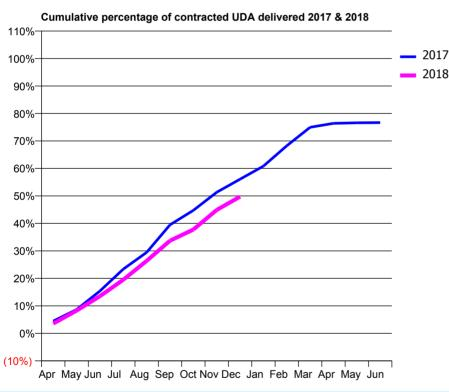
ACCESS*

Patients seen in 24 months	Total	Change since previous quarter
Quarter ending December 2016	642	
Quarter ending March 2017	628	1
Quarter ending June 2017	605	→
Quarter ending September 2017	584	→
Quarter ending December 2017	577	→
Variance since December 2016	(10.1%)	\



2017

ACTIVITY



Adjusted Scheduled Activity (UDA)			
Month	2017	2018	
April	72	57	
May	139	133	
June	247	216	
July	374	312	
August	471	422	
September	632	539	
October	716	604	
November	821	719	
December	897	796	
January	974		
February	1,092	_	
March	1,200		
April	1,223		
May	1,226		
June	1,227		

	Quantity	Base Number	Contract	AT	Region	England
% of FP17s for the same patient ID Re-attending within 3 months - Children	38	491	7.7%	9.7%	11.5%	12.0%
% of FP17s for the same patient ID Re-attending within 3 months - Adults	14	93	15.1%	14.3%	15.8%	15.9%
% of FP17s for the same patient ID Re-attending between 3 & 9 months - Children	313	491	63.7%	61.5%	60.5%	58.0%
% of FP17s for the same patient ID Re-attending between 3 & 9 months - Adults	45	93	48.4%	52.2%	51.8%	50.5%
% of FP17s for Band 1 Urgent Courses	13	558	2.3%	8.2%	9.5%	9.0%
% of FP17s Relating to Free Repair or Replacements	0	558	0.0%	0.8%	0.7%	0.8%
% of FP17s Relating to Continuations	7	558	1.3%	1.2%	1.0%	1.1%
% of Patients satisfied with the dentistry they have received	1	1	N/A	92.2%	92.1%	91.5%
% of Patients satisfied with the time they had to wait for an appointment	1	1	N/A	89.0%	88.3%	87.9%



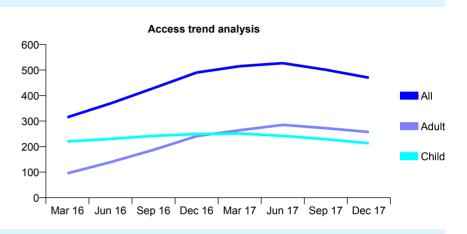
Q65 - Vital Signs At a Glance Contract Report for 192392/0001 - December 2017

Name or company name	Miss AJ Gorman
Contract type name	GDS Contract
Purpose of contract	General
Contract start date	15/05/2015
Contract end date	

17/18 Contracted general activity (UDA)	1,255
Carry forward general activity (UDA)	0
17/18 Contracted orthodontic activity (UOA)	0
Carry forward orthodontic activity (UOA)	0
Baseline contract value	£30,282.12

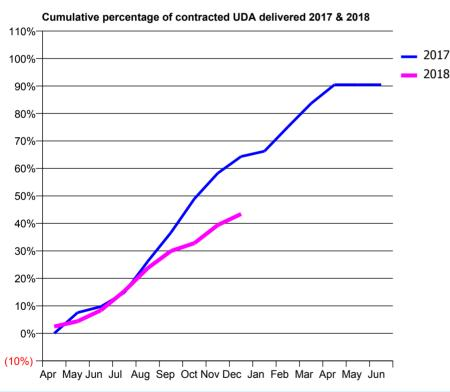
ACCESS*

Patients seen in 24 months	Total	Change since previous quarter
Quarter ending December 2016	490	
Quarter ending March 2017	515	1
Quarter ending June 2017	527	1
Quarter ending September 2017	501	1
Quarter ending December 2017	470	1
Variance since December 2016	(4.1%)	1



2017

ACTIVITY



Adjusted Scheduled Activity (UDA)			
Month	2017	2018	
April	0	31	
May	95	55	
June	122	105	
July	186	193	
August	328	298	
September	461	376	
October	614	412	
November	731	494	
December	808	545	
January	832		
February	942	_	
March	1,050		
April	1,135		
May	1,135		
June	1,135		

40712111						
	Quantity	Base Number	Contract	AT	Region	England
% of FP17s for the same patient ID Re-attending within 3 months - Children	22	204	10.8%	9.7%	11.5%	12.0%
% of FP17s for the same patient ID Re-attending within 3 months - Adults	10	141	7.1%	14.3%	15.8%	15.9%
% of FP17s for the same patient ID Re-attending between 3 & 9 months - Children	98	204	48.0%	61.5%	60.5%	58.0%
% of FP17s for the same patient ID Re-attending between 3 & 9 months - Adults	33	141	23.4%	52.2%	51.8%	50.5%
% of FP17s for Band 1 Urgent Courses	45	298	15.1%	8.2%	9.5%	9.0%
% of FP17s Relating to Free Repair or Replacements	0	298	0.0%	0.8%	0.7%	0.8%
% of FP17s Relating to Continuations	0	298	0.0%	1.2%	1.0%	1.1%
% of Patients satisfied with the dentistry they have received	1	1	N/A	92.2%	92.1%	91.5%
% of Patients satisfied with the time they had to wait for an appointment	1	1	N/A	89.0%	88.3%	87.9%

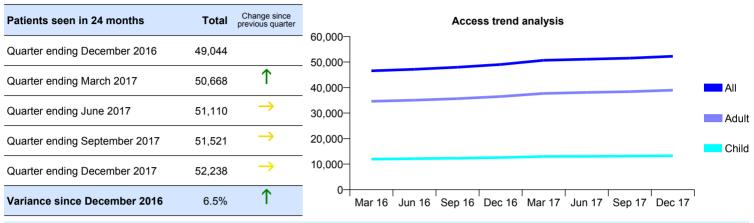


Q65 - Vital Signs At a Glance Contract Report for 196703/0001 - December 2017

Name or company name	D A & C Houston & Associates
Contract type name	GDS Contract
Purpose of contract	General
Contract start date	01/10/2013
Contract end date	

17/18 Contracted general activity (UDA)	180,033
Carry forward general activity (UDA)	4,446
17/18 Contracted orthodontic activity (UOA)	0
Carry forward orthodontic activity (UOA)	0
Baseline contract value	£4,546,578.85

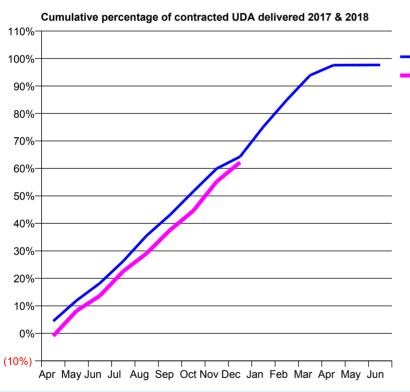
ACCESS*



2017

2018

ACTIVITY



	Adjusted Scheduled A	ctivity (UDA)
Month	2017	2018
April	7,494	-1,725
May	20,178	14,783
June	30,804	24,676
July	44,319	40,736
August	59,937	52,388
September	72,593	67,653
October	86,983	80,337
November	100,975	99,458
December	108,315	111,991
January	126,665	
February	143,054	
March	158,167	
April	164,350	
May	164,417	
June	164,444	

Q0/12/1						
	Quantity	Base Number	Contract	AT	Region	England
% of FP17s for the same patient ID Re-attending within 3 months - Children	1,140	16,337	7.0%	9.7%	11.5%	12.0%
% of FP17s for the same patient ID Re-attending within 3 months - Adults	6,675	45,432	14.7%	14.3%	15.8%	15.9%
% of FP17s for the same patient ID Re-attending between 3 & 9 months - Children	10,995	16,337	67.3%	61.5%	60.5%	58.0%
% of FP17s for the same patient ID Re-attending between 3 & 9 months - Adults	28,658	45,432	63.1%	52.2%	51.8%	50.5%
% of FP17s for Band 1 Urgent Courses	4,607	55,244	8.3%	8.2%	9.5%	9.0%
% of FP17s Relating to Free Repair or Replacements	670	55,244	1.2%	0.8%	0.7%	0.8%
% of FP17s Relating to Continuations	953	55,244	1.7%	1.2%	1.0%	1.1%
% of Patients satisfied with the dentistry they have received	83	87	95.4%	92.2%	92.1%	91.5%
% of Patients satisfied with the time they had to wait for an appointment	81	87	93.1%	89.0%	88.3%	87.9%



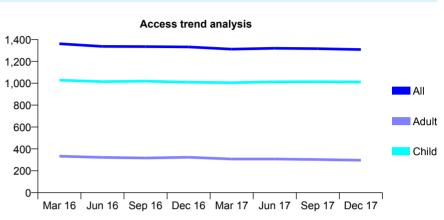
Q65 - Vital Signs At a Glance Contract Report for 197963/0001 - December 2017

Name or company name	Linden House Dental Practice
Contract type name	GDS Contract
Purpose of contract	General and Orthodontic
Contract start date	01/02/2011
Contract end date	

17/18 Contracted general activity (UDA)	3,702
Carry forward general activity (UDA)	0
17/18 Contracted orthodontic activity (UOA)	472
Carry forward orthodontic activity (UOA)	0
Baseline contract value	£119,698.50

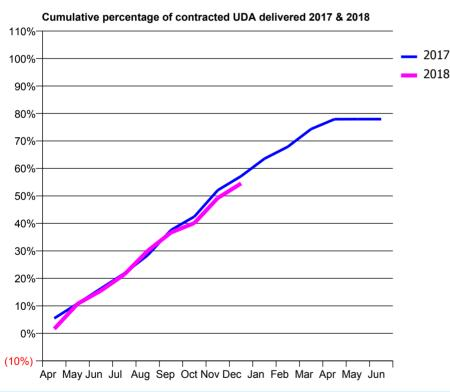
ACCESS*





2017

ACTIVITY



	Adjusted Scheduled Act	ivity (UDA)
Month	2017	2018
April	203	61
May	401	399
June	605	576
July	807	793
August	1,053	1,111
September	1,392	1,359
October	1,573	1,486
November	1,928	1,822
December	2,117	2,019
January	2,352	
February	2,514	_
March	2,752	
April	2,884	
May	2,885	
June	2,885	

40712111						
	Quantity	Base Number	Contract	AT	Region	England
% of FP17s for the same patient ID Re-attending within 3 months - Children	114	1,279	8.9%	9.7%	11.5%	12.0%
% of FP17s for the same patient ID Re-attending within 3 months - Adults	25	195	12.8%	14.3%	15.8%	15.9%
% of FP17s for the same patient ID Re-attending between 3 & 9 months - Children	848	1,279	66.3%	61.5%	60.5%	58.0%
% of FP17s for the same patient ID Re-attending between 3 & 9 months - Adults	118	195	60.5%	52.2%	51.8%	50.5%
% of FP17s for Band 1 Urgent Courses	34	1,348	2.5%	8.2%	9.5%	9.0%
% of FP17s Relating to Free Repair or Replacements	0	1,348	0.0%	0.8%	0.7%	0.8%
% of FP17s Relating to Continuations	0	1,348	0.0%	1.2%	1.0%	1.1%
% of Patients satisfied with the dentistry they have received	4	4	N/A	92.2%	92.1%	91.5%
% of Patients satisfied with the time they had to wait for an appointment	4	4	N/A	89.0%	88.3%	87.9%

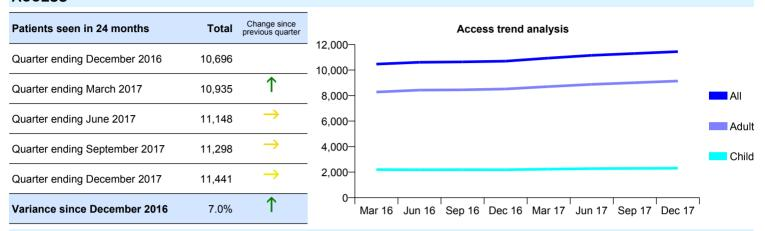


Q65 - Vital Signs At a Glance Contract Report for 198587/0001 - December 2017

Name or company name	Cheddar Dental Practice
Contract type name	GDS Contract
Purpose of contract	General
Contract start date	01/08/2014
Contract end date	

17/18 Contracted general activity (UDA)	31,258
Carry forward general activity (UDA)	1,135
17/18 Contracted orthodontic activity (UOA)	0
Carry forward orthodontic activity (UOA)	0
Baseline contract value	£696,815.82

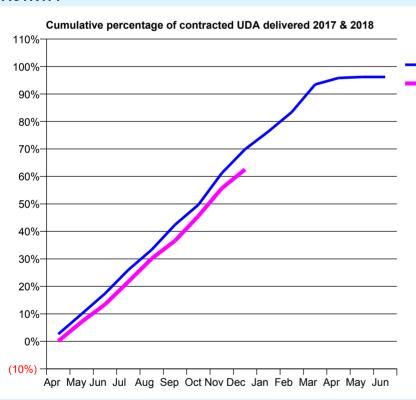
ACCESS*



2017

2018

ACTIVITY



	Adjusted Scheduled A	ctivity (UDA)
Month	2017	2018
April	783	25
May	2,961	2,216
June	5,171	4,196
July	7,739	6,783
August	9,917	9,410
September	12,625	11,443
October	14,787	14,252
November	18,201	17,397
December	20,803	19,560
January	22,719	
February	24,825	
March	27,816	
April	28,515	
May	28,623	
June	28,623	

QUALITY

COALITI						
	Quantity	Base Number	Contract	AT	Region	England
% of FP17s for the same patient ID Re-attending within 3 months - Children	236	3,152	7.5%	9.7%	11.5%	12.0%
% of FP17s for the same patient ID Re-attending within 3 months - Adults	1,542	10,361	14.9%	14.3%	15.8%	15.9%
% of FP17s for the same patient ID Re-attending between 3 & 9 months - Children	2,176	3,152	69.0%	61.5%	60.5%	58.0%
% of FP17s for the same patient ID Re-attending between 3 & 9 months - Adults	4,399	10,361	42.5%	52.2%	51.8%	50.5%
% of FP17s for Band 1 Urgent Courses	889	11,082	8.0%	8.2%	9.5%	9.0%
% of FP17s Relating to Free Repair or Replacements	140	11,082	1.3%	0.8%	0.7%	0.8%
% of FP17s Relating to Continuations	116	11,082	1.0%	1.2%	1.0%	1.1%
% of Patients satisfied with the dentistry they have received	25	26	96.2%	92.2%	92.1%	91.5%
% of Patients satisfied with the time they had to wait for an appointment	24	26	92.3%	89.0%	88.3%	87.9%

* This is based on patients treated on this contract for their most recent course of treatment.
Figures in italics indicate the base number of FP17s or Patient Questionnaire responses are less than 100. N/A is shown where the base number of responses is less than 10 during the period. % is calculated as Quantity/Base number*100



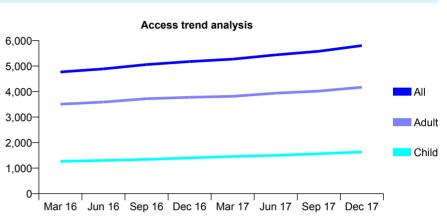
Q65 - Vital Signs At a Glance Contract Report for 199311/0001 - December 2017

Name or company name	Watersedge Blue Ltd
Contract type name	GDS Contract
Purpose of contract	General
Contract start date	01/09/2010
Contract end date	

17/18 Contracted general activity (UDA)	14,000
Carry forward general activity (UDA)	-274
17/18 Contracted orthodontic activity (UOA)	0
Carry forward orthodontic activity (UOA)	0
Baseline contract value	£368,739.21

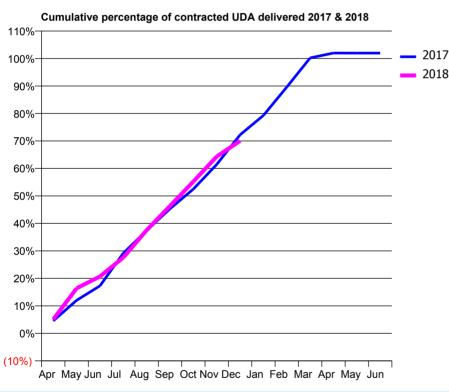
ACCESS*





2017

ACTIVITY



	Adjusted Scheduled Acti	vity (UDA)
Month	2017	2018
April	638	716
May	1,684	2,294
June	2,422	2,901
July	4,085	3,866
August	5,237	5,257
September	6,348	6,491
October	7,352	7,735
November	8,604	9,009
December	10,113	9,802
January	11,099	
February	12,544	_
March	14,028	
April	14,278	
May	14,275	
June	14,274	

4071211						
	Quantity	Base Number	Contract	AT	Region	England
% of FP17s for the same patient ID Re-attending within 3 months - Children	128	1,512	8.5%	9.7%	11.5%	12.0%
% of FP17s for the same patient ID Re-attending within 3 months - Adults	489	3,457	14.1%	14.3%	15.8%	15.9%
% of FP17s for the same patient ID Re-attending between 3 & 9 months - Children	681	1,512	45.0%	61.5%	60.5%	58.0%
% of FP17s for the same patient ID Re-attending between 3 & 9 months - Adults	1,422	3,457	41.1%	52.2%	51.8%	50.5%
% of FP17s for Band 1 Urgent Courses	273	4,182	6.5%	8.2%	9.5%	9.0%
% of FP17s Relating to Free Repair or Replacements	57	4,182	1.4%	0.8%	0.7%	0.8%
% of FP17s Relating to Continuations	64	4,182	1.5%	1.2%	1.0%	1.1%
% of Patients satisfied with the dentistry they have received	5	5	N/A	92.2%	92.1%	91.5%
% of Patients satisfied with the time they had to wait for an appointment	5	5	N/A	89.0%	88.3%	87.9%

^{*} This is based on patients treated on this contract for their most recent course of treatment.
Figures in italics indicate the base number of FP17s or Patient Questionnaire responses are less than 100. N/A is shown where the base number of responses is less than 10 during the period. % is calculated as Quantity/Base number*100



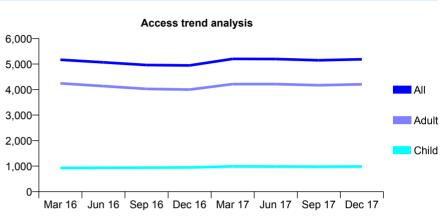
Q65 - Vital Signs At a Glance Contract Report for 199311/0002 - December 2017

Name or company name	Watersedge Blue Ltd
Contract type name	GDS Contract
Purpose of contract	General
Contract start date	01/04/2013
Contract end date	

17/18 Contracted general activity (UDA)	18,000
Carry forward general activity (UDA)	-278
17/18 Contracted orthodontic activity (UOA)	0
Carry forward orthodontic activity (UOA)	0
Baseline contract value	£539,472.80

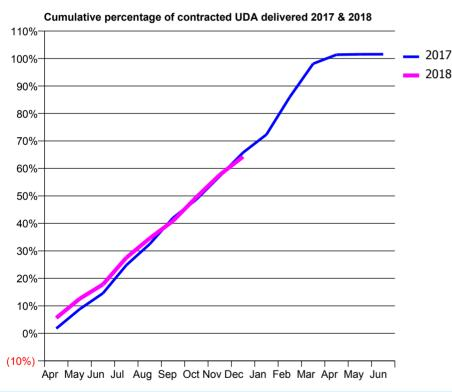
ACCESS*





2017

ACTIVITY



	Adjusted Scheduled Acti	ivity (UDA)
Month	2017	2018
April	315	1,012
May	1,583	2,263
June	2,629	3,207
July	4,468	4,955
August	5,849	6,227
September	7,565	7,363
October	8,767	8,919
November	10,288	10,379
December	11,838	11,569
January	13,018	
February	15,479	
March	17,657	
April	18,247	
May	18,275	
June	18,278	

40.1=11.						
	Quantity	Base Number	Contract	AT	Region	England
% of FP17s for the same patient ID Re-attending within 3 months - Children	57	788	7.2%	9.7%	11.5%	12.0%
% of FP17s for the same patient ID Re-attending within 3 months - Adults	765	4,333	17.7%	14.3%	15.8%	15.9%
% of FP17s for the same patient ID Re-attending between 3 & 9 months - Children	331	788	42.0%	61.5%	60.5%	58.0%
% of FP17s for the same patient ID Re-attending between 3 & 9 months - Adults	2,243	4,333	51.8%	52.2%	51.8%	50.5%
% of FP17s for Band 1 Urgent Courses	406	4,886	8.3%	8.2%	9.5%	9.0%
% of FP17s Relating to Free Repair or Replacements	85	4,886	1.7%	0.8%	0.7%	0.8%
% of FP17s Relating to Continuations	87	4,886	1.8%	1.2%	1.0%	1.1%
% of Patients satisfied with the dentistry they have received	12	12	100.0%	92.2%	92.1%	91.5%
% of Patients satisfied with the time they had to wait for an appointment	11	12	91.7%	89.0%	88.3%	87.9%

^{*} This is based on patients treated on this contract for their most recent course of treatment.



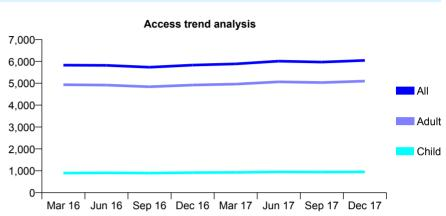
Q65 - Vital Signs At a Glance Contract Report for 199311/0003 - December 2017

Name or company name	Watersedge Blue Ltd
Contract type name	GDS Contract
Purpose of contract	General
Contract start date	01/04/2013
Contract end date	_

17/18 Contracted general activity (UDA)	19,322
Carry forward general activity (UDA)	-387
17/18 Contracted orthodontic activity (UOA)	0
Carry forward orthodontic activity (UOA)	0
Baseline contract value	£579,094.07

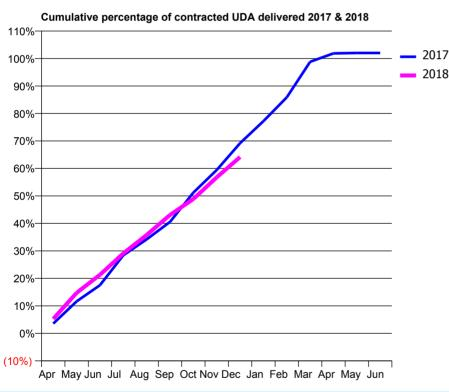
ACCESS*





2017

ACTIVITY



	Adjusted Scheduled Act	ivity (UDA)
Month	2017	2018
April	685	1,020
May	2,250	2,847
June	3,389	4,118
July	5,491	5,622
August	6,611	6,920
September	7,838	8,324
October	9,896	9,446
November	11,484	10,971
December	13,368	12,394
January	14,917	
February	16,590	_
March	19,090	
April	19,683	
May	19,712	
June	19,709	

Q0/12.1.						
	Quantity	Base Number	Contract	AT	Region	England
% of FP17s for the same patient ID Re-attending within 3 months - Children	52	776	6.7%	9.7%	11.5%	12.0%
% of FP17s for the same patient ID Re-attending within 3 months - Adults	864	4,748	18.2%	14.3%	15.8%	15.9%
% of FP17s for the same patient ID Re-attending between 3 & 9 months - Children	288	776	37.1%	61.5%	60.5%	58.0%
% of FP17s for the same patient ID Re-attending between 3 & 9 months - Adults	2,106	4,748	44.4%	52.2%	51.8%	50.5%
% of FP17s for Band 1 Urgent Courses	628	4,710	13.3%	8.2%	9.5%	9.0%
% of FP17s Relating to Free Repair or Replacements	86	4,710	1.8%	0.8%	0.7%	0.8%
% of FP17s Relating to Continuations	109	4,710	2.3%	1.2%	1.0%	1.1%
% of Patients satisfied with the dentistry they have received	13	15	86.7%	92.2%	92.1%	91.5%
% of Patients satisfied with the time they had to wait for an appointment	15	15	100.0%	89.0%	88.3%	87.9%



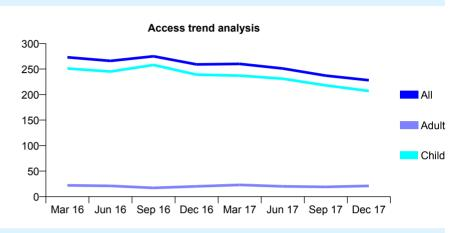
Q65 - Vital Signs At a Glance Contract Report for 199397/0001 - December 2017

Name or company name	Stoke Bishop Dental Centre
Contract type name	GDS Contract
Purpose of contract	General
Contract start date	01/04/2012
Contract end date	

17/18 Contracted general activity (UDA)	378
Carry forward general activity (UDA)	-8
17/18 Contracted orthodontic activity (UOA)	0
Carry forward orthodontic activity (UOA)	0
Baseline contract value	£8,542.39

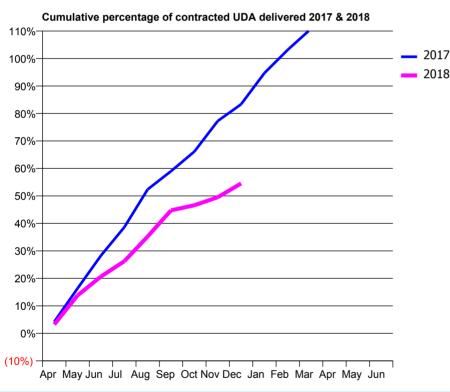
ACCESS*

Patients seen in 24 months	Total	Change since previous quarter
Quarter ending December 2016	259	
Quarter ending March 2017	260	\rightarrow
Quarter ending June 2017	251	1
Quarter ending September 2017	237	1
Quarter ending December 2017	228	1
Variance since December 2016	(12.0%)	1



2017

ACTIVITY



Adjusted Scheduled Activity (UDA			
Month	2017	2018	
April	16	12	
May	62	52	
June	107	78	
July	146	99	
August	198	133	
September	223	169	
October	250	176	
November	292	187	
December	315	206	
January	358		
February	390		
March	419		
April	426		
May	427		
June	427		
	·		

40712111						
	Quantity	Base Number	Contract	AT	Region	England
% of FP17s for the same patient ID Re-attending within 3 months - Children		185	2.2%	9.7%	11.5%	12.0%
% of FP17s for the same patient ID Re-attending within 3 months - Adults	0	0	N/A	14.3%	15.8%	15.9%
% of FP17s for the same patient ID Re-attending between 3 & 9 months - Children	126	185	68.1%	61.5%	60.5%	58.0%
% of FP17s for the same patient ID Re-attending between 3 & 9 months - Adults	0	0	N/A	52.2%	51.8%	50.5%
% of FP17s for Band 1 Urgent Courses	1	178	0.6%	8.2%	9.5%	9.0%
% of FP17s Relating to Free Repair or Replacements	0	178	0.0%	0.8%	0.7%	0.8%
% of FP17s Relating to Continuations	0	178	0.0%	1.2%	1.0%	1.1%
% of Patients satisfied with the dentistry they have received	0	0	N/A	92.2%	92.1%	91.5%
% of Patients satisfied with the time they had to wait for an appointment	0	0	N/A	89.0%	88.3%	87.9%



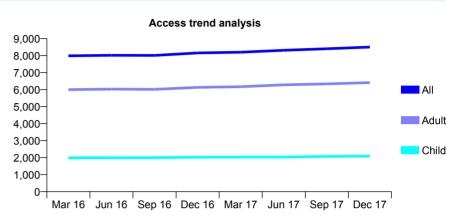
Q65 - Vital Signs At a Glance Contract Report for 199419/0001 - December 2017

Name or company name	Apple Practice Limited
Contract type name	GDS Contract
Purpose of contract	General
Contract start date	01/04/2011
Contract end date	

17/18 Contracted general activity (UDA)	21,776
Carry forward general activity (UDA)	0
17/18 Contracted orthodontic activity (UOA)	0
Carry forward orthodontic activity (UOA)	0
Baseline contract value	£575,901.52

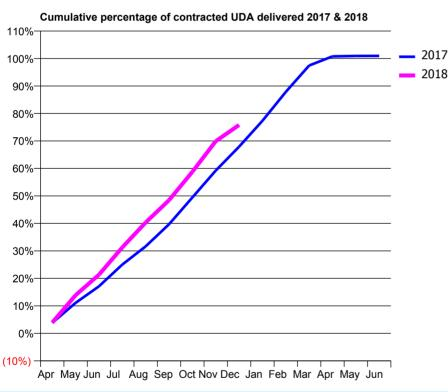
ACCESS*





2017

ACTIVITY



	Adjusted Scheduled Ac	tivity (UDA)
Month	2017	2018
April	831	858
May	2,415	3,025
June	3,728	4,647
July	5,450	6,815
August	6,892	8,783
September	8,640	10,549
October	10,765	12,800
November	12,898	15,221
December	14,787	16,512
January	16,841	
February	19,127	_
March	21,220	
April	21,944	
May	21,976	
June	21,978	

Q0/12/1						
	Quantity	Base Number	Contract	AT	Region	England
% of FP17s for the same patient ID Re-attending within 3 months - Children	189	2,311	8.2%	9.7%	11.5%	12.0%
% of FP17s for the same patient ID Re-attending within 3 months - Adults	949	6,667	14.2%	14.3%	15.8%	15.9%
% of FP17s for the same patient ID Re-attending between 3 & 9 months - Children	1,378	2,311	59.6%	61.5%	60.5%	58.0%
% of FP17s for the same patient ID Re-attending between 3 & 9 months - Adults	3,441	6,667	51.6%	52.2%	51.8%	50.5%
% of FP17s for Band 1 Urgent Courses	562	8,465	6.6%	8.2%	9.5%	9.0%
% of FP17s Relating to Free Repair or Replacements	175	8,465	2.1%	0.8%	0.7%	0.8%
% of FP17s Relating to Continuations	82	8,465	1.0%	1.2%	1.0%	1.1%
% of Patients satisfied with the dentistry they have received	9	10	90.0%	92.2%	92.1%	91.5%
% of Patients satisfied with the time they had to wait for an appointment	10	10	100.0%	89.0%	88.3%	87.9%

^{*} This is based on patients treated on this contract for their most recent course of treatment.
Figures in italics indicate the base number of FP17s or Patient Questionnaire responses are less than 100. N/A is shown where the base number of responses is less than 10 during the period. % is calculated as Quantity/Base number*100



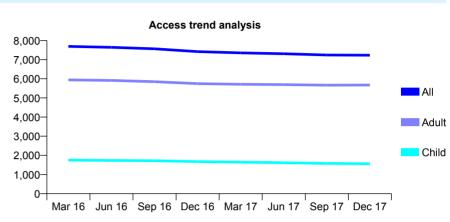
Q65 - Vital Signs At a Glance Contract Report for 199419/0002 - December 2017

Name or company name	Apple Practice Limited
Contract type name	GDS Contract
Purpose of contract	General
Contract start date	01/04/2011
Contract end date	

17/18 Contracted general activity (UDA)	20,410
Carry forward general activity (UDA)	0
17/18 Contracted orthodontic activity (UOA)	0
Carry forward orthodontic activity (UOA)	0
Baseline contract value	£572,065.11

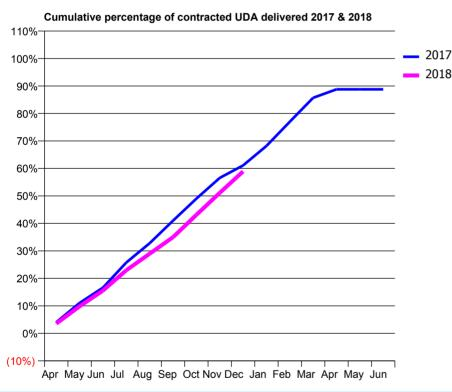
ACCESS*





2017

ACTIVITY



	Adjusted Scheduled Ad	tivity (UDA)
Month	2017	2018
April	827	725
May	2,261	2,009
June	3,397	3,175
July	5,264	4,687
August	6,692	5,915
September	8,370	7,141
October	10,002	8,797
November	11,543	10,435
December	12,469	12,023
January	13,913	
February	15,714	_
March	17,493	
April	18,118	
May	18,122	
June	18,122	

Q0/12.1.						
	Quantity	Base Number	Contract	AT	Region	England
% of FP17s for the same patient ID Re-attending within 3 months - Children	102	1,791	5.7%	9.7%	11.5%	12.0%
% of FP17s for the same patient ID Re-attending within 3 months - Adults	888	5,995	14.8%	14.3%	15.8%	15.9%
% of FP17s for the same patient ID Re-attending between 3 & 9 months - Children	1,135	1,791	63.4%	61.5%	60.5%	58.0%
% of FP17s for the same patient ID Re-attending between 3 & 9 months - Adults	3,121	5,995	52.1%	52.2%	51.8%	50.5%
% of FP17s for Band 1 Urgent Courses	691	7,108	9.7%	8.2%	9.5%	9.0%
% of FP17s Relating to Free Repair or Replacements	93	7,108	1.3%	0.8%	0.7%	0.8%
% of FP17s Relating to Continuations	37	7,108	0.5%	1.2%	1.0%	1.1%
% of Patients satisfied with the dentistry they have received	10	11	90.9%	92.2%	92.1%	91.5%
% of Patients satisfied with the time they had to wait for an appointment	9	11	81.8%	89.0%	88.3%	87.9%

^{*} This is based on patients treated on this contract for their most recent course of treatment.
Figures in italics indicate the base number of FP17s or Patient Questionnaire responses are less than 100. N/A is shown where the base number of responses is less than 10 during the period. % is calculated as Quantity/Base number*100



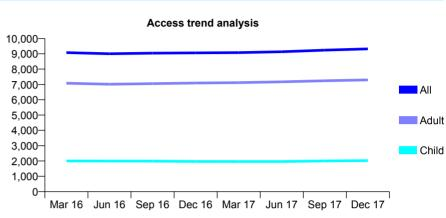
Q65 - Vital Signs At a Glance Contract Report for 199419/0003 - December 2017

Name or company name	Apple Practice Limited
Contract type name	GDS Contract
Purpose of contract	General
Contract start date	01/04/2011
Contract end date	

17/18 Contracted general activity (UDA)	20,814
Carry forward general activity (UDA)	-134
17/18 Contracted orthodontic activity (UOA)	0
Carry forward orthodontic activity (UOA)	0
Baseline contract value	£606,052.75

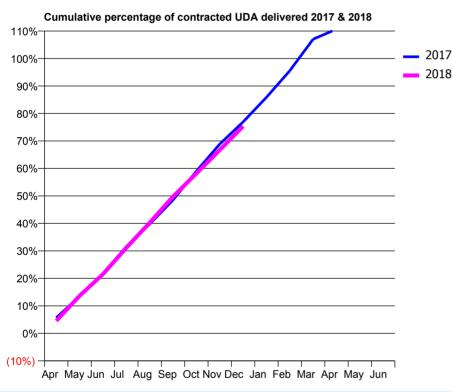
ACCESS*





2017

ACTIVITY



	Adjusted Scheduled Act	tivity (UDA)
Month	2017	2018
April	1,184	949
May	2,799	2,846
June	4,515	4,483
July	6,565	6,484
August	8,271	8,375
September	10,097	10,356
October	12,280	12,110
November	14,333	13,881
December	16,009	15,681
January	17,872	
February	19,890	
March	22,279	
April	23,031	
May	23,029	
June	23,034	

Q0/12/1						
	Quantity	Base Number	Contract	AT	Region	England
% of FP17s for the same patient ID Re-attending within 3 months - Children	154	2,316	6.6%	9.7%	11.5%	12.0%
% of FP17s for the same patient ID Re-attending within 3 months - Adults	1,120	7,734	14.5%	14.3%	15.8%	15.9%
% of FP17s for the same patient ID Re-attending between 3 & 9 months - Children	1,400	2,316	60.4%	61.5%	60.5%	58.0%
% of FP17s for the same patient ID Re-attending between 3 & 9 months - Adults	3,882	7,734	50.2%	52.2%	51.8%	50.5%
% of FP17s for Band 1 Urgent Courses	889	8,858	10.0%	8.2%	9.5%	9.0%
% of FP17s Relating to Free Repair or Replacements	131	8,858	1.5%	0.8%	0.7%	0.8%
% of FP17s Relating to Continuations	61	8,858	0.7%	1.2%	1.0%	1.1%
% of Patients satisfied with the dentistry they have received	17	17	100.0%	92.2%	92.1%	91.5%
% of Patients satisfied with the time they had to wait for an appointment	16	17	94.1%	89.0%	88.3%	87.9%

^{*} This is based on patients treated on this contract for their most recent course of treatment.
Figures in italics indicate the base number of FP17s or Patient Questionnaire responses are less than 100. N/A is shown where the base number of responses is less than 10 during the period. % is calculated as Quantity/Base number*100

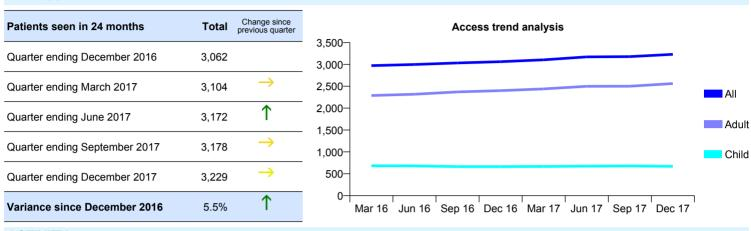


Q65 - Vital Signs At a Glance Contract Report for 199427/0001 - December 2017

Name or company name	Parade Dental Practice Limited
Contract type name	GDS Contract
Purpose of contract	General
Contract start date	01/04/2009
Contract end date	

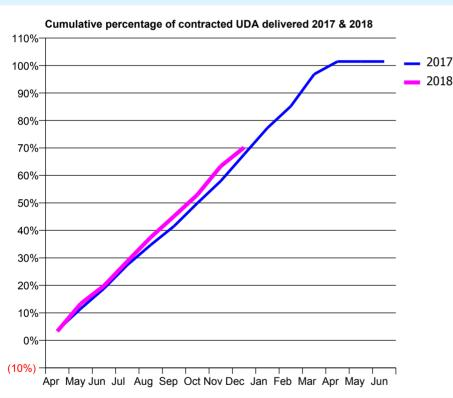
17/18 Contracted general activity (UDA)	7,546
Carry forward general activity (UDA)	-109
17/18 Contracted orthodontic activity (UOA)	0
Carry forward orthodontic activity (UOA)	0
Baseline contract value	£203,682.44

ACCESS*



2017

ACTIVITY



	Adjusted Scheduled Activity (UDA)			
Month	2017	2018		
April	274	248		
May	867	1,004		
June	1,422	1,499		
July	2,069	2,169		
August	2,619	2,828		
September	3,134	3,407		
October	3,767	3,998		
November	4,374	4,780		
December	5,104	5,295		
January	5,831			
February	6,426			
March	7,305			
April	7,655			
May	7,655			
June	7,655			

QUALITY

40712111						
	Quantity	Base Number	Contract	AT	Region	England
% of FP17s for the same patient ID Re-attending within 3 months - Children	36	577	6.2%	9.7%	11.5%	12.0%
% of FP17s for the same patient ID Re-attending within 3 months - Adults	406	2,063	19.7%	14.3%	15.8%	15.9%
% of FP17s for the same patient ID Re-attending between 3 & 9 months - Children	206	577	35.7%	61.5%	60.5%	58.0%
% of FP17s for the same patient ID Re-attending between 3 & 9 months - Adults	496	2,063	24.0%	52.2%	51.8%	50.5%
% of FP17s for Band 1 Urgent Courses	425	2,478	17.2%	8.2%	9.5%	9.0%
% of FP17s Relating to Free Repair or Replacements	1	2,478	0.0%	0.8%	0.7%	0.8%
% of FP17s Relating to Continuations	34	2,478	1.4%	1.2%	1.0%	1.1%
% of Patients satisfied with the dentistry they have received	5	5	N/A	92.2%	92.1%	91.5%
% of Patients satisfied with the time they had to wait for an appointment	5	5	N/A	89.0%	88.3%	87.9%

* This is based on patients treated on this contract for their most recent course of treatment.
Figures in italics indicate the base number of FP17s or Patient Questionnaire responses are less than 100. N/A is shown where the base number of responses is less than 10 during the period. % is calculated as Quantity/Base number*100



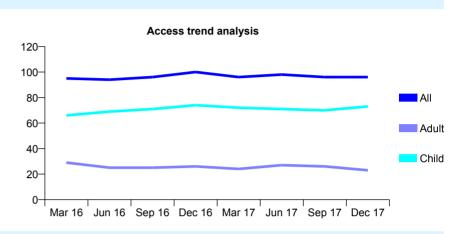
Q65 - Vital Signs At a Glance Contract Report for 210064/0002 - December 2017

Name or company name	MR PE FROUD
Contract type name	GDS Contract
Purpose of contract	General
Contract start date	02/10/2007
Contract end date	_

17/18 Contracted general activity (UDA)	400
Carry forward general activity (UDA)	0
17/18 Contracted orthodontic activity (UOA)	0
Carry forward orthodontic activity (UOA)	0
Baseline contract value	£8,972.67

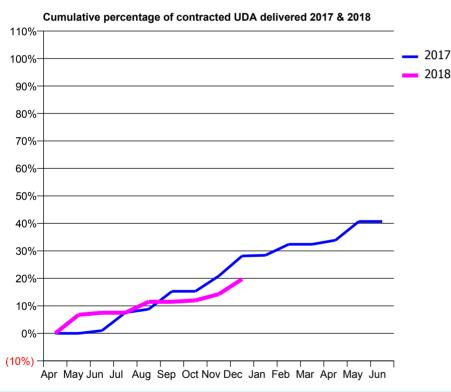
ACCESS*

Patients seen in 24 months	Total	Change since previous quarter
Quarter ending December 2016	100	
Quarter ending March 2017	96	1
Quarter ending June 2017	98	1
Quarter ending September 2017	96	→
Quarter ending December 2017	96	\rightarrow
Variance since December 2016	(4.0%)	\



2017

ACTIVITY



Adjusted Scheduled Activity (UDA)				
Month	2017	2018		
April	0	0		
May	0	27		
June	4	30		
July	30	30		
August	35	46		
September	61	46		
October	61	48		
November	83	57		
December	113	79		
January	114			
February	130	_		
March	130			
April	136			
May	163			
June	163			

40.12.1						
	Quantity	Base Number	Contract	AT	Region	England
% of FP17s for the same patient ID Re-attending within 3 months - Children	0	77	0.0%	9.7%	11.5%	12.0%
% of FP17s for the same patient ID Re-attending within 3 months - Adults	3	20	15.0%	14.3%	15.8%	15.9%
% of FP17s for the same patient ID Re-attending between 3 & 9 months - Children	40	77	51.9%	61.5%	60.5%	58.0%
% of FP17s for the same patient ID Re-attending between 3 & 9 months - Adults	7	20	35.0%	52.2%	51.8%	50.5%
% of FP17s for Band 1 Urgent Courses	1	74	1.4%	8.2%	9.5%	9.0%
% of FP17s Relating to Free Repair or Replacements	0	74	0.0%	0.8%	0.7%	0.8%
% of FP17s Relating to Continuations	0	74	0.0%	1.2%	1.0%	1.1%
% of Patients satisfied with the dentistry they have received	0	0	N/A	92.2%	92.1%	91.5%
% of Patients satisfied with the time they had to wait for an appointment	0	0	N/A	89.0%	88.3%	87.9%

^{*} This is based on patients treated on this contract for their most recent course of treatment.
Figures in italics indicate the base number of FP17s or Patient Questionnaire responses are less than 100. N/A is shown where the base number of responses is less than 10 during the period. % is calculated as Quantity/Base number*100



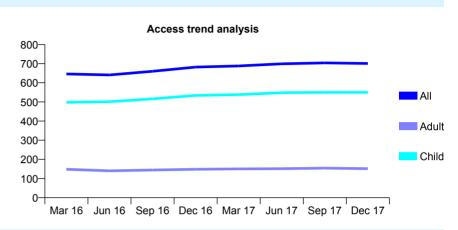
Q65 - Vital Signs At a Glance Contract Report for 210382/0001 - December 2017

Name or company name	MR W GAMBLIN
Contract type name	GDS Contract
Purpose of contract	General
Contract start date	01/04/2006
Contract end date	_

17/18 Contracted general activity (UDA)	1,100
Carry forward general activity (UDA)	-22
17/18 Contracted orthodontic activity (UOA)	0
Carry forward orthodontic activity (UOA)	0
Baseline contract value	£24.525.04

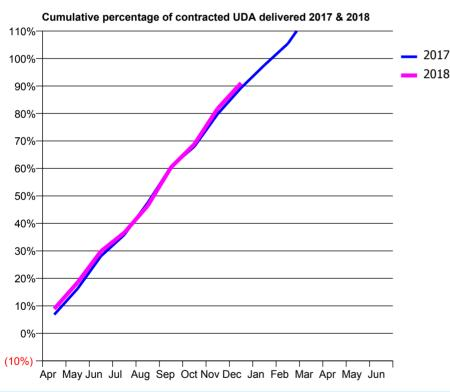
ACCESS*

Patients seen in 24 months	Total	Change since previous quarter
Quarter ending December 2016	682	
Quarter ending March 2017	688	\rightarrow
Quarter ending June 2017	699	\rightarrow
Quarter ending September 2017	704	\rightarrow
Quarter ending December 2017	701	\rightarrow
Variance since December 2016	2.8%	1



2017

ACTIVITY



Adjusted Scheduled Activity (UDA			
Month	2017	2018	
April	75	98	
May	179	204	
June	309	329	
July	394	403	
August	523	511	
September	667	664	
October	748	757	
November	878	900	
December	982	1,002	
January	1,074		
February	1,159		
March	1,292		
April	1,320		
May	1,324		
June	1,324		

40712111						
	Quantity	Base Number	Contract	AT	Region	England
% of FP17s for the same patient ID Re-attending within 3 months - Children	47	689	6.8%	9.7%	11.5%	12.0%
% of FP17s for the same patient ID Re-attending within 3 months - Adults	6	124	4.8%	14.3%	15.8%	15.9%
% of FP17s for the same patient ID Re-attending between 3 & 9 months - Children	496	689	72.0%	61.5%	60.5%	58.0%
% of FP17s for the same patient ID Re-attending between 3 & 9 months - Adults	80	124	64.5%	52.2%	51.8%	50.5%
% of FP17s for Band 1 Urgent Courses	24	787	3.0%	8.2%	9.5%	9.0%
% of FP17s Relating to Free Repair or Replacements	0	787	0.0%	0.8%	0.7%	0.8%
% of FP17s Relating to Continuations	13	787	1.7%	1.2%	1.0%	1.1%
% of Patients satisfied with the dentistry they have received	0	0	N/A	92.2%	92.1%	91.5%
% of Patients satisfied with the time they had to wait for an appointment	0	0	N/A	89.0%	88.3%	87.9%



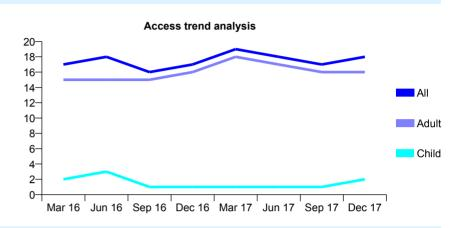
Q65 - Vital Signs At a Glance Contract Report for 220353/0001 - December 2017

Name or company name	MR CN BELL
Contract type name	PDS Contract
Purpose of contract	General
Contract start date	01/04/2006
Contract end date	31/03/2027

17/18 Contracted general activity (UDA)	29
Carry forward general activity (UDA)	-1
17/18 Contracted orthodontic activity (UOA)	0
Carry forward orthodontic activity (UOA)	0
Baseline contract value	£798.90

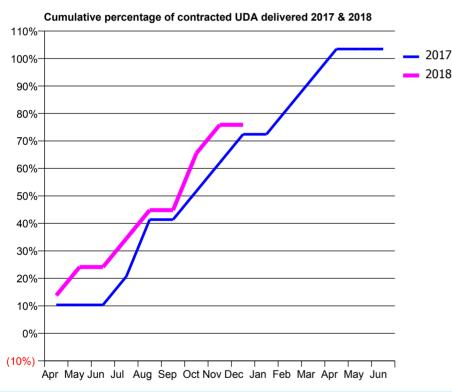
ACCESS*

Patients seen in 24 months	Total	Change since previous quarter
Quarter ending December 2016	17	
Quarter ending March 2017	19	1
Quarter ending June 2017	18	→
Quarter ending September 2017	17	1
Quarter ending December 2017	18	1
Variance since December 2016	5.9%	1



2017

ACTIVITY



Adjusted Scheduled Activity (UDA)			
Month	2017	2018	
April	3	4	
May	3	7	
June	3	7	
July	6	10	
August	12	13	
September	12	13	
October	15	19	
November	18	22	
December	21	22	
January	21		
February	24	_	
March	27		
April	30		
May	30		
June	30		

Q0712111						
	Quantity	Base Number	Contract	AT	Region	England
% of FP17s for the same patient ID Re-attending within 3 months - Children	0	1	0.0%	9.7%	11.5%	12.0%
% of FP17s for the same patient ID Re-attending within 3 months - Adults	0	8	0.0%	14.3%	15.8%	15.9%
% of FP17s for the same patient ID Re-attending between 3 & 9 months - Children	0	1	0.0%	61.5%	60.5%	58.0%
% of FP17s for the same patient ID Re-attending between 3 & 9 months - Adults	0	8	0.0%	52.2%	51.8%	50.5%
% of FP17s for Band 1 Urgent Courses	0	7	0.0%	8.2%	9.5%	9.0%
% of FP17s Relating to Free Repair or Replacements	0	7	0.0%	0.8%	0.7%	0.8%
% of FP17s Relating to Continuations	0	7	0.0%	1.2%	1.0%	1.1%
% of Patients satisfied with the dentistry they have received	0	0	N/A	92.2%	92.1%	91.5%
% of Patients satisfied with the time they had to wait for an appointment	0	0	N/A	89.0%	88.3%	87.9%

^{*} This is based on patients treated on this contract for their most recent course of treatment.
Figures in italics indicate the base number of FP17s or Patient Questionnaire responses are less than 100. N/A is shown where the base number of responses is less than 10 during the period. % is calculated as Quantity/Base number*100



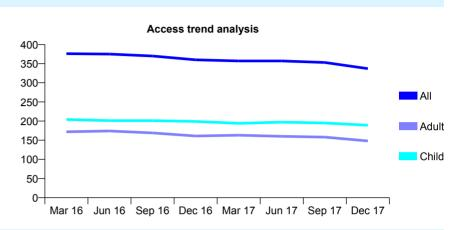
Q65 - Vital Signs At a Glance Contract Report for 220647/0001 - December 2017

Name or company name	MR JP HILL
Contract type name	GDS Contract
Purpose of contract	General
Contract start date	01/04/2006
Contract end date	

17/18 Contracted general activity (UDA)	1,000
Carry forward general activity (UDA)	0
17/18 Contracted orthodontic activity (UOA)	0
Carry forward orthodontic activity (UOA)	0
Baseline contract value	£22,932.89

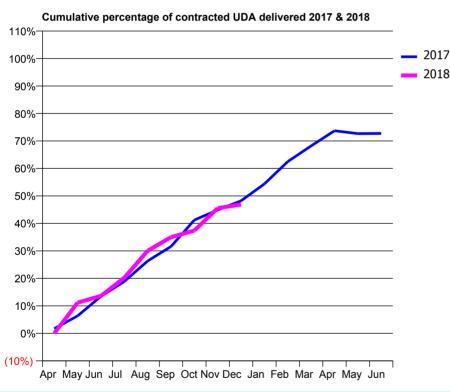
ACCESS*

Patients seen in 24 months	Total	Change since previous quarter
Quarter ending December 2016	360	
Quarter ending March 2017	357	\rightarrow
Quarter ending June 2017	357	\rightarrow
Quarter ending September 2017	353	1
Quarter ending December 2017	337	1
Variance since December 2016	(6.4%)	1



2017

ACTIVITY



	Adjusted Scheduled Activi	ty (UDA)
Month	2017	2018
April	20	0
May	73	112
June	155	136
July	217	203
August	302	301
September	363	350
October	473	374
November	515	456
December	553	469
January	624	
February	717	_
March	782	
April	845	
May	833	
June	834	

Q0712111						
	Quantity	Base Number	Contract	AT	Region	England
% of FP17s for the same patient ID Re-attending within 3 months - Children	6	218	2.8%	9.7%	11.5%	12.0%
% of FP17s for the same patient ID Re-attending within 3 months - Adults	21	140	15.0%	14.3%	15.8%	15.9%
% of FP17s for the same patient ID Re-attending between 3 & 9 months - Children	158	218	72.5%	61.5%	60.5%	58.0%
% of FP17s for the same patient ID Re-attending between 3 & 9 months - Adults	88	140	62.9%	52.2%	51.8%	50.5%
% of FP17s for Band 1 Urgent Courses	15	335	4.5%	8.2%	9.5%	9.0%
% of FP17s Relating to Free Repair or Replacements	0	335	0.0%	0.8%	0.7%	0.8%
% of FP17s Relating to Continuations	0	335	0.0%	1.2%	1.0%	1.1%
% of Patients satisfied with the dentistry they have received	0	0	N/A	92.2%	92.1%	91.5%
% of Patients satisfied with the time they had to wait for an appointment	0	0	N/A	89.0%	88.3%	87.9%

^{*} This is based on patients treated on this contract for their most recent course of treatment.
Figures in italics indicate the base number of FP17s or Patient Questionnaire responses are less than 100. N/A is shown where the base number of responses is less than 10 during the period. % is calculated as Quantity/Base number*100



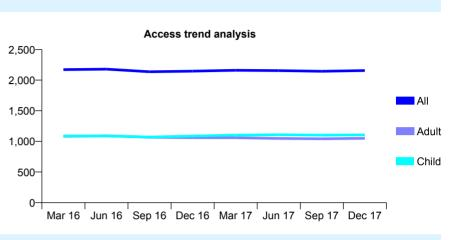
Q65 - Vital Signs At a Glance Contract Report for 222399/0001 - December 2017

Name or company name	MR S KUMORDZIE
Contract type name	GDS Contract
Purpose of contract	General and Orthodontic
Contract start date	01/04/2006
Contract end date	

17/18 Contracted general activity (UDA)	5,751
Carry forward general activity (UDA)	0
17/18 Contracted orthodontic activity (UOA)	753
Carry forward orthodontic activity (UOA)	0
Baseline contract value	£186,613.79

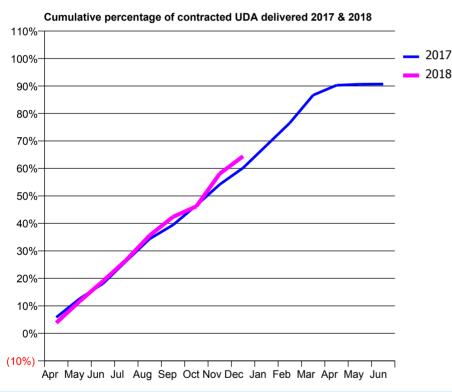
ACCESS*





2017

ACTIVITY



Adjusted Scheduled Acti	vity (UDA)
2017	2018
335	220
725	671
1,041	1,093
1,513	1,537
1,977	2,049
2,268	2,437
2,677	2,659
3,116	3,342
3,462	3,706
3,932	
4,403	
4,984	
5,190	
5,211	
5,216	
	2017 335 725 1,041 1,513 1,977 2,268 2,677 3,116 3,462 3,932 4,403 4,984 5,190 5,211

Q0/12.1.						
	Quantity	Base Number	Contract	AT	Region	England
% of FP17s for the same patient ID Re-attending within 3 months - Children	188	1,485	12.7%	9.7%	11.5%	12.0%
% of FP17s for the same patient ID Re-attending within 3 months - Adults	111	957	11.6%	14.3%	15.8%	15.9%
% of FP17s for the same patient ID Re-attending between 3 & 9 months - Children	1,032	1,485	69.5%	61.5%	60.5%	58.0%
% of FP17s for the same patient ID Re-attending between 3 & 9 months - Adults	540	957	56.4%	52.2%	51.8%	50.5%
% of FP17s for Band 1 Urgent Courses	82	2,233	3.7%	8.2%	9.5%	9.0%
% of FP17s Relating to Free Repair or Replacements	4	2,233	0.2%	0.8%	0.7%	0.8%
% of FP17s Relating to Continuations	2	2,233	0.1%	1.2%	1.0%	1.1%
% of Patients satisfied with the dentistry they have received	3	3	N/A	92.2%	92.1%	91.5%
% of Patients satisfied with the time they had to wait for an appointment	3	3	N/A	89.0%	88.3%	87.9%



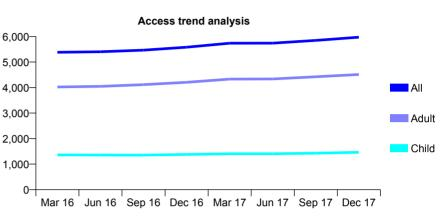
Q65 - Vital Signs At a Glance Contract Report for 251798/0001 - December 2017

Name or company name	MISS KD DAVIES
Contract type name	GDS Contract
Purpose of contract	General
Contract start date	24/01/2014
Contract end date	

17/18 Contracted general activity (UDA)	15,138
Carry forward general activity (UDA)	-74
17/18 Contracted orthodontic activity (UOA)	0
Carry forward orthodontic activity (UOA)	0
Baseline contract value	£396,263.95

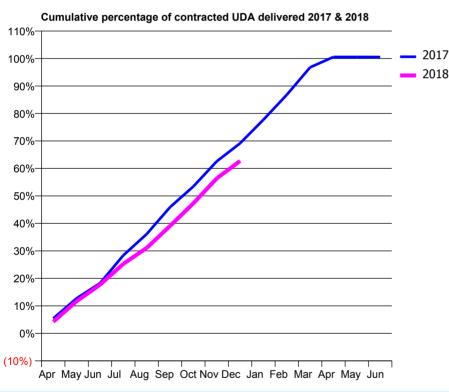
ACCESS*





2017

ACTIVITY



	Adjusted Scheduled Acti	ivity (UDA)
Month	2017	2018
April	770	641
May	1,804	1,768
June	2,578	2,677
July	4,013	3,827
August	5,108	4,705
September	6,489	5,917
October	7,556	7,161
November	8,846	8,535
December	9,776	9,492
January	10,989	
February	12,271	_
March	13,685	
April	14,215	
May	14,216	
June	14,212	

Q0/12/11						
	Quantity	Base Number	Contract	AT	Region	England
% of FP17s for the same patient ID Re-attending within 3 months - Children	151	1,901	7.9%	9.7%	11.5%	12.0%
% of FP17s for the same patient ID Re-attending within 3 months - Adults	719	5,049	14.2%	14.3%	15.8%	15.9%
% of FP17s for the same patient ID Re-attending between 3 & 9 months - Children	1,305	1,901	68.6%	61.5%	60.5%	58.0%
% of FP17s for the same patient ID Re-attending between 3 & 9 months - Adults	2,815	5,049	55.8%	52.2%	51.8%	50.5%
% of FP17s for Band 1 Urgent Courses	337	5,380	6.3%	8.2%	9.5%	9.0%
% of FP17s Relating to Free Repair or Replacements	93	5,380	1.7%	0.8%	0.7%	0.8%
% of FP17s Relating to Continuations	26	5,380	0.5%	1.2%	1.0%	1.1%
% of Patients satisfied with the dentistry they have received	4	4	N/A	92.2%	92.1%	91.5%
% of Patients satisfied with the time they had to wait for an appointment	4	4	N/A	89.0%	88.3%	87.9%



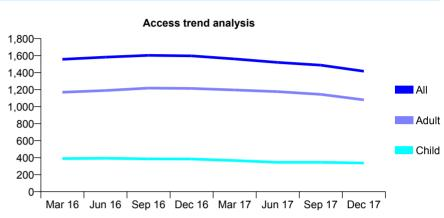
Q65 - Vital Signs At a Glance Contract Report for 322148/0001 - December 2017

Name or company name	MR CP OWEN-ROBERTS
Contract type name	GDS Contract
Purpose of contract	General
Contract start date	01/04/2006
Contract end date	

17/18 Contracted general activity (UDA)	4,243
Carry forward general activity (UDA)	-85
17/18 Contracted orthodontic activity (UOA)	0
Carry forward orthodontic activity (UOA)	0
Baseline contract value	£104,520.27

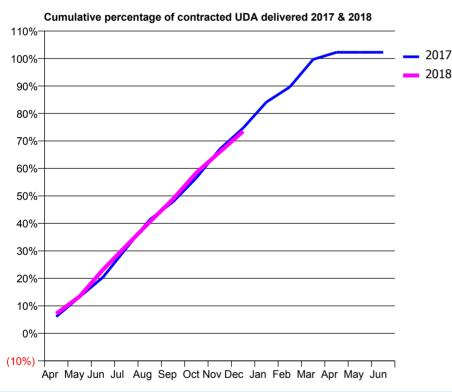
ACCESS*





2017

ACTIVITY



	Adjusted Scheduled Acti	vity (UDA)
Month	2017	2018
April	258	305
May	563	570
June	867	983
July	1,315	1,352
August	1,754	1,719
September	2,030	2,072
October	2,400	2,480
November	2,843	2,799
December	3,169	3,117
January	3,570	
February	3,803	
March	4,228	
April	4,338	
May	4,338	
June	4,338	

Q0/12.1.						
	Quantity	Base Number	Contract	AT	Region	England
% of FP17s for the same patient ID Re-attending within 3 months - Children	17	390	4.4%	9.7%	11.5%	12.0%
% of FP17s for the same patient ID Re-attending within 3 months - Adults	197	1,255	15.7%	14.3%	15.8%	15.9%
% of FP17s for the same patient ID Re-attending between 3 & 9 months - Children	280	390	71.8%	61.5%	60.5%	58.0%
% of FP17s for the same patient ID Re-attending between 3 & 9 months - Adults	721	1,255	57.5%	52.2%	51.8%	50.5%
% of FP17s for Band 1 Urgent Courses	175	1,579	11.1%	8.2%	9.5%	9.0%
% of FP17s Relating to Free Repair or Replacements	0	1,579	0.0%	0.8%	0.7%	0.8%
% of FP17s Relating to Continuations	2	1,579	0.1%	1.2%	1.0%	1.1%
% of Patients satisfied with the dentistry they have received	3	4	N/A	92.2%	92.1%	91.5%
% of Patients satisfied with the time they had to wait for an appointment	4	4	N/A	89.0%	88.3%	87.9%

^{*} This is based on patients treated on this contract for their most recent course of treatment.
Figures in italics indicate the base number of FP17s or Patient Questionnaire responses are less than 100. N/A is shown where the base number of responses is less than 10 during the period. % is calculated as Quantity/Base number*100



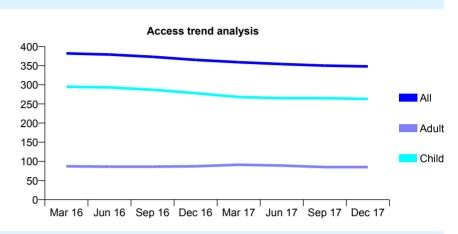
Q65 - Vital Signs At a Glance Contract Report for 322237/0002 - December 2017

Name or company name	MR DC MASON
Contract type name	GDS Contract
Purpose of contract	General
Contract start date	01/04/2006
Contract end date	

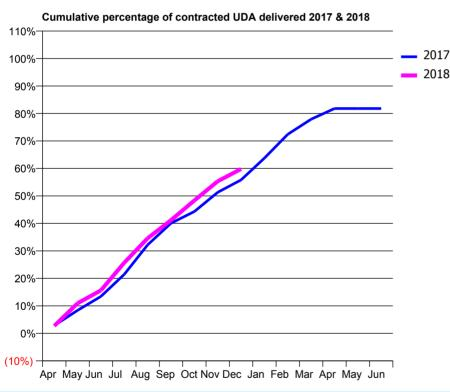
17/18 Contracted general activity (UDA)	850
Carry forward general activity (UDA)	0
17/18 Contracted orthodontic activity (UOA)	0
Carry forward orthodontic activity (UOA)	0
Baseline contract value	£20.966.49

ACCESS*

Patients seen in 24 months	Total	Change since previous quarter
Quarter ending December 2016	365	
Quarter ending March 2017	359	1
Quarter ending June 2017	354	→
Quarter ending September 2017	350	→
Quarter ending December 2017	348	\rightarrow
Variance since December 2016	(4.7%)	\



ACTIVITY



	Adjusted Scheduled Activ	ity (UDA)
Month	2017	2018
April	24	23
May	71	93
June	114	133
July	183	219
August	274	294
September	341	350
October	377	411
November	436	470
December	475	508
January	542	
February	616	
March	662	
April	695	
May	695	
June	695	

4071211						
	Quantity	Base Number	Contract	AT	Region	England
% of FP17s for the same patient ID Re-attending within 3 months - Children	18	357	5.0%	9.7%	11.5%	12.0%
% of FP17s for the same patient ID Re-attending within 3 months - Adults	0	66	0.0%	14.3%	15.8%	15.9%
% of FP17s for the same patient ID Re-attending between 3 & 9 months - Children	276	357	77.3%	61.5%	60.5%	58.0%
% of FP17s for the same patient ID Re-attending between 3 & 9 months - Adults	47	66	71.2%	52.2%	51.8%	50.5%
% of FP17s for Band 1 Urgent Courses	12	401	3.0%	8.2%	9.5%	9.0%
% of FP17s Relating to Free Repair or Replacements	0	401	0.0%	0.8%	0.7%	0.8%
% of FP17s Relating to Continuations	0	401	0.0%	1.2%	1.0%	1.1%
% of Patients satisfied with the dentistry they have received	2	2	N/A	92.2%	92.1%	91.5%
% of Patients satisfied with the time they had to wait for an appointment	2	2	N/A	89.0%	88.3%	87.9%



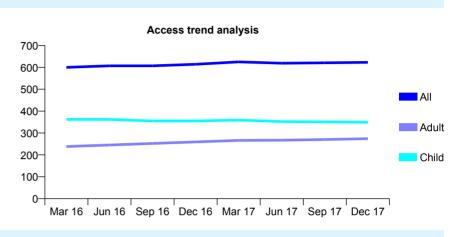
Q65 - Vital Signs At a Glance Contract Report for 328316/0001 - December 2017

Name or company name	MR JM TRIGG
Contract type name	GDS Contract
Purpose of contract	General
Contract start date	01/04/2006
Contract end date	

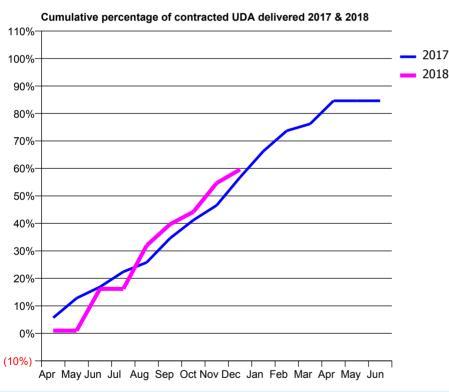
17/18 Contracted general activity (UDA)	1,000
Carry forward general activity (UDA)	0
17/18 Contracted orthodontic activity (UOA)	0
Carry forward orthodontic activity (UOA)	0
Baseline contract value	£24,563.29

ACCESS*

Patients seen in 24 months	Total	Change since previous quarter
Quarter ending December 2016	614	
Quarter ending March 2017	625	\rightarrow
Quarter ending June 2017	619	\rightarrow
Quarter ending September 2017	621	\rightarrow
Quarter ending December 2017	623	\rightarrow
Variance since December 2016	1.5%	\rightarrow



ACTIVITY



Adjusted Scheduled Activi	ity (UDA)
2017	2018
57	10
128	10
169	162
224	162
258	320
346	397
412	442
466	547
568	596
663	
737	
762	
846	
846	
846	
	2017 57 128 169 224 258 346 412 466 568 663 737 762 846 846

40712111						
	Quantity	Base Number	Contract	AT	Region	England
% of FP17s for the same patient ID Re-attending within 3 months - Children	9	378	2.4%	9.7%	11.5%	12.0%
% of FP17s for the same patient ID Re-attending within 3 months - Adults	3	179	1.7%	14.3%	15.8%	15.9%
% of FP17s for the same patient ID Re-attending between 3 & 9 months - Children	215	378	56.9%	61.5%	60.5%	58.0%
% of FP17s for the same patient ID Re-attending between 3 & 9 months - Adults	81	179	45.3%	52.2%	51.8%	50.5%
% of FP17s for Band 1 Urgent Courses	10	483	2.1%	8.2%	9.5%	9.0%
% of FP17s Relating to Free Repair or Replacements	0	483	0.0%	0.8%	0.7%	0.8%
% of FP17s Relating to Continuations	0	483	0.0%	1.2%	1.0%	1.1%
% of Patients satisfied with the dentistry they have received	0	0	N/A	92.2%	92.1%	91.5%
% of Patients satisfied with the time they had to wait for an appointment	0	0	N/A	89.0%	88.3%	87.9%

^{*} This is based on patients treated on this contract for their most recent course of treatment.
Figures in italics indicate the base number of FP17s or Patient Questionnaire responses are less than 100. N/A is shown where the base number of responses is less than 10 during the period. % is calculated as Quantity/Base number*100



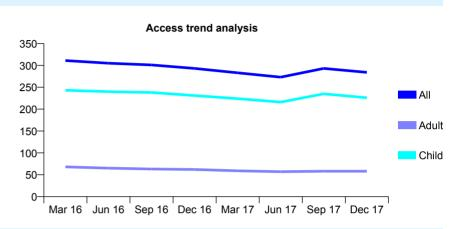
Q65 - Vital Signs At a Glance Contract Report for 331163/0001 - December 2017

Name or company name	MR JR HATFIELD
Contract type name	GDS Contract
Purpose of contract	General
Contract start date	01/04/2006
Contract end date	_

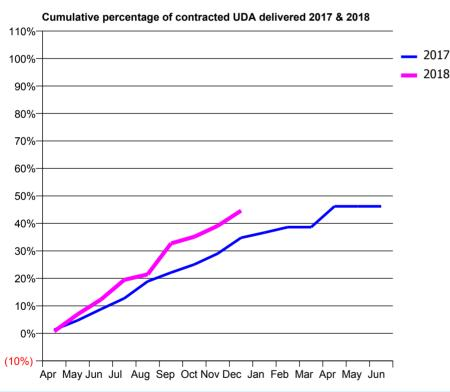
17/18 Contracted general activity (UDA)	909
Carry forward general activity (UDA)	0
17/18 Contracted orthodontic activity (UOA)	0
Carry forward orthodontic activity (UOA)	0
Baseline contract value	£18,721.41

ACCESS*

Patients seen in 24 months	Total	Change since previous quarter
Quarter ending December 2016	293	
Quarter ending March 2017	283	1
Quarter ending June 2017	273	→
Quarter ending September 2017	293	1
Quarter ending December 2017	284	→
Variance since December 2016	(3.1%)	\



ACTIVITY



	Adjusted Scheduled Activ	rity (UDA)
Month	2017	2018
April	12	7
May	43	63
June	80	112
July	116	177
August	172	195
September	201	297
October	228	320
November	264	356
December	316	406
January	333	
February	351	
March	351	
April	420	
May	420	
June	420	

Q0712111						
	Quantity	Base Number	Contract	AT	Region	England
% of FP17s for the same patient ID Re-attending within 3 months - Children	22	448	4.9%	9.7%	11.5%	12.0%
% of FP17s for the same patient ID Re-attending within 3 months - Adults	0	32	0.0%	14.3%	15.8%	15.9%
% of FP17s for the same patient ID Re-attending between 3 & 9 months - Children	293	448	65.4%	61.5%	60.5%	58.0%
% of FP17s for the same patient ID Re-attending between 3 & 9 months - Adults	22	32	68.8%	52.2%	51.8%	50.5%
% of FP17s for Band 1 Urgent Courses	9	272	3.3%	8.2%	9.5%	9.0%
% of FP17s Relating to Free Repair or Replacements	0	272	0.0%	0.8%	0.7%	0.8%
% of FP17s Relating to Continuations	0	272	0.0%	1.2%	1.0%	1.1%
% of Patients satisfied with the dentistry they have received	0	0	N/A	92.2%	92.1%	91.5%
% of Patients satisfied with the time they had to wait for an appointment	0	0	N/A	89.0%	88.3%	87.9%

^{*} This is based on patients treated on this contract for their most recent course of treatment.
Figures in italics indicate the base number of FP17s or Patient Questionnaire responses are less than 100. N/A is shown where the base number of responses is less than 10 during the period. % is calculated as Quantity/Base number*100

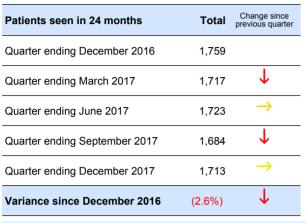


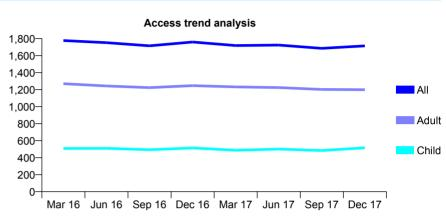
Q65 - Vital Signs At a Glance Contract Report for 339636/0001 - December 2017

Name or company name	MRS J ZEINALI
Contract type name	GDS Contract
Purpose of contract	General
Contract start date	01/04/2006
Contract end date	

17/18 Contracted general activity (UDA)	5,939
Carry forward general activity (UDA)	2
17/18 Contracted orthodontic activity (UOA)	0
Carry forward orthodontic activity (UOA)	0
Baseline contract value	£144,050.88

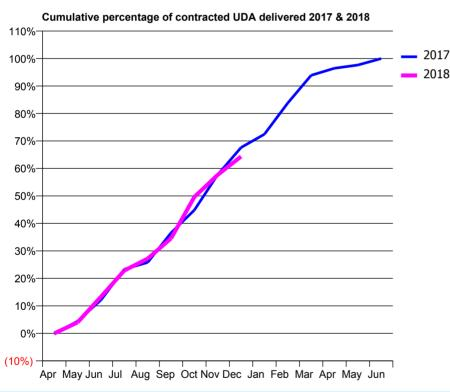
ACCESS*





2017

ACTIVITY



	Adjusted Scheduled Acti	vity (UDA)
Month	2017	2018
April	-16	-2
May	265	237
June	722	791
July	1,386	1,358
August	1,532	1,616
September	2,171	2,052
October	2,664	2,948
November	3,429	3,425
December	4,015	3,821
January	4,303	
February	4,977	_
March	5,576	
April	5,728	
May	5,798	
June	5,937	

4071211						
	Quantity	Base Number	Contract	AT	Region	England
% of FP17s for the same patient ID Re-attending within 3 months - Children	76	599	12.7%	9.7%	11.5%	12.0%
% of FP17s for the same patient ID Re-attending within 3 months - Adults	258	1,337	19.3%	14.3%	15.8%	15.9%
% of FP17s for the same patient ID Re-attending between 3 & 9 months - Children	286	599	47.7%	61.5%	60.5%	58.0%
% of FP17s for the same patient ID Re-attending between 3 & 9 months - Adults	690	1,337	51.6%	52.2%	51.8%	50.5%
% of FP17s for Band 1 Urgent Courses	263	1,781	14.8%	8.2%	9.5%	9.0%
% of FP17s Relating to Free Repair or Replacements	11	1,781	0.6%	0.8%	0.7%	0.8%
% of FP17s Relating to Continuations	10	1,781	0.6%	1.2%	1.0%	1.1%
% of Patients satisfied with the dentistry they have received	1	1	N/A	92.2%	92.1%	91.5%
% of Patients satisfied with the time they had to wait for an appointment	1	1	N/A	89.0%	88.3%	87.9%



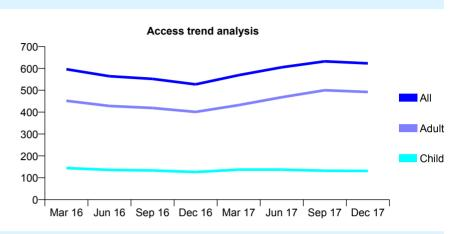
Q65 - Vital Signs At a Glance Contract Report for 339636/0002 - December 2017

Name or company name	MRS J ZEINALI
Contract type name	GDS Contract
Purpose of contract	General
Contract start date	01/04/2006
Contract end date	

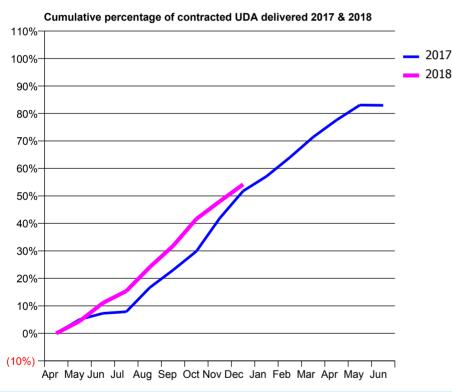
17/18 Contracted general activity (UDA)	2,235
Carry forward general activity (UDA)	0
17/18 Contracted orthodontic activity (UOA)	0
Carry forward orthodontic activity (UOA)	0
Baseline contract value	£55,056.92

ACCESS*

Patients seen in 24 months	Total	Change since previous quarter
Quarter ending December 2016	527	
Quarter ending March 2017	569	1
Quarter ending June 2017	605	1
Quarter ending September 2017	632	1
Quarter ending December 2017	623	→
Variance since December 2016	18.2%	1



ACTIVITY



	Adjusted Scheduled Act	ivity (UDA)
Month	2017	2018
April	0	0
May	113	100
June	163	248
July	176	344
August	372	538
September	514	711
October	667	930
November	936	1,073
December	1,157	1,212
January	1,276	
February	1,430	
March	1,596	
April	1,734	
May	1,856	
June	1,854	

40712111						
	Quantity	Base Number	Contract	AT	Region	England
% of FP17s for the same patient ID Re-attending within 3 months - Children	4	103	3.9%	9.7%	11.5%	12.0%
% of FP17s for the same patient ID Re-attending within 3 months - Adults	75	557	13.5%	14.3%	15.8%	15.9%
% of FP17s for the same patient ID Re-attending between 3 & 9 months - Children	50	103	48.5%	61.5%	60.5%	58.0%
% of FP17s for the same patient ID Re-attending between 3 & 9 months - Adults	245	557	44.0%	52.2%	51.8%	50.5%
% of FP17s for Band 1 Urgent Courses	83	563	14.7%	8.2%	9.5%	9.0%
% of FP17s Relating to Free Repair or Replacements	1	563	0.2%	0.8%	0.7%	0.8%
% of FP17s Relating to Continuations	4	563	0.7%	1.2%	1.0%	1.1%
% of Patients satisfied with the dentistry they have received	1	1	N/A	92.2%	92.1%	91.5%
% of Patients satisfied with the time they had to wait for an appointment	1	1	N/A	89.0%	88.3%	87.9%

^{*} This is based on patients treated on this contract for their most recent course of treatment.
Figures in italics indicate the base number of FP17s or Patient Questionnaire responses are less than 100. N/A is shown where the base number of responses is less than 10 during the period. % is calculated as Quantity/Base number*100



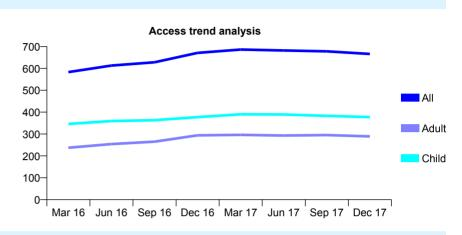
Q65 - Vital Signs At a Glance Contract Report for 342408/0001 - December 2017

Name or company name	MR DA CHAPMAN
Contract type name	GDS Contract
Purpose of contract	General and Orthodontic
Contract start date	01/12/2014
Contract end date	

17/18 Contracted general activity (UDA)	1,770
Carry forward general activity (UDA)	0
17/18 Contracted orthodontic activity (UOA)	0
Carry forward orthodontic activity (UOA)	0
Baseline contract value	£45,549.57

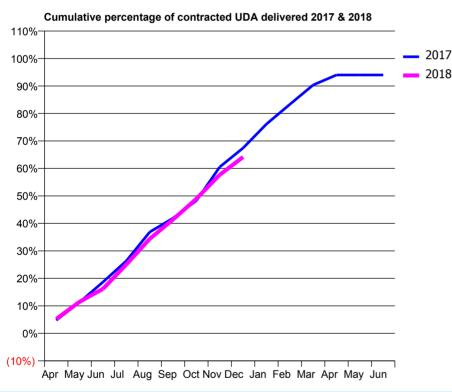
ACCESS*

Patients seen in 24 months	Total	Change since previous quarter
Quarter ending December 2016	671	
Quarter ending March 2017	686	1
Quarter ending June 2017	682	\rightarrow
Quarter ending September 2017	678	\rightarrow
Quarter ending December 2017	666	1
Variance since December 2016	(0.7%)	\rightarrow



2017

ACTIVITY



	Adjusted Scheduled Activi	ity (UDA)
Month	2017	2018
April	86	93
May	204	203
June	337	287
July	475	443
August	664	608
September	755	733
October	870	866
November	1,091	1,021
December	1,215	1,136
January	1,372	
February	1,501	
March	1,628	
April	1,694	
May	1,694	
June	1,694	

Q0/12.1.						
	Quantity	Base Number	Contract	AT	Region	England
% of FP17s for the same patient ID Re-attending within 3 months - Children	20	458	4.4%	9.7%	11.5%	12.0%
% of FP17s for the same patient ID Re-attending within 3 months - Adults	32	265	12.1%	14.3%	15.8%	15.9%
% of FP17s for the same patient ID Re-attending between 3 & 9 months - Children	331	458	72.3%	61.5%	60.5%	58.0%
% of FP17s for the same patient ID Re-attending between 3 & 9 months - Adults	162	265	61.1%	52.2%	51.8%	50.5%
% of FP17s for Band 1 Urgent Courses	33	698	4.7%	8.2%	9.5%	9.0%
% of FP17s Relating to Free Repair or Replacements	0	698	0.0%	0.8%	0.7%	0.8%
% of FP17s Relating to Continuations	1	698	0.1%	1.2%	1.0%	1.1%
% of Patients satisfied with the dentistry they have received	2	2	N/A	92.2%	92.1%	91.5%
% of Patients satisfied with the time they had to wait for an appointment	2	2	N/A	89.0%	88.3%	87.9%

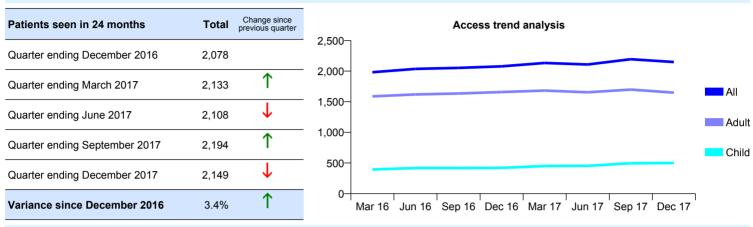


Q65 - Vital Signs At a Glance Contract Report for 364800/0001 - December 2017

Name or company name	Twindent Dental Care Partnership
Contract type name	GDS Contract
Purpose of contract	General
Contract start date	01/04/2012
Contract end date	

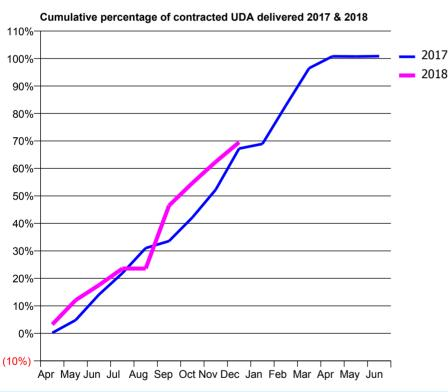
17/18 Contracted general activity (UDA)	5,601
Carry forward general activity (UDA)	-47
17/18 Contracted orthodontic activity (UOA)	0
Carry forward orthodontic activity (UOA)	0
Baseline contract value	£125,805.89

ACCESS*



2017

ACTIVITY



Adjusted Scheduled Acti	ivity (UDA)
2017	2018
10	181
269	677
791	983
1,226	1,321
1,738	1,321
1,880	2,604
2,362	3,065
2,928	3,495
3,766	3,893
3,861	
4,641	
5,404	
5,646	
5,642	
5,648	
	2017 10 269 791 1,226 1,738 1,880 2,362 2,928 3,766 3,861 4,641 5,404 5,646 5,642

Q0/12.1.						
	Quantity	Base Number	Contract	AT	Region	England
% of FP17s for the same patient ID Re-attending within 3 months - Children	39	409	9.5%	9.7%	11.5%	12.0%
% of FP17s for the same patient ID Re-attending within 3 months - Adults	162	1,333	12.2%	14.3%	15.8%	15.9%
% of FP17s for the same patient ID Re-attending between 3 & 9 months - Children	165	409	40.3%	61.5%	60.5%	58.0%
% of FP17s for the same patient ID Re-attending between 3 & 9 months - Adults	658	1,333	49.4%	52.2%	51.8%	50.5%
% of FP17s for Band 1 Urgent Courses	126	1,648	7.6%	8.2%	9.5%	9.0%
% of FP17s Relating to Free Repair or Replacements	17	1,648	1.0%	0.8%	0.7%	0.8%
% of FP17s Relating to Continuations	6	1,648	0.4%	1.2%	1.0%	1.1%
% of Patients satisfied with the dentistry they have received	5	5	N/A	92.2%	92.1%	91.5%
% of Patients satisfied with the time they had to wait for an appointment	3	5	N/A	89.0%	88.3%	87.9%



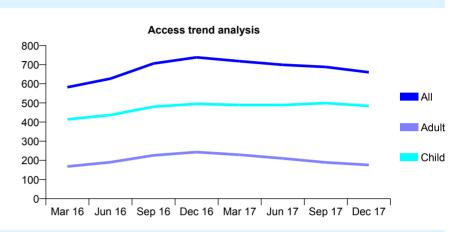
Q65 - Vital Signs At a Glance Contract Report for 568031/0001 - December 2017

Name or company name	MR SC LAWSON
Contract type name	GDS Contract
Purpose of contract	General and Orthodontic
Contract start date	01/01/2015
Contract end date	

17/18 Contracted general activity (UDA)	2,000
Carry forward general activity (UDA)	0
17/18 Contracted orthodontic activity (UOA)	743
Carry forward orthodontic activity (UOA)	0
Baseline contract value	£97,288.14

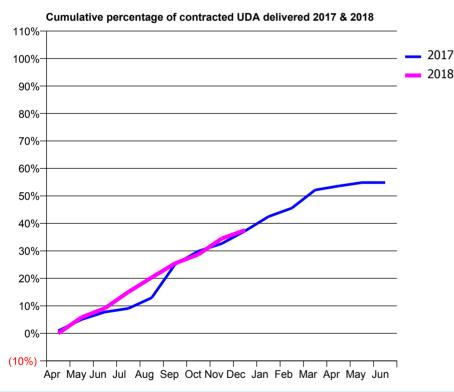
ACCESS*

Patients seen in 24 months	Total	Change since previous quarter
Quarter ending December 2016	738	
Quarter ending March 2017	718	1
Quarter ending June 2017	699	1
Quarter ending September 2017	688	1
Quarter ending December 2017	660	1
Variance since December 2016	(10.6%)	\



2017

ACTIVITY



	Adjusted Scheduled Act	tivity (UDA)
Month	2017	2018
April	19	0
May	101	117
June	155	183
July	181	301
August	259	406
September	502	509
October	598	575
November	653	690
December	745	751
January	850	
February	911	
March	1,043	
April	1,072	
May	1,097	
June	1,097	

40.12.1						
	Quantity	Base Number	Contract	AT	Region	England
% of FP17s for the same patient ID Re-attending within 3 months - Children	46	506	9.1%	9.7%	11.5%	12.0%
% of FP17s for the same patient ID Re-attending within 3 months - Adults	2	87	2.3%	14.3%	15.8%	15.9%
% of FP17s for the same patient ID Re-attending between 3 & 9 months - Children	271	506	53.6%	61.5%	60.5%	58.0%
% of FP17s for the same patient ID Re-attending between 3 & 9 months - Adults	17	87	19.5%	52.2%	51.8%	50.5%
% of FP17s for Band 1 Urgent Courses	87	492	17.7%	8.2%	9.5%	9.0%
% of FP17s Relating to Free Repair or Replacements	0	492	0.0%	0.8%	0.7%	0.8%
% of FP17s Relating to Continuations	0	492	0.0%	1.2%	1.0%	1.1%
% of Patients satisfied with the dentistry they have received	1	1	N/A	92.2%	92.1%	91.5%
% of Patients satisfied with the time they had to wait for an appointment	1	1	N/A	89.0%	88.3%	87.9%



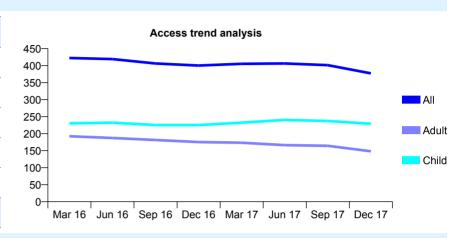
Q65 - Vital Signs At a Glance Contract Report for 568058/0001 - December 2017

Name or company name	MR DG GIBSON
Contract type name	GDS Contract
Purpose of contract	General
Contract start date	01/04/2006
Contract end date	_

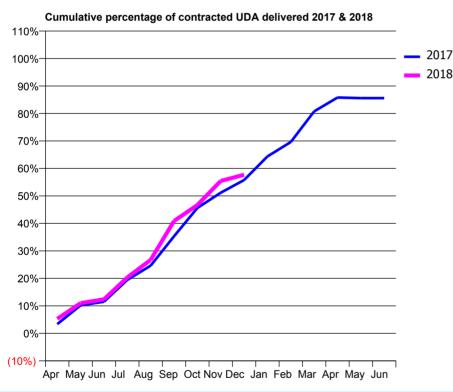
17/18 Contracted general activity (UDA)	950
Carry forward general activity (UDA)	0
17/18 Contracted orthodontic activity (UOA)	0
Carry forward orthodontic activity (UOA)	0
Baseline contract value	£23,369.64

ACCESS*

Patients seen in 24 months	Total	Change since previous quarter
Quarter ending December 2016	400	
Quarter ending March 2017	405	\rightarrow
Quarter ending June 2017	406	\rightarrow
Quarter ending September 2017	401	\
Quarter ending December 2017	377	\
Variance since December 2016	(5.8%)	1



ACTIVITY



Adjusted Scheduled Activity (UDA)			
Month	2017	2018	
April	32	50	
May	97	105	
June	109	118	
July	185	194	
August	234	254	
September	336	388	
October	434	444	
November	486	527	
December	530	548	
January	612		
February	661		
March	767		
April	815		
May	813		
June	813		

40712111						
	Quantity	Base Number	Contract	AT	Region	England
% of FP17s for the same patient ID Re-attending within 3 months - Children	18	254	7.1%	9.7%	11.5%	12.0%
% of FP17s for the same patient ID Re-attending within 3 months - Adults	13	108	12.0%	14.3%	15.8%	15.9%
% of FP17s for the same patient ID Re-attending between 3 & 9 months - Children	160	254	63.0%	61.5%	60.5%	58.0%
% of FP17s for the same patient ID Re-attending between 3 & 9 months - Adults	58	108	53.7%	52.2%	51.8%	50.5%
% of FP17s for Band 1 Urgent Courses	16	346	4.6%	8.2%	9.5%	9.0%
% of FP17s Relating to Free Repair or Replacements	0	346	0.0%	0.8%	0.7%	0.8%
% of FP17s Relating to Continuations	0	346	0.0%	1.2%	1.0%	1.1%
% of Patients satisfied with the dentistry they have received	0	0	N/A	92.2%	92.1%	91.5%
% of Patients satisfied with the time they had to wait for an appointment	0	0	N/A	89.0%	88.3%	87.9%



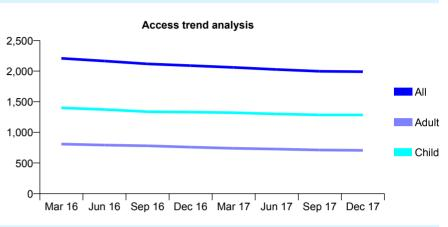
Q65 - Vital Signs At a Glance Contract Report for 570796/0001 - December 2017

Name or company name	MR JL RAUTENBACH
Contract type name	GDS Contract
Purpose of contract	General
Contract start date	01/04/2006
Contract end date	

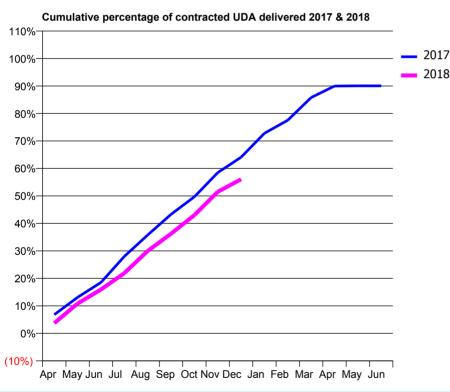
17/18 Contracted general activity (UDA)	4,860
Carry forward general activity (UDA)	0
17/18 Contracted orthodontic activity (UOA)	0
Carry forward orthodontic activity (UOA)	0
Baseline contract value	£114,821.82

ACCESS*





ACTIVITY



	Adjusted Scheduled Act	ivity (UDA)
Month	2017	2018
April	330	179
May	637	528
June	900	776
July	1,360	1,064
August	1,738	1,457
September	2,105	1,762
October	2,415	2,090
November	2,842	2,503
December	3,114	2,724
January	3,538	
February	3,769	
March	4,170	
April	4,373	
May	4,376	
June	4,376	

Q0/12.1.						
	Quantity	Base Number	Contract	AT	Region	England
% of FP17s for the same patient ID Re-attending within 3 months - Children	57	1,612	3.5%	9.7%	11.5%	12.0%
% of FP17s for the same patient ID Re-attending within 3 months - Adults	64	574	11.1%	14.3%	15.8%	15.9%
% of FP17s for the same patient ID Re-attending between 3 & 9 months - Children	1,225	1,612	76.0%	61.5%	60.5%	58.0%
% of FP17s for the same patient ID Re-attending between 3 & 9 months - Adults	307	574	53.5%	52.2%	51.8%	50.5%
% of FP17s for Band 1 Urgent Courses	45	2,052	2.2%	8.2%	9.5%	9.0%
% of FP17s Relating to Free Repair or Replacements	1	2,052	0.0%	0.8%	0.7%	0.8%
% of FP17s Relating to Continuations	0	2,052	0.0%	1.2%	1.0%	1.1%
% of Patients satisfied with the dentistry they have received	1	1	N/A	92.2%	92.1%	91.5%
% of Patients satisfied with the time they had to wait for an appointment	1	1	N/A	89.0%	88.3%	87.9%



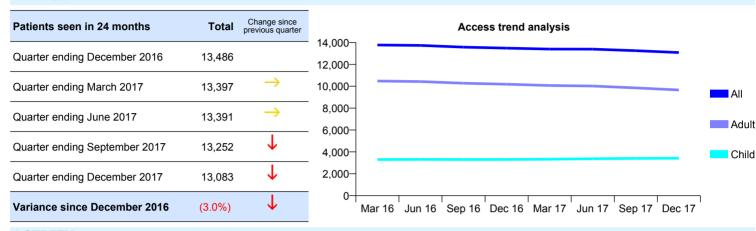
Child

Q65 - Vital Signs At a Glance Contract Report for 574236/0001 - December 2017

Name or company name	Coronation Road Dental Surgery
Contract type name	GDS Contract
Purpose of contract	General
Contract start date	01/04/2006
Contract end date	

17/18 Contracted general activity (UDA)	31,810
Carry forward general activity (UDA)	1,190
17/18 Contracted orthodontic activity (UOA)	0
Carry forward orthodontic activity (UOA)	0
Baseline contract value	£781,717.19

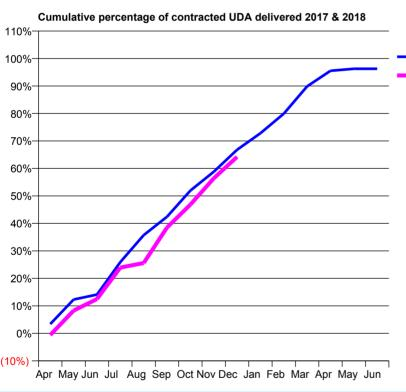
ACCESS*



2017

2018

ACTIVITY



	Adjusted Scheduled Ac	tivity (UDA)
Month	2017	2018
April	1,074	-199
May	3,918	2,633
June	4,492	3,973
July	8,251	7,612
August	11,365	8,136
September	13,494	12,253
October	16,527	14,904
November	18,700	17,937
December	21,245	20,430
January	23,162	
February	25,420	_
March	28,587	
April	30,390	
May	30,620	
June	30,620	

Q0/12.1.						
	Quantity	Base Number	Contract	AT	Region	England
% of FP17s for the same patient ID Re-attending within 3 months - Children	259	4,300	6.0%	9.7%	11.5%	12.0%
% of FP17s for the same patient ID Re-attending within 3 months - Adults	1,410	11,016	12.8%	14.3%	15.8%	15.9%
% of FP17s for the same patient ID Re-attending between 3 & 9 months - Children	2,998	4,300	69.7%	61.5%	60.5%	58.0%
% of FP17s for the same patient ID Re-attending between 3 & 9 months - Adults	7,085	11,016	64.3%	52.2%	51.8%	50.5%
% of FP17s for Band 1 Urgent Courses	795	13,553	5.9%	8.2%	9.5%	9.0%
% of FP17s Relating to Free Repair or Replacements	91	13,553	0.7%	0.8%	0.7%	0.8%
% of FP17s Relating to Continuations	155	13,553	1.1%	1.2%	1.0%	1.1%
% of Patients satisfied with the dentistry they have received	10	12	83.3%	92.2%	92.1%	91.5%
% of Patients satisfied with the time they had to wait for an appointment	10	12	83.3%	89.0%	88.3%	87.9%

^{*} This is based on patients treated on this contract for their most recent course of treatment.
Figures in italics indicate the base number of FP17s or Patient Questionnaire responses are less than 100. N/A is shown where the base number of responses is less than 10 during the period. % is calculated as Quantity/Base number*100



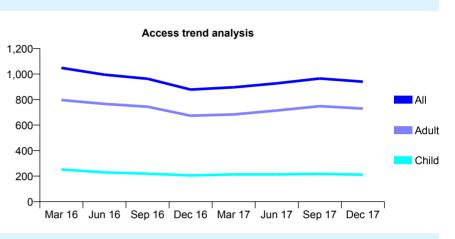
Q65 - Vital Signs At a Glance Contract Report for 629596/0001 - December 2017

Name or company name	MR NJ NEWTON
Contract type name	GDS Contract
Purpose of contract	General
Contract start date	01/04/2006
Contract end date	

17/18 Contracted general activity (UDA)	2,990
Carry forward general activity (UDA)	0
17/18 Contracted orthodontic activity (UOA)	0
Carry forward orthodontic activity (UOA)	0
Baseline contract value	£81,618.93

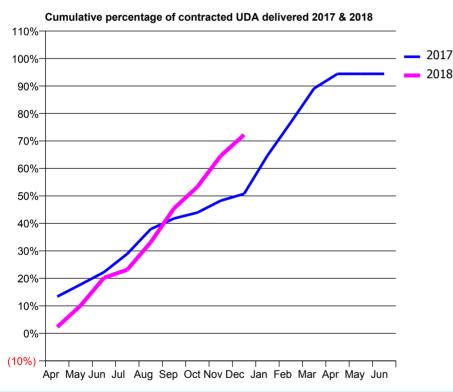
ACCESS*





2017

ACTIVITY



	Adjusted Scheduled Act	ivity (UDA)
Month	2017	2018
April	400	69
May	531	302
June	666	604
July	866	692
August	1,134	990
September	1,250	1,360
October	1,314	1,593
November	1,443	1,931
December	1,517	2,159
January	1,934	
February	2,294	
March	2,665	
April	2,823	
May	2,823	
June	2,823	

	Quantity	Base Number	Contract	AT	Region	England
% of FP17s for the same patient ID Re-attending within 3 months - Children	15	243	6.2%	9.7%	11.5%	12.0%
% of FP17s for the same patient ID Re-attending within 3 months - Adults	102	793	12.9%	14.3%	15.8%	15.9%
% of FP17s for the same patient ID Re-attending between 3 & 9 months - Children	138	243	56.8%	61.5%	60.5%	58.0%
% of FP17s for the same patient ID Re-attending between 3 & 9 months - Adults	399	793	50.3%	52.2%	51.8%	50.5%
% of FP17s for Band 1 Urgent Courses	62	978	6.3%	8.2%	9.5%	9.0%
% of FP17s Relating to Free Repair or Replacements	2	978	0.2%	0.8%	0.7%	0.8%
% of FP17s Relating to Continuations	17	978	1.7%	1.2%	1.0%	1.1%
% of Patients satisfied with the dentistry they have received	6	6	N/A	92.2%	92.1%	91.5%
% of Patients satisfied with the time they had to wait for an appointment	5	6	N/A	89.0%	88.3%	87.9%

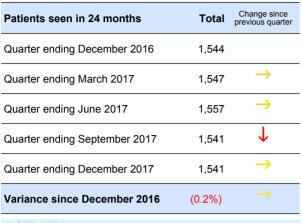


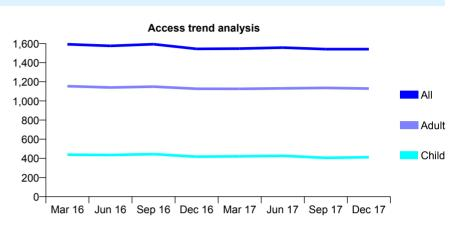
Q65 - Vital Signs At a Glance Contract Report for 632910/0001 - December 2017

Name or company name	MR GW IRVINE
Contract type name	GDS Contract
Purpose of contract	General
Contract start date	01/04/2006
Contract end date	

17/18 Contracted general activity (UDA)	1,700
Carry forward general activity (UDA)	0
17/18 Contracted orthodontic activity (UOA)	0
Carry forward orthodontic activity (UOA)	0
Baseline contract value	£36,646.68

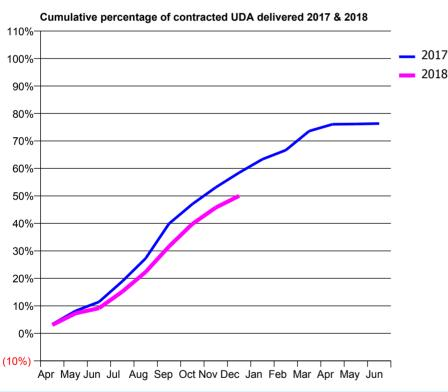
ACCESS*





2017

ACTIVITY



Adjusted Scheduled Acti	vity (UDA)
2017	2018
66	52
164	124
229	156
379	258
546	380
798	538
941	677
1,062	778
1,169	850
1,267	
1,333	_
1,472	
1,521	
1,523	
1,526	
	2017 66 164 229 379 546 798 941 1,062 1,169 1,267 1,333 1,472 1,521 1,523

40712111						
	Quantity	Base Number	Contract	AT	Region	England
% of FP17s for the same patient ID Re-attending within 3 months - Children	34	449	7.6%	9.7%	11.5%	12.0%
% of FP17s for the same patient ID Re-attending within 3 months - Adults	140	1,154	12.1%	14.3%	15.8%	15.9%
% of FP17s for the same patient ID Re-attending between 3 & 9 months - Children	226	449	50.3%	61.5%	60.5%	58.0%
% of FP17s for the same patient ID Re-attending between 3 & 9 months - Adults	607	1,154	52.6%	52.2%	51.8%	50.5%
% of FP17s for Band 1 Urgent Courses	25	463	5.4%	8.2%	9.5%	9.0%
% of FP17s Relating to Free Repair or Replacements	2	463	0.4%	0.8%	0.7%	0.8%
% of FP17s Relating to Continuations	4	463	0.9%	1.2%	1.0%	1.1%
% of Patients satisfied with the dentistry they have received	2	2	N/A	92.2%	92.1%	91.5%
% of Patients satisfied with the time they had to wait for an appointment	2	2	N/A	89.0%	88.3%	87.9%

^{*} This is based on patients treated on this contract for their most recent course of treatment.
Figures in italics indicate the base number of FP17s or Patient Questionnaire responses are less than 100. N/A is shown where the base number of responses is less than 10 during the period. % is calculated as Quantity/Base number*100



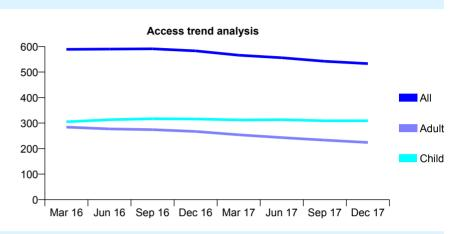
Q65 - Vital Signs At a Glance Contract Report for 643777/0001 - December 2017

Name or company name	MR SD WATKINS
Contract type name	GDS Contract
Purpose of contract	General
Contract start date	01/04/2006
Contract end date	

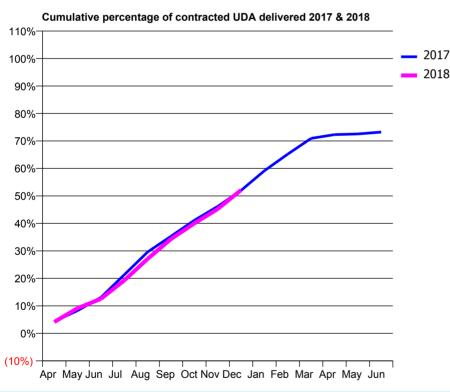
17/18 Contracted general activity (UDA)	1,750
Carry forward general activity (UDA)	0
17/18 Contracted orthodontic activity (UOA)	0
Carry forward orthodontic activity (UOA)	0
Baseline contract value	£38,711.29

ACCESS*

Patients seen in 24 months	Total	Change since previous quarter
Quarter ending December 2016	583	
Quarter ending March 2017	566	1
Quarter ending June 2017	556	→
Quarter ending September 2017	542	→
Quarter ending December 2017	533	→
Variance since December 2016	(8.6%)	\



ACTIVITY



	Adjusted Scheduled Acti	ivity (UDA)
Month	2017	2018
April	76	72
May	145	160
June	229	220
July	373	338
August	518	475
September	619	601
October	720	701
November	808	792
December	910	913
January	1,035	
February	1,141	_
March	1,241	
April	1,265	
May	1,269	
June	1,281	

40712111						
	Quantity	Base Number	Contract	AT	Region	England
% of FP17s for the same patient ID Re-attending within 3 months - Children	27	409	6.6%	9.7%	11.5%	12.0%
% of FP17s for the same patient ID Re-attending within 3 months - Adults	32	228	14.0%	14.3%	15.8%	15.9%
% of FP17s for the same patient ID Re-attending between 3 & 9 months - Children	319	409	78.0%	61.5%	60.5%	58.0%
% of FP17s for the same patient ID Re-attending between 3 & 9 months - Adults	159	228	69.7%	52.2%	51.8%	50.5%
% of FP17s for Band 1 Urgent Courses	3	616	0.5%	8.2%	9.5%	9.0%
% of FP17s Relating to Free Repair or Replacements	1	616	0.2%	0.8%	0.7%	0.8%
% of FP17s Relating to Continuations	3	616	0.5%	1.2%	1.0%	1.1%
% of Patients satisfied with the dentistry they have received	2	2	N/A	92.2%	92.1%	91.5%
% of Patients satisfied with the time they had to wait for an appointment	2	2	N/A	89.0%	88.3%	87.9%

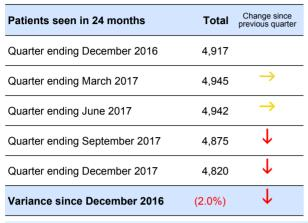


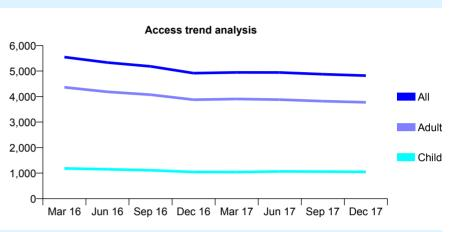
Q65 - Vital Signs At a Glance Contract Report for 644927/0001 - December 2017

Name or company name	MR MR BRICKLEY
Contract type name	GDS Contract
Purpose of contract	General
Contract start date	01/04/2006
Contract end date	_

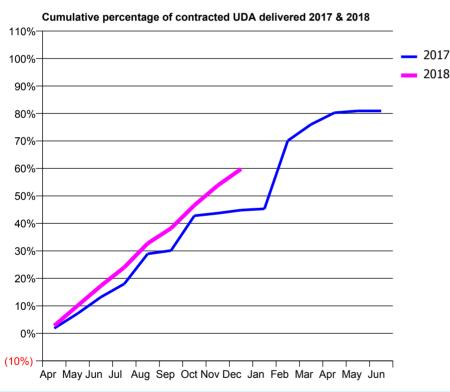
17/18 Contracted general activity (UDA)	15,500
Carry forward general activity (UDA)	0
17/18 Contracted orthodontic activity (UOA)	0
Carry forward orthodontic activity (UOA)	0
Baseline contract value	£400,219.76

ACCESS*





ACTIVITY



	Adjusted Scheduled Acti	ivity (UDA)
Month	2017	2018
April	287	433
May	1,120	1,562
June	2,046	2,685
July	2,793	3,724
August	4,484	5,074
September	4,669	5,925
October	6,632	7,223
November	6,776	8,340
December	6,948	9,268
January	7,023	
February	10,865	_
March	11,787	
April	12,443	
May	12,542	
June	12,543	

COALITI						
	Quantity	Base Number	Contract	AT	Region	England
% of FP17s for the same patient ID Re-attending within 3 months - Children	65	1,049	6.2%	9.7%	11.5%	12.0%
% of FP17s for the same patient ID Re-attending within 3 months - Adults	583	3,854	15.1%	14.3%	15.8%	15.9%
% of FP17s for the same patient ID Re-attending between 3 & 9 months - Children	540	1,049	51.5%	61.5%	60.5%	58.0%
% of FP17s for the same patient ID Re-attending between 3 & 9 months - Adults	1,778	3,854	46.1%	52.2%	51.8%	50.5%
% of FP17s for Band 1 Urgent Courses	439	4,551	9.6%	8.2%	9.5%	9.0%
% of FP17s Relating to Free Repair or Replacements	63	4,551	1.4%	0.8%	0.7%	0.8%
% of FP17s Relating to Continuations	75	4,551	1.6%	1.2%	1.0%	1.1%
% of Patients satisfied with the dentistry they have received	7	7	N/A	92.2%	92.1%	91.5%
% of Patients satisfied with the time they had to wait for an appointment	7	7	N/A	89.0%	88.3%	87.9%

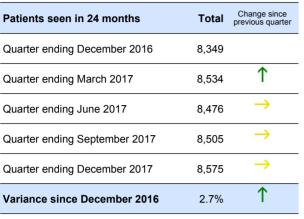


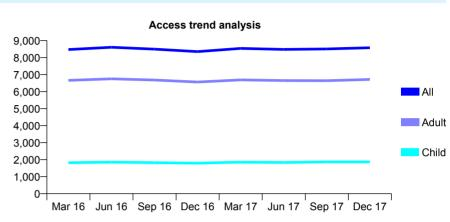
Q65 - Vital Signs At a Glance Contract Report for 644927/0002 - December 2017

Name or company name	MR MR BRICKLEY
Contract type name	GDS Contract
Purpose of contract	General
Contract start date	01/04/2006
Contract end date	_

17/18 Contracted general activity (UDA)	23,942
Carry forward general activity (UDA)	0
17/18 Contracted orthodontic activity (UOA)	0
Carry forward orthodontic activity (UOA)	0
Baseline contract value	£619,063.30

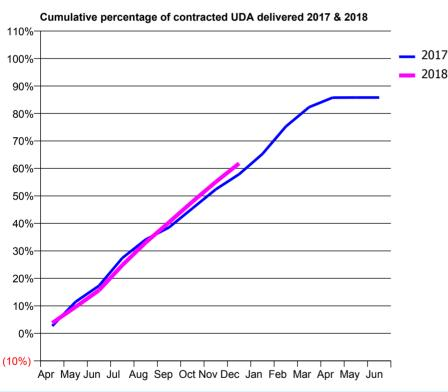
ACCESS*





2017

ACTIVITY



	Adjusted Scheduled Ac	tivity (UDA)
Month	2017	2018
April	642	907
May	2,748	2,305
June	4,147	3,749
July	6,560	5,942
August	8,173	7,913
September	9,228	9,677
October	10,888	11,467
November	12,539	13,187
December	13,860	14,803
January	15,627	
February	18,015	_
March	19,707	
April	20,528	
May	20,541	
June	20,542	

40.12.1						
	Quantity	Base Number	Contract	AT	Region	England
% of FP17s for the same patient ID Re-attending within 3 months - Children	109	2,013	5.4%	9.7%	11.5%	12.0%
% of FP17s for the same patient ID Re-attending within 3 months - Adults	1,270	7,008	18.1%	14.3%	15.8%	15.9%
% of FP17s for the same patient ID Re-attending between 3 & 9 months - Children	1,132	2,013	56.2%	61.5%	60.5%	58.0%
% of FP17s for the same patient ID Re-attending between 3 & 9 months - Adults	2,937	7,008	41.9%	52.2%	51.8%	50.5%
% of FP17s for Band 1 Urgent Courses	1,155	8,620	13.4%	8.2%	9.5%	9.0%
% of FP17s Relating to Free Repair or Replacements	50	8,620	0.6%	0.8%	0.7%	0.8%
% of FP17s Relating to Continuations	108	8,620	1.3%	1.2%	1.0%	1.1%
% of Patients satisfied with the dentistry they have received	32	33	97.0%	92.2%	92.1%	91.5%
% of Patients satisfied with the time they had to wait for an appointment	32	33	97.0%	89.0%	88.3%	87.9%

^{*} This is based on patients treated on this contract for their most recent course of treatment.

Figures in italics indicate the base number of FP17s or Patient Questionnaire responses are less than 100. N/A is shown where the base number of responses is less than 10 during the period. % is calculated as Quantity/Base number*100

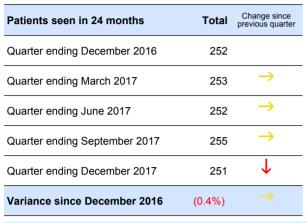


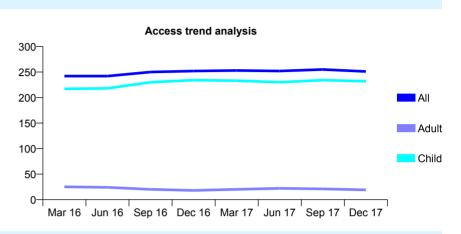
Q65 - Vital Signs At a Glance Contract Report for 677752/0001 - December 2017

Name or company name	MR AJ SHEPHERD
Contract type name	GDS Contract
Purpose of contract	General
Contract start date	01/04/2008
Contract end date	

17/18 Contracted general activity (UDA)	550
Carry forward general activity (UDA)	0
17/18 Contracted orthodontic activity (UOA)	0
Carry forward orthodontic activity (UOA)	0
Baseline contract value	£11.841.87

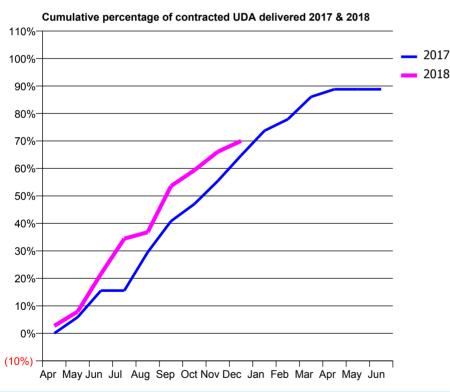
ACCESS*





2017

ACTIVITY



	Adjusted Scheduled A	ctivity (UDA)
Month	2017	2018
April	0	15
May	32	44
June	86	119
July	86	189
August	162	202
September	225	295
October	259	326
November	305	363
December	356	385
January	405	
February	428	
March	473	
April	488	
May	488	
June	488	

Q0/12.1.						
	Quantity	Base Number	Contract	AT	Region	England
% of FP17s for the same patient ID Re-attending within 3 months - Children	23	268	8.6%	9.7%	11.5%	12.0%
% of FP17s for the same patient ID Re-attending within 3 months - Adults	0	0	N/A	14.3%	15.8%	15.9%
% of FP17s for the same patient ID Re-attending between 3 & 9 months - Children	153	268	57.1%	61.5%	60.5%	58.0%
% of FP17s for the same patient ID Re-attending between 3 & 9 months - Adults	0	0	N/A	52.2%	51.8%	50.5%
% of FP17s for Band 1 Urgent Courses	15	255	5.9%	8.2%	9.5%	9.0%
% of FP17s Relating to Free Repair or Replacements	0	255	0.0%	0.8%	0.7%	0.8%
% of FP17s Relating to Continuations	1	255	0.4%	1.2%	1.0%	1.1%
% of Patients satisfied with the dentistry they have received	0	0	N/A	92.2%	92.1%	91.5%
% of Patients satisfied with the time they had to wait for an appointment	0	0	N/A	89.0%	88.3%	87.9%

^{*} This is based on patients treated on this contract for their most recent course of treatment.
Figures in italics indicate the base number of FP17s or Patient Questionnaire responses are less than 100. N/A is shown where the base number of responses is less than 10 during the period. % is calculated as Quantity/Base number*100



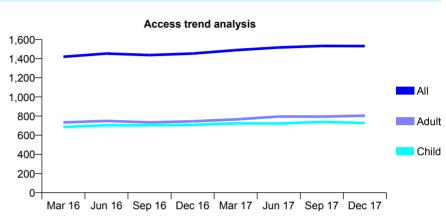
Q65 - Vital Signs At a Glance Contract Report for 678775/0002 - December 2017

Name or company name	MR MS JAMIE
Contract type name	GDS Contract
Purpose of contract	General
Contract start date	01/04/2006
Contract end date	_

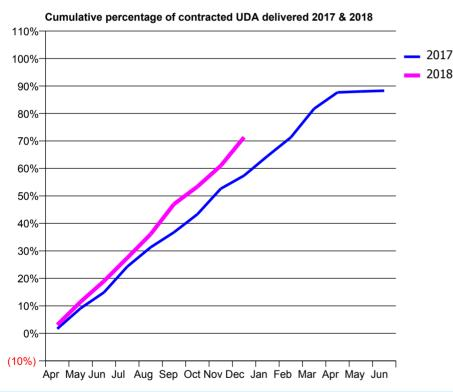
17/18 Contracted general activity (UDA)	5,438
Carry forward general activity (UDA)	0
17/18 Contracted orthodontic activity (UOA)	0
Carry forward orthodontic activity (UOA)	0
Baseline contract value	£108,477.11

ACCESS*





ACTIVITY



	Adjusted Scheduled Activ	ity (UDA)
Month	2017	2018
April	90	168
May	496	625
June	810	1,034
July	1,321	1,494
August	1,703	1,962
September	2,000	2,559
October	2,356	2,902
November	2,862	3,316
December	3,121	3,881
January	3,507	
February	3,877	
March	4,445	
April	4,767	
May	4,786	
June	4,801	

Q0/12.1.						
	Quantity	Base Number	Contract	AT	Region	England
% of FP17s for the same patient ID Re-attending within 3 months - Children	46	722	6.4%	9.7%	11.5%	12.0%
% of FP17s for the same patient ID Re-attending within 3 months - Adults	112	744	15.1%	14.3%	15.8%	15.9%
% of FP17s for the same patient ID Re-attending between 3 & 9 months - Children	395	722	54.7%	61.5%	60.5%	58.0%
% of FP17s for the same patient ID Re-attending between 3 & 9 months - Adults	328	744	44.1%	52.2%	51.8%	50.5%
% of FP17s for Band 1 Urgent Courses	69	1,317	5.2%	8.2%	9.5%	9.0%
% of FP17s Relating to Free Repair or Replacements	5	1,317	0.4%	0.8%	0.7%	0.8%
% of FP17s Relating to Continuations	34	1,317	2.6%	1.2%	1.0%	1.1%
% of Patients satisfied with the dentistry they have received	1	1	N/A	92.2%	92.1%	91.5%
% of Patients satisfied with the time they had to wait for an appointment	0	1	N/A	89.0%	88.3%	87.9%

^{*} This is based on patients treated on this contract for their most recent course of treatment.
Figures in italics indicate the base number of FP17s or Patient Questionnaire responses are less than 100. N/A is shown where the base number of responses is less than 10 during the period. % is calculated as Quantity/Base number*100

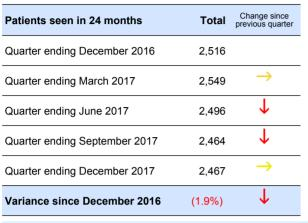


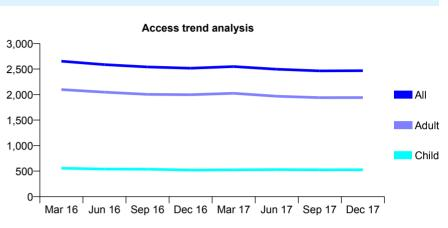
Q65 - Vital Signs At a Glance Contract Report for 679704/0001 - December 2017

Name or company name	MR N ZARGARIAN
Contract type name	GDS Contract
Purpose of contract	General
Contract start date	01/04/2006
Contract end date	

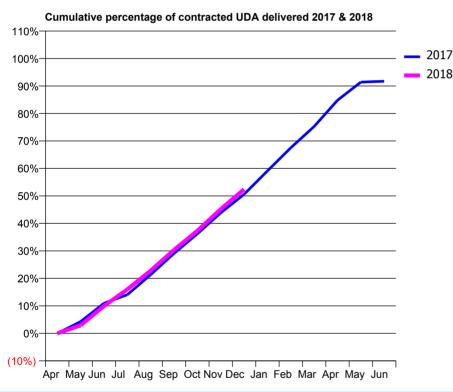
17/18 Contracted general activity (UDA)	8,819
Carry forward general activity (UDA)	0
17/18 Contracted orthodontic activity (UOA)	0
Carry forward orthodontic activity (UOA)	0
Baseline contract value	£205,718.49

ACCESS*





ACTIVITY



	Adjusted Scheduled Activity (UDA)			
Month	2017	2018		
April	0	0		
May	378	258		
June	965	876		
July	1,241	1,412		
August	1,882	2,013		
September	2,564	2,678		
October	3,195	3,293		
November	3,866	3,983		
December	4,461	4,623		
January	5,213			
February	5,955			
March	6,638			
April	7,478			
May	8,060			
June	8,089			

4071211						
	Quantity	Base Number	Contract	AT	Region	England
% of FP17s for the same patient ID Re-attending within 3 months - Children	40	627	6.4%	9.7%	11.5%	12.0%
% of FP17s for the same patient ID Re-attending within 3 months - Adults	341	2,228	15.3%	14.3%	15.8%	15.9%
% of FP17s for the same patient ID Re-attending between 3 & 9 months - Children	389	627	62.0%	61.5%	60.5%	58.0%
% of FP17s for the same patient ID Re-attending between 3 & 9 months - Adults	1,354	2,228	60.8%	52.2%	51.8%	50.5%
% of FP17s for Band 1 Urgent Courses	177	2,263	7.8%	8.2%	9.5%	9.0%
% of FP17s Relating to Free Repair or Replacements	5	2,263	0.2%	0.8%	0.7%	0.8%
% of FP17s Relating to Continuations	41	2,263	1.8%	1.2%	1.0%	1.1%
% of Patients satisfied with the dentistry they have received	6	6	N/A	92.2%	92.1%	91.5%
% of Patients satisfied with the time they had to wait for an appointment	6	6	N/A	89.0%	88.3%	87.9%



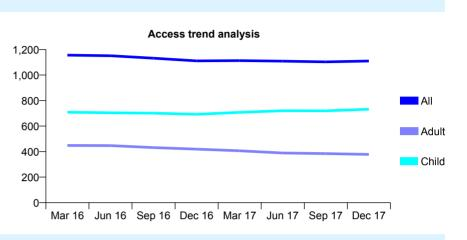
Q65 - Vital Signs At a Glance Contract Report for 682179/0001 - December 2017

Name or company name	MR T RAZAVI
Contract type name	GDS Contract
Purpose of contract	General
Contract start date	09/05/2014
Contract end date	

17/18 Contracted general activity (UDA)	3,300
Carry forward general activity (UDA)	0
17/18 Contracted orthodontic activity (UOA)	0
Carry forward orthodontic activity (UOA)	0
Baseline contract value	£72,225.64

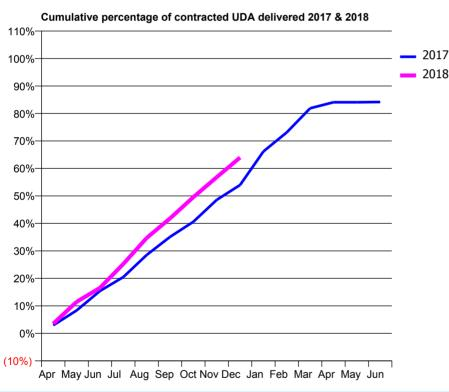
ACCESS*





2017

ACTIVITY



	Adjusted Scheduled Activ	ity (UDA)
Month	2017	2018
April	97	116
May	275	378
June	509	547
July	676	833
August	941	1,146
September	1,158	1,380
October	1,340	1,635
November	1,603	1,875
December	1,781	2,111
January	2,185	
February	2,413	
March	2,702	
April	2,775	
May	2,775	
June	2,778	

Q0712111						
	Quantity	Base Number	Contract	AT	Region	England
% of FP17s for the same patient ID Re-attending within 3 months - Children	69	957	7.2%	9.7%	11.5%	12.0%
% of FP17s for the same patient ID Re-attending within 3 months - Adults	41	318	12.9%	14.3%	15.8%	15.9%
% of FP17s for the same patient ID Re-attending between 3 & 9 months - Children	682	957	71.3%	61.5%	60.5%	58.0%
% of FP17s for the same patient ID Re-attending between 3 & 9 months - Adults	200	318	62.9%	52.2%	51.8%	50.5%
% of FP17s for Band 1 Urgent Courses	70	1,230	5.7%	8.2%	9.5%	9.0%
% of FP17s Relating to Free Repair or Replacements	2	1,230	0.2%	0.8%	0.7%	0.8%
% of FP17s Relating to Continuations	0	1,230	0.0%	1.2%	1.0%	1.1%
% of Patients satisfied with the dentistry they have received	1	1	N/A	92.2%	92.1%	91.5%
% of Patients satisfied with the time they had to wait for an appointment	1	1	N/A	89.0%	88.3%	87.9%



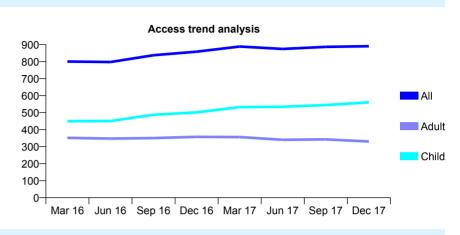
Q65 - Vital Signs At a Glance Contract Report for 715883/0001 - December 2017

Name or company name	MR CP OWEN-ROBERTS
Contract type name	GDS Contract
Purpose of contract	General
Contract start date	01/08/2013
Contract end date	_

17/18 Contracted general activity (UDA)	2,709
Carry forward general activity (UDA)	-54
17/18 Contracted orthodontic activity (UOA)	0
Carry forward orthodontic activity (UOA)	0
Baseline contract value	£82,362.78

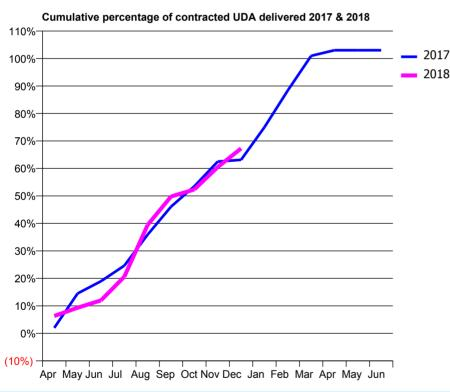
ACCESS*

Patients seen in 24 months	Total	Change since previous quarter
Quarter ending December 2016	858	
Quarter ending March 2017	888	1
Quarter ending June 2017	874	1
Quarter ending September 2017	886	\rightarrow
Quarter ending December 2017	890	\rightarrow
Variance since December 2016	3.7%	1



2017

ACTIVITY



	Adjusted Scheduled Activ	vity (UDA)
Month	2017	2018
April	54	171
May	394	253
June	514	325
July	668	558
August	973	1,069
September	1,249	1,348
October	1,450	1,418
November	1,693	1,638
December	1,710	1,823
January	2,032	
February	2,394	
March	2,735	
April	2,790	
May	2,790	
June	2,790	

QUALITY

Q0/12.1.						
	Quantity	Base Number	Contract	AT	Region	England
% of FP17s for the same patient ID Re-attending within 3 months - Children	35	641	5.5%	9.7%	11.5%	12.0%
% of FP17s for the same patient ID Re-attending within 3 months - Adults	61	323	18.9%	14.3%	15.8%	15.9%
% of FP17s for the same patient ID Re-attending between 3 & 9 months - Children	419	641	65.4%	61.5%	60.5%	58.0%
% of FP17s for the same patient ID Re-attending between 3 & 9 months - Adults	170	323	52.6%	52.2%	51.8%	50.5%
% of FP17s for Band 1 Urgent Courses	42	929	4.5%	8.2%	9.5%	9.0%
% of FP17s Relating to Free Repair or Replacements	0	929	0.0%	0.8%	0.7%	0.8%
% of FP17s Relating to Continuations	0	929	0.0%	1.2%	1.0%	1.1%
% of Patients satisfied with the dentistry they have received	2	2	N/A	92.2%	92.1%	91.5%
% of Patients satisfied with the time they had to wait for an appointment	2	2	N/A	89.0%	88.3%	87.9%

* This is based on patients treated on this contract for their most recent course of treatment.
Figures in italics indicate the base number of FP17s or Patient Questionnaire responses are less than 100. N/A is shown where the base number of responses is less than 10 during the period. % is calculated as Quantity/Base number*100

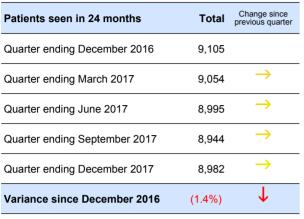


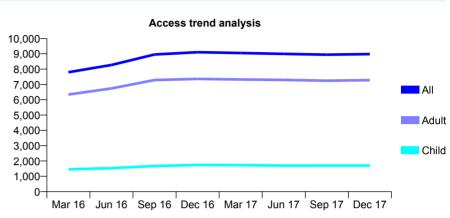
Q65 - Vital Signs At a Glance Contract Report for 760285/0001 - December 2017

Name or company name	MR PS WILTSHIRE
Contract type name	GDS Contract
Purpose of contract	General
Contract start date	01/04/2006
Contract end date	

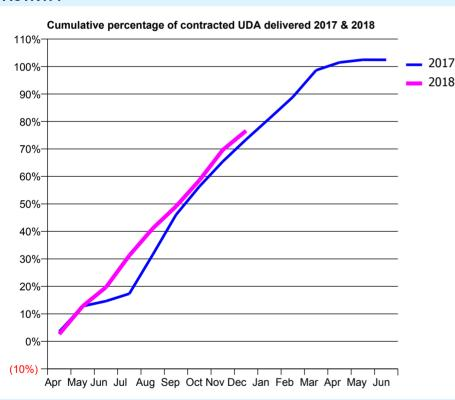
17/18 Contracted general activity (UDA)	24,932
Carry forward general activity (UDA)	-499
17/18 Contracted orthodontic activity (UOA)	0
Carry forward orthodontic activity (UOA)	0
Baseline contract value	£520,407.29

ACCESS*





ACTIVITY



	Adjusted Scheduled A	ctivity (UDA)
Month	2017	2018
April	881	656
May	3,190	3,188
June	3,652	4,912
July	4,321	7,789
August	7,852	10,241
September	11,479	12,241
October	14,044	14,610
November	16,306	17,364
December	18,310	19,106
January	20,216	
February	22,162	
March	24,593	
April	25,298	
May	25,538	
June	25,538	

QUALITY

40/12/1						
	Quantity	Base Number	Contract	AT	Region	England
% of FP17s for the same patient ID Re-attending within 3 months - Children	96	1,734	5.5%	9.7%	11.5%	12.0%
% of FP17s for the same patient ID Re-attending within 3 months - Adults	976	7,764	12.6%	14.3%	15.8%	15.9%
% of FP17s for the same patient ID Re-attending between 3 & 9 months - Children	1,075	1,734	62.0%	61.5%	60.5%	58.0%
% of FP17s for the same patient ID Re-attending between 3 & 9 months - Adults	4,087	7,764	52.6%	52.2%	51.8%	50.5%
% of FP17s for Band 1 Urgent Courses	545	8,970	6.1%	8.2%	9.5%	9.0%
% of FP17s Relating to Free Repair or Replacements	89	8,970	1.0%	0.8%	0.7%	0.8%
% of FP17s Relating to Continuations	70	8,970	0.8%	1.2%	1.0%	1.1%
% of Patients satisfied with the dentistry they have received	22	26	84.6%	92.2%	92.1%	91.5%
% of Patients satisfied with the time they had to wait for an appointment	25	26	96.2%	89.0%	88.3%	87.9%

* This is based on patients treated on this contract for their most recent course of treatment.
Figures in italics indicate the base number of FP17s or Patient Questionnaire responses are less than 100. N/A is shown where the base number of responses is less than 10 during the period. % is calculated as Quantity/Base number*100

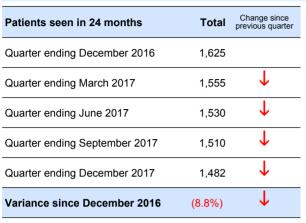


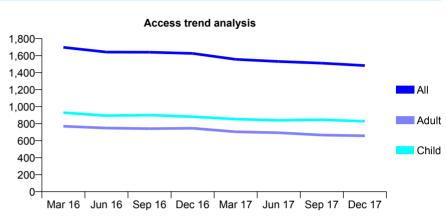
Q65 - Vital Signs At a Glance Contract Report for 762903/0001 - December 2017

Name or company name	MR CR BRANN
Contract type name	GDS Contract
Purpose of contract	General
Contract start date	01/02/2007
Contract end date	

17/18 Contracted general activity (UDA)	5,865
Carry forward general activity (UDA)	0
17/18 Contracted orthodontic activity (UOA)	0
Carry forward orthodontic activity (UOA)	0
Baseline contract value	£131,848.43

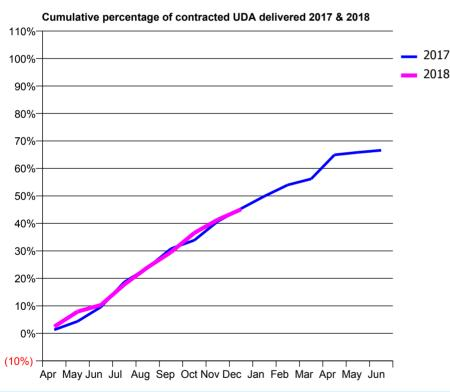
ACCESS*





2017

ACTIVITY



	Adjusted Scheduled Ad	ctivity (UDA)
Month	2017	2018
April	76	144
May	257	464
June	563	605
July	1,095	1,043
August	1,399	1,410
September	1,808	1,733
October	1,988	2,144
November	2,388	2,426
December	2,662	2,647
January	2,927	
February	3,167	_
March	3,295	
April	3,810	
May	3,862	
June	3,906	

40712111						
	Quantity	Base Number	Contract	AT	Region	England
% of FP17s for the same patient ID Re-attending within 3 months - Children	119	1,267	9.4%	9.7%	11.5%	12.0%
% of FP17s for the same patient ID Re-attending within 3 months - Adults	89	600	14.8%	14.3%	15.8%	15.9%
% of FP17s for the same patient ID Re-attending between 3 & 9 months - Children	919	1,267	72.5%	61.5%	60.5%	58.0%
% of FP17s for the same patient ID Re-attending between 3 & 9 months - Adults	357	600	59.5%	52.2%	51.8%	50.5%
% of FP17s for Band 1 Urgent Courses	67	1,543	4.3%	8.2%	9.5%	9.0%
% of FP17s Relating to Free Repair or Replacements	3	1,543	0.2%	0.8%	0.7%	0.8%
% of FP17s Relating to Continuations	27	1,543	1.7%	1.2%	1.0%	1.1%
% of Patients satisfied with the dentistry they have received	3	3	N/A	92.2%	92.1%	91.5%
% of Patients satisfied with the time they had to wait for an appointment	3	3	N/A	89.0%	88.3%	87.9%



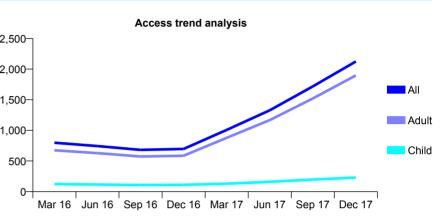
Q65 - Vital Signs At a Glance Contract Report for 765864/0001 - December 2017

Name or company name	Mr T Razavi
Contract type name	GDS Contract
Purpose of contract	General
Contract start date	01/04/2006
Contract end date	

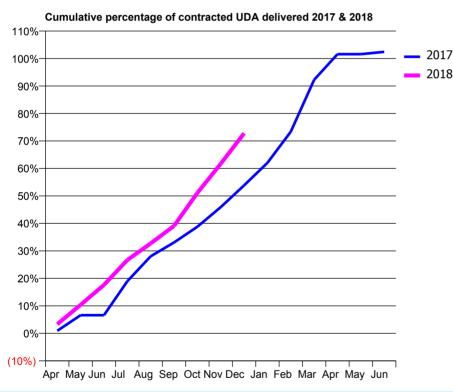
17/18 Contracted general activity (UDA)	5,998
Carry forward general activity (UDA)	-70
17/18 Contracted orthodontic activity (UOA)	0
Carry forward orthodontic activity (UOA)	0
Baseline contract value	£168,578.67

ACCESS*





ACTIVITY



	Adjusted Scheduled Acti	vity (UDA)
Month	2017	2018
April	33	200
May	232	624
June	232	1,057
July	664	1,601
August	981	1,963
September	1,157	2,346
October	1,358	3,065
November	1,607	3,700
December	1,884	4,366
January	2,171	
February	2,568	_
March	3,229	
April	3,555	
May	3,555	
June	3,584	

Q0/12.1.						
	Quantity	Base Number	Contract	AT	Region	England
% of FP17s for the same patient ID Re-attending within 3 months - Children	21	263	8.0%	9.7%	11.5%	12.0%
% of FP17s for the same patient ID Re-attending within 3 months - Adults	294	2,166	13.6%	14.3%	15.8%	15.9%
% of FP17s for the same patient ID Re-attending between 3 & 9 months - Children	108	263	41.1%	61.5%	60.5%	58.0%
% of FP17s for the same patient ID Re-attending between 3 & 9 months - Adults	598	2,166	27.6%	52.2%	51.8%	50.5%
% of FP17s for Band 1 Urgent Courses	378	2,308	16.4%	8.2%	9.5%	9.0%
% of FP17s Relating to Free Repair or Replacements	23	2,308	1.0%	0.8%	0.7%	0.8%
% of FP17s Relating to Continuations	15	2,308	0.6%	1.2%	1.0%	1.1%
% of Patients satisfied with the dentistry they have received	3	3	N/A	92.2%	92.1%	91.5%
% of Patients satisfied with the time they had to wait for an appointment	3	3	N/A	89.0%	88.3%	87.9%



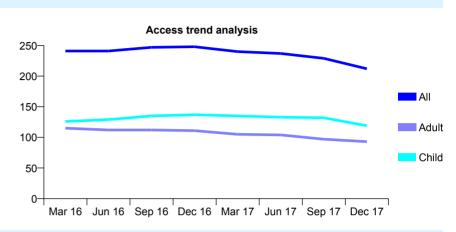
Q65 - Vital Signs At a Glance Contract Report for 770574/0001 - December 2017

Name or company name	MR MJ OVERTON-FOX
Contract type name	GDS Contract
Purpose of contract	General
Contract start date	01/04/2006
Contract end date	

17/18 Contracted general activity (UDA)	770
Carry forward general activity (UDA)	0
17/18 Contracted orthodontic activity (UOA)	0
Carry forward orthodontic activity (UOA)	0
Baseline contract value	£17,648.45

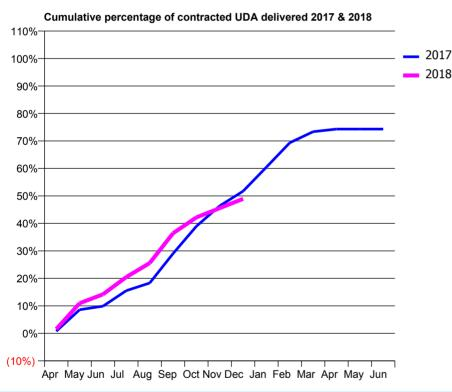
ACCESS*

Patients seen in 24 months	Total	Change since previous quarter
Quarter ending December 2016	248	
Quarter ending March 2017	240	1
Quarter ending June 2017	237	→
Quarter ending September 2017	229	→
Quarter ending December 2017	212	→
Variance since December 2016	(14.5%)	\



2017

ACTIVITY



Adjusted Scheduled Activity (UDA)			
Month	2017	2018	
April	6	12	
May	66	84	
June	76	109	
July	120	158	
August	141	197	
September	223	280	
October	300	325	
November	357	351	
December	398	377	
January	466		
February	534		
March	565		
April	572		
May	572		
June	572		

Q0/12.1.						
	Quantity	Base Number	Contract	AT	Region	England
% of FP17s for the same patient ID Re-attending within 3 months - Children	5	142	3.5%	9.7%	11.5%	12.0%
% of FP17s for the same patient ID Re-attending within 3 months - Adults	16	79	20.3%	14.3%	15.8%	15.9%
% of FP17s for the same patient ID Re-attending between 3 & 9 months - Children	90	142	63.4%	61.5%	60.5%	58.0%
% of FP17s for the same patient ID Re-attending between 3 & 9 months - Adults	42	79	53.2%	52.2%	51.8%	50.5%
% of FP17s for Band 1 Urgent Courses	9	214	4.2%	8.2%	9.5%	9.0%
% of FP17s Relating to Free Repair or Replacements	0	214	0.0%	0.8%	0.7%	0.8%
% of FP17s Relating to Continuations	0	214	0.0%	1.2%	1.0%	1.1%
% of Patients satisfied with the dentistry they have received	2	2	N/A	92.2%	92.1%	91.5%
% of Patients satisfied with the time they had to wait for an appointment	2	2	N/A	89.0%	88.3%	87.9%



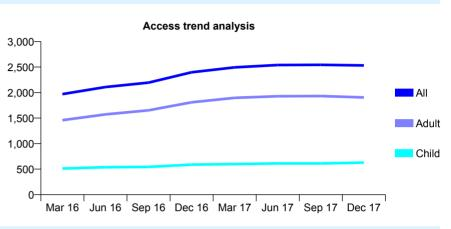
Q65 - Vital Signs At a Glance Contract Report for 787442/0001 - December 2017

Name or company name	MR J SKVARKA
Contract type name	GDS Contract
Purpose of contract	General
Contract start date	01/04/2006
Contract end date	_

17/18 Contracted general activity (UDA)	5,997
Carry forward general activity (UDA)	-30
17/18 Contracted orthodontic activity (UOA)	0
Carry forward orthodontic activity (UOA)	0
Baseline contract value	£143,327.09

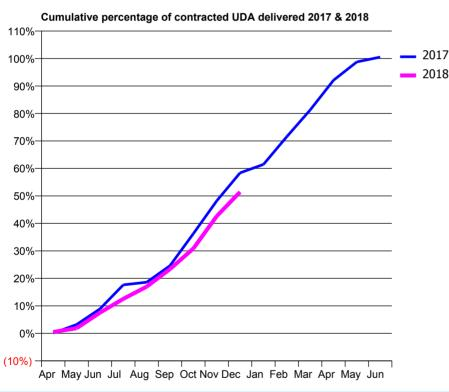
ACCESS*





2017

ACTIVITY



Adjusted Scheduled Activity (UDA)			
Month	2017	2018	
April	6	30	
May	192	112	
June	535	452	
July	1,058	753	
August	1,116	1,020	
September	1,478	1,402	
October	2,176	1,852	
November	2,891	2,558	
December	3,502	3,084	
January	3,686		
February	4,290		
March	4,873		
April	5,523		
May	5,922		
June	6,027		

Q0/12.1.						
	Quantity	Base Number	Contract	AT	Region	England
% of FP17s for the same patient ID Re-attending within 3 months - Children	26	496	5.2%	9.7%	11.5%	12.0%
% of FP17s for the same patient ID Re-attending within 3 months - Adults	88	1,324	6.6%	14.3%	15.8%	15.9%
% of FP17s for the same patient ID Re-attending between 3 & 9 months - Children	213	496	42.9%	61.5%	60.5%	58.0%
% of FP17s for the same patient ID Re-attending between 3 & 9 months - Adults	575	1,324	43.4%	52.2%	51.8%	50.5%
% of FP17s for Band 1 Urgent Courses	104	1,347	7.7%	8.2%	9.5%	9.0%
% of FP17s Relating to Free Repair or Replacements	3	1,347	0.2%	0.8%	0.7%	0.8%
% of FP17s Relating to Continuations	1	1,347	0.1%	1.2%	1.0%	1.1%
% of Patients satisfied with the dentistry they have received	4	4	N/A	92.2%	92.1%	91.5%
% of Patients satisfied with the time they had to wait for an appointment	4	4	N/A	89.0%	88.3%	87.9%

^{*} This is based on patients treated on this contract for their most recent course of treatment.
Figures in italics indicate the base number of FP17s or Patient Questionnaire responses are less than 100. N/A is shown where the base number of responses is less than 10 during the period. % is calculated as Quantity/Base number*100



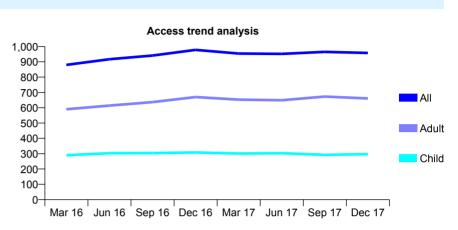
Q65 - Vital Signs At a Glance Contract Report for 804703/0001 - December 2017

Name or company name	MR LM COSTELLO
Contract type name	GDS Contract
Purpose of contract	General
Contract start date	01/04/2006
Contract end date	

17/18 Contracted general activity (UDA)	2,817
Carry forward general activity (UDA)	0
17/18 Contracted orthodontic activity (UOA)	0
Carry forward orthodontic activity (UOA)	0
Baseline contract value	£70,590.41

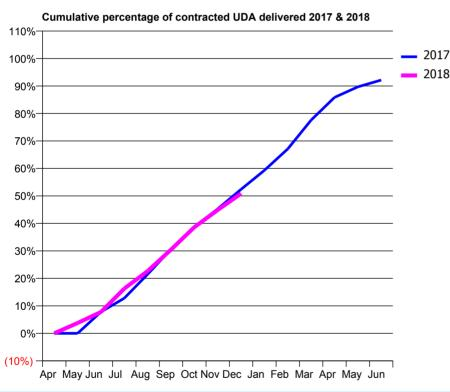
ACCESS*

Patients seen in 24 months	Total	Change since previous quarter
Quarter ending December 2016	978	
Quarter ending March 2017	954	1
Quarter ending June 2017	952	\rightarrow
Quarter ending September 2017	965	\rightarrow
Quarter ending December 2017	958	\rightarrow
Variance since December 2016	(2.0%)	Ţ



2017

ACTIVITY



	Adjusted Scheduled Activ	ity (UDA)
Month	2017	2018
April	0	0
May	0	106
June	220	219
July	360	459
August	606	639
September	862	859
October	1,091	1,089
November	1,276	1,264
December	1,476	1,432
January	1,671	
February	1,890	
March	2,186	
April	2,418	
May	2,526	
June	2,596	

Q0/12.1.						
	Quantity	Base Number	Contract	AT	Region	England
% of FP17s for the same patient ID Re-attending within 3 months - Children	7	274	2.6%	9.7%	11.5%	12.0%
% of FP17s for the same patient ID Re-attending within 3 months - Adults	44	588	7.5%	14.3%	15.8%	15.9%
% of FP17s for the same patient ID Re-attending between 3 & 9 months - Children	183	274	66.8%	61.5%	60.5%	58.0%
% of FP17s for the same patient ID Re-attending between 3 & 9 months - Adults	326	588	55.4%	52.2%	51.8%	50.5%
% of FP17s for Band 1 Urgent Courses	37	727	5.1%	8.2%	9.5%	9.0%
% of FP17s Relating to Free Repair or Replacements	1	727	0.1%	0.8%	0.7%	0.8%
% of FP17s Relating to Continuations	0	727	0.0%	1.2%	1.0%	1.1%
% of Patients satisfied with the dentistry they have received	0	0	N/A	92.2%	92.1%	91.5%
% of Patients satisfied with the time they had to wait for an appointment	0	0	N/A	89.0%	88.3%	87.9%

^{*} This is based on patients treated on this contract for their most recent course of treatment.
Figures in italics indicate the base number of FP17s or Patient Questionnaire responses are less than 100. N/A is shown where the base number of responses is less than 10 during the period. % is calculated as Quantity/Base number*100



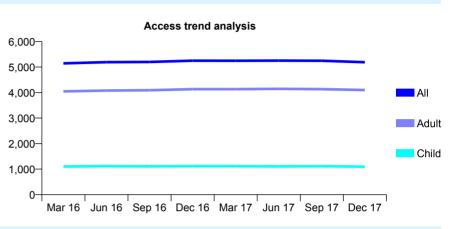
Q65 - Vital Signs At a Glance Contract Report for 807982/0001 - December 2017

Name or company name	MR MA WILCOX
Contract type name	GDS Contract
Purpose of contract	General
Contract start date	01/04/2006
Contract end date	

17/18 Contracted general activity (UDA)	15,918
Carry forward general activity (UDA)	-312
17/18 Contracted orthodontic activity (UOA)	0
Carry forward orthodontic activity (UOA)	0
Baseline contract value	£365,499.56

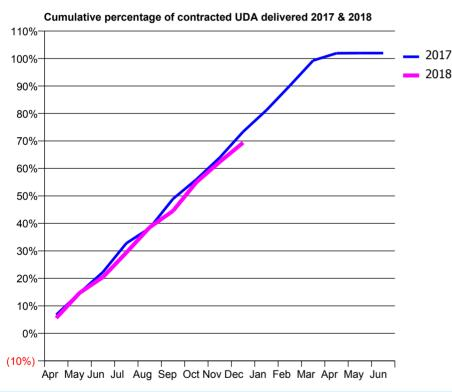
ACCESS*





2017

ACTIVITY



	Adjusted Scheduled Ad	tivity (UDA)
Month	2017	2018
April	1,077	892
May	2,344	2,348
June	3,552	3,259
July	5,217	4,676
August	6,097	6,139
September	7,789	7,095
October	8,913	8,751
November	10,179	9,928
December	11,677	11,042
January	12,923	
February	14,342	
March	15,800	
April	16,223	
May	16,230	
June	16,230	

Q0/12/11						
	Quantity	Base Number	Contract	AT	Region	England
% of FP17s for the same patient ID Re-attending within 3 months - Children	76	994	7.6%	9.7%	11.5%	12.0%
% of FP17s for the same patient ID Re-attending within 3 months - Adults	479	3,915	12.2%	14.3%	15.8%	15.9%
% of FP17s for the same patient ID Re-attending between 3 & 9 months - Children	453	994	45.6%	61.5%	60.5%	58.0%
% of FP17s for the same patient ID Re-attending between 3 & 9 months - Adults	1,920	3,915	49.0%	52.2%	51.8%	50.5%
% of FP17s for Band 1 Urgent Courses	93	4,732	2.0%	8.2%	9.5%	9.0%
% of FP17s Relating to Free Repair or Replacements	97	4,732	2.0%	0.8%	0.7%	0.8%
% of FP17s Relating to Continuations	79	4,732	1.7%	1.2%	1.0%	1.1%
% of Patients satisfied with the dentistry they have received	6	7	N/A	92.2%	92.1%	91.5%
% of Patients satisfied with the time they had to wait for an appointment	7	7	N/A	89.0%	88.3%	87.9%

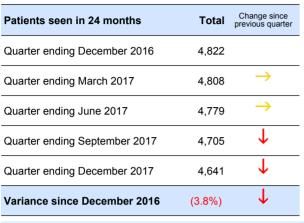


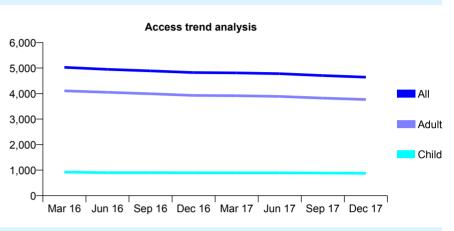
Q65 - Vital Signs At a Glance Contract Report for 813893/0001 - December 2017

Name or company name	MR P MARFFY
Contract type name	GDS Contract
Purpose of contract	General
Contract start date	01/04/2006
Contract end date	

17/18 Contracted general activity (UDA)	13,482
Carry forward general activity (UDA)	0
17/18 Contracted orthodontic activity (UOA)	0
Carry forward orthodontic activity (UOA)	0
Baseline contract value	£306,365.78

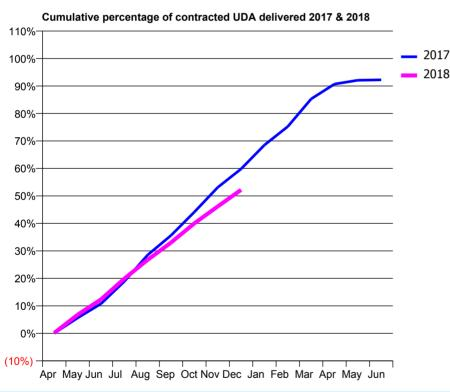
ACCESS*





2017

ACTIVITY



	Adjusted Scheduled Activ	ity (UDA)
Month	2017	2018
April	4	21
May	757	914
June	1,452	1,662
July	2,546	2,685
August	3,845	3,607
September	4,805	4,454
October	5,954	5,395
November	7,161	6,226
December	8,067	7,038
January	9,236	
February	10,145	
March	11,498	
April	12,229	
May	12,415	
June	12,433	

40712111						
	Quantity	Base Number	Contract	AT	Region	England
% of FP17s for the same patient ID Re-attending within 3 months - Children	63	696	9.1%	9.7%	11.5%	12.0%
% of FP17s for the same patient ID Re-attending within 3 months - Adults	574	3,077	18.7%	14.3%	15.8%	15.9%
% of FP17s for the same patient ID Re-attending between 3 & 9 months - Children	215	696	30.9%	61.5%	60.5%	58.0%
% of FP17s for the same patient ID Re-attending between 3 & 9 months - Adults	888	3,077	28.9%	52.2%	51.8%	50.5%
% of FP17s for Band 1 Urgent Courses	301	3,386	8.9%	8.2%	9.5%	9.0%
% of FP17s Relating to Free Repair or Replacements	28	3,386	0.8%	0.8%	0.7%	0.8%
% of FP17s Relating to Continuations	69	3,386	2.0%	1.2%	1.0%	1.1%
% of Patients satisfied with the dentistry they have received	10	11	90.9%	92.2%	92.1%	91.5%
% of Patients satisfied with the time they had to wait for an appointment	11	11	100.0%	89.0%	88.3%	87.9%

^{*} This is based on patients treated on this contract for their most recent course of treatment.
Figures in italics indicate the base number of FP17s or Patient Questionnaire responses are less than 100. N/A is shown where the base number of responses is less than 10 during the period. % is calculated as Quantity/Base number*100



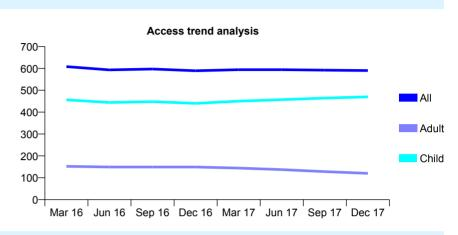
Q65 - Vital Signs At a Glance Contract Report for 825441/0001 - December 2017

Name or company name	MISS AL WHITBY
Contract type name	GDS Contract
Purpose of contract	General
Contract start date	01/04/2006
Contract end date	

17/18 Contracted general activity (UDA)	1,300
Carry forward general activity (UDA)	11
17/18 Contracted orthodontic activity (UOA)	0
Carry forward orthodontic activity (UOA)	0
Baseline contract value	£30.181.95

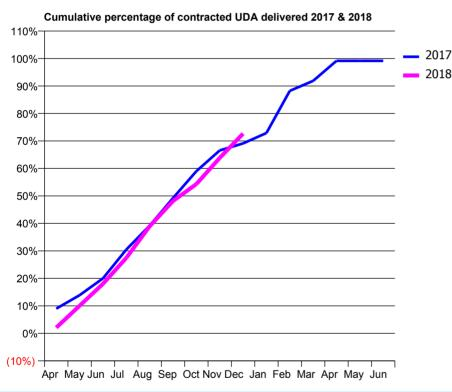
ACCESS*

Patients seen in 24 months	Total	Change since previous quarter	
Quarter ending December 2016	589		
Quarter ending March 2017	594	\rightarrow	
Quarter ending June 2017	594	\rightarrow	
Quarter ending September 2017	592	\rightarrow	
Quarter ending December 2017	590	\rightarrow	
Variance since December 2016	0.2%	\rightarrow	



2017

ACTIVITY



Adjusted Scheduled Activity (UDA)						
2017	2018					
117	27					
181	131					
260	234					
396	357					
510	506					
640	626					
767	706					
865	830					
898	945					
947						
1,147						
1,194						
1,289						
1,289						
1,289						
	2017 117 181 260 396 510 640 767 865 898 947 1,147 1,194 1,289 1,289					

Quantity	Base Number	Contract	AT	Region	England
39	580	6.7%	9.7%	11.5%	12.0%
25	107	23.4%	14.3%	15.8%	15.9%
349	580	60.2%	61.5%	60.5%	58.0%
60	107	56.1%	52.2%	51.8%	50.5%
23	617	3.7%	8.2%	9.5%	9.0%
0	617	0.0%	0.8%	0.7%	0.8%
0	617	0.0%	1.2%	1.0%	1.1%
2	2	N/A	92.2%	92.1%	91.5%
2	2	N/A	89.0%	88.3%	87.9%
	39 25 349 60 23 0	39 580 25 107 349 580 60 107 23 617 0 617 0 617 2 2	39 580 6.7% 25 107 23.4% 349 580 60.2% 60 107 56.1% 23 617 3.7% 0 617 0.0% 0 617 0.0% 2 2 N/A	39 580 6.7% 9.7% 25 107 23.4% 14.3% 349 580 60.2% 61.5% 60 107 56.1% 52.2% 23 617 3.7% 8.2% 0 617 0.0% 0.8% 0 617 0.0% 1.2% 2 2 N/A 92.2%	39 580 6.7% 9.7% 11.5% 25 107 23.4% 14.3% 15.8% 349 580 60.2% 61.5% 60.5% 60 107 56.1% 52.2% 51.8% 23 617 3.7% 8.2% 9.5% 0 617 0.0% 0.8% 0.7% 0 617 0.0% 1.2% 1.0% 2 2 N/A 92.2% 92.1%



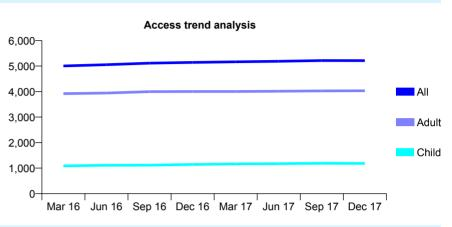
Q65 - Vital Signs At a Glance Contract Report for 836133/0001 - December 2017

Name or company name	MRS LA BARNES
Contract type name	GDS Contract
Purpose of contract	General and Orthodontic
Contract start date	01/06/2013
Contract end date	

17/18 Contracted general activity (UDA)	13,500
Carry forward general activity (UDA)	-16
17/18 Contracted orthodontic activity (UOA)	500
Carry forward orthodontic activity (UOA)	0
Baseline contract value	£337,799.16

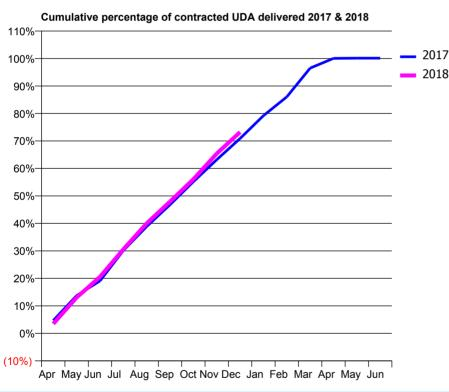
ACCESS*





2017

ACTIVITY



	Adjusted Scheduled Acti	vity (UDA)
Month	2017	2018
April	632	469
May	1,854	1,759
June	2,576	2,776
July	4,065	4,126
August	5,247	5,401
September	6,319	6,472
October	7,448	7,570
November	8,528	8,829
December	9,572	9,885
January	10,691	
February	11,617	
March	13,028	
April	13,504	
May	13,514	
June	13,516	

40712111						
	Quantity	Base Number	Contract	AT	Region	England
% of FP17s for the same patient ID Re-attending within 3 months - Children	151	1,575	9.6%	9.7%	11.5%	12.0%
% of FP17s for the same patient ID Re-attending within 3 months - Adults	625	4,629	13.5%	14.3%	15.8%	15.9%
% of FP17s for the same patient ID Re-attending between 3 & 9 months - Children	1,130	1,575	71.7%	61.5%	60.5%	58.0%
% of FP17s for the same patient ID Re-attending between 3 & 9 months - Adults	2,730	4,629	59.0%	52.2%	51.8%	50.5%
% of FP17s for Band 1 Urgent Courses	358	5,858	6.1%	8.2%	9.5%	9.0%
% of FP17s Relating to Free Repair or Replacements	50	5,858	0.9%	0.8%	0.7%	0.8%
% of FP17s Relating to Continuations	31	5,858	0.5%	1.2%	1.0%	1.1%
% of Patients satisfied with the dentistry they have received	15	15	100.0%	92.2%	92.1%	91.5%
% of Patients satisfied with the time they had to wait for an appointment	15	15	100.0%	89.0%	88.3%	87.9%

^{*} This is based on patients treated on this contract for their most recent course of treatment.
Figures in italics indicate the base number of FP17s or Patient Questionnaire responses are less than 100. N/A is shown where the base number of responses is less than 10 during the period. % is calculated as Quantity/Base number*100

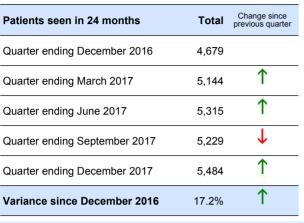


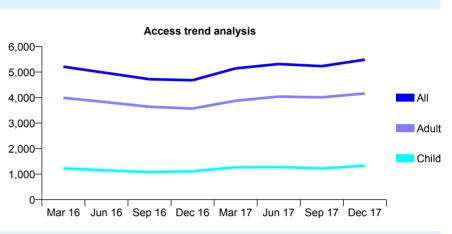
Q65 - Vital Signs At a Glance Contract Report for 840289/0002 - December 2017

Name or company name	MR AM HOUSE
Contract type name	GDS Contract
Purpose of contract	General
Contract start date	01/04/2007
Contract end date	

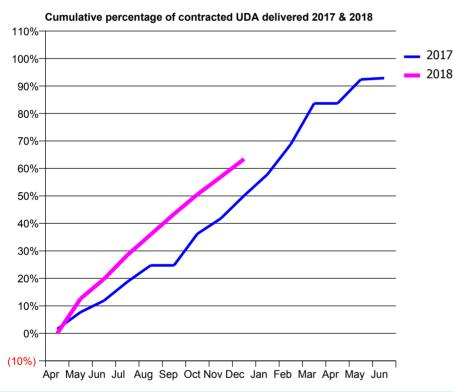
17/18 Contracted general activity (UDA)	12,686
Carry forward general activity (UDA)	0
17/18 Contracted orthodontic activity (UOA)	0
Carry forward orthodontic activity (UOA)	0
Baseline contract value	£266,796.51

ACCESS*





ACTIVITY



	Adjusted Scheduled Activ	ity (UDA)
Month	2017	2018
April	198	0
May	982	1,605
June	1,509	2,507
July	2,379	3,610
August	3,138	4,560
September	3,138	5,510
October	4,596	6,411
November	5,299	7,220
December	6,357	8,047
January	7,338	
February	8,730	
March	10,612	
April	10,612	
May	11,719	
June	11,780	

Q0/12.1.						
	Quantity	Base Number	Contract	AT	Region	England
% of FP17s for the same patient ID Re-attending within 3 months - Children	97	1,477	6.6%	9.7%	11.5%	12.0%
% of FP17s for the same patient ID Re-attending within 3 months - Adults	536	4,214	12.7%	14.3%	15.8%	15.9%
% of FP17s for the same patient ID Re-attending between 3 & 9 months - Children	734	1,477	49.7%	61.5%	60.5%	58.0%
% of FP17s for the same patient ID Re-attending between 3 & 9 months - Adults	1,707	4,214	40.5%	52.2%	51.8%	50.5%
% of FP17s for Band 1 Urgent Courses	319	4,277	7.5%	8.2%	9.5%	9.0%
% of FP17s Relating to Free Repair or Replacements	43	4,277	1.0%	0.8%	0.7%	0.8%
% of FP17s Relating to Continuations	30	4,277	0.7%	1.2%	1.0%	1.1%
% of Patients satisfied with the dentistry they have received	7	8	N/A	92.2%	92.1%	91.5%
% of Patients satisfied with the time they had to wait for an appointment	7	8	N/A	89.0%	88.3%	87.9%

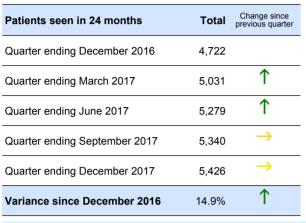


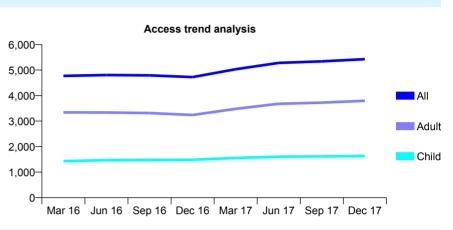
Q65 - Vital Signs At a Glance Contract Report for 843342/0001 - December 2017

Name or company name	MISS IR BORMANN
Contract type name	GDS Contract
Purpose of contract	General
Contract start date	01/04/2006
Contract end date	

17/18 Contracted general activity (UDA)	10,022
Carry forward general activity (UDA)	-5
17/18 Contracted orthodontic activity (UOA)	0
Carry forward orthodontic activity (UOA)	0
Baseline contract value	£269,398.87

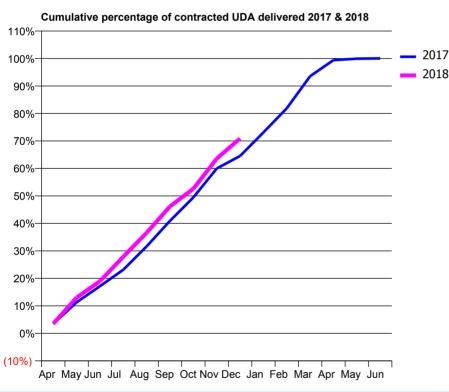
ACCESS*





2017

ACTIVITY



	Adjusted Scheduled Activ	vity (UDA)
Month	2017	2018
April	346	350
May	1,135	1,304
June	1,722	1,903
July	2,321	2,795
August	3,173	3,670
September	4,105	4,631
October	4,958	5,272
November	6,011	6,372
December	6,468	7,109
January	7,326	
February	8,207	_
March	9,376	
April	9,962	
May	10,013	
June	10,027	

40712111						
	Quantity	Base Number	Contract	AT	Region	England
% of FP17s for the same patient ID Re-attending within 3 months - Children	82	1,727	4.7%	9.7%	11.5%	12.0%
% of FP17s for the same patient ID Re-attending within 3 months - Adults	344	3,216	10.7%	14.3%	15.8%	15.9%
% of FP17s for the same patient ID Re-attending between 3 & 9 months - Children	1,041	1,727	60.3%	61.5%	60.5%	58.0%
% of FP17s for the same patient ID Re-attending between 3 & 9 months - Adults	1,342	3,216	41.7%	52.2%	51.8%	50.5%
% of FP17s for Band 1 Urgent Courses	174	4,059	4.3%	8.2%	9.5%	9.0%
% of FP17s Relating to Free Repair or Replacements	19	4,059	0.5%	0.8%	0.7%	0.8%
% of FP17s Relating to Continuations	8	4,059	0.2%	1.2%	1.0%	1.1%
% of Patients satisfied with the dentistry they have received	4	4	N/A	92.2%	92.1%	91.5%
% of Patients satisfied with the time they had to wait for an appointment	4	4	N/A	89.0%	88.3%	87.9%

^{*} This is based on patients treated on this contract for their most recent course of treatment.
Figures in italics indicate the base number of FP17s or Patient Questionnaire responses are less than 100. N/A is shown where the base number of responses is less than 10 during the period. % is calculated as Quantity/Base number*100



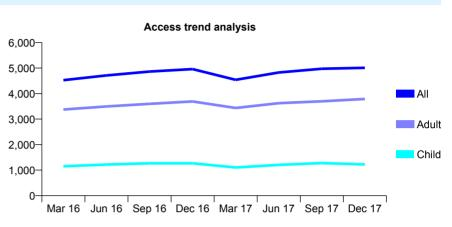
Q65 - Vital Signs At a Glance Contract Report for 858471/0001 - December 2017

Name or company name	MR TS WESTCOTT
Contract type name	GDS Contract
Purpose of contract	General
Contract start date	01/04/2007
Contract end date	

17/18 Contracted general activity (UDA)	11,204
Carry forward general activity (UDA)	342
17/18 Contracted orthodontic activity (UOA)	0
Carry forward orthodontic activity (UOA)	0
Baseline contract value	£255,548.65

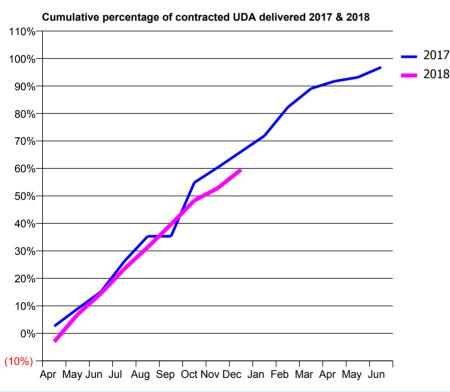
ACCESS*





2017

ACTIVITY



	Adjusted Scheduled Acti	ivity (UDA)
Month	2017	2018
April	279	-342
May	961	774
June	1,621	1,628
July	2,804	2,632
August	3,781	3,508
September	3,781	4,443
October	5,875	5,418
November	6,459	5,921
December	7,078	6,676
January	7,691	
February	8,805	
March	9,534	
April	9,817	
May	9,970	
June	10,362	

Q0712111						
	Quantity	Base Number	Contract	AT	Region	England
% of FP17s for the same patient ID Re-attending within 3 months - Children	76	1,419	5.4%	9.7%	11.5%	12.0%
% of FP17s for the same patient ID Re-attending within 3 months - Adults	344	3,635	9.5%	14.3%	15.8%	15.9%
% of FP17s for the same patient ID Re-attending between 3 & 9 months - Children	636	1,419	44.8%	61.5%	60.5%	58.0%
% of FP17s for the same patient ID Re-attending between 3 & 9 months - Adults	1,351	3,635	37.2%	52.2%	51.8%	50.5%
% of FP17s for Band 1 Urgent Courses	299	3,797	7.9%	8.2%	9.5%	9.0%
% of FP17s Relating to Free Repair or Replacements	17	3,797	0.4%	0.8%	0.7%	0.8%
% of FP17s Relating to Continuations	23	3,797	0.6%	1.2%	1.0%	1.1%
% of Patients satisfied with the dentistry they have received	9	9	N/A	92.2%	92.1%	91.5%
% of Patients satisfied with the time they had to wait for an appointment	9	9	N/A	89.0%	88.3%	87.9%

^{*} This is based on patients treated on this contract for their most recent course of treatment.
Figures in italics indicate the base number of FP17s or Patient Questionnaire responses are less than 100. N/A is shown where the base number of responses is less than 10 during the period. % is calculated as Quantity/Base number*100



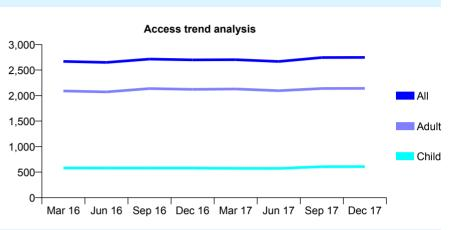
Q65 - Vital Signs At a Glance Contract Report for 873519/0001 - December 2017

Name or company name	MR KB NAIK
Contract type name	GDS Contract
Purpose of contract	General
Contract start date	01/03/2014
Contract end date	

17/18 Contracted general activity (UDA)	7,192
Carry forward general activity (UDA)	121
17/18 Contracted orthodontic activity (UOA)	0
Carry forward orthodontic activity (UOA)	0
Baseline contract value	£182,614.45

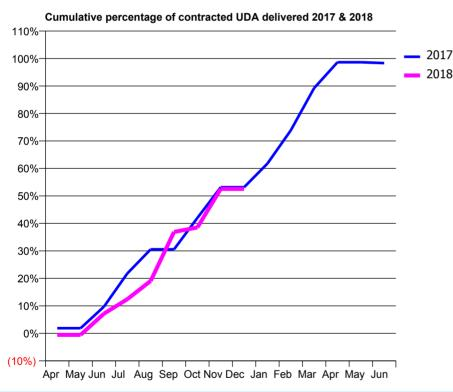
ACCESS*





2017

ACTIVITY



	Adjusted Scheduled Acti	vity (UDA)
Month	2017	2018
April	136	-41
May	136	-41
June	699	515
July	1,569	895
August	2,198	1,373
September	2,198	2,654
October	3,021	2,771
November	3,823	3,780
December	3,823	3,780
January	4,443	
February	5,312	_
March	6,418	
April	7,093	
May	7,093	
June	7,071	

40712111						
	Quantity	Base Number	Contract	AT	Region	England
% of FP17s for the same patient ID Re-attending within 3 months - Children	25	533	4.7%	9.7%	11.5%	12.0%
% of FP17s for the same patient ID Re-attending within 3 months - Adults	123	1,757	7.0%	14.3%	15.8%	15.9%
% of FP17s for the same patient ID Re-attending between 3 & 9 months - Children	268	533	50.3%	61.5%	60.5%	58.0%
% of FP17s for the same patient ID Re-attending between 3 & 9 months - Adults	883	1,757	50.3%	52.2%	51.8%	50.5%
% of FP17s for Band 1 Urgent Courses	118	2,100	5.6%	8.2%	9.5%	9.0%
% of FP17s Relating to Free Repair or Replacements	2	2,100	0.1%	0.8%	0.7%	0.8%
% of FP17s Relating to Continuations	23	2,100	1.1%	1.2%	1.0%	1.1%
% of Patients satisfied with the dentistry they have received	2	2	N/A	92.2%	92.1%	91.5%
% of Patients satisfied with the time they had to wait for an appointment	2	2	N/A	89.0%	88.3%	87.9%



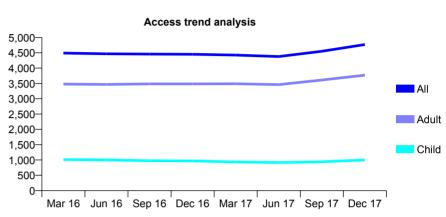
Q65 - Vital Signs At a Glance Contract Report for 904953/0001 - December 2017

Name or company name	Patchway Dental Practice
Contract type name	GDS Contract
Purpose of contract	General
Contract start date	01/04/2006
Contract end date	

17/18 Contracted general activity (UDA)	14,500
Carry forward general activity (UDA)	0
17/18 Contracted orthodontic activity (UOA)	0
Carry forward orthodontic activity (UOA)	0
Baseline contract value	£311,215.92

ACCESS*

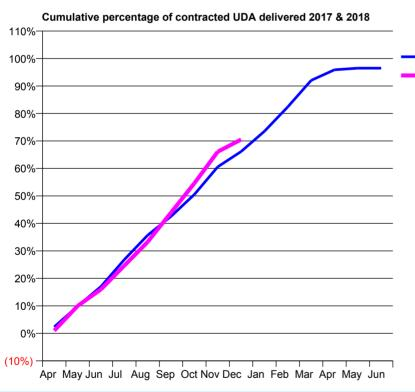




2017

2018

ACTIVITY



	Adjusted Scheduled Acti	ivity (UDA)
Month	2017	2018
April	344	143
May	1,433	1,449
June	2,472	2,321
July	3,891	3,572
August	5,179	4,826
September	6,172	6,371
October	7,327	7,918
November	8,785	9,584
December	9,591	10,223
January	10,660	
February	11,948	
March	13,346	
April	13,905	
May	13,987	
June	13,989	

40712111						
	Quantity	Base Number	Contract	AT	Region	England
% of FP17s for the same patient ID Re-attending within 3 months - Children	103	1,208	8.5%	9.7%	11.5%	12.0%
% of FP17s for the same patient ID Re-attending within 3 months - Adults	807	4,722	17.1%	14.3%	15.8%	15.9%
% of FP17s for the same patient ID Re-attending between 3 & 9 months - Children	770	1,208	63.7%	61.5%	60.5%	58.0%
% of FP17s for the same patient ID Re-attending between 3 & 9 months - Adults	2,856	4,722	60.5%	52.2%	51.8%	50.5%
% of FP17s for Band 1 Urgent Courses	402	5,590	7.2%	8.2%	9.5%	9.0%
% of FP17s Relating to Free Repair or Replacements	30	5,590	0.5%	0.8%	0.7%	0.8%
% of FP17s Relating to Continuations	164	5,590	2.9%	1.2%	1.0%	1.1%
% of Patients satisfied with the dentistry they have received	8	10	80.0%	92.2%	92.1%	91.5%
% of Patients satisfied with the time they had to wait for an appointment	8	10	80.0%	89.0%	88.3%	87.9%



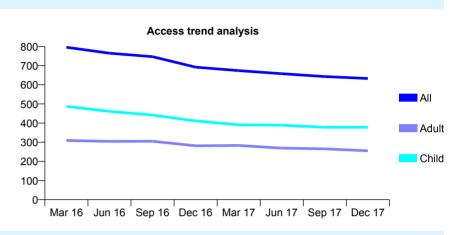
Q65 - Vital Signs At a Glance Contract Report for 907391/0001 - December 2017

Name or company name	MR JP MURPHY
Contract type name	GDS Contract
Purpose of contract	General
Contract start date	01/04/2006
Contract end date	

17/18 Contracted general activity (UDA)	1,750
Carry forward general activity (UDA)	0
17/18 Contracted orthodontic activity (UOA)	0
Carry forward orthodontic activity (UOA)	0
Baseline contract value	£36,233.98

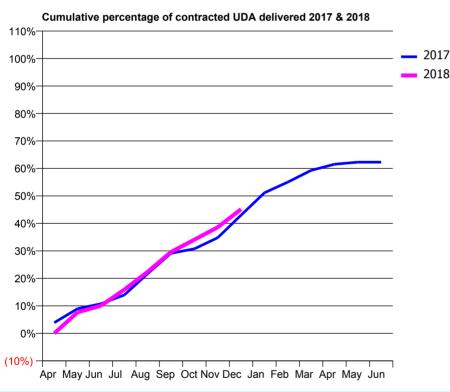
ACCESS*

Patients seen in 24 months	Total	Change since previous quarter
Quarter ending December 2016	692	
Quarter ending March 2017	674	1
Quarter ending June 2017	658	1
Quarter ending September 2017	643	1
Quarter ending December 2017	633	1
Variance since December 2016	(8.5%)	1



2017

ACTIVITY



	Adjusted Scheduled Ac	tivity (UDA)
Month	2017	2018
April	68	0
May	157	134
June	188	176
July	244	278
August	380	392
September	510	518
October	538	596
November	609	676
December	753	791
January	895	
February	963	
March	1,038	
April	1,077	
May	1,090	
June	1,090	

Q0/12.1.						
	Quantity	Base Number	Contract	AT	Region	England
% of FP17s for the same patient ID Re-attending within 3 months - Children	12	388	3.1%	9.7%	11.5%	12.0%
% of FP17s for the same patient ID Re-attending within 3 months - Adults	9	178	5.1%	14.3%	15.8%	15.9%
% of FP17s for the same patient ID Re-attending between 3 & 9 months - Children	202	388	52.1%	61.5%	60.5%	58.0%
% of FP17s for the same patient ID Re-attending between 3 & 9 months - Adults	84	178	47.2%	52.2%	51.8%	50.5%
% of FP17s for Band 1 Urgent Courses	3	536	0.6%	8.2%	9.5%	9.0%
% of FP17s Relating to Free Repair or Replacements	0	536	0.0%	0.8%	0.7%	0.8%
% of FP17s Relating to Continuations	0	536	0.0%	1.2%	1.0%	1.1%
% of Patients satisfied with the dentistry they have received	0	0	N/A	92.2%	92.1%	91.5%
% of Patients satisfied with the time they had to wait for an appointment	0	0	N/A	89.0%	88.3%	87.9%

^{*} This is based on patients treated on this contract for their most recent course of treatment.
Figures in italics indicate the base number of FP17s or Patient Questionnaire responses are less than 100. N/A is shown where the base number of responses is less than 10 during the period. % is calculated as Quantity/Base number*100

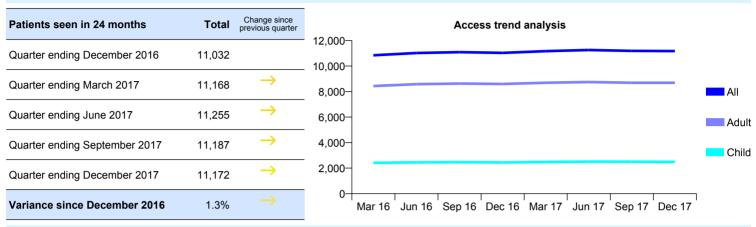


Q65 - Vital Signs At a Glance Contract Report for 913782/0001 - December 2017

Name or company name	MR PJ DRUGAN
Contract type name	GDS Contract
Purpose of contract	General and Orthodontic
Contract start date	01/04/2006
Contract end date	

17/18 Contracted general activity (UDA)	31,020
Carry forward general activity (UDA)	0
17/18 Contracted orthodontic activity (UOA)	1,138
Carry forward orthodontic activity (UOA)	0
Baseline contract value	£751,692.16

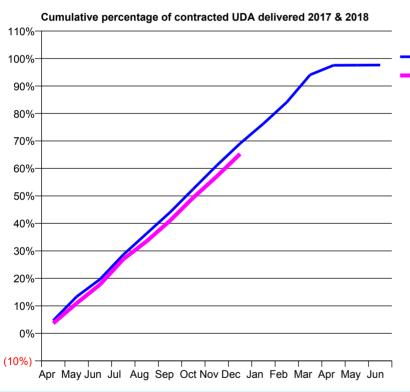
ACCESS*



2017

2018

ACTIVITY



	Adjusted Scheduled A	ctivity (UDA)
Month	2017	2018
April	1,455	1,131
May	4,143	3,402
June	6,099	5,509
July	8,882	8,370
August	11,273	10,401
September	13,660	12,717
October	16,312	15,332
November	18,946	17,709
December	21,427	20,253
January	23,672	
February	26,086	_
March	29,182	
April	30,253	
May	30,268	
June	30,280	

40712111						
	Quantity	Base Number	Contract	AT	Region	England
% of FP17s for the same patient ID Re-attending within 3 months - Children	390	3,266	11.9%	9.7%	11.5%	12.0%
% of FP17s for the same patient ID Re-attending within 3 months - Adults	1,340	10,511	12.7%	14.3%	15.8%	15.9%
% of FP17s for the same patient ID Re-attending between 3 & 9 months - Children	2,259	3,266	69.2%	61.5%	60.5%	58.0%
% of FP17s for the same patient ID Re-attending between 3 & 9 months - Adults	7,058	10,511	67.1%	52.2%	51.8%	50.5%
% of FP17s for Band 1 Urgent Courses	758	11,872	6.4%	8.2%	9.5%	9.0%
% of FP17s Relating to Free Repair or Replacements	88	11,872	0.7%	0.8%	0.7%	0.8%
% of FP17s Relating to Continuations	150	11,872	1.3%	1.2%	1.0%	1.1%
% of Patients satisfied with the dentistry they have received	22	22	100.0%	92.2%	92.1%	91.5%
% of Patients satisfied with the time they had to wait for an appointment	20	22	90.9%	89.0%	88.3%	87.9%



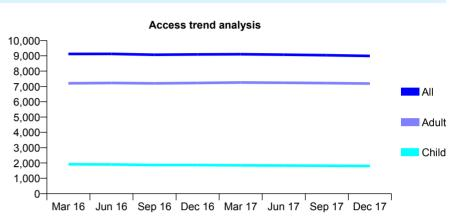
Q65 - Vital Signs At a Glance Contract Report for 913782/0002 - December 2017

Name or company name	MR PJ DRUGAN
Contract type name	GDS Contract
Purpose of contract	General
Contract start date	01/04/2006
Contract end date	_

17/18 Contracted general activity (UDA)	27,879
Carry forward general activity (UDA)	908
17/18 Contracted orthodontic activity (UOA)	0
Carry forward orthodontic activity (UOA)	0
Baseline contract value	£691.484.04

ACCESS*

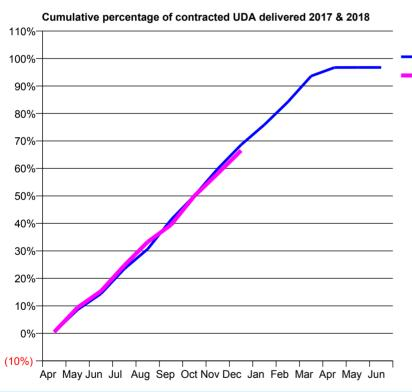




2017

2018

ACTIVITY



	Adjusted Scheduled Ac	tivity (UDA)
Month	2017	2018
April	136	148
May	2,398	2,625
June	4,012	4,285
July	6,542	6,890
August	8,546	9,276
September	11,528	11,004
October	13,970	13,932
November	16,697	16,204
December	19,120	18,538
January	21,164	
February	23,466	
March	26,096	
April	26,966	
May	26,972	
June	26,971	

Q0/12.1.						
	Quantity	Base Number	Contract	AT	Region	England
% of FP17s for the same patient ID Re-attending within 3 months - Children	213	2,333	9.1%	9.7%	11.5%	12.0%
% of FP17s for the same patient ID Re-attending within 3 months - Adults	1,172	8,392	14.0%	14.3%	15.8%	15.9%
% of FP17s for the same patient ID Re-attending between 3 & 9 months - Children	1,516	2,333	65.0%	61.5%	60.5%	58.0%
% of FP17s for the same patient ID Re-attending between 3 & 9 months - Adults	4,852	8,392	57.8%	52.2%	51.8%	50.5%
% of FP17s for Band 1 Urgent Courses	636	10,296	6.2%	8.2%	9.5%	9.0%
% of FP17s Relating to Free Repair or Replacements	111	10,296	1.1%	0.8%	0.7%	0.8%
% of FP17s Relating to Continuations	124	10,296	1.2%	1.2%	1.0%	1.1%
% of Patients satisfied with the dentistry they have received	14	15	93.3%	92.2%	92.1%	91.5%
% of Patients satisfied with the time they had to wait for an appointment	11	15	73.3%	89.0%	88.3%	87.9%

^{*} This is based on patients treated on this contract for their most recent course of treatment.
Figures in italics indicate the base number of FP17s or Patient Questionnaire responses are less than 100. N/A is shown where the base number of responses is less than 10 during the period. % is calculated as Quantity/Base number*100



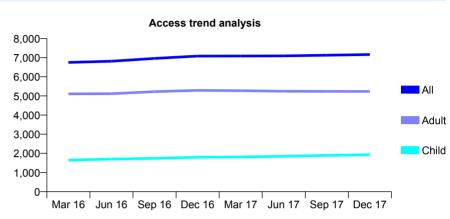
Q65 - Vital Signs At a Glance Contract Report for 929603/0001 - December 2017

Name or company name	MR F TOMAS ALLAHVERDIN
Contract type name	GDS Contract
Purpose of contract	General
Contract start date	01/04/2006
Contract end date	

17/18 Contracted general activity (UDA)	16,989
Carry forward general activity (UDA)	-260
17/18 Contracted orthodontic activity (UOA)	0
Carry forward orthodontic activity (UOA)	0
Baseline contract value	£446,109.73

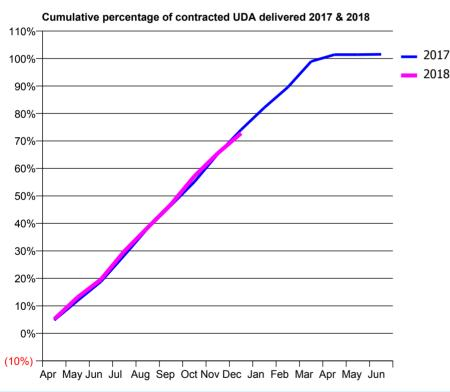
ACCESS*





2017

ACTIVITY



	Adjusted Scheduled A	ctivity (UDA)
Month	2017	2018
April	814	882
May	2,024	2,234
June	3,196	3,336
July	4,820	5,076
August	6,486	6,542
September	7,909	7,978
October	9,359	9,715
November	11,078	11,131
December	12,584	12,367
January	13,958	
February	15,209	_
March	16,804	
April	17,225	
May	17,228	
June	17,249	

4071211						
	Quantity	Base Number	Contract	AT	Region	England
% of FP17s for the same patient ID Re-attending within 3 months - Children	175	2,100	8.3%	9.7%	11.5%	12.0%
% of FP17s for the same patient ID Re-attending within 3 months - Adults	457	4,967	9.2%	14.3%	15.8%	15.9%
% of FP17s for the same patient ID Re-attending between 3 & 9 months - Children	1,321	2,100	62.9%	61.5%	60.5%	58.0%
% of FP17s for the same patient ID Re-attending between 3 & 9 months - Adults	2,935	4,967	59.1%	52.2%	51.8%	50.5%
% of FP17s for Band 1 Urgent Courses	379	6,809	5.6%	8.2%	9.5%	9.0%
% of FP17s Relating to Free Repair or Replacements	20	6,809	0.3%	0.8%	0.7%	0.8%
% of FP17s Relating to Continuations	17	6,809	0.2%	1.2%	1.0%	1.1%
% of Patients satisfied with the dentistry they have received	7	8	N/A	92.2%	92.1%	91.5%
% of Patients satisfied with the time they had to wait for an appointment	7	8	N/A	89.0%	88.3%	87.9%

^{*} This is based on patients treated on this contract for their most recent course of treatment.
Figures in italics indicate the base number of FP17s or Patient Questionnaire responses are less than 100. N/A is shown where the base number of responses is less than 10 during the period. % is calculated as Quantity/Base number*100



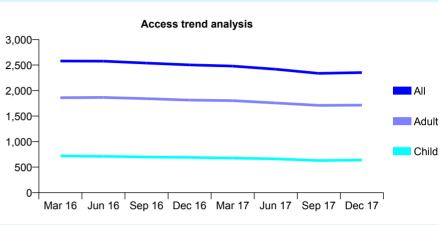
Q65 - Vital Signs At a Glance Contract Report for 941433/0001 - December 2017

Name or company name	MRS M MORADIAN
Contract type name	GDS Contract
Purpose of contract	General
Contract start date	01/04/2006
Contract end date	_

17/18 Contracted general activity (UDA)	10,500
Carry forward general activity (UDA)	0
17/18 Contracted orthodontic activity (UOA)	0
Carry forward orthodontic activity (UOA)	0
Baseline contract value	£251,485.20

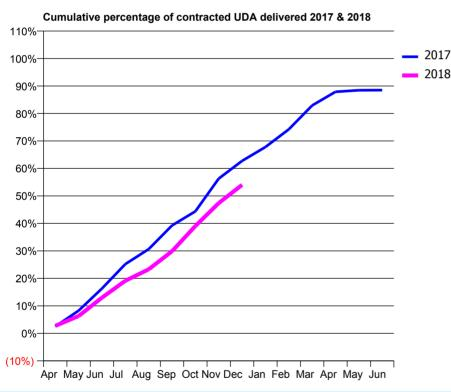
ACCESS*





2017

ACTIVITY



	Adjusted Scheduled Activ	vity (UDA)
Month	2017	2018
April	289	287
May	951	660
June	1,875	1,365
July	2,899	2,010
August	3,523	2,445
September	4,513	3,137
October	5,105	4,102
November	6,477	4,978
December	7,216	5,673
January	7,796	
February	8,536	_
March	9,534	
April	10,106	
May	10,170	
June	10,177	

Q0/12/11						
	Quantity	Base Number	Contract	AT	Region	England
% of FP17s for the same patient ID Re-attending within 3 months - Children	47	604	7.8%	9.7%	11.5%	12.0%
% of FP17s for the same patient ID Re-attending within 3 months - Adults	355	1,866	19.0%	14.3%	15.8%	15.9%
% of FP17s for the same patient ID Re-attending between 3 & 9 months - Children	336	604	55.6%	61.5%	60.5%	58.0%
% of FP17s for the same patient ID Re-attending between 3 & 9 months - Adults	946	1,866	50.7%	52.2%	51.8%	50.5%
% of FP17s for Band 1 Urgent Courses	331	2,272	14.6%	8.2%	9.5%	9.0%
% of FP17s Relating to Free Repair or Replacements	14	2,272	0.6%	0.8%	0.7%	0.8%
% of FP17s Relating to Continuations	27	2,272	1.2%	1.2%	1.0%	1.1%
% of Patients satisfied with the dentistry they have received	5	5	N/A	92.2%	92.1%	91.5%
% of Patients satisfied with the time they had to wait for an appointment	5	5	N/A	89.0%	88.3%	87.9%



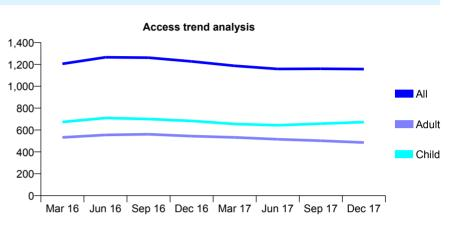
Q65 - Vital Signs At a Glance Contract Report for 962201/0001 - December 2017

Name or company name	MR JC LYLE
Contract type name	GDS Contract
Purpose of contract	General
Contract start date	09/03/2011
Contract end date	

17/18 Contracted general activity (UDA)	2,930
Carry forward general activity (UDA)	-6
17/18 Contracted orthodontic activity (UOA)	0
Carry forward orthodontic activity (UOA)	0
Baseline contract value	£64,914.54

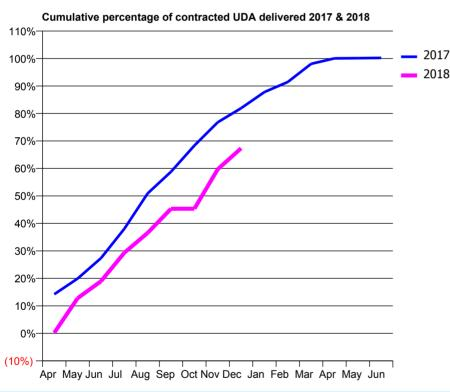
ACCESS*





2017

ACTIVITY



	Adjusted Scheduled Acti	vity (UDA)
Month	2017	2018
April	417	6
May	584	375
June	801	556
July	1,114	860
August	1,492	1,071
September	1,723	1,328
October	2,002	1,328
November	2,250	1,749
December	2,400	1,972
January	2,572	
February	2,679	
March	2,873	
April	2,931	
May	2,933	
June	2,936	

Q0/12/1						
	Quantity	Base Number	Contract	AT	Region	England
% of FP17s for the same patient ID Re-attending within 3 months - Children	48	730	6.6%	9.7%	11.5%	12.0%
% of FP17s for the same patient ID Re-attending within 3 months - Adults	96	468	20.5%	14.3%	15.8%	15.9%
% of FP17s for the same patient ID Re-attending between 3 & 9 months - Children	422	730	57.8%	61.5%	60.5%	58.0%
% of FP17s for the same patient ID Re-attending between 3 & 9 months - Adults	199	468	42.5%	52.2%	51.8%	50.5%
% of FP17s for Band 1 Urgent Courses	77	1,163	6.6%	8.2%	9.5%	9.0%
% of FP17s Relating to Free Repair or Replacements	2	1,163	0.2%	0.8%	0.7%	0.8%
% of FP17s Relating to Continuations	6	1,163	0.5%	1.2%	1.0%	1.1%
% of Patients satisfied with the dentistry they have received	1	1	N/A	92.2%	92.1%	91.5%
% of Patients satisfied with the time they had to wait for an appointment	1	1	N/A	89.0%	88.3%	87.9%

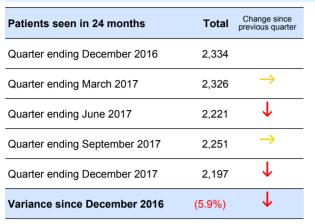


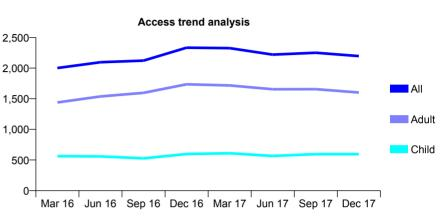
Q65 - Vital Signs At a Glance Contract Report for 995274/0001 - December 2017

Name or company name	MR PW CHAN
Contract type name	GDS Contract
Purpose of contract	General
Contract start date	01/02/2015
Contract end date	

17/18 Contracted general activity (UDA)	6,181
Carry forward general activity (UDA)	-124
17/18 Contracted orthodontic activity (UOA)	0
Carry forward orthodontic activity (UOA)	0
Baseline contract value	£128,598.96

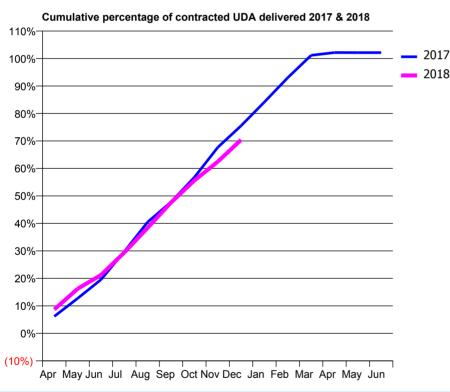
ACCESS*





2017

ACTIVITY



	Adjusted Scheduled Activi	ty (UDA)
Month	2017	2018
April	381	537
May	786	1,003
June	1,208	1,312
July	1,840	1,819
August	2,504	2,373
September	2,954	2,941
October	3,509	3,437
November	4,182	3,860
December	4,668	4,352
January	5,203	
February	5,749	
March	6,252	
April	6,313	
May	6,312	
June	6,312	

COALITI						
	Quantity	Base Number	Contract	AT	Region	England
% of FP17s for the same patient ID Re-attending within 3 months - Children	40	693	5.8%	9.7%	11.5%	12.0%
% of FP17s for the same patient ID Re-attending within 3 months - Adults	203	1,627	12.5%	14.3%	15.8%	15.9%
% of FP17s for the same patient ID Re-attending between 3 & 9 months - Children	429	693	61.9%	61.5%	60.5%	58.0%
% of FP17s for the same patient ID Re-attending between 3 & 9 months - Adults	1,011	1,627	62.1%	52.2%	51.8%	50.5%
% of FP17s for Band 1 Urgent Courses	126	2,285	5.5%	8.2%	9.5%	9.0%
% of FP17s Relating to Free Repair or Replacements	20	2,285	0.9%	0.8%	0.7%	0.8%
% of FP17s Relating to Continuations	26	2,285	1.1%	1.2%	1.0%	1.1%
% of Patients satisfied with the dentistry they have received	4	4	N/A	92.2%	92.1%	91.5%
% of Patients satisfied with the time they had to wait for an appointment	4	4	N/A	89.0%	88.3%	87.9%

^{*} This is based on patients treated on this contract for their most recent course of treatment.
Figures in italics indicate the base number of FP17s or Patient Questionnaire responses are less than 100. N/A is shown where the base number of responses is less than 10 during the period. % is calculated as Quantity/Base number*100



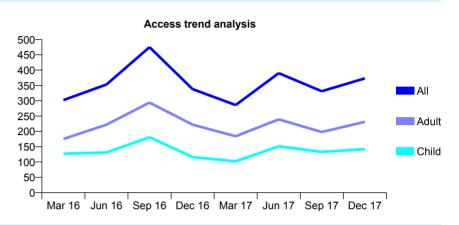
Q65 - Vital Signs At a Glance Contract Report for 995274/0002 - December 2017

Name or company name	MR PW CHAN
Contract type name	GDS Contract
Purpose of contract	General
Contract start date	01/02/2015
Contract end date	

17/18 Contracted general activity (UDA)	1,216
Carry forward general activity (UDA)	3
17/18 Contracted orthodontic activity (UOA)	0
Carry forward orthodontic activity (UOA)	0
Baseline contract value	£25,121.86

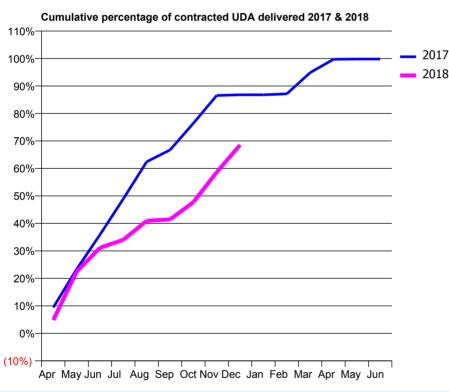
ACCESS*

Patients seen in 24 months	Total	Change since previous quarter
Quarter ending December 2016	338	
Quarter ending March 2017	286	→
Quarter ending June 2017	390	1
Quarter ending September 2017	331	1
Quarter ending December 2017	373	1
Variance since December 2016	10.4%	1



2017

ACTIVITY



	Adjusted Scheduled Activ	vity (UDA)
Month	2017	2018
April	115	59
May	283	273
June	437	379
July	595	414
August	759	498
September	811	504
October	929	580
November	1,052	713
December	1,055	834
January	1,055	
February	1,059	_
March	1,153	
April	1,212	
May	1,213	
June	1,213	

40712111						
	Quantity	Base Number	Contract	AT	Region	England
% of FP17s for the same patient ID Re-attending within 3 months - Children	4	203	2.0%	9.7%	11.5%	12.0%
% of FP17s for the same patient ID Re-attending within 3 months - Adults	18	284	6.3%	14.3%	15.8%	15.9%
% of FP17s for the same patient ID Re-attending between 3 & 9 months - Children	64	203	31.5%	61.5%	60.5%	58.0%
% of FP17s for the same patient ID Re-attending between 3 & 9 months - Adults	92	284	32.4%	52.2%	51.8%	50.5%
% of FP17s for Band 1 Urgent Courses	13	448	2.9%	8.2%	9.5%	9.0%
% of FP17s Relating to Free Repair or Replacements	5	448	1.1%	0.8%	0.7%	0.8%
% of FP17s Relating to Continuations	6	448	1.3%	1.2%	1.0%	1.1%
% of Patients satisfied with the dentistry they have received	0	0	N/A	92.2%	92.1%	91.5%
% of Patients satisfied with the time they had to wait for an appointment	0	0	N/A	89.0%	88.3%	87.9%




Q66 - Vital Signs At a Glance Contract Report for 100073/0000 - December 2017

Name or company name	Genix Healthcare Saltash Limited
Contract type name	GDS Contract
Purpose of contract	General
Contract start date	01/10/2017
Contract end date	

17/18 Contracted general activity (UDA)	9,558
Carry forward general activity (UDA)	0
17/18 Contracted orthodontic activity (UOA)	0
Carry forward orthodontic activity (UOA)	0
Baseline contract value	£250,413.24

ACCESS*

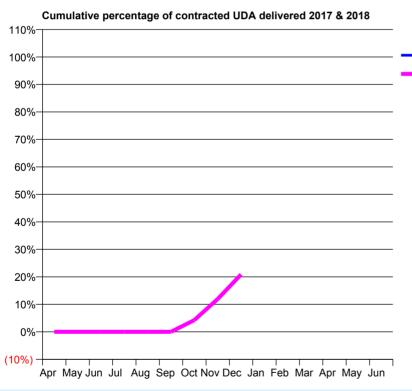
Patients seen in 24 months	Total	Change since previous quarter
Quarter ending December 2016	0	
Quarter ending March 2017	0	
Quarter ending June 2017	0	
Quarter ending September 2017	0	
Quarter ending December 2017	1,411	1
Variance since December 2016	N/A	



2017

2018

ACTIVITY



	Adjusted Scheduled Activ	rity (UDA)
Month	2017	2018
April	0	0
May	0	0
June	0	0
July	0	0
August	0	0
September	0	0
October	0	409
November	0	1,143
December	0	1,997
January	0	
February	0	
March	0	
April	0	
May	0	
June	0	

	Quantity	Base Number	Contract	AT	Region	England
% of FP17s for the same patient ID Re-attending within 3 months - Children	5	523	1.0%	10.1%	11.5%	12.0%
% of FP17s for the same patient ID Re-attending within 3 months - Adults	23	888	2.6%	14.5%	15.8%	15.9%
% of FP17s for the same patient ID Re-attending between 3 & 9 months - Children	0	523	0.0%	59.2%	60.5%	58.0%
% of FP17s for the same patient ID Re-attending between 3 & 9 months - Adults	0	888	0.0%	50.6%	51.8%	50.5%
% of FP17s for Band 1 Urgent Courses	178	1,411	12.6%	10.3%	9.5%	9.0%
% of FP17s Relating to Free Repair or Replacements	4	1,411	0.3%	0.9%	0.7%	0.8%
% of FP17s Relating to Continuations	8	1,411	0.6%	1.1%	1.0%	1.1%
% of Patients satisfied with the dentistry they have received	0	0	N/A	92.2%	92.1%	91.5%
% of Patients satisfied with the time they had to wait for an appointment	0	0	N/A	86.5%	88.3%	87.9%

^{*} This is based on patients treated on this contract for their most recent course of treatment.
Figures in italics indicate the base number of FP17s or Patient Questionnaire responses are less than 100. N/A is shown where the base number of responses is less than 10 during the period. % is calculated as Quantity/Base number*100



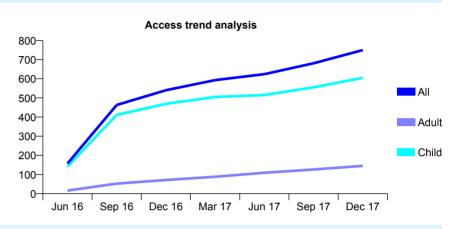
Q66 - Vital Signs At a Glance Contract Report for 100076/0000 - December 2017

Name or company name	Hayle Dental Practice Partnership
Contract type name	GDS Contract
Purpose of contract	General
Contract start date	01/04/2016
Contract end date	

17/18 Contracted general activity (UDA)	1,557
Carry forward general activity (UDA)	0
17/18 Contracted orthodontic activity (UOA)	0
Carry forward orthodontic activity (UOA)	0
Baseline contract value	£41,079.08

ACCESS*

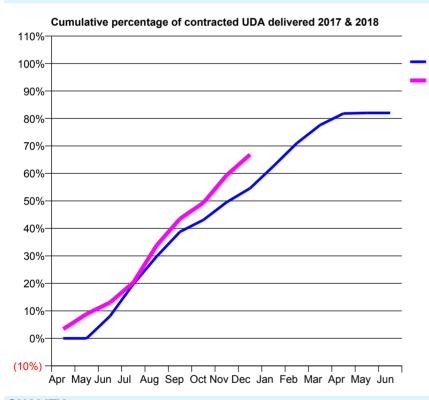
Patients seen in 24 months	Total	Change since previous quarter
Quarter ending December 2016	540	
Quarter ending March 2017	593	1
Quarter ending June 2017	624	1
Quarter ending September 2017	681	1
Quarter ending December 2017	750	1
Variance since December 2016	38.9%	1



2017

2018

ACTIVITY



	Adjusted Schedule	d Activity (UDA)
Month	2017	2018
April	0	53
May	0	139
June	126	203
July	308	317
August	464	527
September	604	678
October	671	768
November	772	925
December	850	1,041
January	975	
February	1,105	
March	1,209	
April	1,274	
May	1,277	
June	1,277	

	Quantity	Base Number	Contract	AT	Region	England
% of FP17s for the same patient ID Re-attending within 3 months - Children	46	684	6.7%	10.1%	11.5%	12.0%
% of FP17s for the same patient ID Re-attending within 3 months - Adults	4	77	5.2%	14.5%	15.8%	15.9%
% of FP17s for the same patient ID Re-attending between 3 & 9 months - Children	376	684	55.0%	59.2%	60.5%	58.0%
% of FP17s for the same patient ID Re-attending between 3 & 9 months - Adults	37	77	48.1%	50.6%	51.8%	50.5%
% of FP17s for Band 1 Urgent Courses	30	724	4.1%	10.3%	9.5%	9.0%
% of FP17s Relating to Free Repair or Replacements	0	724	0.0%	0.9%	0.7%	0.8%
% of FP17s Relating to Continuations	7	724	1.0%	1.1%	1.0%	1.1%
% of Patients satisfied with the dentistry they have received	0	0	N/A	92.2%	92.1%	91.5%
% of Patients satisfied with the time they had to wait for an appointment	0	0	N/A	86.5%	88.3%	87.9%

^{*} This is based on patients treated on this contract for their most recent course of treatment.
Figures in italics indicate the base number of FP17s or Patient Questionnaire responses are less than 100. N/A is shown where the base number of responses is less than 10 during the period. % is calculated as Quantity/Base number*100



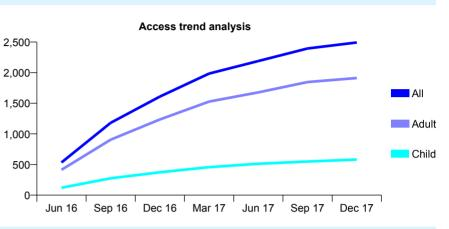
Q66 - Vital Signs At a Glance Contract Report for 100083/0000 - December 2017

Name or company name	PCH Dental CIC
Contract type name	GDS Contract
Purpose of contract	General
Contract start date	01/04/2016
Contract end date	

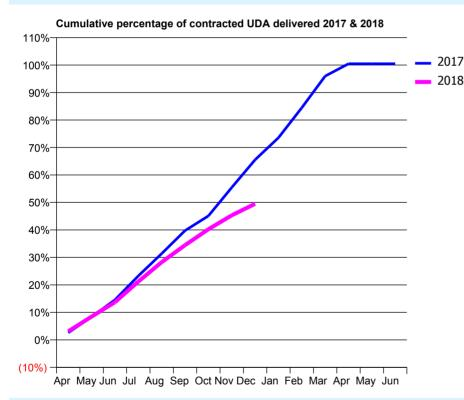
17/18 Contracted general activity (UDA)	10,946
Carry forward general activity (UDA)	-36
17/18 Contracted orthodontic activity (UOA)	0
Carry forward orthodontic activity (UOA)	0
Baseline contract value	£301,113.55

ACCESS*





ACTIVITY



	Adjusted Scheduled Activity (UDA)			
Month	2017	2018		
April	202	342		
May	650	929		
June	1,129	1,502		
July	1,805	2,323		
August	2,432	3,096		
September	3,081	3,773		
October	3,495	4,406		
November	4,297	4,962		
December	5,078	5,421		
January	5,700			
February	6,545			
March	7,438			
April	7,786			
May	7,786			
June	7,786			

QUALITY						
	Quantity	Base Number	Contract	AT	Region	England
% of FP17s for the same patient ID Re-attending within 3 months - Children		547	6.8%	10.1%	11.5%	12.0%
% of FP17s for the same patient ID Re-attending within 3 months - Adults	345	2,010	17.2%	14.5%	15.8%	15.9%
% of FP17s for the same patient ID Re-attending between 3 & 9 months - Children		547	50.1%	59.2%	60.5%	58.0%
% of FP17s for the same patient ID Re-attending between 3 & 9 months - Adults		2,010	50.1%	50.6%	51.8%	50.5%
% of FP17s for Band 1 Urgent Courses		2,435	8.3%	10.3%	9.5%	9.0%
% of FP17s Relating to Free Repair or Replacements		2,435	0.5%	0.9%	0.7%	0.8%
% of FP17s Relating to Continuations		2,435	1.4%	1.1%	1.0%	1.1%
% of Patients satisfied with the dentistry they have received	11	12	91.7%	92.2%	92.1%	91.5%
% of Patients satisfied with the time they had to wait for an appointment	11	12	91.7%	86.5%	88.3%	87.9%

^{*} This is based on patients treated on this contract for their most recent course of treatment.

Figures in italics indicate the base number of FP17s or Patient Questionnaire responses are less than 100. N/A is shown where the base number of responses is less than 10 during the period. % is calculated as Quantity/Base number*100

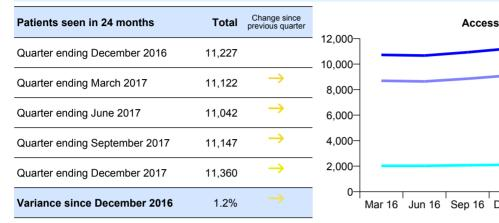


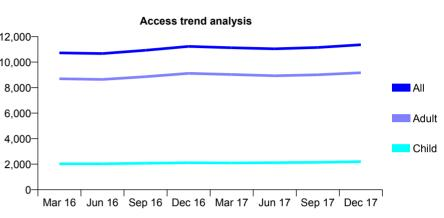
Q66 - Vital Signs At a Glance Contract Report for 101192/0007 - December 2017

Name or company name	Community Dental Centres Ltd
Contract type name	GDS Contract
Purpose of contract	General and Orthodontic
Contract start date	01/04/2006
Contract end date	

17/18 Contracted general activity (UDA)	31,000
Carry forward general activity (UDA)	0
17/18 Contracted orthodontic activity (UOA)	3,677
Carry forward orthodontic activity (UOA)	0
Baseline contract value	£1,075,983.19

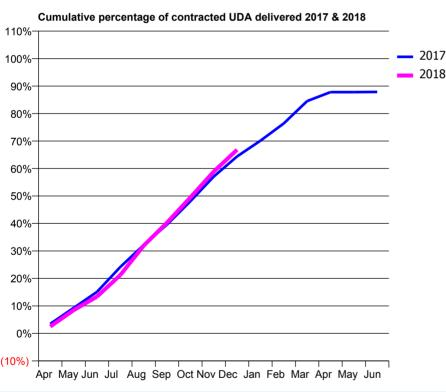
ACCESS*





2017

ACTIVITY



	Adjusted Scheduled Acti	ivity (UDA)
Month	2017	2018
April	1,253	782
May	3,345	2,624
June	5,440	4,150
July	8,702	6,588
August	11,583	9,898
September	14,265	12,496
October	17,313	15,337
November	20,544	18,254
December	23,181	20,718
January	25,241	
February	27,504	
March	30,434	
April	31,606	
May	31,607	
June	31,633	

COALIT						
	Quantity	Base Number	Contract	AT	Region	England
% of FP17s for the same patient ID Re-attending within 3 months - Children	260	2,307	11.3%	10.1%	11.5%	12.0%
% of FP17s for the same patient ID Re-attending within 3 months - Adults	853	8,021	10.6%	14.5%	15.8%	15.9%
% of FP17s for the same patient ID Re-attending between 3 & 9 months - Children	1,034	2,307	44.8%	59.2%	60.5%	58.0%
% of FP17s for the same patient ID Re-attending between 3 & 9 months - Adults	3,864	8,021	48.2%	50.6%	51.8%	50.5%
% of FP17s for Band 1 Urgent Courses	846	9,501	8.9%	10.3%	9.5%	9.0%
% of FP17s Relating to Free Repair or Replacements	36	9,501	0.4%	0.9%	0.7%	0.8%
% of FP17s Relating to Continuations	70	9,501	0.7%	1.1%	1.0%	1.1%
% of Patients satisfied with the dentistry they have received	16	16	100.0%	92.2%	92.1%	91.5%
% of Patients satisfied with the time they had to wait for an appointment	14	16	87.5%	86.5%	88.3%	87.9%



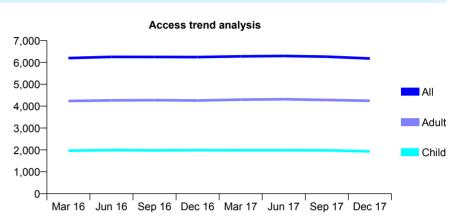
Q66 - Vital Signs At a Glance Contract Report for 101281/0062 - December 2017

Name or company name	OASIS DENTAL CARE LTD
Contract type name	GDS Contract
Purpose of contract	General
Contract start date	01/04/2006
Contract end date	

17/18 Contracted general activity (UDA)	17,010
Carry forward general activity (UDA)	553
17/18 Contracted orthodontic activity (UOA)	0
Carry forward orthodontic activity (UOA)	0
Baseline contract value	£385,899.62

ACCESS*

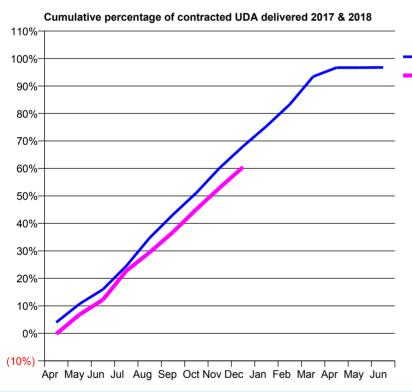




2017

2018

ACTIVITY



	Adjusted Scheduled Acti	ivity (UDA)
Month	2017	2018
April	679	-41
May	1,828	1,165
June	2,723	2,082
July	4,171	3,870
August	5,914	5,013
September	7,351	6,270
October	8,697	7,679
November	10,245	9,014
December	11,578	10,292
January	12,821	
February	14,169	
March	15,889	
April	16,445	
May	16,445	
June	16,457	

Q0/12/11						
	Quantity	Base Number	Contract	AT	Region	England
% of FP17s for the same patient ID Re-attending within 3 months - Children	111	2,287	4.9%	10.1%	11.5%	12.0%
% of FP17s for the same patient ID Re-attending within 3 months - Adults	474	4,488	10.6%	14.5%	15.8%	15.9%
% of FP17s for the same patient ID Re-attending between 3 & 9 months - Children	1,617	2,287	70.7%	59.2%	60.5%	58.0%
% of FP17s for the same patient ID Re-attending between 3 & 9 months - Adults	2,857	4,488	63.7%	50.6%	51.8%	50.5%
% of FP17s for Band 1 Urgent Courses	323	6,430	5.0%	10.3%	9.5%	9.0%
% of FP17s Relating to Free Repair or Replacements	43	6,430	0.7%	0.9%	0.7%	0.8%
% of FP17s Relating to Continuations	11	6,430	0.2%	1.1%	1.0%	1.1%
% of Patients satisfied with the dentistry they have received	4	4	N/A	92.2%	92.1%	91.5%
% of Patients satisfied with the time they had to wait for an appointment	4	4	N/A	86.5%	88.3%	87.9%

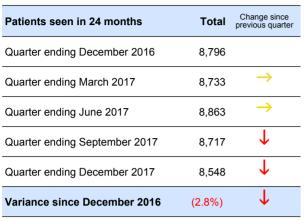


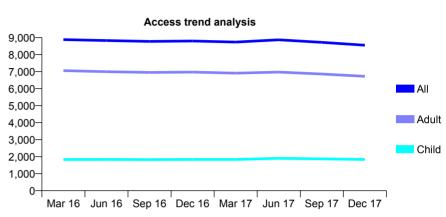
Q66 - Vital Signs At a Glance Contract Report for 101281/0165 - December 2017

Name or company name	OASIS DENTAL CARE LTD
Contract type name	GDS Contract
Purpose of contract	General
Contract start date	10/04/2007
Contract end date	

17/18 Contracted general activity (UDA)	30,000
Carry forward general activity (UDA)	0
17/18 Contracted orthodontic activity (UOA)	0
Carry forward orthodontic activity (UOA)	0
Baseline contract value	£694,601.05

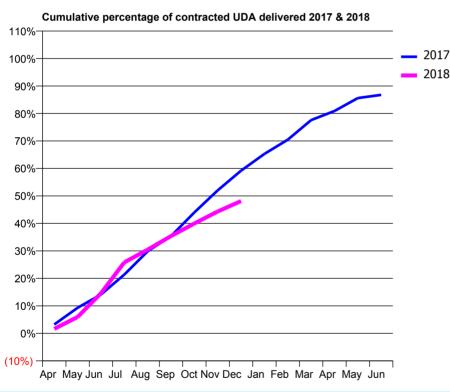
ACCESS*





2017

ACTIVITY



	Adjusted Scheduled Acti	ivity (UDA)
Month	2017	2018
April	973	492
May	2,793	1,789
June	4,239	4,382
July	6,416	7,753
August	8,957	9,140
September	10,621	10,621
October	13,199	11,995
November	15,612	13,308
December	17,762	14,439
January	19,587	
February	21,139	
March	23,279	
April	24,270	
May	25,678	
June	26,032	

40712111						
	Quantity	Base Number	Contract	AT	Region	England
% of FP17s for the same patient ID Re-attending within 3 months - Children	117	1,974	5.9%	10.1%	11.5%	12.0%
% of FP17s for the same patient ID Re-attending within 3 months - Adults	849	6,703	12.7%	14.5%	15.8%	15.9%
% of FP17s for the same patient ID Re-attending between 3 & 9 months - Children	1,077	1,974	54.6%	59.2%	60.5%	58.0%
% of FP17s for the same patient ID Re-attending between 3 & 9 months - Adults	3,488	6,703	52.0%	50.6%	51.8%	50.5%
% of FP17s for Band 1 Urgent Courses	587	7,038	8.3%	10.3%	9.5%	9.0%
% of FP17s Relating to Free Repair or Replacements	65	7,038	0.9%	0.9%	0.7%	0.8%
% of FP17s Relating to Continuations	57	7,038	0.8%	1.1%	1.0%	1.1%
% of Patients satisfied with the dentistry they have received	23	24	95.8%	92.2%	92.1%	91.5%
% of Patients satisfied with the time they had to wait for an appointment	19	24	79.2%	86.5%	88.3%	87.9%



Adult

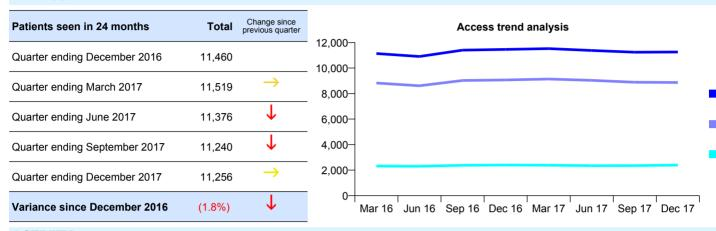
Child

Q66 - Vital Signs At a Glance Contract Report for 101281/0169 - December 2017

Name or company name	OASIS DENTAL CARE LTD
Contract type name	GDS Contract
Purpose of contract	General
Contract start date	01/06/2007
Contract end date	

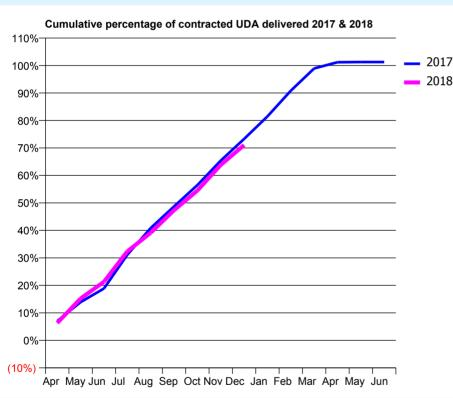
17/18 Contracted general activity (UDA)	33,000
Carry forward general activity (UDA)	-417
17/18 Contracted orthodontic activity (UOA)	0
Carry forward orthodontic activity (UOA)	0
Baseline contract value	£743,501.22

ACCESS*



2017

ACTIVITY



	Adjusted Scheduled Ac	tivity (UDA)
Month	2017	2018
April	2,321	2,083
May	4,593	5,026
June	6,223	7,034
July	10,276	10,687
August	13,483	12,916
September	16,075	15,621
October	18,636	17,981
November	21,580	21,056
December	24,182	23,447
January	26,889	
February	29,967	_
March	32,642	
April	33,388	
May	33,418	
June	33,417	

40712111						
	Quantity	Base Number	Contract	AT	Region	England
% of FP17s for the same patient ID Re-attending within 3 months - Children	184	2,744	6.7%	10.1%	11.5%	12.0%
% of FP17s for the same patient ID Re-attending within 3 months - Adults	1,483	10,106	14.7%	14.5%	15.8%	15.9%
% of FP17s for the same patient ID Re-attending between 3 & 9 months - Children	1,781	2,744	64.9%	59.2%	60.5%	58.0%
% of FP17s for the same patient ID Re-attending between 3 & 9 months - Adults	6,546	10,106	64.8%	50.6%	51.8%	50.5%
% of FP17s for Band 1 Urgent Courses	1,356	12,516	10.8%	10.3%	9.5%	9.0%
% of FP17s Relating to Free Repair or Replacements	171	12,516	1.4%	0.9%	0.7%	0.8%
% of FP17s Relating to Continuations	28	12,516	0.2%	1.1%	1.0%	1.1%
% of Patients satisfied with the dentistry they have received	12	13	92.3%	92.2%	92.1%	91.5%
% of Patients satisfied with the time they had to wait for an appointment	12	13	92.3%	86.5%	88.3%	87.9%



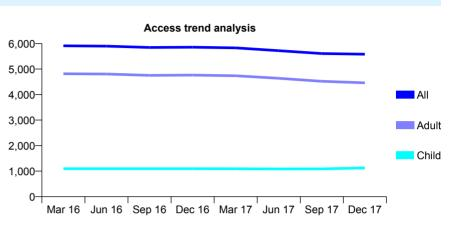
Q66 - Vital Signs At a Glance Contract Report for 101338/0027 - December 2017

Name or company name	Whitecross Dental Care Limited
Contract type name	GDS Contract
Purpose of contract	General
Contract start date	01/04/2006
Contract end date	

17/18 Contracted general activity (UDA)	19,823
Carry forward general activity (UDA)	0
17/18 Contracted orthodontic activity (UOA)	0
Carry forward orthodontic activity (UOA)	0
Baseline contract value	£578,279.79

ACCESS*

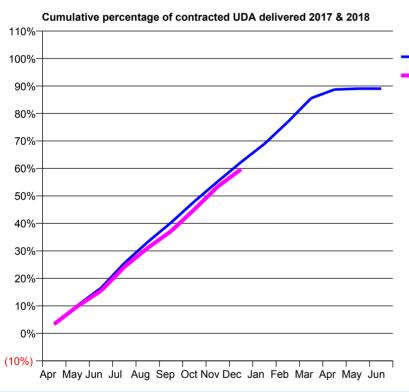




2017

2018

ACTIVITY



	Adjusted Scheduled Ac	tivity (UDA)
Month	2017	2018
April	637	675
May	2,025	1,962
June	3,273	3,067
July	5,061	4,782
August	6,582	6,159
September	7,989	7,365
October	9,514	8,941
November	10,949	10,586
December	12,352	11,835
January	13,666	
February	15,246	
March	16,960	
April	17,582	
May	17,645	
June	17,648	

40/12/1						
	Quantity	Base Number	Contract	AT	Region	England
% of FP17s for the same patient ID Re-attending within 3 months - Children	70	1,166	6.0%	10.1%	11.5%	12.0%
% of FP17s for the same patient ID Re-attending within 3 months - Adults	732	4,809	15.2%	14.5%	15.8%	15.9%
% of FP17s for the same patient ID Re-attending between 3 & 9 months - Children	702	1,166	60.2%	59.2%	60.5%	58.0%
% of FP17s for the same patient ID Re-attending between 3 & 9 months - Adults	2,931	4,809	60.9%	50.6%	51.8%	50.5%
% of FP17s for Band 1 Urgent Courses	319	5,726	5.6%	10.3%	9.5%	9.0%
% of FP17s Relating to Free Repair or Replacements	42	5,726	0.7%	0.9%	0.7%	0.8%
% of FP17s Relating to Continuations	150	5,726	2.6%	1.1%	1.0%	1.1%
% of Patients satisfied with the dentistry they have received	16	16	100.0%	92.2%	92.1%	91.5%
% of Patients satisfied with the time they had to wait for an appointment	14	16	87.5%	86.5%	88.3%	87.9%



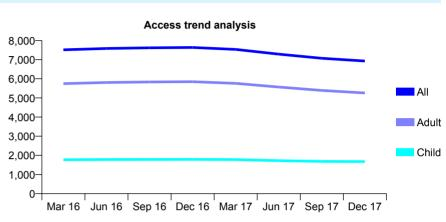
Q66 - Vital Signs At a Glance Contract Report for 101338/0077 - December 2017

Name or company name	Whitecross Dental Care Limited
Contract type name	GDS Contract
Purpose of contract	General
Contract start date	09/03/2009
Contract end date	

17/18 Contracted general activity (UDA)	17,500
Carry forward general activity (UDA)	453
17/18 Contracted orthodontic activity (UOA)	0
Carry forward orthodontic activity (UOA)	0
Baseline contract value	£466.048.97

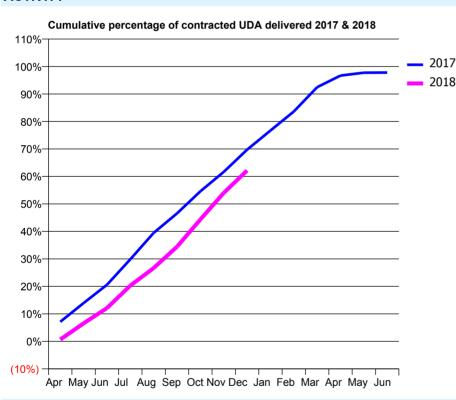
ACCESS*





2017

ACTIVITY



	Adjusted Scheduled Act	tivity (UDA)
Month	2017	2018
April	1,461	117
May	2,860	1,148
June	4,223	2,123
July	6,124	3,553
August	8,093	4,670
September	9,545	6,028
October	11,188	7,761
November	12,640	9,452
December	14,296	10,879
January	15,724	
February	17,142	
March	18,957	
April	19,822	
May	20,034	
June	20,047	

40712111						
	Quantity	Base Number	Contract	AT	Region	England
% of FP17s for the same patient ID Re-attending within 3 months - Children	98	1,524	6.4%	10.1%	11.5%	12.0%
% of FP17s for the same patient ID Re-attending within 3 months - Adults	451	4,093	11.0%	14.5%	15.8%	15.9%
% of FP17s for the same patient ID Re-attending between 3 & 9 months - Children	614	1,524	40.3%	59.2%	60.5%	58.0%
% of FP17s for the same patient ID Re-attending between 3 & 9 months - Adults	1,407	4,093	34.4%	50.6%	51.8%	50.5%
% of FP17s for Band 1 Urgent Courses	346	5,113	6.8%	10.3%	9.5%	9.0%
% of FP17s Relating to Free Repair or Replacements	22	5,113	0.4%	0.9%	0.7%	0.8%
% of FP17s Relating to Continuations	64	5,113	1.3%	1.1%	1.0%	1.1%
% of Patients satisfied with the dentistry they have received	17	18	94.4%	92.2%	92.1%	91.5%
% of Patients satisfied with the time they had to wait for an appointment	14	18	77.8%	86.5%	88.3%	87.9%

^{*} This is based on patients treated on this contract for their most recent course of treatment.
Figures in italics indicate the base number of FP17s or Patient Questionnaire responses are less than 100. N/A is shown where the base number of responses is less than 10 during the period. % is calculated as Quantity/Base number*100



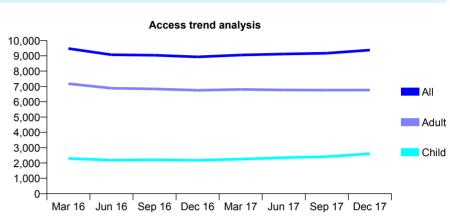
Q66 - Vital Signs At a Glance Contract Report for 101338/0078 - December 2017

Name or company name	Whitecross Dental Care Limited
Contract type name	GDS Contract
Purpose of contract	General
Contract start date	15/04/2009
Contract end date	

17/18 Contracted general activity (UDA)	30,025
Carry forward general activity (UDA)	465
17/18 Contracted orthodontic activity (UOA)	0
Carry forward orthodontic activity (UOA)	0
Baseline contract value	£685,377.36

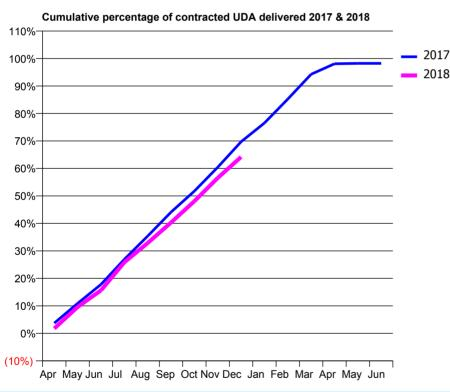
ACCESS*





2017

ACTIVITY



	Adjusted Scheduled Ad	ctivity (UDA)
Month	2017	2018
April	969	526
May	2,834	2,879
June	4,626	4,695
July	7,003	7,757
August	9,204	9,866
September	11,468	12,104
October	13,456	14,434
November	15,714	16,977
December	18,123	19,271
January	19,895	
February	22,160	_
March	24,507	
April	25,500	
May	25,540	
June	25,535	

Q0/12/1						
	Quantity	Base Number	Contract	AT	Region	England
% of FP17s for the same patient ID Re-attending within 3 months - Children	108	2,832	3.8%	10.1%	11.5%	12.0%
% of FP17s for the same patient ID Re-attending within 3 months - Adults	524	6,958	7.5%	14.5%	15.8%	15.9%
% of FP17s for the same patient ID Re-attending between 3 & 9 months - Children	1,468	2,832	51.8%	59.2%	60.5%	58.0%
% of FP17s for the same patient ID Re-attending between 3 & 9 months - Adults	4,062	6,958	58.4%	50.6%	51.8%	50.5%
% of FP17s for Band 1 Urgent Courses	277	9,393	2.9%	10.3%	9.5%	9.0%
% of FP17s Relating to Free Repair or Replacements	36	9,393	0.4%	0.9%	0.7%	0.8%
% of FP17s Relating to Continuations	130	9,393	1.4%	1.1%	1.0%	1.1%
% of Patients satisfied with the dentistry they have received	15	15	100.0%	92.2%	92.1%	91.5%
% of Patients satisfied with the time they had to wait for an appointment	14	15	93.3%	86.5%	88.3%	87.9%



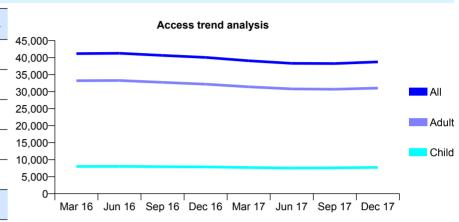
Q66 - Vital Signs At a Glance Contract Report for 101338/0084 - December 2017

Name or company name	Whitecross Dental Care Limited
Contract type name	GDS Contract
Purpose of contract	General
Contract start date	01/04/2009
Contract end date	

17/18 Contracted general activity (UDA)	127,501
Carry forward general activity (UDA)	0
17/18 Contracted orthodontic activity (UOA)	0
Carry forward orthodontic activity (UOA)	0
Baseline contract value	£3,418,845.27

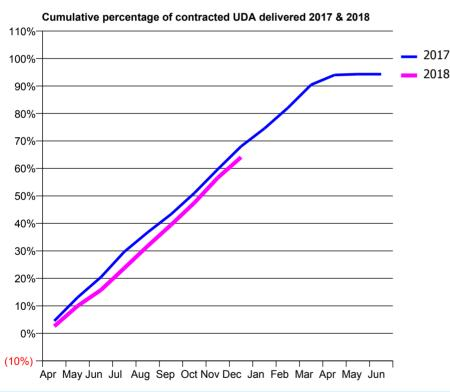
ACCESS*





2017

ACTIVITY



	Adjusted Scheduled Act	ivity (UDA)
Month	2017	2018
April	5,549	3,303
May	16,047	12,724
June	25,054	20,130
July	36,370	30,280
August	45,009	40,524
September	53,077	50,329
October	62,514	60,578
November	73,089	72,174
December	83,305	81,724
January	91,273	
February	100,436	
March	110,782	
April	115,116	
May	115,474	
June	115,481	

Q0/12/11						
	Quantity	Base Number	Contract	AT	Region	England
% of FP17s for the same patient ID Re-attending within 3 months - Children	428	8,034	5.3%	10.1%	11.5%	12.0%
% of FP17s for the same patient ID Re-attending within 3 months - Adults	4,066	31,857	12.8%	14.5%	15.8%	15.9%
% of FP17s for the same patient ID Re-attending between 3 & 9 months - Children	4,543	8,034	56.5%	59.2%	60.5%	58.0%
% of FP17s for the same patient ID Re-attending between 3 & 9 months - Adults	16,445	31,857	51.6%	50.6%	51.8%	50.5%
% of FP17s for Band 1 Urgent Courses	3,626	37,799	9.6%	10.3%	9.5%	9.0%
% of FP17s Relating to Free Repair or Replacements	207	37,799	0.5%	0.9%	0.7%	0.8%
% of FP17s Relating to Continuations	615	37,799	1.6%	1.1%	1.0%	1.1%
% of Patients satisfied with the dentistry they have received	68	75	90.7%	92.2%	92.1%	91.5%
% of Patients satisfied with the time they had to wait for an appointment	57	75	76.0%	86.5%	88.3%	87.9%

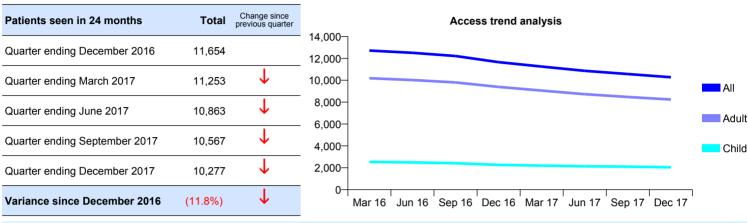


Q66 - Vital Signs At a Glance Contract Report for 101338/0131 - December 2017

Name or company name	Whitecross Dental Care Limited
Contract type name	GDS Contract
Purpose of contract	General
Contract start date	01/04/2011
Contract end date	

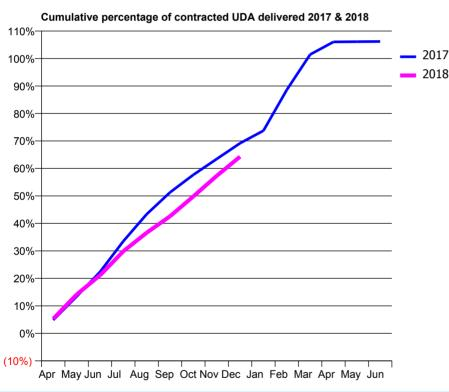
17/18 Contracted general activity (UDA)	27,511
Carry forward general activity (UDA)	-564
17/18 Contracted orthodontic activity (UOA)	0
Carry forward orthodontic activity (UOA)	0
Baseline contract value	£776,176.28

ACCESS*



2017

ACTIVITY



	Adjusted Scheduled Ac	tivity (UDA)
Month	2017	2018
April	1,375	1,465
May	3,778	3,887
June	6,298	5,802
July	9,453	8,212
August	12,226	10,073
September	14,463	11,720
October	16,269	13,709
November	17,886	15,763
December	19,506	17,690
January	20,791	
February	24,975	
March	28,603	
April	29,896	
May	29,917	
June	29,939	

QUALITY

Q0/12/1						
	Quantity	Base Number	Contract	AT	Region	England
% of FP17s for the same patient ID Re-attending within 3 months - Children	91	2,003	4.5%	10.1%	11.5%	12.0%
% of FP17s for the same patient ID Re-attending within 3 months - Adults	883	7,433	11.9%	14.5%	15.8%	15.9%
% of FP17s for the same patient ID Re-attending between 3 & 9 months - Children	1,198	2,003	59.8%	59.2%	60.5%	58.0%
% of FP17s for the same patient ID Re-attending between 3 & 9 months - Adults	4,159	7,433	56.0%	50.6%	51.8%	50.5%
% of FP17s for Band 1 Urgent Courses	526	8,678	6.1%	10.3%	9.5%	9.0%
% of FP17s Relating to Free Repair or Replacements	75	8,678	0.9%	0.9%	0.7%	0.8%
% of FP17s Relating to Continuations	108	8,678	1.2%	1.1%	1.0%	1.1%
% of Patients satisfied with the dentistry they have received	15	16	93.8%	92.2%	92.1%	91.5%
% of Patients satisfied with the time they had to wait for an appointment	12	16	75.0%	86.5%	88.3%	87.9%

* This is based on patients treated on this contract for their most recent course of treatment.
Figures in italics indicate the base number of FP17s or Patient Questionnaire responses are less than 100. N/A is shown where the base number of responses is less than 10 during the period. % is calculated as Quantity/Base number*100

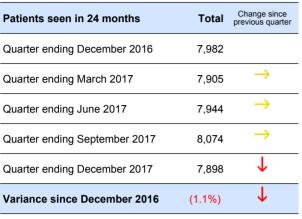


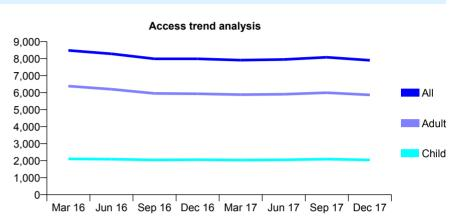
Q66 - Vital Signs At a Glance Contract Report for 101338/0144 - December 2017

Name or company name	Whitecross Dental Care Limited
Contract type name	GDS Contract
Purpose of contract	General
Contract start date	01/10/2012
Contract end date	

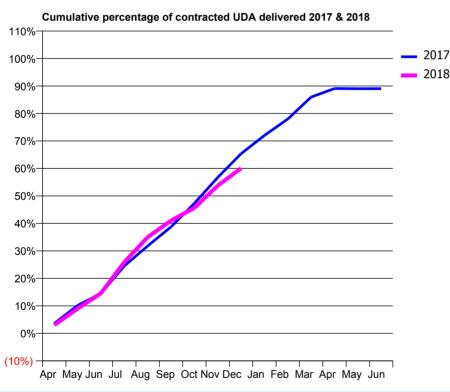
17/18 Contracted general activity (UDA)	24,078
Carry forward general activity (UDA)	0
17/18 Contracted orthodontic activity (UOA)	0
Carry forward orthodontic activity (UOA)	0
Baseline contract value	£581,128.03

ACCESS*





ACTIVITY



	Adjusted Scheduled Ad	ctivity (UDA)
Month	2017	2018
April	870	729
May	2,454	2,167
June	3,499	3,521
July	5,906	6,244
August	7,657	8,422
September	9,328	9,875
October	11,390	10,993
November	13,656	12,938
December	15,738	14,462
January	17,338	
February	18,779	
March	20,702	
April	21,444	
May	21,427	
June	21,436	

40 /12/17						
	Quantity	Base Number	Contract	AT	Region	England
% of FP17s for the same patient ID Re-attending within 3 months - Children	109	2,113	5.2%	10.1%	11.5%	12.0%
% of FP17s for the same patient ID Re-attending within 3 months - Adults	609	5,079	12.0%	14.5%	15.8%	15.9%
% of FP17s for the same patient ID Re-attending between 3 & 9 months - Children	1,250	2,113	59.2%	59.2%	60.5%	58.0%
% of FP17s for the same patient ID Re-attending between 3 & 9 months - Adults	1,950	5,079	38.4%	50.6%	51.8%	50.5%
% of FP17s for Band 1 Urgent Courses	656	6,938	9.5%	10.3%	9.5%	9.0%
% of FP17s Relating to Free Repair or Replacements	58	6,938	0.8%	0.9%	0.7%	0.8%
% of FP17s Relating to Continuations	88	6,938	1.3%	1.1%	1.0%	1.1%
% of Patients satisfied with the dentistry they have received	13	13	100.0%	92.2%	92.1%	91.5%
% of Patients satisfied with the time they had to wait for an appointment	12	13	92.3%	86.5%	88.3%	87.9%

^{*} This is based on patients treated on this contract for their most recent course of treatment.
Figures in italics indicate the base number of FP17s or Patient Questionnaire responses are less than 100. N/A is shown where the base number of responses is less than 10 during the period. % is calculated as Quantity/Base number*100

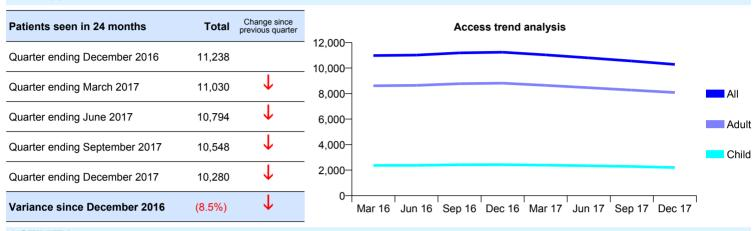


Q66 - Vital Signs At a Glance Contract Report for 101338/0145 - December 2017

Name or company name	Whitecross Dental Care Limited
Contract type name	GDS Contract
Purpose of contract	General
Contract start date	01/10/2012
Contract end date	

17/18 Contracted general activity (UDA)	29,365
Carry forward general activity (UDA)	0
17/18 Contracted orthodontic activity (UOA)	0
Carry forward orthodontic activity (UOA)	0
Baseline contract value	£708,728.20

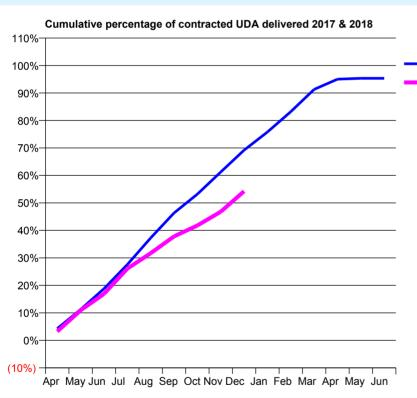
ACCESS*



2017

2018

ACTIVITY



	Adjusted Scheduled Acti	vity (UDA)
Month	2017	2018
April	1,428	953
May	3,756	3,208
June	6,268	4,965
July	9,201	7,666
August	12,435	9,307
September	15,462	11,106
October	17,754	12,275
November	20,433	13,741
December	23,088	15,928
January	25,291	
February	27,761	
March	30,464	
April	31,703	
May	31,808	
June	31,805	

Q0/12/1						
	Quantity	Base Number	Contract	AT	Region	England
% of FP17s for the same patient ID Re-attending within 3 months - Children	82	1,932	4.2%	10.1%	11.5%	12.0%
% of FP17s for the same patient ID Re-attending within 3 months - Adults	651	6,673	9.8%	14.5%	15.8%	15.9%
% of FP17s for the same patient ID Re-attending between 3 & 9 months - Children	1,250	1,932	64.7%	59.2%	60.5%	58.0%
% of FP17s for the same patient ID Re-attending between 3 & 9 months - Adults	3,462	6,673	51.9%	50.6%	51.8%	50.5%
% of FP17s for Band 1 Urgent Courses	381	7,996	4.8%	10.3%	9.5%	9.0%
% of FP17s Relating to Free Repair or Replacements	52	7,996	0.7%	0.9%	0.7%	0.8%
% of FP17s Relating to Continuations	128	7,996	1.6%	1.1%	1.0%	1.1%
% of Patients satisfied with the dentistry they have received	17	20	85.0%	92.2%	92.1%	91.5%
% of Patients satisfied with the time they had to wait for an appointment	13	20	65.0%	86.5%	88.3%	87.9%



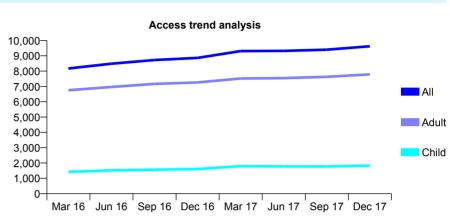
Q66 - Vital Signs At a Glance Contract Report for 101370/0025 - December 2017

Name or company name	Whitecross Dental Care Limited
Contract type name	Pilot Contract
Purpose of contract	General
Contract start date	01/04/2006
Contract end date	

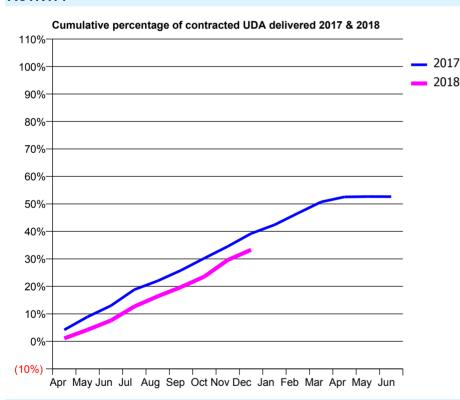
17/18 Contracted general activity (UDA)	38,714
Carry forward general activity (UDA)	0
17/18 Contracted orthodontic activity (UOA)	0
Carry forward orthodontic activity (UOA)	0
Baseline contract value	£987,156.40

ACCESS*





ACTIVITY



	Adjusted Scheduled Act	ivity (UDA)
Month	2017	2018
April	1,613	426
May	3,437	1,628
June	4,995	2,941
July	7,236	4,910
August	8,466	6,350
September	9,946	7,640
October	11,632	9,125
November	13,287	11,454
December	15,093	12,898
January	16,305	
February	17,923	
March	19,517	
April	20,213	
May	20,261	
June	20,252	

40.12.1						
	Quantity	Base Number	Contract	AT	Region	England
% of FP17s for the same patient ID Re-attending within 3 months - Children	58	1,216	4.8%	10.1%	11.5%	12.0%
% of FP17s for the same patient ID Re-attending within 3 months - Adults	396	5,139	7.7%	14.5%	15.8%	15.9%
% of FP17s for the same patient ID Re-attending between 3 & 9 months - Children	363	1,216	29.9%	59.2%	60.5%	58.0%
% of FP17s for the same patient ID Re-attending between 3 & 9 months - Adults	1,254	5,139	24.4%	50.6%	51.8%	50.5%
% of FP17s for Band 1 Urgent Courses	438	5,943	7.4%	10.3%	9.5%	9.0%
% of FP17s Relating to Free Repair or Replacements	5	5,943	0.1%	0.9%	0.7%	0.8%
% of FP17s Relating to Continuations	60	5,943	1.0%	1.1%	1.0%	1.1%
% of Patients satisfied with the dentistry they have received	13	13	100.0%	92.2%	92.1%	91.5%
% of Patients satisfied with the time they had to wait for an appointment	6	13	46.2%	86.5%	88.3%	87.9%

^{*} This is based on patients treated on this contract for their most recent course of treatment.

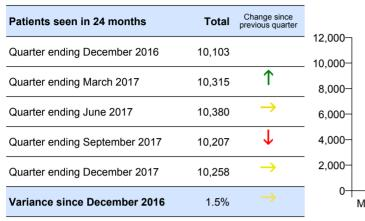


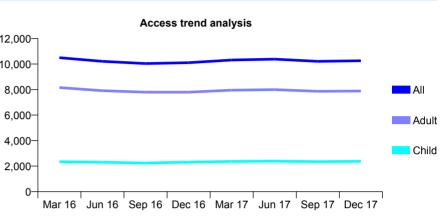
Q66 - Vital Signs At a Glance Contract Report for 101370/0026 - December 2017

Name or company name	Petrie Tucker and Partners Ltd
Contract type name	GDS Contract
Purpose of contract	General
Contract start date	01/04/2006
Contract end date	

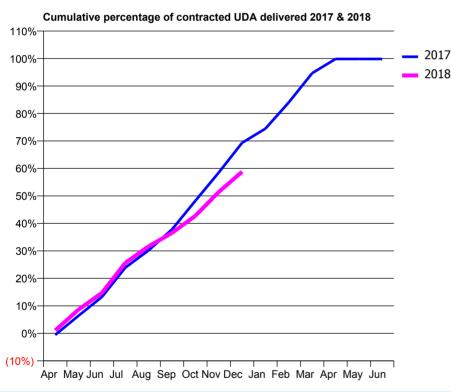
17/18 Contracted general activity (UDA)	36,746
Carry forward general activity (UDA)	521
17/18 Contracted orthodontic activity (UOA)	0
Carry forward orthodontic activity (UOA)	0
Baseline contract value	£1,074,678.82

ACCESS*





ACTIVITY



	Adjusted Scheduled	Activity (UDA)
Month	2017	2018
April	-185	397
May	2,100	3,185
June	4,324	5,414
July	7,802	9,427
August	9,858	11,632
September	12,336	13,437
October	15,729	15,712
November	19,083	18,899
December	22,612	21,600
January	24,301	
February	27,411	
March	30,873	
April	32,559	
May	32,565	
June	32,563	

QUALITY

Q0/12/11						
	Quantity	Base Number	Contract	AT	Region	England
% of FP17s for the same patient ID Re-attending within 3 months - Children	153	2,436	6.3%	10.1%	11.5%	12.0%
% of FP17s for the same patient ID Re-attending within 3 months - Adults	848	7,330	11.6%	14.5%	15.8%	15.9%
% of FP17s for the same patient ID Re-attending between 3 & 9 months - Children	1,497	2,436	61.5%	59.2%	60.5%	58.0%
% of FP17s for the same patient ID Re-attending between 3 & 9 months - Adults	3,263	7,330	44.5%	50.6%	51.8%	50.5%
% of FP17s for Band 1 Urgent Courses	618	9,333	6.6%	10.3%	9.5%	9.0%
% of FP17s Relating to Free Repair or Replacements	71	9,333	0.8%	0.9%	0.7%	0.8%
% of FP17s Relating to Continuations	206	9,333	2.2%	1.1%	1.0%	1.1%
% of Patients satisfied with the dentistry they have received	38	43	88.4%	92.2%	92.1%	91.5%
% of Patients satisfied with the time they had to wait for an appointment	38	43	88.4%	86.5%	88.3%	87.9%

* This is based on patients treated on this contract for their most recent course of treatment.
Figures in italics indicate the base number of FP17s or Patient Questionnaire responses are less than 100. N/A is shown where the base number of responses is less than 10 during the period. % is calculated as Quantity/Base number*100

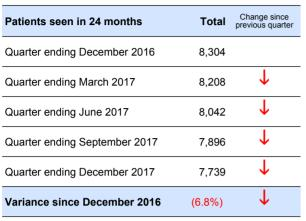


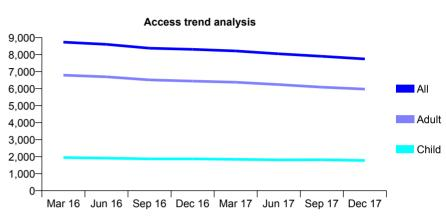
Q66 - Vital Signs At a Glance Contract Report for 101370/0027 - December 2017

Name or company name	Whitecross Dental Care Limited
Contract type name	GDS Contract
Purpose of contract	General
Contract start date	01/04/2006
Contract end date	

17/18 Contracted general activity (UDA)	18,302
Carry forward general activity (UDA)	832
17/18 Contracted orthodontic activity (UOA)	0
Carry forward orthodontic activity (UOA)	0
Baseline contract value	£554,470.05

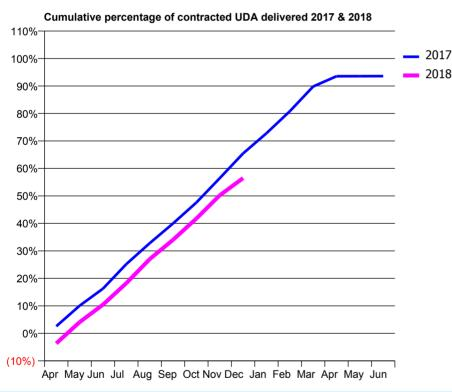
ACCESS*





2017

ACTIVITY



	Adjusted Scheduled A	ctivity (UDA)
Month	2017	2018
April	538	-674
May	2,097	747
June	3,390	1,910
July	5,253	3,340
August	6,838	4,941
September	8,331	6,228
October	9,923	7,644
November	11,770	9,190
December	13,644	10,336
January	15,172	
February	16,842	_
March	18,717	
April	19,499	
May	19,501	
June	19,506	

401-1-11						
	Quantity	Base Number	Contract	AT	Region	England
% of FP17s for the same patient ID Re-attending within 3 months - Children	88	1,630	5.4%	10.1%	11.5%	12.0%
% of FP17s for the same patient ID Re-attending within 3 months - Adults	573	4,764	12.0%	14.5%	15.8%	15.9%
% of FP17s for the same patient ID Re-attending between 3 & 9 months - Children	843	1,630	51.7%	59.2%	60.5%	58.0%
% of FP17s for the same patient ID Re-attending between 3 & 9 months - Adults	1,674	4,764	35.1%	50.6%	51.8%	50.5%
% of FP17s for Band 1 Urgent Courses	541	6,041	9.0%	10.3%	9.5%	9.0%
% of FP17s Relating to Free Repair or Replacements	36	6,041	0.6%	0.9%	0.7%	0.8%
% of FP17s Relating to Continuations	90	6,041	1.5%	1.1%	1.0%	1.1%
% of Patients satisfied with the dentistry they have received	8	9	N/A	92.2%	92.1%	91.5%
% of Patients satisfied with the time they had to wait for an appointment	9	9	N/A	86.5%	88.3%	87.9%

^{*} This is based on patients treated on this contract for their most recent course of treatment.

Figures in italics indicate the base number of FP17s or Patient Questionnaire responses are less than 100. N/A is shown where the base number of responses is less than 10 during the period. % is calculated as Quantity/Base number*100



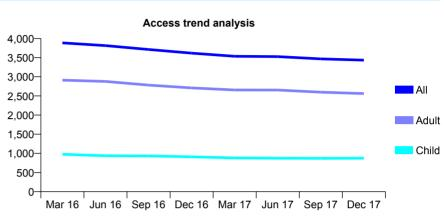
Q66 - Vital Signs At a Glance Contract Report for 101370/0058 - December 2017

Name or company name	Petrie Tucker and Partners Ltd
Contract type name	GDS Contract
Purpose of contract	General
Contract start date	01/04/2006
Contract end date	

17/18 Contracted general activity (UDA)	11,395
Carry forward general activity (UDA)	0
17/18 Contracted orthodontic activity (UOA)	0
Carry forward orthodontic activity (UOA)	0
Baseline contract value	£328,984.72

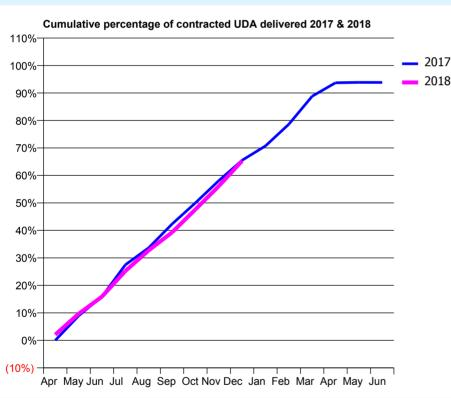
ACCESS*





2017

ACTIVITY



	Adjusted Scheduled Act	ivity (UDA)
Month	2017	2018
April	0	237
May	1,018	1,098
June	1,816	1,813
July	3,132	2,874
August	3,837	3,730
September	4,821	4,474
October	5,697	5,426
November	6,620	6,392
December	7,464	7,440
January	8,058	
February	8,959	_
March	10,118	
April	10,677	
May	10,694	
June	10,691	

40712111						
	Quantity	Base Number	Contract	AT	Region	England
% of FP17s for the same patient ID Re-attending within 3 months - Children	32	850	3.8%	10.1%	11.5%	12.0%
% of FP17s for the same patient ID Re-attending within 3 months - Adults	323	2,452	13.2%	14.5%	15.8%	15.9%
% of FP17s for the same patient ID Re-attending between 3 & 9 months - Children	438	850	51.5%	59.2%	60.5%	58.0%
% of FP17s for the same patient ID Re-attending between 3 & 9 months - Adults	1,176	2,452	48.0%	50.6%	51.8%	50.5%
% of FP17s for Band 1 Urgent Courses	181	3,144	5.8%	10.3%	9.5%	9.0%
% of FP17s Relating to Free Repair or Replacements	21	3,144	0.7%	0.9%	0.7%	0.8%
% of FP17s Relating to Continuations	71	3,144	2.3%	1.1%	1.0%	1.1%
% of Patients satisfied with the dentistry they have received	8	8	N/A	92.2%	92.1%	91.5%
% of Patients satisfied with the time they had to wait for an appointment	7	8	N/A	86.5%	88.3%	87.9%

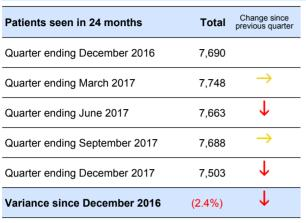


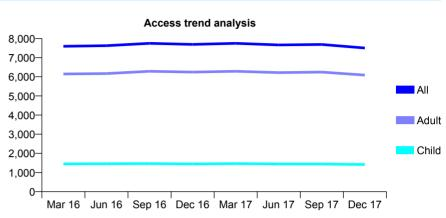
Q66 - Vital Signs At a Glance Contract Report for 101370/0072 - December 2017

Name or company name	Whitecross Dental Care Limited
Contract type name	GDS Contract
Purpose of contract	General
Contract start date	01/07/2006
Contract end date	

17/18 Contracted general activity (UDA)	25,934
Carry forward general activity (UDA)	-129
17/18 Contracted orthodontic activity (UOA)	0
Carry forward orthodontic activity (UOA)	0
Baseline contract value	£772,424.36

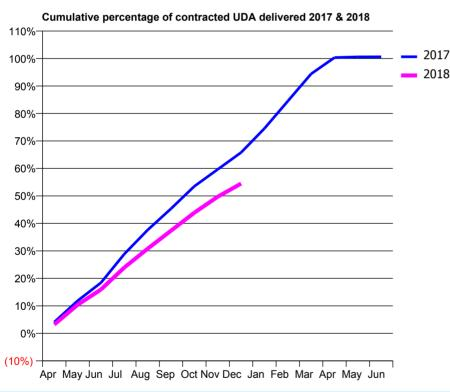
ACCESS*





2017

ACTIVITY



	Adjusted Scheduled Act	tivity (UDA)
Month	2017	2018
April	874	835
May	2,542	2,695
June	3,952	4,141
July	6,189	6,217
August	8,065	7,989
September	9,721	9,687
October	11,470	11,389
November	12,786	12,891
December	14,103	14,135
January	15,975	
February	18,107	
March	20,237	
April	21,504	
May	21,559	
June	21,563	

40712111						
	Quantity	Base Number	Contract	AT	Region	England
% of FP17s for the same patient ID Re-attending within 3 months - Children	113	1,566	7.2%	10.1%	11.5%	12.0%
% of FP17s for the same patient ID Re-attending within 3 months - Adults	1,008	6,122	16.5%	14.5%	15.8%	15.9%
% of FP17s for the same patient ID Re-attending between 3 & 9 months - Children	944	1,566	60.3%	59.2%	60.5%	58.0%
% of FP17s for the same patient ID Re-attending between 3 & 9 months - Adults	2,883	6,122	47.1%	50.6%	51.8%	50.5%
% of FP17s for Band 1 Urgent Courses	699	7,151	9.8%	10.3%	9.5%	9.0%
% of FP17s Relating to Free Repair or Replacements	98	7,151	1.4%	0.9%	0.7%	0.8%
% of FP17s Relating to Continuations	162	7,151	2.3%	1.1%	1.0%	1.1%
% of Patients satisfied with the dentistry they have received	9	9	N/A	92.2%	92.1%	91.5%
% of Patients satisfied with the time they had to wait for an appointment	8	9	N/A	86.5%	88.3%	87.9%

^{*} This is based on patients treated on this contract for their most recent course of treatment.
Figures in italics indicate the base number of FP17s or Patient Questionnaire responses are less than 100. N/A is shown where the base number of responses is less than 10 during the period. % is calculated as Quantity/Base number*100

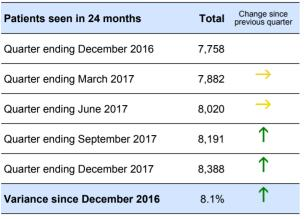


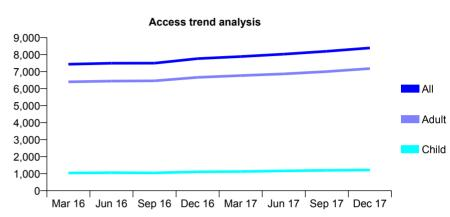
Q66 - Vital Signs At a Glance Contract Report for 101370/0082 - December 2017

Name or company name	Petrie Tucker and Partners Ltd
Contract type name	GDS Contract
Purpose of contract	General
Contract start date	01/04/2007
Contract end date	

17/18 Contracted general activity (UDA)	25,822
Carry forward general activity (UDA)	477
17/18 Contracted orthodontic activity (UOA)	0
Carry forward orthodontic activity (UOA)	0
Baseline contract value	£702,462.10

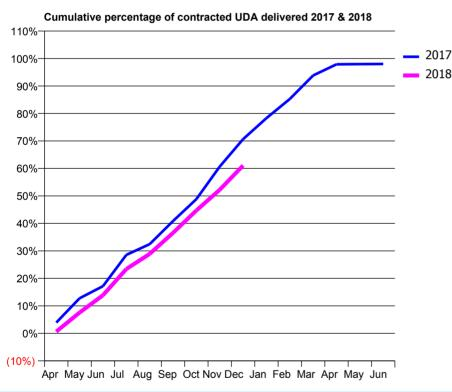
ACCESS*





2017

ACTIVITY



	Adjusted Scheduled Act	tivity (UDA)
Month	2017	2018
April	941	164
May	3,064	1,956
June	4,113	3,581
July	6,841	6,043
August	7,778	7,468
September	9,788	9,440
October	11,703	11,543
November	14,541	13,490
December	16,933	15,769
January	18,765	
February	20,434	_
March	22,487	
April	23,456	
May	23,474	
June	23,487	

40712111						
	Quantity	Base Number	Contract	AT	Region	England
% of FP17s for the same patient ID Re-attending within 3 months - Children	71	1,308	5.4%	10.1%	11.5%	12.0%
% of FP17s for the same patient ID Re-attending within 3 months - Adults	919	7,357	12.5%	14.5%	15.8%	15.9%
% of FP17s for the same patient ID Re-attending between 3 & 9 months - Children	769	1,308	58.8%	59.2%	60.5%	58.0%
% of FP17s for the same patient ID Re-attending between 3 & 9 months - Adults	3,929	7,357	53.4%	50.6%	51.8%	50.5%
% of FP17s for Band 1 Urgent Courses	647	8,206	7.9%	10.3%	9.5%	9.0%
% of FP17s Relating to Free Repair or Replacements	23	8,206	0.3%	0.9%	0.7%	0.8%
% of FP17s Relating to Continuations	113	8,206	1.4%	1.1%	1.0%	1.1%
% of Patients satisfied with the dentistry they have received	22	23	95.7%	92.2%	92.1%	91.5%
% of Patients satisfied with the time they had to wait for an appointment	23	23	100.0%	86.5%	88.3%	87.9%

^{*} This is based on patients treated on this contract for their most recent course of treatment.
Figures in italics indicate the base number of FP17s or Patient Questionnaire responses are less than 100. N/A is shown where the base number of responses is less than 10 during the period. % is calculated as Quantity/Base number*100

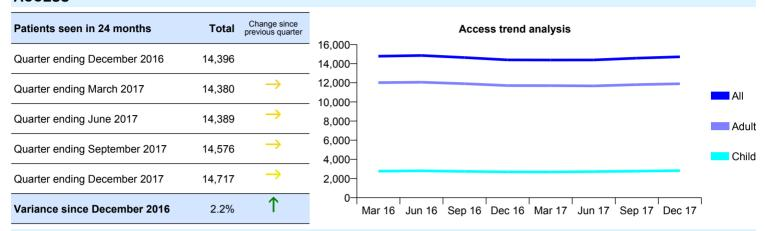


Q66 - Vital Signs At a Glance Contract Report for 101370/0122 - December 2017

Name or company name	Petrie Tucker and Partners Ltd
Contract type name	GDS Contract
Purpose of contract	General
Contract start date	01/04/2009
Contract end date	

17/18 Contracted general activity (UDA)	48,159
Carry forward general activity (UDA)	1,097
17/18 Contracted orthodontic activity (UOA)	0
Carry forward orthodontic activity (UOA)	0
Baseline contract value	£1,402,383.76

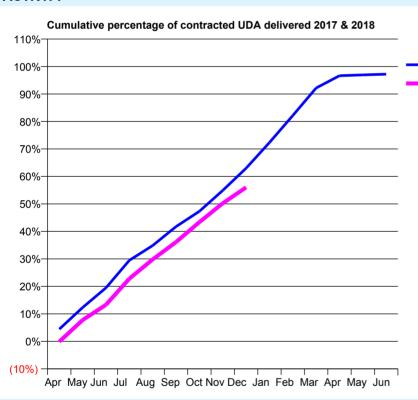
ACCESS*



2017

2018

ACTIVITY



	Adjusted Scheduled Ac	tivity (UDA)
Month	2017	2018
April	1,729	-61
May	4,805	3,740
June	7,602	6,404
July	11,505	10,975
August	13,611	14,352
September	16,303	17,390
October	18,477	20,887
November	21,439	24,191
December	24,594	26,981
January	28,247	
February	32,086	_
March	35,997	
April	37,745	
May	37,851	
June	37,955	

COALITI						
	Quantity	Base Number	Contract	AT	Region	England
% of FP17s for the same patient ID Re-attending within 3 months - Children	94	2,968	3.2%	10.1%	11.5%	12.0%
% of FP17s for the same patient ID Re-attending within 3 months - Adults	1,118	11,559	9.7%	14.5%	15.8%	15.9%
% of FP17s for the same patient ID Re-attending between 3 & 9 months - Children	1,678	2,968	56.5%	59.2%	60.5%	58.0%
% of FP17s for the same patient ID Re-attending between 3 & 9 months - Adults	5,401	11,559	46.7%	50.6%	51.8%	50.5%
% of FP17s for Band 1 Urgent Courses	768	13,663	5.6%	10.3%	9.5%	9.0%
% of FP17s Relating to Free Repair or Replacements	98	13,663	0.7%	0.9%	0.7%	0.8%
% of FP17s Relating to Continuations	168	13,663	1.2%	1.1%	1.0%	1.1%
% of Patients satisfied with the dentistry they have received	33	35	94.3%	92.2%	92.1%	91.5%
% of Patients satisfied with the time they had to wait for an appointment	29	35	82.9%	86.5%	88.3%	87.9%

^{*} This is based on patients treated on this contract for their most recent course of treatment.
Figures in italics indicate the base number of FP17s or Patient Questionnaire responses are less than 100. N/A is shown where the base number of responses is less than 10 during the period. % is calculated as Quantity/Base number*100

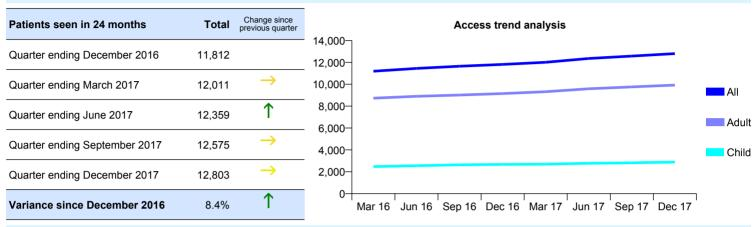


Q66 - Vital Signs At a Glance Contract Report for 101435/0057 - December 2017

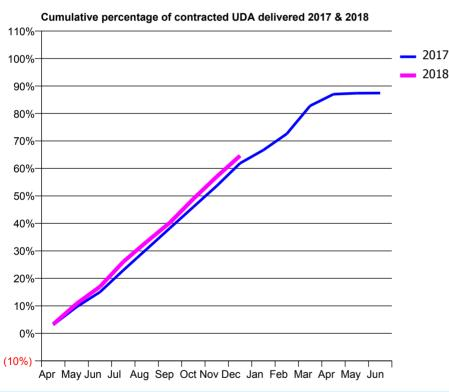
Name or company name	IDH Limited
Contract type name	GDS Contract
Purpose of contract	General
Contract start date	01/04/2007
Contract end date	

17/18 Contracted general activity (UDA)	35,973
Carry forward general activity (UDA)	0
17/18 Contracted orthodontic activity (UOA)	0
Carry forward orthodontic activity (UOA)	0
Baseline contract value	£821,617.66

ACCESS*



ACTIVITY



	Adjusted Scheduled Activity (UDA)					
Month	2017	2018				
April	1,121	1,199				
May	3,460	3,891				
June	5,404	6,114				
July	8,261	9,368				
August	11,017	11,991				
September	13,792	14,516				
October	16,543	17,600				
November	19,297	20,508				
December	22,267	23,255				
January	23,991					
February	26,116	_				
March	29,779					
April	31,296					
May	31,429					
June	31,450					

COALITI						
	Quantity	Base Number	Contract	AT	Region	England
% of FP17s for the same patient ID Re-attending within 3 months - Children		2,819	5.0%	10.1%	11.5%	12.0%
% of FP17s for the same patient ID Re-attending within 3 months - Adults		8,668	10.9%	14.5%	15.8%	15.9%
% of FP17s for the same patient ID Re-attending between 3 & 9 months - Children	1,484	2,819	52.6%	59.2%	60.5%	58.0%
% of FP17s for the same patient ID Re-attending between 3 & 9 months - Adults	3,689	8,668	42.6%	50.6%	51.8%	50.5%
% of FP17s for Band 1 Urgent Courses	793	10,841	7.3%	10.3%	9.5%	9.0%
% of FP17s Relating to Free Repair or Replacements	68	10,841	0.6%	0.9%	0.7%	0.8%
% of FP17s Relating to Continuations	161	10,841	1.5%	1.1%	1.0%	1.1%
% of Patients satisfied with the dentistry they have received	44	50	88.0%	92.2%	92.1%	91.5%
% of Patients satisfied with the time they had to wait for an appointment	45	50	90.0%	86.5%	88.3%	87.9%



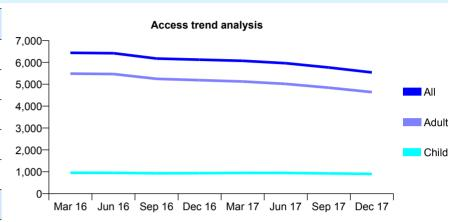
Q66 - Vital Signs At a Glance Contract Report for 101435/0075 - December 2017

Name or company name	IDH Limited
Contract type name	GDS Contract
Purpose of contract	General
Contract start date	10/12/2007
Contract end date	

17/18 Contracted general activity (UDA)	19,750
Carry forward general activity (UDA)	0
17/18 Contracted orthodontic activity (UOA)	0
Carry forward orthodontic activity (UOA)	0
Baseline contract value	£494,705.05

ACCESS*

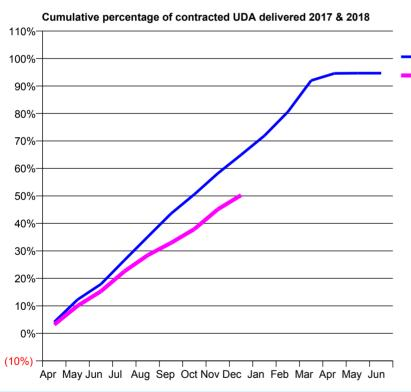




2017

2018

ACTIVITY



	Adjusted Scheduled Acti	vity (UDA)
Month	2017	2018
April	691	624
May	2,057	1,981
June	3,000	3,025
July	4,453	4,448
August	5,881	5,616
September	7,299	6,500
October	8,473	7,495
November	9,744	8,907
December	10,878	9,928
January	12,046	
February	13,492	_
March	15,406	
April	15,841	
May	15,855	
June	15,854	-

Q0/12.1.						
	Quantity	Base Number	Contract	AT	Region	England
% of FP17s for the same patient ID Re-attending within 3 months - Children	22	831	2.6%	10.1%	11.5%	12.0%
% of FP17s for the same patient ID Re-attending within 3 months - Adults	295	4,083	7.2%	14.5%	15.8%	15.9%
% of FP17s for the same patient ID Re-attending between 3 & 9 months - Children	433	831	52.1%	59.2%	60.5%	58.0%
% of FP17s for the same patient ID Re-attending between 3 & 9 months - Adults	2,116	4,083	51.8%	50.6%	51.8%	50.5%
% of FP17s for Band 1 Urgent Courses	187	4,730	4.0%	10.3%	9.5%	9.0%
% of FP17s Relating to Free Repair or Replacements	34	4,730	0.7%	0.9%	0.7%	0.8%
% of FP17s Relating to Continuations	59	4,730	1.2%	1.1%	1.0%	1.1%
% of Patients satisfied with the dentistry they have received	10	10	100.0%	92.2%	92.1%	91.5%
% of Patients satisfied with the time they had to wait for an appointment	9	10	90.0%	86.5%	88.3%	87.9%

^{*} This is based on patients treated on this contract for their most recent course of treatment.
Figures in italics indicate the base number of FP17s or Patient Questionnaire responses are less than 100. N/A is shown where the base number of responses is less than 10 during the period. % is calculated as Quantity/Base number*100



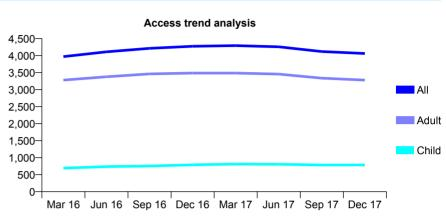
Q66 - Vital Signs At a Glance Contract Report for 102601/0001 - December 2017

Name or company name	Smile Care Plymouth Ltd
Contract type name	GDS Contract
Purpose of contract	General
Contract start date	01/09/2012
Contract end date	

17/18 Contracted general activity (UDA)	18,000
Carry forward general activity (UDA)	0
17/18 Contracted orthodontic activity (UOA)	0
Carry forward orthodontic activity (UOA)	0
Baseline contract value	£427,826.30

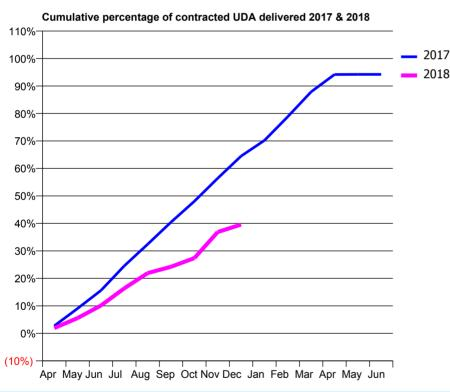
ACCESS*





2017

ACTIVITY



	Adjusted Scheduled Acti	vity (UDA)
Month	2017	2018
April	383	346
May	1,269	1,001
June	2,186	1,823
July	3,440	2,952
August	4,542	3,946
September	5,666	4,362
October	6,729	4,929
November	7,901	6,637
December	9,030	7,128
January	9,826	
February	11,035	
March	12,305	
April	13,184	
May	13,191	
June	13,189	

40.1=11.						
	Quantity	Base Number	Contract	AT	Region	England
% of FP17s for the same patient ID Re-attending within 3 months - Children	38	642	5.9%	10.1%	11.5%	12.0%
% of FP17s for the same patient ID Re-attending within 3 months - Adults	294	2,661	11.0%	14.5%	15.8%	15.9%
% of FP17s for the same patient ID Re-attending between 3 & 9 months - Children	313	642	48.8%	59.2%	60.5%	58.0%
% of FP17s for the same patient ID Re-attending between 3 & 9 months - Adults	1,301	2,661	48.9%	50.6%	51.8%	50.5%
% of FP17s for Band 1 Urgent Courses	511	3,074	16.6%	10.3%	9.5%	9.0%
% of FP17s Relating to Free Repair or Replacements	29	3,074	0.9%	0.9%	0.7%	0.8%
% of FP17s Relating to Continuations	9	3,074	0.3%	1.1%	1.0%	1.1%
% of Patients satisfied with the dentistry they have received	3	3	N/A	92.2%	92.1%	91.5%
% of Patients satisfied with the time they had to wait for an appointment	3	3	N/A	86.5%	88.3%	87.9%

^{*} This is based on patients treated on this contract for their most recent course of treatment.

Figures in italics indicate the base number of FP17s or Patient Questionnaire responses are less than 100. N/A is shown where the base number of responses is less than 10 during the period. % is calculated as Quantity/Base number*100



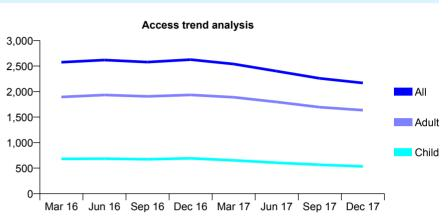
Q66 - Vital Signs At a Glance Contract Report for 102601/0002 - December 2017

Name or company name	Smile Care Plymouth Ltd
Contract type name	PDS Contract
Purpose of contract	General
Contract start date	01/09/2012
Contract end date	31/08/2022

17/18 Contracted general activity (UDA)	7,000
Carry forward general activity (UDA)	131
17/18 Contracted orthodontic activity (UOA)	0
Carry forward orthodontic activity (UOA)	0
Baseline contract value	£163,913.15

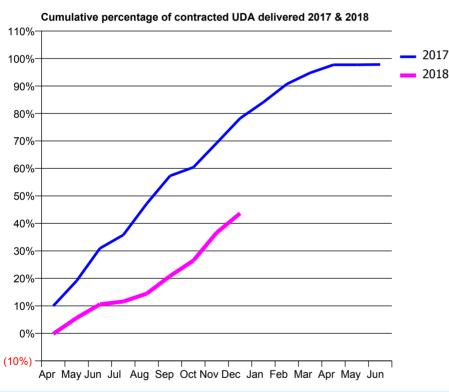
ACCESS*





2017

ACTIVITY



	Adjusted Scheduled Act	ivity (UDA)
Month	2017	2018
April	698	-15
May	1,337	392
June	2,167	740
July	2,507	811
August	3,302	1,012
September	4,011	1,459
October	4,229	1,854
November	4,848	2,566
December	5,476	3,058
January	5,889	
February	6,348	_
March	6,633	
April	6,840	
May	6,840	
June	6,846	

40/12/1						
	Quantity	Base Number	Contract	AT	Region	England
% of FP17s for the same patient ID Re-attending within 3 months - Children	22	371	5.9%	10.1%	11.5%	12.0%
% of FP17s for the same patient ID Re-attending within 3 months - Adults	156	1,148	13.6%	14.5%	15.8%	15.9%
% of FP17s for the same patient ID Re-attending between 3 & 9 months - Children	107	371	28.8%	59.2%	60.5%	58.0%
% of FP17s for the same patient ID Re-attending between 3 & 9 months - Adults	315	1,148	27.4%	50.6%	51.8%	50.5%
% of FP17s for Band 1 Urgent Courses	348	1,436	24.2%	10.3%	9.5%	9.0%
% of FP17s Relating to Free Repair or Replacements	12	1,436	0.8%	0.9%	0.7%	0.8%
% of FP17s Relating to Continuations	9	1,436	0.6%	1.1%	1.0%	1.1%
% of Patients satisfied with the dentistry they have received	3	3	N/A	92.2%	92.1%	91.5%
% of Patients satisfied with the time they had to wait for an appointment	0	3	N/A	86.5%	88.3%	87.9%



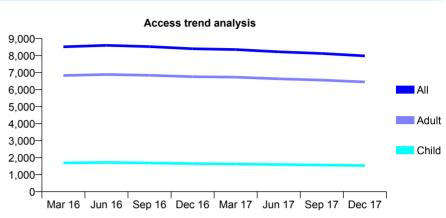
Q66 - Vital Signs At a Glance Contract Report for 102849/0001 - December 2017

Name or company name	Kings Avenue Partnership
Contract type name	GDS Contract
Purpose of contract	General
Contract start date	06/12/2013
Contract end date	

17/18 Contracted general activity (UDA)	26,339
Carry forward general activity (UDA)	0
17/18 Contracted orthodontic activity (UOA)	0
Carry forward orthodontic activity (UOA)	0
Baseline contract value	£650,427.05

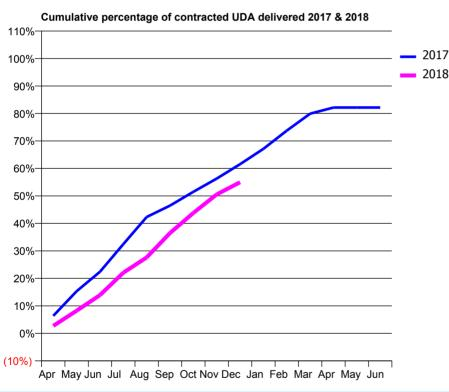
ACCESS*





2017

ACTIVITY



Adjusted Scheduled Activity (UDA)				
Month	2017	2018		
April	1,680	721		
May	4,039	2,170		
June	5,903	3,663		
July	8,551	5,810		
August	11,149	7,279		
September	12,242	9,613		
October	13,566	11,541		
November	14,829	13,316		
December	16,210	14,480		
January	17,680			
February	19,429	_		
March	21,049			
April	21,639			
May	21,638			
June	21,638			

Q0/12.1.						
	Quantity	Base Number	Contract	AT	Region	England
% of FP17s for the same patient ID Re-attending within 3 months - Children	103	1,662	6.2%	10.1%	11.5%	12.0%
% of FP17s for the same patient ID Re-attending within 3 months - Adults	858	6,563	13.1%	14.5%	15.8%	15.9%
% of FP17s for the same patient ID Re-attending between 3 & 9 months - Children	919	1,662	55.3%	59.2%	60.5%	58.0%
% of FP17s for the same patient ID Re-attending between 3 & 9 months - Adults	3,286	6,563	50.1%	50.6%	51.8%	50.5%
% of FP17s for Band 1 Urgent Courses	733	7,869	9.3%	10.3%	9.5%	9.0%
% of FP17s Relating to Free Repair or Replacements	141	7,869	1.8%	0.9%	0.7%	0.8%
% of FP17s Relating to Continuations	56	7,869	0.7%	1.1%	1.0%	1.1%
% of Patients satisfied with the dentistry they have received	10	11	90.9%	92.2%	92.1%	91.5%
% of Patients satisfied with the time they had to wait for an appointment	8	11	72.7%	86.5%	88.3%	87.9%

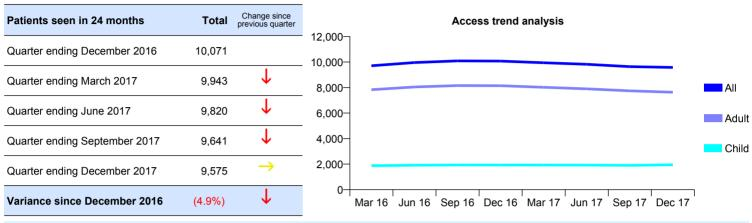


Q66 - Vital Signs At a Glance Contract Report for 106828/0001 - December 2017

Name or company name	Fairfield House
Contract type name	GDS Contract
Purpose of contract	General and Orthodontic
Contract start date	01/10/2014
Contract end date	

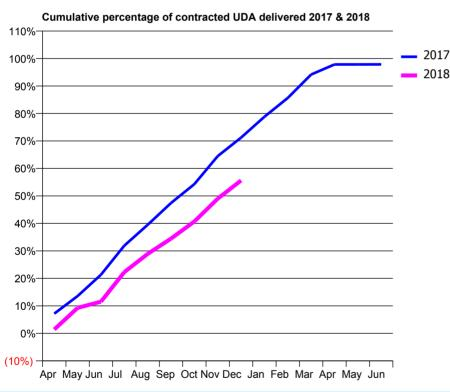
17/18 Contracted general activity (UDA)	29,644
Carry forward general activity (UDA)	607
17/18 Contracted orthodontic activity (UOA)	27
Carry forward orthodontic activity (UOA)	0
Baseline contract value	£757,066.09

ACCESS*



2017

ACTIVITY



	Adjusted Scheduled Act	ivity (UDA)
Month	2017	2018
April	2,126	419
May	4,025	2,751
June	6,328	3,419
July	9,467	6,605
August	11,704	8,568
September	14,061	10,217
October	16,098	12,066
November	19,116	14,525
December	21,108	16,490
January	23,362	
February	25,393	_
March	27,917	
April	29,003	
May	29,003	
June	29,009	

Q0/12.1.						
	Quantity	Base Number	Contract	AT	Region	England
% of FP17s for the same patient ID Re-attending within 3 months - Children	181	2,216	8.2%	10.1%	11.5%	12.0%
% of FP17s for the same patient ID Re-attending within 3 months - Adults	1,646	8,483	19.4%	14.5%	15.8%	15.9%
% of FP17s for the same patient ID Re-attending between 3 & 9 months - Children	1,385	2,216	62.5%	59.2%	60.5%	58.0%
% of FP17s for the same patient ID Re-attending between 3 & 9 months - Adults	4,382	8,483	51.7%	50.6%	51.8%	50.5%
% of FP17s for Band 1 Urgent Courses	839	9,244	9.1%	10.3%	9.5%	9.0%
% of FP17s Relating to Free Repair or Replacements	181	9,244	2.0%	0.9%	0.7%	0.8%
% of FP17s Relating to Continuations	88	9,244	1.0%	1.1%	1.0%	1.1%
% of Patients satisfied with the dentistry they have received	27	28	96.4%	92.2%	92.1%	91.5%
% of Patients satisfied with the time they had to wait for an appointment	25	28	89.3%	86.5%	88.3%	87.9%



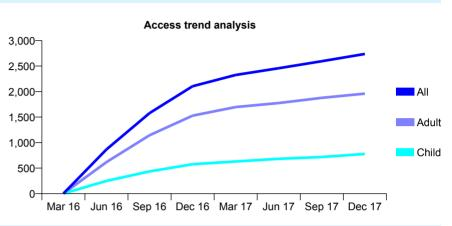
Q66 - Vital Signs At a Glance Contract Report for 107956/0002 - December 2017

Name or company name	Smile Care (Cornwall) Ltd
Contract type name	PDS Contract
Purpose of contract	General
Contract start date	15/01/2016
Contract end date	14/01/2021

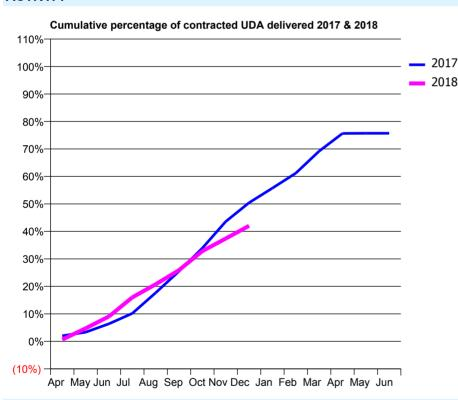
17/18 Contracted general activity (UDA)	14,000
Carry forward general activity (UDA)	0
17/18 Contracted orthodontic activity (UOA)	0
Carry forward orthodontic activity (UOA)	0
Baseline contract value	£346,794.82

ACCESS*

Patients seen in 24 months	Total	Change since previous quarter
Quarter ending December 2016	2,104	
Quarter ending March 2017	2,325	1
Quarter ending June 2017	2,457	1
Quarter ending September 2017	2,594	1
Quarter ending December 2017	2,736	1
Variance since December 2016	30.0%	1



ACTIVITY



	Adjusted Scheduled Activity (UDA)			
Month	2017	2018		
April	253	92		
May	419	664		
June	800	1,270		
July	1,271	2,241		
August	2,211	2,906		
September	3,189	3,629		
October	4,243	4,598		
November	5,448	5,237		
December	6,306	5,886		
January	6,970			
February	7,649			
March	8,649			
April	9,457			
May	9,461			
June	9,461			

COALITI						
	Quantity	Base Number	Contract	AT	Region	England
% of FP17s for the same patient ID Re-attending within 3 months - Children	60	787	7.6%	10.1%	11.5%	12.0%
% of FP17s for the same patient ID Re-attending within 3 months - Adults	359	1,854	19.4%	14.5%	15.8%	15.9%
% of FP17s for the same patient ID Re-attending between 3 & 9 months - Children	420	787	53.4%	59.2%	60.5%	58.0%
% of FP17s for the same patient ID Re-attending between 3 & 9 months - Adults	837	1,854	45.1%	50.6%	51.8%	50.5%
% of FP17s for Band 1 Urgent Courses	210	2,473	8.5%	10.3%	9.5%	9.0%
% of FP17s Relating to Free Repair or Replacements	59	2,473	2.4%	0.9%	0.7%	0.8%
% of FP17s Relating to Continuations	28	2,473	1.1%	1.1%	1.0%	1.1%
% of Patients satisfied with the dentistry they have received	5	6	N/A	92.2%	92.1%	91.5%
% of Patients satisfied with the time they had to wait for an appointment	5	6	N/A	86.5%	88.3%	87.9%



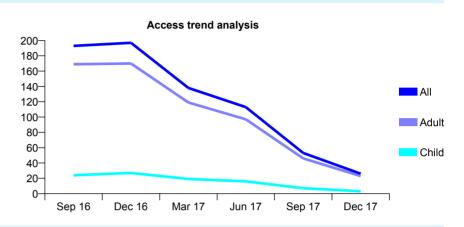
Q66 - Vital Signs At a Glance Contract Report for 107956/0003 - December 2017

Name or company name	Smile Care (Cornwall) Ltd
Contract type name	PDS Contract
Purpose of contract	General
Contract start date	08/02/2016
Contract end date	31/03/2021

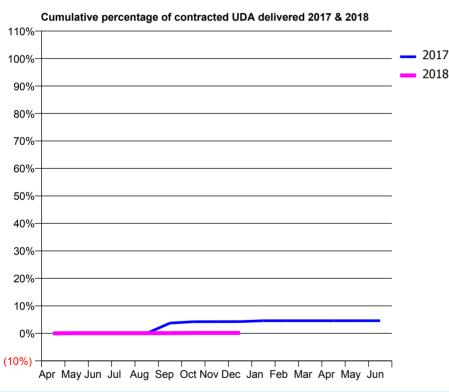
17/18 Contracted general activity (UDA)	3,889
Carry forward general activity (UDA)	0
17/18 Contracted orthodontic activity (UOA)	0
Carry forward orthodontic activity (UOA)	0
Baseline contract value	£110,782.00

ACCESS*

Patients seen in 24 months	Total	Change since previous quarter
Quarter ending December 2016	197	
Quarter ending March 2017	138	1
Quarter ending June 2017	113	→
Quarter ending September 2017	53	→
Quarter ending December 2017	26	→
Variance since December 2016	(86.8%)	1



ACTIVITY



Adjusted Scheduled Activity (UDA)				
2017	2018			
0	0			
0	3			
0	3			
0	3			
0	3			
198	3			
224	6			
225	6			
226	6			
243				
243	_			
243				
243				
243				
243				
	2017 0 0 0 0 0 198 224 225 226 243 243 243 243 243			

Q0712111						
	Quantity	Base Number	Contract	AT	Region	England
% of FP17s for the same patient ID Re-attending within 3 months - Children	0	0	N/A	10.1%	11.5%	12.0%
% of FP17s for the same patient ID Re-attending within 3 months - Adults	0	2	0.0%	14.5%	15.8%	15.9%
% of FP17s for the same patient ID Re-attending between 3 & 9 months - Children	0	0	N/A	59.2%	60.5%	58.0%
% of FP17s for the same patient ID Re-attending between 3 & 9 months - Adults	0	2	0.0%	50.6%	51.8%	50.5%
% of FP17s for Band 1 Urgent Courses	0	2	0.0%	10.3%	9.5%	9.0%
% of FP17s Relating to Free Repair or Replacements	0	2	0.0%	0.9%	0.7%	0.8%
% of FP17s Relating to Continuations	0	2	0.0%	1.1%	1.0%	1.1%
% of Patients satisfied with the dentistry they have received	0	0	N/A	92.2%	92.1%	91.5%
% of Patients satisfied with the time they had to wait for an appointment	0	0	N/A	86.5%	88.3%	87.9%

^{*} This is based on patients treated on this contract for their most recent course of treatment.
Figures in italics indicate the base number of FP17s or Patient Questionnaire responses are less than 100. N/A is shown where the base number of responses is less than 10 during the period. % is calculated as Quantity/Base number*100

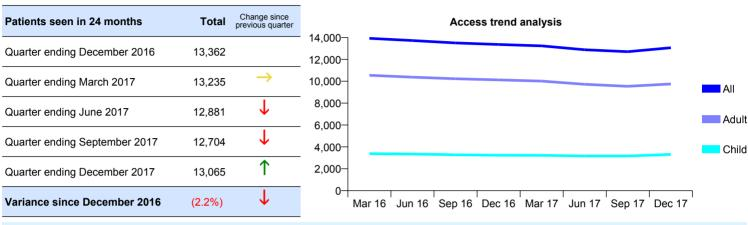


Q66 - Vital Signs At a Glance Contract Report for 107980/0001 - December 2017

Name or company name	BM Pearson Ltd
Contract type name	GDS Contract
Purpose of contract	General
Contract start date	01/10/2006
Contract end date	

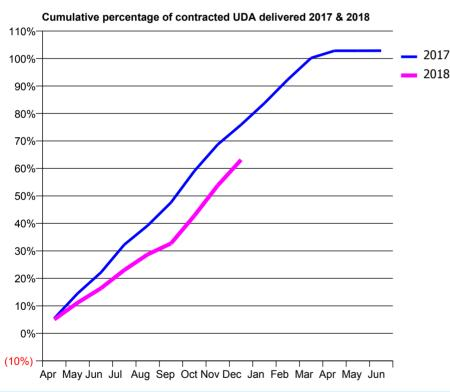
17/18 Contracted general activity (UDA)	36,970
Carry forward general activity (UDA)	-731
17/18 Contracted orthodontic activity (UOA)	0
Carry forward orthodontic activity (UOA)	0
Baseline contract value	£1,213,270.37

ACCESS*



2017

ACTIVITY



Adjusted Scheduled Activity (UDA)				
Month	2017	2018		
April	1,999	1,871		
May	5,306	4,124		
June	8,100	6,067		
July	11,802	8,520		
August	14,337	10,622		
September	17,406	12,101		
October	21,580	15,829		
November	25,115	19,891		
December	27,737	23,342		
January	30,607			
February	33,747			
March	36,619			
April	37,577			
May	37,572			
June	37,583			

Q0/12.1.						
	Quantity	Base Number	Contract	AT	Region	England
% of FP17s for the same patient ID Re-attending within 3 months - Children	213	3,028	7.0%	10.1%	11.5%	12.0%
% of FP17s for the same patient ID Re-attending within 3 months - Adults	1,005	7,482	13.4%	14.5%	15.8%	15.9%
% of FP17s for the same patient ID Re-attending between 3 & 9 months - Children	1,411	3,028	46.6%	59.2%	60.5%	58.0%
% of FP17s for the same patient ID Re-attending between 3 & 9 months - Adults	2,912	7,482	38.9%	50.6%	51.8%	50.5%
% of FP17s for Band 1 Urgent Courses	1,290	10,088	12.8%	10.3%	9.5%	9.0%
% of FP17s Relating to Free Repair or Replacements	59	10,088	0.6%	0.9%	0.7%	0.8%
% of FP17s Relating to Continuations	47	10,088	0.5%	1.1%	1.0%	1.1%
% of Patients satisfied with the dentistry they have received	12	13	92.3%	92.2%	92.1%	91.5%
% of Patients satisfied with the time they had to wait for an appointment	9	13	69.2%	86.5%	88.3%	87.9%



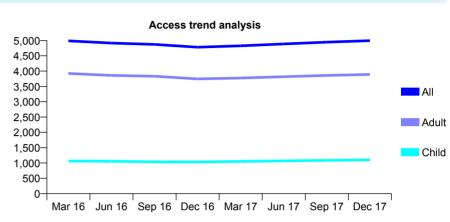
Q66 - Vital Signs At a Glance Contract Report for 108111/0001 - December 2017

Name or company name	Chulmleigh Dental Practice LTD
Contract type name	GDS Contract
Purpose of contract	General
Contract start date	01/11/2007
Contract end date	

17/18 Contracted general activity (UDA)	12,315
Carry forward general activity (UDA)	0
17/18 Contracted orthodontic activity (UOA)	0
Carry forward orthodontic activity (UOA)	0
Baseline contract value	£335,051.43

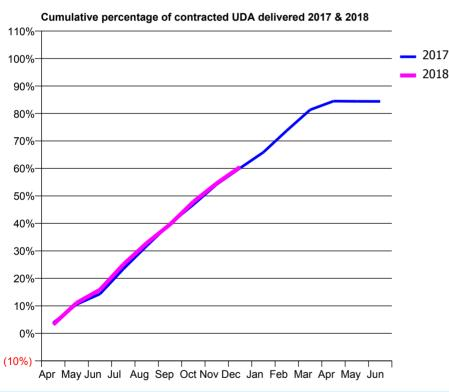
ACCESS*





2017

ACTIVITY



Adjusted Scheduled Activity (UDA)				
Month	2017	2018		
April	473	392		
May	1,297	1,367		
June	1,764	1,956		
July	2,883	3,086		
August	3,917	4,046		
September	4,908	4,883		
October	5,766	5,893		
November	6,674	6,724		
December	7,403	7,454		
January	8,114			
February	9,085	_		
March	10,015			
April	10,403			
May	10,394			
June	10,393			

Q0/12.1.						
	Quantity	Base Number	Contract	AT	Region	England
% of FP17s for the same patient ID Re-attending within 3 months - Children	42	1,138	3.7%	10.1%	11.5%	12.0%
% of FP17s for the same patient ID Re-attending within 3 months - Adults	486	4,024	12.1%	14.5%	15.8%	15.9%
% of FP17s for the same patient ID Re-attending between 3 & 9 months - Children	654	1,138	57.5%	59.2%	60.5%	58.0%
% of FP17s for the same patient ID Re-attending between 3 & 9 months - Adults	2,106	4,024	52.3%	50.6%	51.8%	50.5%
% of FP17s for Band 1 Urgent Courses	276	4,054	6.8%	10.3%	9.5%	9.0%
% of FP17s Relating to Free Repair or Replacements	61	4,054	1.5%	0.9%	0.7%	0.8%
% of FP17s Relating to Continuations	29	4,054	0.7%	1.1%	1.0%	1.1%
% of Patients satisfied with the dentistry they have received	12	13	92.3%	92.2%	92.1%	91.5%
% of Patients satisfied with the time they had to wait for an appointment	12	13	92.3%	86.5%	88.3%	87.9%

^{*} This is based on patients treated on this contract for their most recent course of treatment.
Figures in italics indicate the base number of FP17s or Patient Questionnaire responses are less than 100. N/A is shown where the base number of responses is less than 10 during the period. % is calculated as Quantity/Base number*100



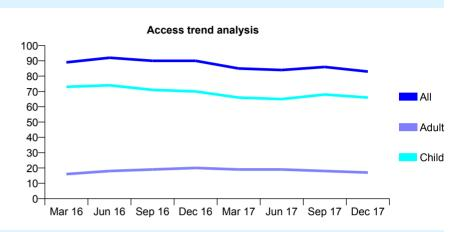
Q66 - Vital Signs At a Glance Contract Report for 109053/0001 - December 2017

Name or company name	Modbury Dental Practice Ltd
Contract type name	GDS Contract
Purpose of contract	General
Contract start date	01/07/2014
Contract end date	

17/18 Contracted general activity (UDA)	172
Carry forward general activity (UDA)	0
17/18 Contracted orthodontic activity (UOA)	0
Carry forward orthodontic activity (UOA)	0
Baseline contract value	£4,789.65

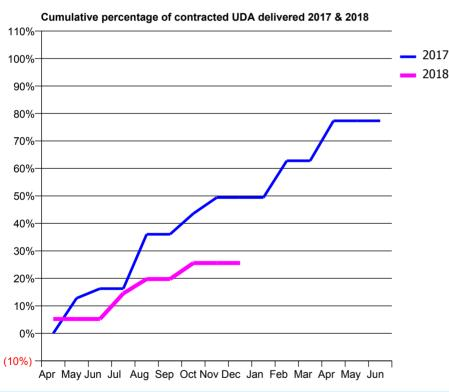
ACCESS*

Patients seen in 24 months	Total	Change since previous quarter
Quarter ending December 2016	90	
Quarter ending March 2017	85	1
Quarter ending June 2017	84	→
Quarter ending September 2017	86	1
Quarter ending December 2017	83	→
Variance since December 2016	(7.8%)	1



2017

ACTIVITY



	Adjusted Schedule	ed Activity (UDA)
Month	2017	2018
April	0	9
May	22	9
June	28	9
July	28	25
August	62	34
September	62	34
October	75	44
November	85	44
December	85	44
January	85	
February	108	
March	108	
April	133	
May	133	
June	133	

QUALITY

4071211						
	Quantity	Base Number	Contract	AT	Region	England
% of FP17s for the same patient ID Re-attending within 3 months - Children	3	71	4.2%	10.1%	11.5%	12.0%
% of FP17s for the same patient ID Re-attending within 3 months - Adults	0	7	0.0%	14.5%	15.8%	15.9%
% of FP17s for the same patient ID Re-attending between 3 & 9 months - Children	43	71	60.6%	59.2%	60.5%	58.0%
% of FP17s for the same patient ID Re-attending between 3 & 9 months - Adults	1	7	14.3%	50.6%	51.8%	50.5%
% of FP17s for Band 1 Urgent Courses	0	58	0.0%	10.3%	9.5%	9.0%
% of FP17s Relating to Free Repair or Replacements	0	58	0.0%	0.9%	0.7%	0.8%
% of FP17s Relating to Continuations	1	58	1.7%	1.1%	1.0%	1.1%
% of Patients satisfied with the dentistry they have received	0	0	N/A	92.2%	92.1%	91.5%
% of Patients satisfied with the time they had to wait for an appointment	0	0	N/A	86.5%	88.3%	87.9%

* This is based on patients treated on this contract for their most recent course of treatment.
Figures in italics indicate the base number of FP17s or Patient Questionnaire responses are less than 100. N/A is shown where the base number of responses is less than 10 during the period. % is calculated as Quantity/Base number*100



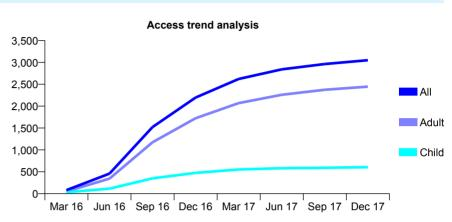
Q66 - Vital Signs At a Glance Contract Report for 110426/0001 - December 2017

Name or company name	Mount Wise Dental Practice
Contract type name	GDS Contract
Purpose of contract	General
Contract start date	01/01/2016
Contract end date	

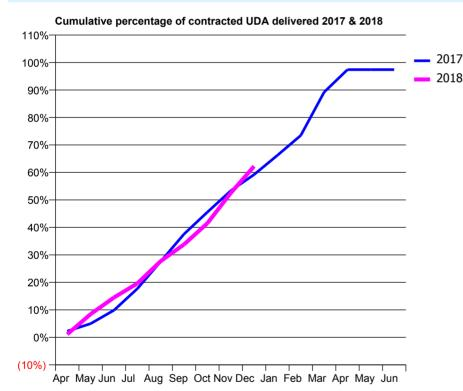
17/18 Contracted general activity (UDA)	6,069
Carry forward general activity (UDA)	0
17/18 Contracted orthodontic activity (UOA)	0
Carry forward orthodontic activity (UOA)	0
Baseline contract value	£163,661.49

ACCESS*

Patients seen in 24 months	Total	Change since previous quarter
Quarter ending December 2016	2,196	
Quarter ending March 2017	2,621	1
Quarter ending June 2017	2,840	1
Quarter ending September 2017	2,963	1
Quarter ending December 2017	3,049	1
Variance since December 2016	38.8%	1



ACTIVITY



Adjusted Scheduled Activity (UDA)				
Month	2017	2018		
April	133	68		
May	293	514		
June	580	880		
July	1,039	1,191		
August	1,622	1,683		
September	2,207	2,052		
October	2,677	2,519		
November	3,133	3,187		
December	3,479	3,779		
January	3,890			
February	4,315			
March	5,240			
April	5,720			
May	5,721			
June	5,721			
	-			

	Quantity	Base Number	Contract	AT	Region	England
% of FP17s for the same patient ID Re-attending within 3 months - Children	53	559	9.5%	10.1%	11.5%	12.0%
% of FP17s for the same patient ID Re-attending within 3 months - Adults	348	2,287	15.2%	14.5%	15.8%	15.9%
% of FP17s for the same patient ID Re-attending between 3 & 9 months - Children	239	559	42.8%	59.2%	60.5%	58.0%
% of FP17s for the same patient ID Re-attending between 3 & 9 months - Adults	1,039	2,287	45.4%	50.6%	51.8%	50.5%
% of FP17s for Band 1 Urgent Courses	49	1,639	3.0%	10.3%	9.5%	9.0%
% of FP17s Relating to Free Repair or Replacements	12	1,639	0.7%	0.9%	0.7%	0.8%
% of FP17s Relating to Continuations	32	1,639	2.0%	1.1%	1.0%	1.1%
% of Patients satisfied with the dentistry they have received	4	5	N/A	92.2%	92.1%	91.5%
% of Patients satisfied with the time they had to wait for an appointment	4	5	N/A	86.5%	88.3%	87.9%



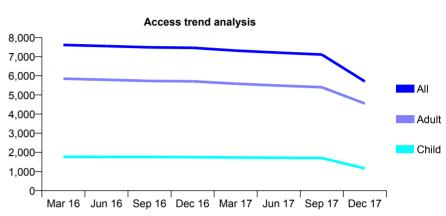
Q66 - Vital Signs At a Glance Contract Report for 110698/0008 - December 2017

Name or company name	Primecare Oral Health Services Ltd
Contract type name	PDS Plus Contract
Purpose of contract	General
Contract start date	21/02/2011
Contract end date	30/09/2017

17/18 Contracted general activity (UDA)	9,058
Carry forward general activity (UDA)	205
17/18 Contracted orthodontic activity (UOA)	0
Carry forward orthodontic activity (UOA)	0
Baseline contract value	£135,106.42

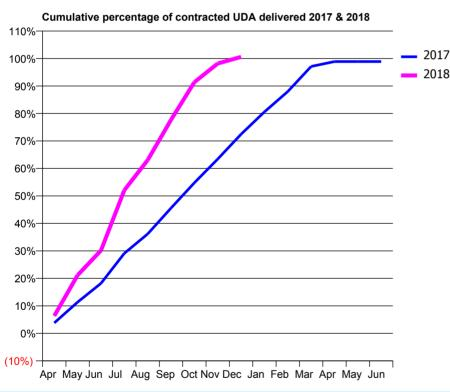
ACCESS*





2017

ACTIVITY



	Adjusted Scheduled Acti	ivity (UDA)
Month	2017	2018
April	687	576
May	2,061	1,917
June	3,297	2,731
July	5,274	4,719
August	6,555	5,710
September	8,260	7,038
October	9,924	8,278
November	11,490	8,893
December	13,123	9,109
January	14,597	
February	15,937	
March	17,589	
April	17,911	
May	17,911	
June	17,911	

40712111						
	Quantity	Base Number	Contract	AT	Region	England
% of FP17s for the same patient ID Re-attending within 3 months - Children	55	1,430	3.8%	10.1%	11.5%	12.0%
% of FP17s for the same patient ID Re-attending within 3 months - Adults	347	3,361	10.3%	14.5%	15.8%	15.9%
% of FP17s for the same patient ID Re-attending between 3 & 9 months - Children	987	1,430	69.0%	59.2%	60.5%	58.0%
% of FP17s for the same patient ID Re-attending between 3 & 9 months - Adults	1,032	3,361	30.7%	50.6%	51.8%	50.5%
% of FP17s for Band 1 Urgent Courses	381	4,613	8.3%	10.3%	9.5%	9.0%
% of FP17s Relating to Free Repair or Replacements	24	4,613	0.5%	0.9%	0.7%	0.8%
% of FP17s Relating to Continuations	62	4,613	1.3%	1.1%	1.0%	1.1%
% of Patients satisfied with the dentistry they have received	23	24	95.8%	92.2%	92.1%	91.5%
% of Patients satisfied with the time they had to wait for an appointment	22	24	91.7%	86.5%	88.3%	87.9%

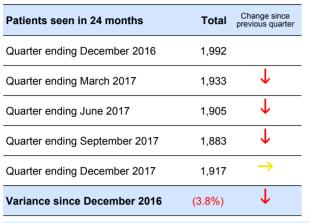


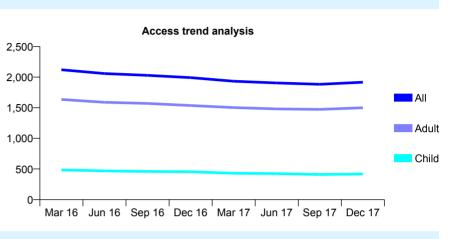
Q66 - Vital Signs At a Glance Contract Report for 110744/0001 - December 2017

Name or company name	Peks Dental LTD
Contract type name	GDS Contract
Purpose of contract	General
Contract start date	01/09/2009
Contract end date	

17/18 Contracted general activity (UDA)	6,000
Carry forward general activity (UDA)	49
17/18 Contracted orthodontic activity (UOA)	0
Carry forward orthodontic activity (UOA)	0
Baseline contract value	£162,707.48

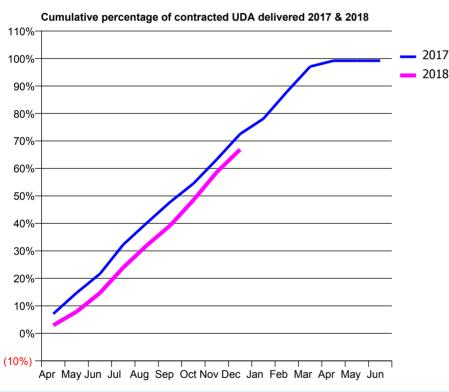
ACCESS*





2017

ACTIVITY



	Adjusted Scheduled Activ	vity (UDA)
Month	2017	2018
April	426	176
May	884	474
June	1,299	883
July	1,939	1,439
August	2,408	1,918
September	2,865	2,352
October	3,270	2,908
November	3,796	3,519
December	4,352	4,013
January	4,686	
February	5,269	
March	5,823	
April	5,951	
May	5,951	
June	5,951	

40712111						
	Quantity	Base Number	Contract	AT	Region	England
% of FP17s for the same patient ID Re-attending within 3 months - Children	16	399	4.0%	10.1%	11.5%	12.0%
% of FP17s for the same patient ID Re-attending within 3 months - Adults	154	1,377	11.2%	14.5%	15.8%	15.9%
% of FP17s for the same patient ID Re-attending between 3 & 9 months - Children	232	399	58.1%	59.2%	60.5%	58.0%
% of FP17s for the same patient ID Re-attending between 3 & 9 months - Adults	642	1,377	46.6%	50.6%	51.8%	50.5%
% of FP17s for Band 1 Urgent Courses	160	1,709	9.4%	10.3%	9.5%	9.0%
% of FP17s Relating to Free Repair or Replacements	3	1,709	0.2%	0.9%	0.7%	0.8%
% of FP17s Relating to Continuations	11	1,709	0.6%	1.1%	1.0%	1.1%
% of Patients satisfied with the dentistry they have received	6	8	N/A	92.2%	92.1%	91.5%
% of Patients satisfied with the time they had to wait for an appointment	7	8	N/A	86.5%	88.3%	87.9%

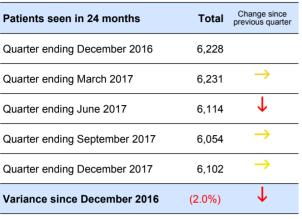


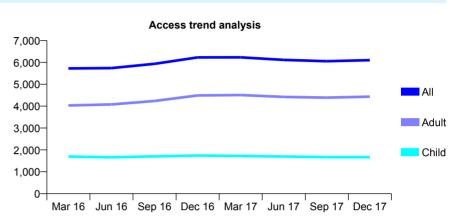
Q66 - Vital Signs At a Glance Contract Report for 111481/0003 - December 2017

Name or company name	Pure Dental Care Ltd
Contract type name	GDS Contract
Purpose of contract	General
Contract start date	01/02/2007
Contract end date	

17/18 Contracted general activity (UDA)	18,235
Carry forward general activity (UDA)	613
17/18 Contracted orthodontic activity (UOA)	0
Carry forward orthodontic activity (UOA)	0
Baseline contract value	£470,155.52

ACCESS*

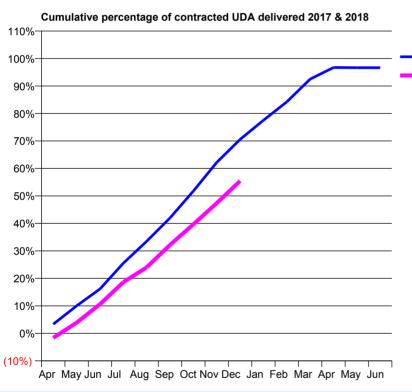




2017

2018

ACTIVITY



	Adjusted Scheduled Act	ivity (UDA)
Month	2017	2018
April	611	-304
May	1,827	705
June	2,947	1,933
July	4,653	3,394
August	6,110	4,378
September	7,656	5,865
October	9,439	7,232
November	11,338	8,638
December	12,866	10,111
January	14,135	
February	15,358	
March	16,866	
April	17,637	
May	17,623	
June	17,622	

4071211						
	Quantity	Base Number	Contract	AT	Region	England
% of FP17s for the same patient ID Re-attending within 3 months - Children	151	1,892	8.0%	10.1%	11.5%	12.0%
% of FP17s for the same patient ID Re-attending within 3 months - Adults	591	4,438	13.3%	14.5%	15.8%	15.9%
% of FP17s for the same patient ID Re-attending between 3 & 9 months - Children	1,198	1,892	63.3%	59.2%	60.5%	58.0%
% of FP17s for the same patient ID Re-attending between 3 & 9 months - Adults	2,598	4,438	58.5%	50.6%	51.8%	50.5%
% of FP17s for Band 1 Urgent Courses	549	6,035	9.1%	10.3%	9.5%	9.0%
% of FP17s Relating to Free Repair or Replacements	44	6,035	0.7%	0.9%	0.7%	0.8%
% of FP17s Relating to Continuations	36	6,035	0.6%	1.1%	1.0%	1.1%
% of Patients satisfied with the dentistry they have received	9	9	N/A	92.2%	92.1%	91.5%
% of Patients satisfied with the time they had to wait for an appointment	8	9	N/A	86.5%	88.3%	87.9%

^{*} This is based on patients treated on this contract for their most recent course of treatment.
Figures in italics indicate the base number of FP17s or Patient Questionnaire responses are less than 100. N/A is shown where the base number of responses is less than 10 during the period. % is calculated as Quantity/Base number*100



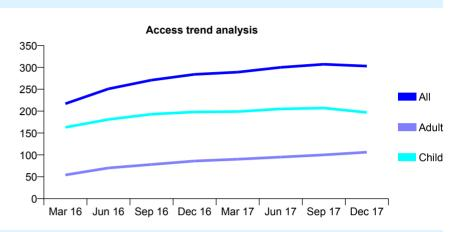
Q66 - Vital Signs At a Glance Contract Report for 113093/0001 - December 2017

Name or company name	ELCK Limited
Contract type name	GDS Contract
Purpose of contract	General
Contract start date	01/10/2015
Contract end date	_

17/18 Contracted general activity (UDA)	600
Carry forward general activity (UDA)	-2
17/18 Contracted orthodontic activity (UOA)	0
Carry forward orthodontic activity (UOA)	0
Baseline contract value	£14,393.99

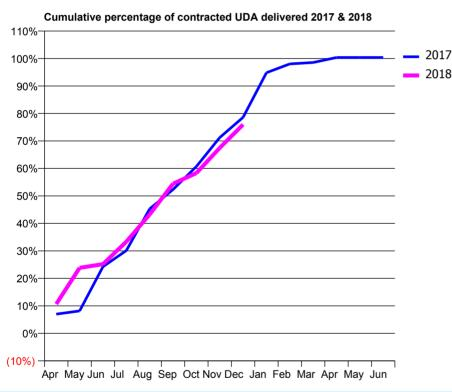
ACCESS*

Patients seen in 24 months	Total	Change since previous quarter
Quarter ending December 2016	284	
Quarter ending March 2017	289	\rightarrow
Quarter ending June 2017	300	1
Quarter ending September 2017	307	1
Quarter ending December 2017	303	↓
Variance since December 2016	6.7%	1



2017

ACTIVITY



	Adjusted Scheduled Activi	ty (UDA)
Month	2017	2018
April	42	64
May	49	143
June	146	151
July	181	200
August	272	260
September	314	327
October	364	350
November	427	405
December	472	456
January	569	
February	588	_
March	591	
April	602	
May	602	
June	602	

	Quantity	Base Number	Contract	AT	Region	England
% of FP17s for the same patient ID Re-attending within 3 months - Children	10	248	4.0%	10.1%	11.5%	12.0%
% of FP17s for the same patient ID Re-attending within 3 months - Adults	8	76	10.5%	14.5%	15.8%	15.9%
% of FP17s for the same patient ID Re-attending between 3 & 9 months - Children	176	248	71.0%	59.2%	60.5%	58.0%
% of FP17s for the same patient ID Re-attending between 3 & 9 months - Adults	45	76	59.2%	50.6%	51.8%	50.5%
% of FP17s for Band 1 Urgent Courses	4	319	1.3%	10.3%	9.5%	9.0%
% of FP17s Relating to Free Repair or Replacements	0	319	0.0%	0.9%	0.7%	0.8%
% of FP17s Relating to Continuations	11	319	3.4%	1.1%	1.0%	1.1%
% of Patients satisfied with the dentistry they have received	0	0	N/A	92.2%	92.1%	91.5%
% of Patients satisfied with the time they had to wait for an appointment	0	0	N/A	86.5%	88.3%	87.9%



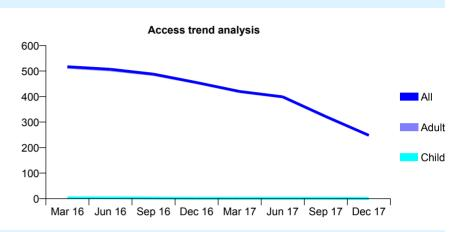
Q66 - Vital Signs At a Glance Contract Report for 113972/0002 - December 2017

Name or company name	Access Dental Ltd
Contract type name	PDS Contract
Purpose of contract	General
Contract start date	01/04/2007
Contract end date	31/03/2019

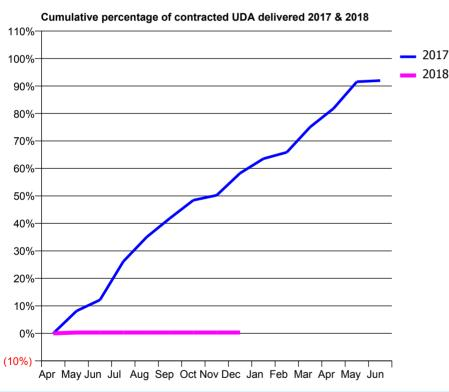
17/18 Contracted general activity (UDA)	1,000
Carry forward general activity (UDA)	0
17/18 Contracted orthodontic activity (UOA)	0
Carry forward orthodontic activity (UOA)	0
Baseline contract value	£1.01

ACCESS*

Patients seen in 24 months	Total	Change since previous quarter
Quarter ending December 2016	455	
Quarter ending March 2017	420	1
Quarter ending June 2017	399	1
Quarter ending September 2017	322	1
Quarter ending December 2017	248	1
Variance since December 2016	(45.5%)	1



ACTIVITY



	Adjusted Scheduled Activi	ty (UDA)
Month	2017	2018
April	0	0
May	82	3
June	122	3
July	261	3
August	350	3
September	419	3
October	484	3
November	502	3
December	583	3
January	635	
February	659	_
March	751	
April	818	
May	915	
June	920	

40712111						
	Quantity	Base Number	Contract	AT	Region	England
% of FP17s for the same patient ID Re-attending within 3 months - Children	0	0	N/A	10.1%	11.5%	12.0%
% of FP17s for the same patient ID Re-attending within 3 months - Adults	2	72	2.8%	14.5%	15.8%	15.9%
% of FP17s for the same patient ID Re-attending between 3 & 9 months - Children	0	0	N/A	59.2%	60.5%	58.0%
% of FP17s for the same patient ID Re-attending between 3 & 9 months - Adults	6	72	8.3%	50.6%	51.8%	50.5%
% of FP17s for Band 1 Urgent Courses	0	1	0.0%	10.3%	9.5%	9.0%
% of FP17s Relating to Free Repair or Replacements	0	1	0.0%	0.9%	0.7%	0.8%
% of FP17s Relating to Continuations	0	1	0.0%	1.1%	1.0%	1.1%
% of Patients satisfied with the dentistry they have received	0	0	N/A	92.2%	92.1%	91.5%
% of Patients satisfied with the time they had to wait for an appointment	0	0	N/A	86.5%	88.3%	87.9%

^{*} This is based on patients treated on this contract for their most recent course of treatment.
Figures in italics indicate the base number of FP17s or Patient Questionnaire responses are less than 100. N/A is shown where the base number of responses is less than 10 during the period. % is calculated as Quantity/Base number*100



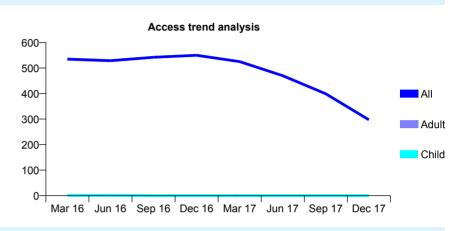
Q66 - Vital Signs At a Glance Contract Report for 113972/0003 - December 2017

Name or company name	Access Dental Ltd
Contract type name	PDS Contract
Purpose of contract	General
Contract start date	01/04/2007
Contract end date	31/03/2019

17/18 Contracted general activity (UDA)	1,500
Carry forward general activity (UDA)	0
17/18 Contracted orthodontic activity (UOA)	0
Carry forward orthodontic activity (UOA)	0
Baseline contract value	£1.01

ACCESS*

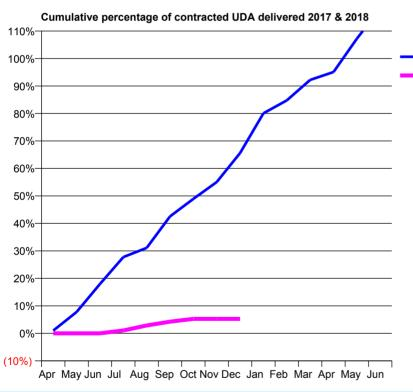
Patients seen in 24 months	Total	Change since previous quarter
Quarter ending December 2016	550	
Quarter ending March 2017	525	1
Quarter ending June 2017	470	1
Quarter ending September 2017	399	1
Quarter ending December 2017	297	1
Variance since December 2016	(46.0%)	1



2017

2018

ACTIVITY



	Adjusted Scheduled Activ	• ` '
Month	2017	2018
April	15	0
May	117	0
June	270	0
July	416	16
August	466	43
September	638	64
October	734	79
November	826	79
December	984	79
January	1,201	
February	1,271	
March	1,383	
April	1,426	
May	1,608	
June	1,771	

	Quantity	Base Number	Contract	AT	Region	England
% of FP17s for the same patient ID Re-attending within 3 months - Children	0	0	N/A	10.1%	11.5%	12.0%
% of FP17s for the same patient ID Re-attending within 3 months - Adults	15	110	13.6%	14.5%	15.8%	15.9%
% of FP17s for the same patient ID Re-attending between 3 & 9 months - Children	0	0	N/A	59.2%	60.5%	58.0%
% of FP17s for the same patient ID Re-attending between 3 & 9 months - Adults	11	110	10.0%	50.6%	51.8%	50.5%
% of FP17s for Band 1 Urgent Courses	0	18	0.0%	10.3%	9.5%	9.0%
% of FP17s Relating to Free Repair or Replacements	0	18	0.0%	0.9%	0.7%	0.8%
% of FP17s Relating to Continuations	0	18	0.0%	1.1%	1.0%	1.1%
% of Patients satisfied with the dentistry they have received	0	0	N/A	92.2%	92.1%	91.5%
% of Patients satisfied with the time they had to wait for an appointment	0	0	N/A	86.5%	88.3%	87.9%

^{*} This is based on patients treated on this contract for their most recent course of treatment.
Figures in italics indicate the base number of FP17s or Patient Questionnaire responses are less than 100. N/A is shown where the base number of responses is less than 10 during the period. % is calculated as Quantity/Base number*100



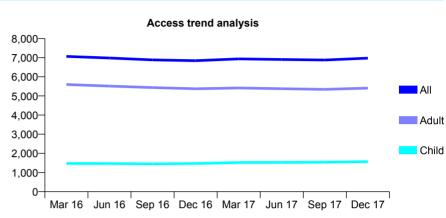
Q66 - Vital Signs At a Glance Contract Report for 115150/0001 - December 2017

Name or company name	Newquay Dental Centre Ltd
Contract type name	GDS Contract
Purpose of contract	General
Contract start date	01/04/2013
Contract end date	

17/18 Contracted general activity (UDA)	25,000
Carry forward general activity (UDA)	276
17/18 Contracted orthodontic activity (UOA)	0
Carry forward orthodontic activity (UOA)	0
Baseline contract value	£669,723.28

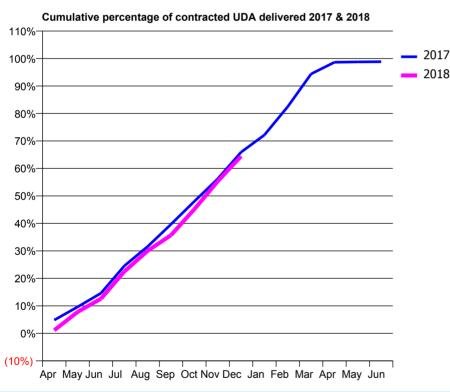
ACCESS*





2017

ACTIVITY



	Adjusted Scheduled Activ	vity (UDA)
Month	2017	2018
April	1,140	282
May	2,259	1,953
June	3,437	3,152
July	5,768	5,622
August	7,429	7,506
September	9,329	8,933
October	11,288	11,294
November	13,210	13,829
December	15,491	16,108
January	16,961	
February	19,387	
March	22,179	
April	23,177	
May	23,207	
June	23,224	

40712111						
	Quantity	Base Number	Contract	AT	Region	England
% of FP17s for the same patient ID Re-attending within 3 months - Children	129	1,771	7.3%	10.1%	11.5%	12.0%
% of FP17s for the same patient ID Re-attending within 3 months - Adults	688	5,545	12.4%	14.5%	15.8%	15.9%
% of FP17s for the same patient ID Re-attending between 3 & 9 months - Children	1,085	1,771	61.3%	59.2%	60.5%	58.0%
% of FP17s for the same patient ID Re-attending between 3 & 9 months - Adults	2,923	5,545	52.7%	50.6%	51.8%	50.5%
% of FP17s for Band 1 Urgent Courses	666	6,898	9.7%	10.3%	9.5%	9.0%
% of FP17s Relating to Free Repair or Replacements	52	6,898	0.8%	0.9%	0.7%	0.8%
% of FP17s Relating to Continuations	29	6,898	0.4%	1.1%	1.0%	1.1%
% of Patients satisfied with the dentistry they have received	14	15	93.3%	92.2%	92.1%	91.5%
% of Patients satisfied with the time they had to wait for an appointment	12	15	80.0%	86.5%	88.3%	87.9%

^{*} This is based on patients treated on this contract for their most recent course of treatment.
Figures in italics indicate the base number of FP17s or Patient Questionnaire responses are less than 100. N/A is shown where the base number of responses is less than 10 during the period. % is calculated as Quantity/Base number*100



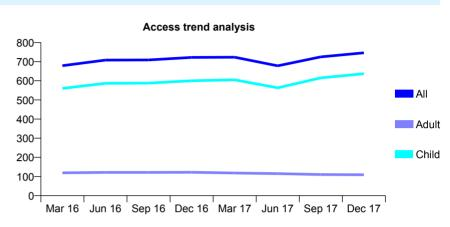
Q66 - Vital Signs At a Glance Contract Report for 116106/0001 - December 2017

Name or company name	Ward Dental Ltd
Contract type name	GDS Contract
Purpose of contract	General and Orthodontic
Contract start date	01/06/2007
Contract end date	

17/18 Contracted general activity (UDA)	1,378
Carry forward general activity (UDA)	46
17/18 Contracted orthodontic activity (UOA)	650
Carry forward orthodontic activity (UOA)	0
Baseline contract value	£80,637.02

ACCESS*

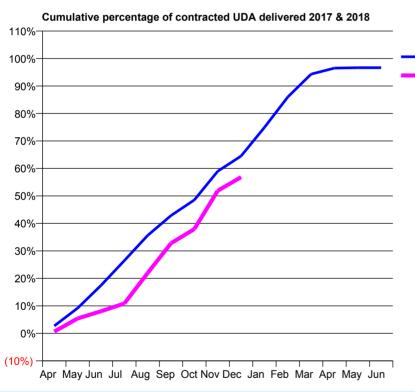
Patients seen in 24 months	Total	Change since previous quarter
Quarter ending December 2016	722	
Quarter ending March 2017	723	\rightarrow
Quarter ending June 2017	678	1
Quarter ending September 2017	725	1
Quarter ending December 2017	746	1
Variance since December 2016	3.3%	1



2017

2018

ACTIVITY



	Adjusted Scheduled Activ	ity (UDA)
Month	2017	2018
April	37	9
May	127	75
June	240	111
July	365	150
August	491	303
September	591	452
October	669	523
November	813	715
December	889	783
January	1,032	
February	1,185	_
March	1,300	
April	1,330	
May	1,332	
June	1,332	

40712111						
	Quantity	Base Number	Contract	AT	Region	England
% of FP17s for the same patient ID Re-attending within 3 months - Children	54	793	6.8%	10.1%	11.5%	12.0%
% of FP17s for the same patient ID Re-attending within 3 months - Adults	2	38	5.3%	14.5%	15.8%	15.9%
% of FP17s for the same patient ID Re-attending between 3 & 9 months - Children	405	793	51.1%	59.2%	60.5%	58.0%
% of FP17s for the same patient ID Re-attending between 3 & 9 months - Adults	21	38	55.3%	50.6%	51.8%	50.5%
% of FP17s for Band 1 Urgent Courses	17	698	2.4%	10.3%	9.5%	9.0%
% of FP17s Relating to Free Repair or Replacements	0	698	0.0%	0.9%	0.7%	0.8%
% of FP17s Relating to Continuations	8	698	1.1%	1.1%	1.0%	1.1%
% of Patients satisfied with the dentistry they have received	3	4	N/A	92.2%	92.1%	91.5%
% of Patients satisfied with the time they had to wait for an appointment	4	4	N/A	86.5%	88.3%	87.9%

^{*} This is based on patients treated on this contract for their most recent course of treatment.
Figures in italics indicate the base number of FP17s or Patient Questionnaire responses are less than 100. N/A is shown where the base number of responses is less than 10 during the period. % is calculated as Quantity/Base number*100

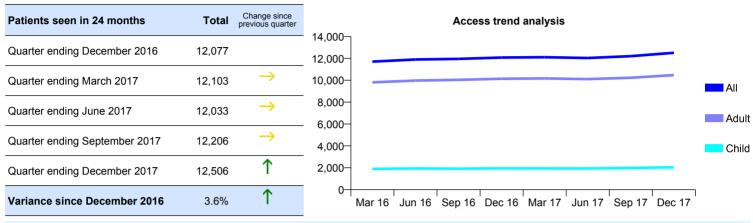


Q66 - Vital Signs At a Glance Contract Report for 116475/0001 - December 2017

Name or company name	T.Bellingan Ltd.
Contract type name	GDS Contract
Purpose of contract	General
Contract start date	01/06/2014
Contract end date	

17/18 Contracted general activity (UDA)	38,126
Carry forward general activity (UDA)	226
17/18 Contracted orthodontic activity (UOA)	0
Carry forward orthodontic activity (UOA)	0
Baseline contract value	£1,000,181.02

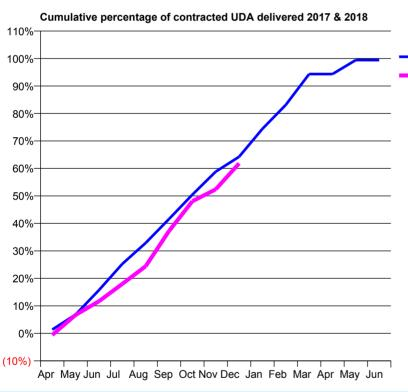
ACCESS*



2017

2018

ACTIVITY



	Adjusted Scheduled Ac	tivity (UDA)
Month	2017	2018
April	521	-226
May	2,612	2,556
June	6,003	4,452
July	9,635	6,859
August	12,543	9,312
September	15,864	14,194
October	19,242	18,325
November	22,432	19,984
December	24,492	23,570
January	28,374	
February	31,694	
March	35,965	
April	35,965	
May	37,908	
June	37,900	

COALITI						
	Quantity	Base Number	Contract	AT	Region	England
% of FP17s for the same patient ID Re-attending within 3 months - Children	120	2,236	5.4%	10.1%	11.5%	12.0%
% of FP17s for the same patient ID Re-attending within 3 months - Adults	899	9,434	9.5%	14.5%	15.8%	15.9%
% of FP17s for the same patient ID Re-attending between 3 & 9 months - Children	1,372	2,236	61.4%	59.2%	60.5%	58.0%
% of FP17s for the same patient ID Re-attending between 3 & 9 months - Adults	4,453	9,434	47.2%	50.6%	51.8%	50.5%
% of FP17s for Band 1 Urgent Courses	915	10,910	8.4%	10.3%	9.5%	9.0%
% of FP17s Relating to Free Repair or Replacements	53	10,910	0.5%	0.9%	0.7%	0.8%
% of FP17s Relating to Continuations	61	10,910	0.6%	1.1%	1.0%	1.1%
% of Patients satisfied with the dentistry they have received	23	25	92.0%	92.2%	92.1%	91.5%
% of Patients satisfied with the time they had to wait for an appointment	23	25	92.0%	86.5%	88.3%	87.9%

^{*} This is based on patients treated on this contract for their most recent course of treatment.
Figures in italics indicate the base number of FP17s or Patient Questionnaire responses are less than 100. N/A is shown where the base number of responses is less than 10 during the period. % is calculated as Quantity/Base number*100



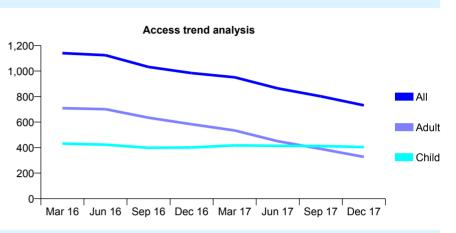
Q66 - Vital Signs At a Glance Contract Report for 116629/0001 - December 2017

Name or company name	OLIVELLE & ASSOCIATES LIMITED
Contract type name	GDS Contract
Purpose of contract	General
Contract start date	01/04/2011
Contract end date	_

17/18 Contracted general activity (UDA)	1,000
Carry forward general activity (UDA)	-15
17/18 Contracted orthodontic activity (UOA)	0
Carry forward orthodontic activity (UOA)	0
Baseline contract value	£29,187.30

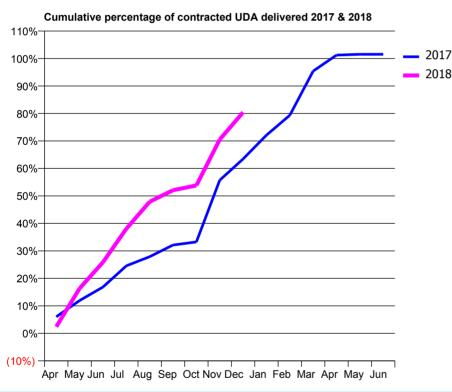
ACCESS*





2017

ACTIVITY



	Adjusted Scheduled	Activity (UDA)
Month	2017	2018
April	60	24
May	119	164
June	169	259
July	246	381
August	279	479
September	321	521
October	333	538
November	557	705
December	634	804
January	721	
February	793	
March	954	
April	1,012	
May	1,015	
June	1,015	

40712111						
	Quantity	Base Number	Contract	AT	Region	England
% of FP17s for the same patient ID Re-attending within 3 months - Children	43	450	9.6%	10.1%	11.5%	12.0%
% of FP17s for the same patient ID Re-attending within 3 months - Adults	6	73	8.2%	14.5%	15.8%	15.9%
% of FP17s for the same patient ID Re-attending between 3 & 9 months - Children	268	450	59.6%	59.2%	60.5%	58.0%
% of FP17s for the same patient ID Re-attending between 3 & 9 months - Adults	19	73	26.0%	50.6%	51.8%	50.5%
% of FP17s for Band 1 Urgent Courses	12	491	2.4%	10.3%	9.5%	9.0%
% of FP17s Relating to Free Repair or Replacements	0	491	0.0%	0.9%	0.7%	0.8%
% of FP17s Relating to Continuations	0	491	0.0%	1.1%	1.0%	1.1%
% of Patients satisfied with the dentistry they have received	0	0	N/A	92.2%	92.1%	91.5%
% of Patients satisfied with the time they had to wait for an appointment	0	0	N/A	86.5%	88.3%	87.9%

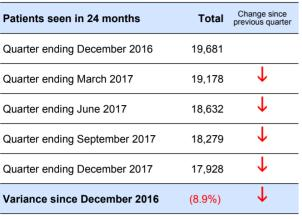


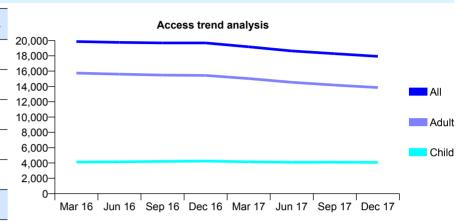
Q66 - Vital Signs At a Glance Contract Report for 118370/0001 - December 2017

Name or company name	Mainstone Health Ltd
Contract type name	GDS Contract
Purpose of contract	General
Contract start date	01/04/2008
Contract end date	

17/18 Contracted general activity (UDA)	48,550
Carry forward general activity (UDA)	-67
17/18 Contracted orthodontic activity (UOA)	0
Carry forward orthodontic activity (UOA)	0
Baseline contract value	£1,292,879.03

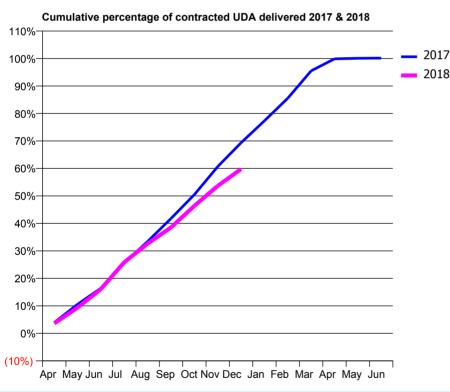
ACCESS*





2017

ACTIVITY



	Adjusted Scheduled Ac	tivity (UDA)
Month	2017	2018
April	1,841	1,760
May	4,955	4,548
June	7,692	7,846
July	11,975	12,573
August	15,630	15,841
September	19,528	18,720
October	23,596	22,525
November	28,357	26,046
December	32,405	29,021
January	36,136	
February	39,975	
March	44,623	
April	46,663	
May	46,762	
June	46,796	

Q0/12/11						
	Quantity	Base Number	Contract	AT	Region	England
% of FP17s for the same patient ID Re-attending within 3 months - Children	183	3,793	4.8%	10.1%	11.5%	12.0%
% of FP17s for the same patient ID Re-attending within 3 months - Adults	1,042	10,161	10.3%	14.5%	15.8%	15.9%
% of FP17s for the same patient ID Re-attending between 3 & 9 months - Children	1,869	3,793	49.3%	59.2%	60.5%	58.0%
% of FP17s for the same patient ID Re-attending between 3 & 9 months - Adults	2,920	10,161	28.7%	50.6%	51.8%	50.5%
% of FP17s for Band 1 Urgent Courses	975	13,286	7.3%	10.3%	9.5%	9.0%
% of FP17s Relating to Free Repair or Replacements	98	13,286	0.7%	0.9%	0.7%	0.8%
% of FP17s Relating to Continuations	227	13,286	1.7%	1.1%	1.0%	1.1%
% of Patients satisfied with the dentistry they have received	52	56	92.9%	92.2%	92.1%	91.5%
% of Patients satisfied with the time they had to wait for an appointment	47	56	83.9%	86.5%	88.3%	87.9%

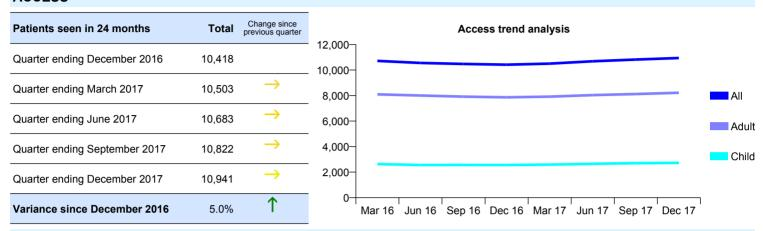


Q66 - Vital Signs At a Glance Contract Report for 121037/0001 - December 2017

Name or company name	Pinhoe Dental Centre Limited
Contract type name	GDS Contract
Purpose of contract	General
Contract start date	01/05/2010
Contract end date	

17/18 Contracted general activity (UDA)	34,063
Carry forward general activity (UDA)	632
17/18 Contracted orthodontic activity (UOA)	0
Carry forward orthodontic activity (UOA)	0
Baseline contract value	£1,186,527.08

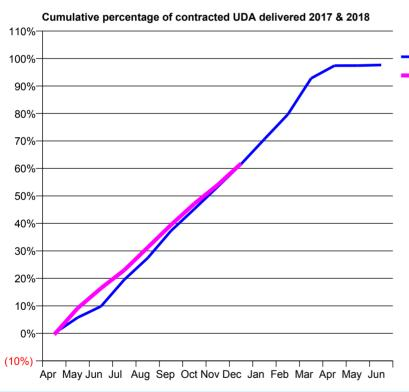
ACCESS*



2017

2018

ACTIVITY



Adjusted Scheduled Ad	ctivity (UDA)
2017	2018
-0	-153
1,677	3,112
2,873	5,595
5,725	7,844
8,024	10,642
10,927	13,445
13,246	16,072
15,619	18,405
18,034	21,054
20,699	
23,320	_
27,168	
28,518	
28,525	
28,588	
	2017 -0 1,677 2,873 5,725 8,024 10,927 13,246 15,619 18,034 20,699 23,320 27,168 28,518 28,525

Q0/12.1.						
	Quantity	Base Number	Contract	AT	Region	England
% of FP17s for the same patient ID Re-attending within 3 months - Children	220	3,190	6.9%	10.1%	11.5%	12.0%
% of FP17s for the same patient ID Re-attending within 3 months - Adults	1,101	8,737	12.6%	14.5%	15.8%	15.9%
% of FP17s for the same patient ID Re-attending between 3 & 9 months - Children	1,992	3,190	62.4%	59.2%	60.5%	58.0%
% of FP17s for the same patient ID Re-attending between 3 & 9 months - Adults	4,640	8,737	53.1%	50.6%	51.8%	50.5%
% of FP17s for Band 1 Urgent Courses	1,058	11,297	9.4%	10.3%	9.5%	9.0%
% of FP17s Relating to Free Repair or Replacements	83	11,297	0.7%	0.9%	0.7%	0.8%
% of FP17s Relating to Continuations	114	11,297	1.0%	1.1%	1.0%	1.1%
% of Patients satisfied with the dentistry they have received	10	11	90.9%	92.2%	92.1%	91.5%
% of Patients satisfied with the time they had to wait for an appointment	10	11	90.9%	86.5%	88.3%	87.9%

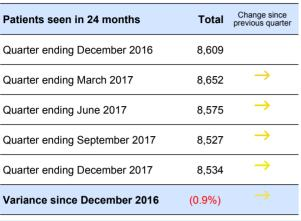


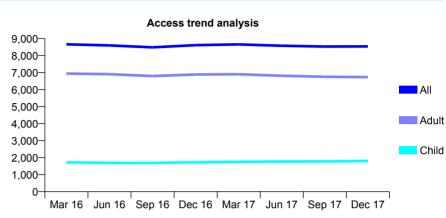
Q66 - Vital Signs At a Glance Contract Report for 121231/0001 - December 2017

Name or company name	Wadebridge Dental Care LTD
Contract type name	GDS Contract
Purpose of contract	General
Contract start date	05/11/2012
Contract end date	

17/18 Contracted general activity (UDA)	28,052
Carry forward general activity (UDA)	842
17/18 Contracted orthodontic activity (UOA)	0
Carry forward orthodontic activity (UOA)	0
Baseline contract value	£767,609.91

ACCESS*

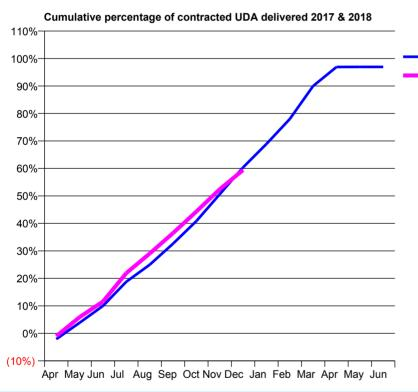




2017

2018

ACTIVITY



	Adjusted Scheduled Ad	tivity (UDA)
Month	2017	2018
April	-583	-288
May	1,062	1,659
June	2,746	3,251
July	5,165	6,149
August	6,860	8,146
September	8,964	10,236
October	11,222	12,437
November	13,904	14,705
December	16,589	16,665
January	18,933	
February	21,426	
March	24,725	
April	26,626	
May	26,631	
June	26,631	

4071211						
	Quantity	Base Number	Contract	AT	Region	England
% of FP17s for the same patient ID Re-attending within 3 months - Children	198	2,106	9.4%	10.1%	11.5%	12.0%
% of FP17s for the same patient ID Re-attending within 3 months - Adults	1,223	6,983	17.5%	14.5%	15.8%	15.9%
% of FP17s for the same patient ID Re-attending between 3 & 9 months - Children	1,224	2,106	58.1%	59.2%	60.5%	58.0%
% of FP17s for the same patient ID Re-attending between 3 & 9 months - Adults	3,580	6,983	51.3%	50.6%	51.8%	50.5%
% of FP17s for Band 1 Urgent Courses	683	8,119	8.4%	10.3%	9.5%	9.0%
% of FP17s Relating to Free Repair or Replacements	71	8,119	0.9%	0.9%	0.7%	0.8%
% of FP17s Relating to Continuations	302	8,119	3.7%	1.1%	1.0%	1.1%
% of Patients satisfied with the dentistry they have received	16	18	88.9%	92.2%	92.1%	91.5%
% of Patients satisfied with the time they had to wait for an appointment	13	18	72.2%	86.5%	88.3%	87.9%

^{*} This is based on patients treated on this contract for their most recent course of treatment.
Figures in italics indicate the base number of FP17s or Patient Questionnaire responses are less than 100. N/A is shown where the base number of responses is less than 10 during the period. % is calculated as Quantity/Base number*100



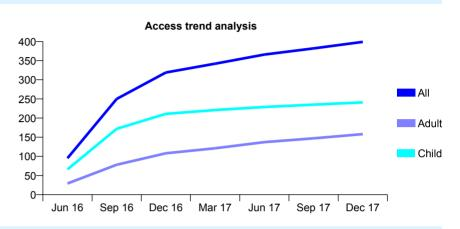
Q66 - Vital Signs At a Glance Contract Report for 122548/0001 - December 2017

Name or company name	Juliette Moor
Contract type name	GDS Contract
Purpose of contract	General
Contract start date	01/01/2016
Contract end date	

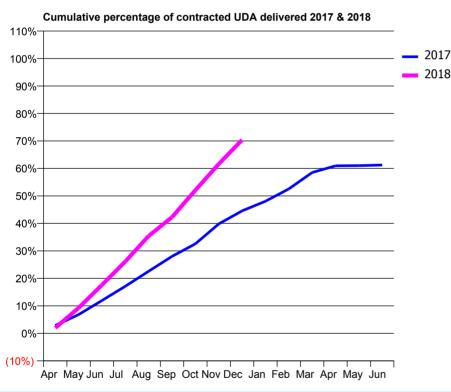
17/18 Contracted general activity (UDA)	800
Carry forward general activity (UDA)	0
17/18 Contracted orthodontic activity (UOA)	0
Carry forward orthodontic activity (UOA)	0
Baseline contract value	£17,382.29

ACCESS*

Patients seen in 24 months	Total	Change since previous quarter
Quarter ending December 2016	319	
Quarter ending March 2017	342	1
Quarter ending June 2017	366	1
Quarter ending September 2017	382	1
Quarter ending December 2017	399	1
Variance since December 2016	25.1%	1



ACTIVITY



Adjusted Scheduled Activity (UDA		
Month	2017	2018
April	37	16
May	89	74
June	155	141
July	222	209
August	293	284
September	364	338
October	423	417
November	517	493
December	578	563
January	624	
February	682	_
March	760	
April	791	
May	792	
June	795	

40712111						
	Quantity	Base Number	Contract	AT	Region	England
% of FP17s for the same patient ID Re-attending within 3 months - Children	18	268	6.7%	10.1%	11.5%	12.0%
% of FP17s for the same patient ID Re-attending within 3 months - Adults	10	142	7.0%	14.5%	15.8%	15.9%
% of FP17s for the same patient ID Re-attending between 3 & 9 months - Children	161	268	60.1%	59.2%	60.5%	58.0%
% of FP17s for the same patient ID Re-attending between 3 & 9 months - Adults	77	142	54.2%	50.6%	51.8%	50.5%
% of FP17s for Band 1 Urgent Courses	15	385	3.9%	10.3%	9.5%	9.0%
% of FP17s Relating to Free Repair or Replacements	1	385	0.3%	0.9%	0.7%	0.8%
% of FP17s Relating to Continuations	1	385	0.3%	1.1%	1.0%	1.1%
% of Patients satisfied with the dentistry they have received	1	2	N/A	92.2%	92.1%	91.5%
% of Patients satisfied with the time they had to wait for an appointment	1	2	N/A	86.5%	88.3%	87.9%



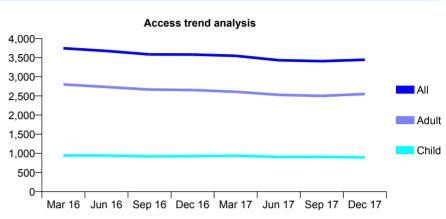
Q66 - Vital Signs At a Glance Contract Report for 124362/0001 - December 2017

Name or company name	Dental Dimensions
Contract type name	GDS Contract
Purpose of contract	General
Contract start date	01/02/2009
Contract end date	

17/18 Contracted general activity (UDA)	15,000
Carry forward general activity (UDA)	0
17/18 Contracted orthodontic activity (UOA)	0
Carry forward orthodontic activity (UOA)	0
Baseline contract value	£358,708.25

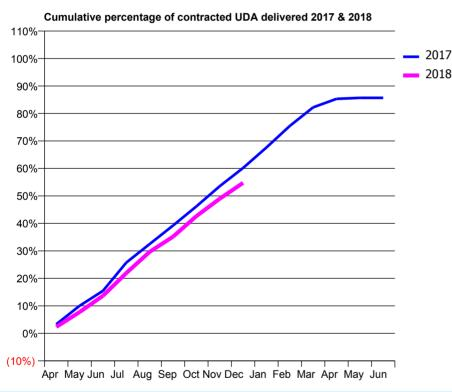
ACCESS*





2017

ACTIVITY



	Adjusted Scheduled Acti	ivity (UDA)
Month	2017	2018
April	498	352
May	1,504	1,163
June	2,320	2,050
July	3,865	3,292
August	4,876	4,449
September	5,884	5,278
October	6,928	6,397
November	8,032	7,346
December	9,027	8,213
January	10,142	
February	11,320	
March	12,335	
April	12,795	
May	12,852	
June	12,851	

Q0/12.1.						
	Quantity	Base Number	Contract	AT	Region	England
% of FP17s for the same patient ID Re-attending within 3 months - Children	73	913	8.0%	10.1%	11.5%	12.0%
% of FP17s for the same patient ID Re-attending within 3 months - Adults	601	2,851	21.1%	14.5%	15.8%	15.9%
% of FP17s for the same patient ID Re-attending between 3 & 9 months - Children	559	913	61.2%	59.2%	60.5%	58.0%
% of FP17s for the same patient ID Re-attending between 3 & 9 months - Adults	1,587	2,851	55.7%	50.6%	51.8%	50.5%
% of FP17s for Band 1 Urgent Courses	201	3,331	6.0%	10.3%	9.5%	9.0%
% of FP17s Relating to Free Repair or Replacements	2	3,331	0.1%	0.9%	0.7%	0.8%
% of FP17s Relating to Continuations	156	3,331	4.7%	1.1%	1.0%	1.1%
% of Patients satisfied with the dentistry they have received	6	7	N/A	92.2%	92.1%	91.5%
% of Patients satisfied with the time they had to wait for an appointment	5	7	N/A	86.5%	88.3%	87.9%

^{*} This is based on patients treated on this contract for their most recent course of treatment.
Figures in italics indicate the base number of FP17s or Patient Questionnaire responses are less than 100. N/A is shown where the base number of responses is less than 10 during the period. % is calculated as Quantity/Base number*100



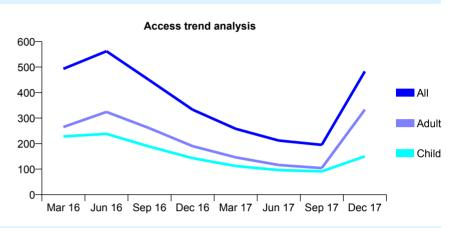
Q66 - Vital Signs At a Glance Contract Report for 125776/0009 - December 2017

Name or company name	Apex Dental Care Ltd
Contract type name	GDS Contract
Purpose of contract	General
Contract start date	01/08/2010
Contract end date	

17/18 Contracted general activity (UDA)	882
Carry forward general activity (UDA)	0
17/18 Contracted orthodontic activity (UOA)	0
Carry forward orthodontic activity (UOA)	0
Baseline contract value	£20,882.58

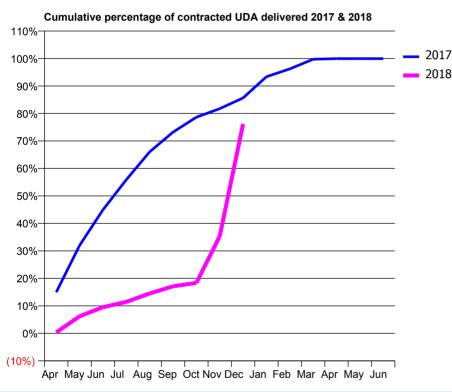
ACCESS*

Patients seen in 24 months	Total	Change since previous quarter
Quarter ending December 2016	333	
Quarter ending March 2017	258	1
Quarter ending June 2017	212	1
Quarter ending September 2017	195	1
Quarter ending December 2017	483	1
Variance since December 2016	45.0%	1



2017

ACTIVITY



	Adjusted Scheduled Activity	ty (UDA)
Month	2017	2018
April	132	3
May	282	55
June	397	84
July	493	101
August	582	128
September	646	151
October	694	162
November	721	312
December	755	672
January	824	
February	849	_
March	880	
April	882	
May	882	
June	882	

COALITI						
	Quantity	Base Number	Contract	AT	Region	England
% of FP17s for the same patient ID Re-attending within 3 months - Children	6	145	4.1%	10.1%	11.5%	12.0%
% of FP17s for the same patient ID Re-attending within 3 months - Adults	23	286	8.0%	14.5%	15.8%	15.9%
% of FP17s for the same patient ID Re-attending between 3 & 9 months - Children	67	145	46.2%	59.2%	60.5%	58.0%
% of FP17s for the same patient ID Re-attending between 3 & 9 months - Adults	25	286	8.7%	50.6%	51.8%	50.5%
% of FP17s for Band 1 Urgent Courses	31	428	7.2%	10.3%	9.5%	9.0%
% of FP17s Relating to Free Repair or Replacements	2	428	0.5%	0.9%	0.7%	0.8%
% of FP17s Relating to Continuations	11	428	2.6%	1.1%	1.0%	1.1%
% of Patients satisfied with the dentistry they have received	1	1	N/A	92.2%	92.1%	91.5%
% of Patients satisfied with the time they had to wait for an appointment	1	1	N/A	86.5%	88.3%	87.9%

^{*} This is based on patients treated on this contract for their most recent course of treatment.
Figures in italics indicate the base number of FP17s or Patient Questionnaire responses are less than 100. N/A is shown where the base number of responses is less than 10 during the period. % is calculated as Quantity/Base number*100

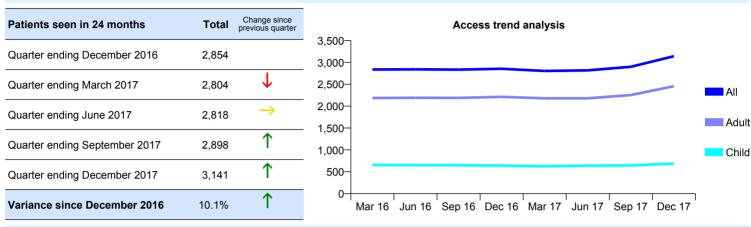


Q66 - Vital Signs At a Glance Contract Report for 126713/0001 - December 2017

Name or company name	CASTLE HILL DENTAL PRACTICE LIMITE
Contract type name	GDS Contract
Purpose of contract	General
Contract start date	01/04/2011
Contract end date	

17/18 Contracted general activity (UDA)	10,118
Carry forward general activity (UDA)	0
17/18 Contracted orthodontic activity (UOA)	0
Carry forward orthodontic activity (UOA)	0
Baseline contract value	£270,875.67

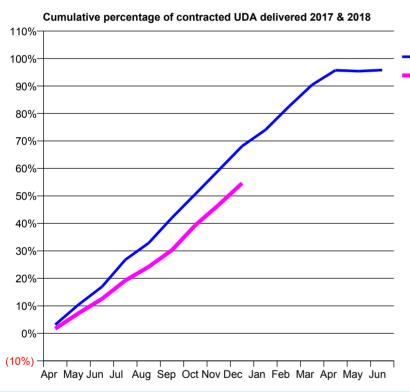
ACCESS*



2017

2018

ACTIVITY



	Adjusted Scheduled Acti	vity (UDA)
Month	2017	2018
April	248	173
May	820	743
June	1,325	1,267
July	2,095	1,945
August	2,572	2,450
September	3,293	3,066
October	3,965	3,983
November	4,645	4,729
December	5,329	5,526
January	5,791	
February	6,452	
March	7,074	
April	7,488	
May	7,463	
June	7,494	

Q0/12.1.						
	Quantity	Base Number	Contract	AT	Region	England
% of FP17s for the same patient ID Re-attending within 3 months - Children	22	756	2.9%	10.1%	11.5%	12.0%
% of FP17s for the same patient ID Re-attending within 3 months - Adults	183	2,281	8.0%	14.5%	15.8%	15.9%
% of FP17s for the same patient ID Re-attending between 3 & 9 months - Children	462	756	61.1%	59.2%	60.5%	58.0%
% of FP17s for the same patient ID Re-attending between 3 & 9 months - Adults	994	2,281	43.6%	50.6%	51.8%	50.5%
% of FP17s for Band 1 Urgent Courses	128	2,850	4.5%	10.3%	9.5%	9.0%
% of FP17s Relating to Free Repair or Replacements	6	2,850	0.2%	0.9%	0.7%	0.8%
% of FP17s Relating to Continuations	26	2,850	0.9%	1.1%	1.0%	1.1%
% of Patients satisfied with the dentistry they have received	6	7	N/A	92.2%	92.1%	91.5%
% of Patients satisfied with the time they had to wait for an appointment	6	7	N/A	86.5%	88.3%	87.9%

^{*} This is based on patients treated on this contract for their most recent course of treatment.
Figures in italics indicate the base number of FP17s or Patient Questionnaire responses are less than 100. N/A is shown where the base number of responses is less than 10 during the period. % is calculated as Quantity/Base number*100



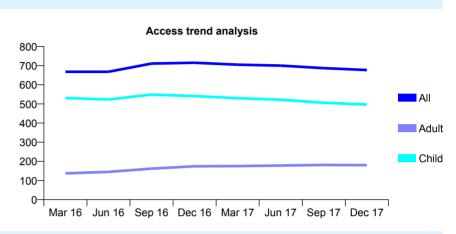
Q66 - Vital Signs At a Glance Contract Report for 127310/0001 - December 2017

Name or company name	Green Room Dentistry
Contract type name	GDS Contract
Purpose of contract	General
Contract start date	01/01/2015
Contract end date	_

17/18 Contracted general activity (UDA)	1,718
Carry forward general activity (UDA)	0
17/18 Contracted orthodontic activity (UOA)	0
Carry forward orthodontic activity (UOA)	0
Baseline contract value	£45,097.62

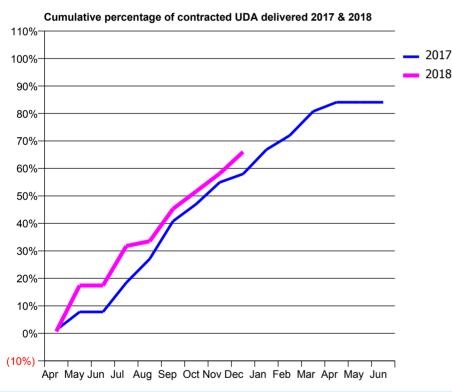
ACCESS*

Patients seen in 24 months	Total	Change since previous quarter
Quarter ending December 2016	715	
Quarter ending March 2017	705	1
Quarter ending June 2017	700	\rightarrow
Quarter ending September 2017	687	1
Quarter ending December 2017	677	1
Variance since December 2016	(5.3%)	1



2017

ACTIVITY



	Adjusted Scheduled	Activity (UDA)
Month	2017	2018
April	21	12
May	134	299
June	134	299
July	317	546
August	465	576
September	701	778
October	809	888
November	944	999
December	996	1,134
January	1,148	
February	1,237	
March	1,387	
April	1,444	
May	1,444	
June	1,444	

COALITI						
	Quantity	Base Number	Contract	AT	Region	England
% of FP17s for the same patient ID Re-attending within 3 months - Children	30	666	4.5%	10.1%	11.5%	12.0%
% of FP17s for the same patient ID Re-attending within 3 months - Adults	3	126	2.4%	14.5%	15.8%	15.9%
% of FP17s for the same patient ID Re-attending between 3 & 9 months - Children	531	666	79.7%	59.2%	60.5%	58.0%
% of FP17s for the same patient ID Re-attending between 3 & 9 months - Adults	93	126	73.8%	50.6%	51.8%	50.5%
% of FP17s for Band 1 Urgent Courses	1	760	0.1%	10.3%	9.5%	9.0%
% of FP17s Relating to Free Repair or Replacements	1	760	0.1%	0.9%	0.7%	0.8%
% of FP17s Relating to Continuations	0	760	0.0%	1.1%	1.0%	1.1%
% of Patients satisfied with the dentistry they have received	1	1	N/A	92.2%	92.1%	91.5%
% of Patients satisfied with the time they had to wait for an appointment	1	1	N/A	86.5%	88.3%	87.9%

^{*} This is based on patients treated on this contract for their most recent course of treatment.
Figures in italics indicate the base number of FP17s or Patient Questionnaire responses are less than 100. N/A is shown where the base number of responses is less than 10 during the period. % is calculated as Quantity/Base number*100



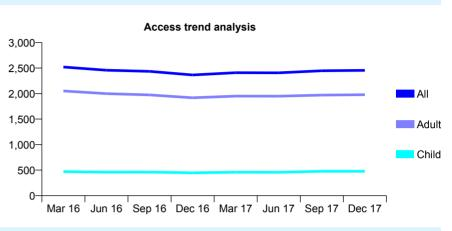
Q66 - Vital Signs At a Glance Contract Report for 127329/0001 - December 2017

Name or company name	Diplomat Devon Ltd
Contract type name	GDS Contract
Purpose of contract	General
Contract start date	06/12/2010
Contract end date	

17/18 Contracted general activity (UDA)	9,000
Carry forward general activity (UDA)	0
17/18 Contracted orthodontic activity (UOA)	0
Carry forward orthodontic activity (UOA)	0
Baseline contract value	£232,208.53

ACCESS*

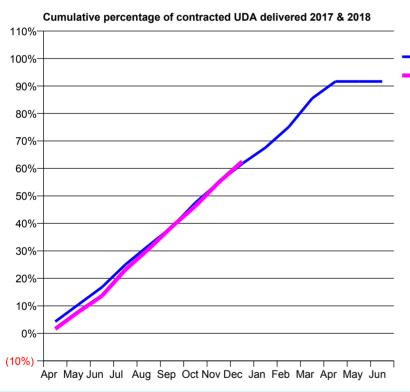




2017

2018

ACTIVITY



	Adjusted Scheduled Activ	ity (UDA)
Month	2017	2018
April	385	147
May	948	709
June	1,513	1,230
July	2,250	2,083
August	2,877	2,764
September	3,488	3,496
October	4,278	4,169
November	4,941	4,943
December	5,553	5,627
January	6,081	
February	6,760	
March	7,692	
April	8,248	
May	8,248	
June	8,248	

Q0/12/11						
	Quantity	Base Number	Contract	AT	Region	England
% of FP17s for the same patient ID Re-attending within 3 months - Children	63	590	10.7%	10.1%	11.5%	12.0%
% of FP17s for the same patient ID Re-attending within 3 months - Adults	373	2,432	15.3%	14.5%	15.8%	15.9%
% of FP17s for the same patient ID Re-attending between 3 & 9 months - Children	361	590	61.2%	59.2%	60.5%	58.0%
% of FP17s for the same patient ID Re-attending between 3 & 9 months - Adults	1,503	2,432	61.8%	50.6%	51.8%	50.5%
% of FP17s for Band 1 Urgent Courses	253	2,846	8.9%	10.3%	9.5%	9.0%
% of FP17s Relating to Free Repair or Replacements	10	2,846	0.4%	0.9%	0.7%	0.8%
% of FP17s Relating to Continuations	33	2,846	1.2%	1.1%	1.0%	1.1%
% of Patients satisfied with the dentistry they have received	7	8	N/A	92.2%	92.1%	91.5%
% of Patients satisfied with the time they had to wait for an appointment	8	8	N/A	86.5%	88.3%	87.9%



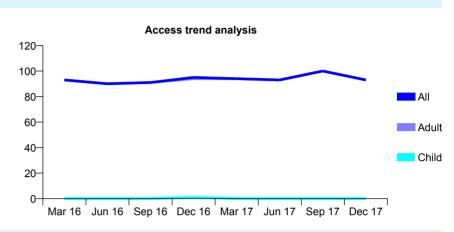
Q66 - Vital Signs At a Glance Contract Report for 127329/0002 - December 2017

Name or company name	Diplomat Devon Ltd
Contract type name	PDS Contract
Purpose of contract	General
Contract start date	01/10/2013
Contract end date	31/03/2022

17/18 Contracted general activity (UDA)	540
Carry forward general activity (UDA)	0
17/18 Contracted orthodontic activity (UOA)	0
Carry forward orthodontic activity (UOA)	0
Baseline contract value	£15,676.70

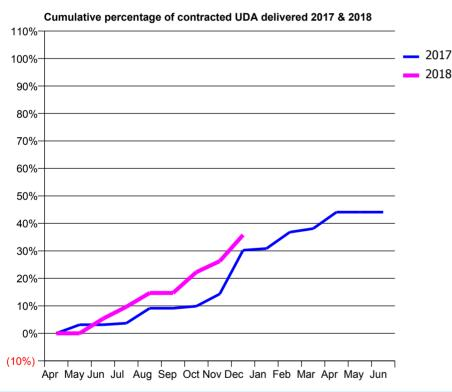
ACCESS*

Patients seen in 24 months	Total	Change since previous quarter
Quarter ending December 2016	95	
Quarter ending March 2017	94	1
Quarter ending June 2017	93	→
Quarter ending September 2017	100	1
Quarter ending December 2017	93	→
Variance since December 2016	(2.1%)	1



2017

ACTIVITY



Adjusted Scheduled Activity (UDA)			
Month	2017	2018	
April	0	0	
May	17	0	
June	17	29	
July	20	52	
August	49	79	
September	49	79	
October	53	120	
November	77	142	
December	163	193	
January	167		
February	199		
March	206		
April	238		
May	238		
June	238		

4071211						
	Quantity	Base Number	Contract	AT	Region	England
% of FP17s for the same patient ID Re-attending within 3 months - Children	0	0	N/A	10.1%	11.5%	12.0%
% of FP17s for the same patient ID Re-attending within 3 months - Adults	14	97	14.4%	14.5%	15.8%	15.9%
% of FP17s for the same patient ID Re-attending between 3 & 9 months - Children	0	0	N/A	59.2%	60.5%	58.0%
% of FP17s for the same patient ID Re-attending between 3 & 9 months - Adults	30	97	30.9%	50.6%	51.8%	50.5%
% of FP17s for Band 1 Urgent Courses	17	79	21.5%	10.3%	9.5%	9.0%
% of FP17s Relating to Free Repair or Replacements	0	79	0.0%	0.9%	0.7%	0.8%
% of FP17s Relating to Continuations	0	79	0.0%	1.1%	1.0%	1.1%
% of Patients satisfied with the dentistry they have received	0	0	N/A	92.2%	92.1%	91.5%
% of Patients satisfied with the time they had to wait for an appointment	0	0	N/A	86.5%	88.3%	87.9%

^{*} This is based on patients treated on this contract for their most recent course of treatment.
Figures in italics indicate the base number of FP17s or Patient Questionnaire responses are less than 100. N/A is shown where the base number of responses is less than 10 during the period. % is calculated as Quantity/Base number*100



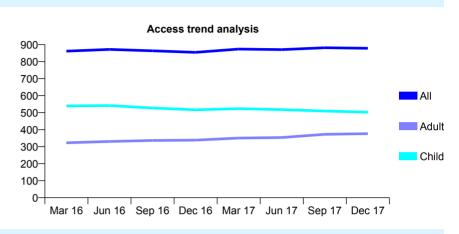
Q66 - Vital Signs At a Glance Contract Report for 127817/0001 - December 2017

Name or company name	Shiphay Dental & Torbay Implant Centre
Contract type name	GDS Contract
Purpose of contract	General
Contract start date	01/06/2014
Contract end date	

17/18 Contracted general activity (UDA)	2,000
Carry forward general activity (UDA)	-19
17/18 Contracted orthodontic activity (UOA)	0
Carry forward orthodontic activity (UOA)	0
Baseline contract value	£46,917.47

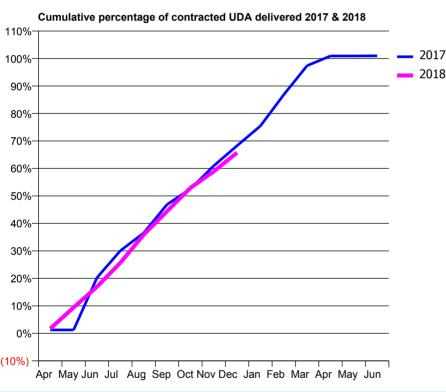
ACCESS*

Patients seen in 24 months	Total	Change since previous quarter
Quarter ending December 2016	854	
Quarter ending March 2017	873	1
Quarter ending June 2017	870	\rightarrow
Quarter ending September 2017	881	\rightarrow
Quarter ending December 2017	878	\rightarrow
Variance since December 2016	2.8%	↑



2017

ACTIVITY



	Adjusted Scheduled Acti	ivity (UDA)
Month	2017	2018
April	25	34
May	25	189
June	405	339
July	601	513
August	730	718
September	938	888
October	1,051	1,058
November	1,219	1,178
December	1,366	1,315
January	1,509	
February	1,737	
March	1,948	
April	2,018	
May	2,018	
June	2,019	

Q0/12.1.						
	Quantity	Base Number	Contract	AT	Region	England
% of FP17s for the same patient ID Re-attending within 3 months - Children	33	634	5.2%	10.1%	11.5%	12.0%
% of FP17s for the same patient ID Re-attending within 3 months - Adults	19	324	5.9%	14.5%	15.8%	15.9%
% of FP17s for the same patient ID Re-attending between 3 & 9 months - Children	472	634	74.4%	59.2%	60.5%	58.0%
% of FP17s for the same patient ID Re-attending between 3 & 9 months - Adults	210	324	64.8%	50.6%	51.8%	50.5%
% of FP17s for Band 1 Urgent Courses	27	902	3.0%	10.3%	9.5%	9.0%
% of FP17s Relating to Free Repair or Replacements	1	902	0.1%	0.9%	0.7%	0.8%
% of FP17s Relating to Continuations	0	902	0.0%	1.1%	1.0%	1.1%
% of Patients satisfied with the dentistry they have received	0	0	N/A	92.2%	92.1%	91.5%
% of Patients satisfied with the time they had to wait for an appointment	0	0	N/A	86.5%	88.3%	87.9%

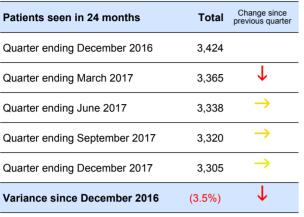


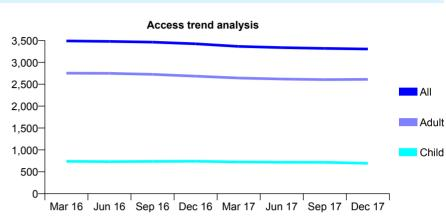
Q66 - Vital Signs At a Glance Contract Report for 129550/0001 - December 2017

Name or company name	Noahs Ark (Fowey) Ltd
Contract type name	Pilot Contract
Purpose of contract	General
Contract start date	01/09/2013
Contract end date	

17/18 Contracted general activity (UDA)	8,983
Carry forward general activity (UDA)	0
17/18 Contracted orthodontic activity (UOA)	0
Carry forward orthodontic activity (UOA)	0
Baseline contract value	£241,327.28

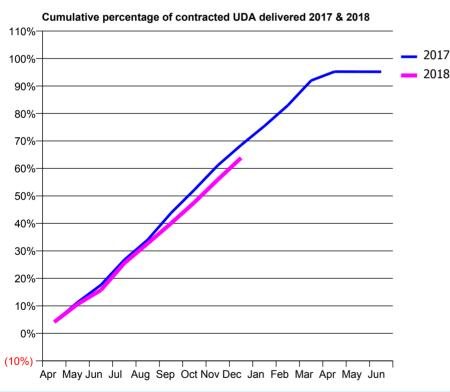
ACCESS*





2017

ACTIVITY



	Adjusted Scheduled Activ	ity (UDA)
Month	2017	2018
April	373	369
May	1,017	955
June	1,584	1,415
July	2,402	2,294
August	3,057	2,937
September	3,933	3,596
October	4,692	4,281
November	5,487	5,022
December	6,152	5,734
January	6,776	
February	7,450	
March	8,263	
April	8,554	
May	8,551	
June	8,548	

Q0/12.1.						
	Quantity	Base Number	Contract	AT	Region	England
% of FP17s for the same patient ID Re-attending within 3 months - Children	33	756	4.4%	10.1%	11.5%	12.0%
% of FP17s for the same patient ID Re-attending within 3 months - Adults	276	2,273	12.1%	14.5%	15.8%	15.9%
% of FP17s for the same patient ID Re-attending between 3 & 9 months - Children	505	756	66.8%	59.2%	60.5%	58.0%
% of FP17s for the same patient ID Re-attending between 3 & 9 months - Adults	816	2,273	35.9%	50.6%	51.8%	50.5%
% of FP17s for Band 1 Urgent Courses	210	2,887	7.3%	10.3%	9.5%	9.0%
% of FP17s Relating to Free Repair or Replacements	48	2,887	1.7%	0.9%	0.7%	0.8%
% of FP17s Relating to Continuations	20	2,887	0.7%	1.1%	1.0%	1.1%
% of Patients satisfied with the dentistry they have received	2	2	N/A	92.2%	92.1%	91.5%
% of Patients satisfied with the time they had to wait for an appointment	2	2	N/A	86.5%	88.3%	87.9%

^{*} This is based on patients treated on this contract for their most recent course of treatment.
Figures in italics indicate the base number of FP17s or Patient Questionnaire responses are less than 100. N/A is shown where the base number of responses is less than 10 during the period. % is calculated as Quantity/Base number*100

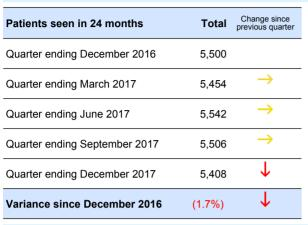


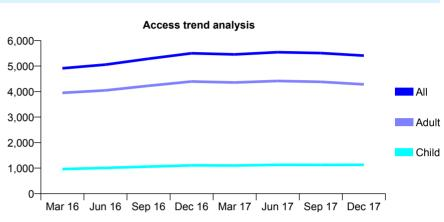
Q66 - Vital Signs At a Glance Contract Report for 129879/0001 - December 2017

Name or company name	Victoria Road Practice Ltd
Contract type name	GDS Contract
Purpose of contract	General
Contract start date	01/04/2009
Contract end date	

17/18 Contracted general activity (UDA)	16,642
Carry forward general activity (UDA)	-318
17/18 Contracted orthodontic activity (UOA)	0
Carry forward orthodontic activity (UOA)	0
Baseline contract value	£444,686.15

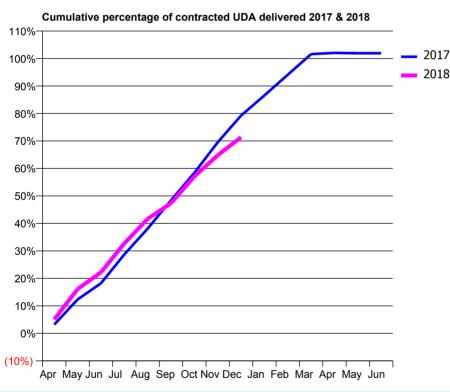
ACCESS*





2017

ACTIVITY



	Adjusted Scheduled Ac	tivity (UDA)
Month	2017	2018
April	529	848
May	2,053	2,683
June	3,031	3,693
July	4,778	5,444
August	6,342	6,930
September	8,054	7,881
October	9,722	9,502
November	11,569	10,784
December	13,188	11,874
January	14,406	
February	15,659	
March	16,908	
April	16,978	
May	16,960	
June	16,960	

Q0/12.1.						
	Quantity	Base Number	Contract	AT	Region	England
% of FP17s for the same patient ID Re-attending within 3 months - Children	117	1,262	9.3%	10.1%	11.5%	12.0%
% of FP17s for the same patient ID Re-attending within 3 months - Adults	775	4,690	16.5%	14.5%	15.8%	15.9%
% of FP17s for the same patient ID Re-attending between 3 & 9 months - Children	699	1,262	55.4%	59.2%	60.5%	58.0%
% of FP17s for the same patient ID Re-attending between 3 & 9 months - Adults	2,569	4,690	54.8%	50.6%	51.8%	50.5%
% of FP17s for Band 1 Urgent Courses	461	5,895	7.8%	10.3%	9.5%	9.0%
% of FP17s Relating to Free Repair or Replacements	93	5,895	1.6%	0.9%	0.7%	0.8%
% of FP17s Relating to Continuations	46	5,895	0.8%	1.1%	1.0%	1.1%
% of Patients satisfied with the dentistry they have received	7	10	70.0%	92.2%	92.1%	91.5%
% of Patients satisfied with the time they had to wait for an appointment	7	10	70.0%	86.5%	88.3%	87.9%

^{*} This is based on patients treated on this contract for their most recent course of treatment.
Figures in italics indicate the base number of FP17s or Patient Questionnaire responses are less than 100. N/A is shown where the base number of responses is less than 10 during the period. % is calculated as Quantity/Base number*100



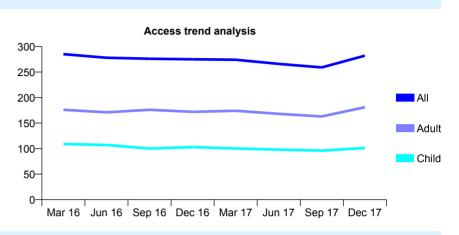
Q66 - Vital Signs At a Glance Contract Report for 130192/0001 - December 2017

Name or company name	Golds Place Dental Practice Ltd
Contract type name	GDS Contract
Purpose of contract	General
Contract start date	01/07/2010
Contract end date	

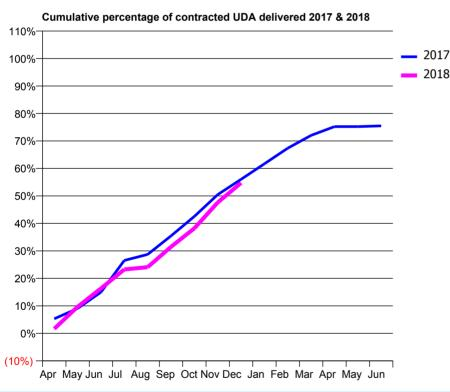
17/18 Contracted general activity (UDA)	900
Carry forward general activity (UDA)	0
17/18 Contracted orthodontic activity (UOA)	0
Carry forward orthodontic activity (UOA)	0
Baseline contract value	£20,405.36

ACCESS*

Patients seen in 24 months	Total	Change since previous quarter
Quarter ending December 2016	275	
Quarter ending March 2017	274	\rightarrow
Quarter ending June 2017	266	\
Quarter ending September 2017	259	1
Quarter ending December 2017	282	1
Variance since December 2016	2.5%	1



ACTIVITY



Adjusted Scheduled Activity (UDA)				
Month	2017	2018		
April	58	15		
May	100	87		
June	165	147		
July	292	209		
August	316	217		
September	390	283		
October	468	344		
November	555	429		
December	617	493		
January	679			
February	741			
March	792			
April	827			
May	827			
June	830			
	·			

	Quantity	Base Number	Contract	AT	Region	England
% of FP17s for the same patient ID Re-attending within 3 months - Children	4	117	3.4%	10.1%	11.5%	12.0%
% of FP17s for the same patient ID Re-attending within 3 months - Adults	21	188	11.2%	14.5%	15.8%	15.9%
% of FP17s for the same patient ID Re-attending between 3 & 9 months - Children	81	117	69.2%	59.2%	60.5%	58.0%
% of FP17s for the same patient ID Re-attending between 3 & 9 months - Adults	129	188	68.6%	50.6%	51.8%	50.5%
% of FP17s for Band 1 Urgent Courses	18	284	6.3%	10.3%	9.5%	9.0%
% of FP17s Relating to Free Repair or Replacements	0	284	0.0%	0.9%	0.7%	0.8%
% of FP17s Relating to Continuations	1	284	0.4%	1.1%	1.0%	1.1%
% of Patients satisfied with the dentistry they have received	0	0	N/A	92.2%	92.1%	91.5%
% of Patients satisfied with the time they had to wait for an appointment	0	0	N/A	86.5%	88.3%	87.9%

^{*} This is based on patients treated on this contract for their most recent course of treatment.
Figures in italics indicate the base number of FP17s or Patient Questionnaire responses are less than 100. N/A is shown where the base number of responses is less than 10 during the period. % is calculated as Quantity/Base number*100



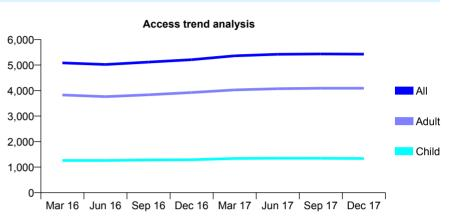
Q66 - Vital Signs At a Glance Contract Report for 132071/0001 - December 2017

Name or company name	Moor Dental Care Ltd
Contract type name	GDS Contract
Purpose of contract	General
Contract start date	01/12/2009
Contract end date	

17/18 Contracted general activity (UDA)	16,000
Carry forward general activity (UDA)	-167
17/18 Contracted orthodontic activity (UOA)	0
Carry forward orthodontic activity (UOA)	0
Baseline contract value	£430,769.10

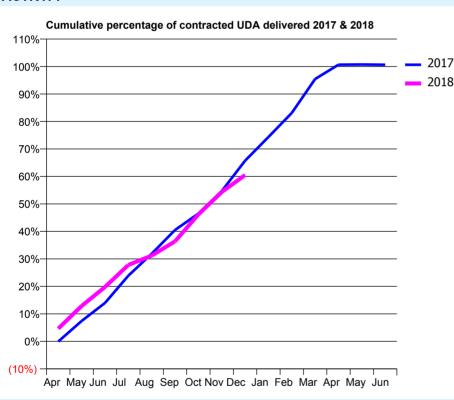
ACCESS*





2017

ACTIVITY



	Adjusted Scheduled Activity (UDA)					
Month	2017	2018				
April	-15	743				
May	1,186	2,058				
June	2,233	3,163				
July	3,821	4,447				
August	5,102	4,991				
September	6,483	5,823				
October	7,436	7,387				
November	8,746	8,692				
December	10,518	9,681				
January	11,895					
February	13,296					
March	15,272					
April	16,103					
May	16,114					
June	16,099					

Q0/12/11						
	Quantity	Base Number	Contract	AT	Region	England
% of FP17s for the same patient ID Re-attending within 3 months - Children		1,457	7.7%	10.1%	11.5%	12.0%
% of FP17s for the same patient ID Re-attending within 3 months - Adults		4,040	14.3%	14.5%	15.8%	15.9%
% of FP17s for the same patient ID Re-attending between 3 & 9 months - Children		1,457	68.7%	59.2%	60.5%	58.0%
% of FP17s for the same patient ID Re-attending between 3 & 9 months - Adults		4,040	60.4%	50.6%	51.8%	50.5%
% of FP17s for Band 1 Urgent Courses		4,970	9.4%	10.3%	9.5%	9.0%
% of FP17s Relating to Free Repair or Replacements		4,970	2.1%	0.9%	0.7%	0.8%
% of FP17s Relating to Continuations		4,970	0.6%	1.1%	1.0%	1.1%
% of Patients satisfied with the dentistry they have received		20	100.0%	92.2%	92.1%	91.5%
% of Patients satisfied with the time they had to wait for an appointment		20	90.0%	86.5%	88.3%	87.9%



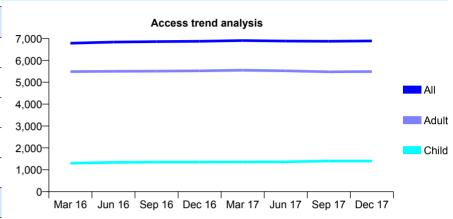
Q66 - Vital Signs At a Glance Contract Report for 132470/0001 - December 2017

Name or company name	Mr & Mrs Murgatroyd
Contract type name	GDS Contract
Purpose of contract	General
Contract start date	02/02/2013
Contract end date	_

17/18 Contracted general activity (UDA)	17,152
Carry forward general activity (UDA)	-285
17/18 Contracted orthodontic activity (UOA)	0
Carry forward orthodontic activity (UOA)	0
Baseline contract value	£456,067.51

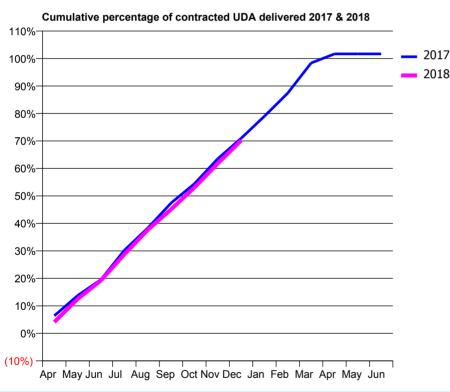
ACCESS*





2017

ACTIVITY



Adjusted Scheduled Activity (UDA)				
Month	2017	2018		
April	1,098	705		
May	2,358	2,145		
June	3,363	3,304		
July	5,183	4,930		
August	6,568	6,449		
September	8,132	7,738		
October	9,333	9,099		
November	10,897	10,598		
December	12,169	12,032		
January	13,551			
February	14,996			
March	16,872			
April	17,437			
May	17,437			
June	17,437			

Q0/12/11						
	Quantity	Base Number	Contract	AT	Region	England
% of FP17s for the same patient ID Re-attending within 3 months - Children	108	1,709	6.3%	10.1%	11.5%	12.0%
% of FP17s for the same patient ID Re-attending within 3 months - Adults	743	5,739	12.9%	14.5%	15.8%	15.9%
% of FP17s for the same patient ID Re-attending between 3 & 9 months - Children	1,219	1,709	71.3%	59.2%	60.5%	58.0%
% of FP17s for the same patient ID Re-attending between 3 & 9 months - Adults	2,871	5,739	50.0%	50.6%	51.8%	50.5%
% of FP17s for Band 1 Urgent Courses	502	6,228	8.1%	10.3%	9.5%	9.0%
% of FP17s Relating to Free Repair or Replacements	32	6,228	0.5%	0.9%	0.7%	0.8%
% of FP17s Relating to Continuations	57	6,228	0.9%	1.1%	1.0%	1.1%
% of Patients satisfied with the dentistry they have received	11	11	100.0%	92.2%	92.1%	91.5%
% of Patients satisfied with the time they had to wait for an appointment	11	11	100.0%	86.5%	88.3%	87.9%



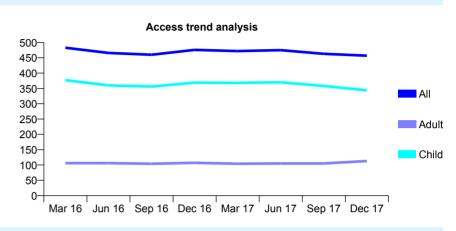
Q66 - Vital Signs At a Glance Contract Report for 134090/0001 - December 2017

Name or company name	Cherrybrook Dental Surgery
Contract type name	PDS Contract
Purpose of contract	General
Contract start date	01/09/2007
Contract end date	31/03/2019

17/18 Contracted general activity (UDA)	1,087
Carry forward general activity (UDA)	-22
17/18 Contracted orthodontic activity (UOA)	0
Carry forward orthodontic activity (UOA)	0
Baseline contract value	£28,163.17

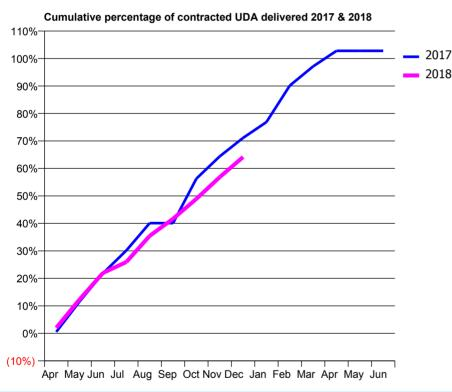
ACCESS*

Patients seen in 24 months	Total	Change since previous quarter
Quarter ending December 2016	476	
Quarter ending March 2017	472	\rightarrow
Quarter ending June 2017	475	\rightarrow
Quarter ending September 2017	463	→
Quarter ending December 2017	457	→
Variance since December 2016	(4.0%)	\



2017

ACTIVITY



	Adjusted Scheduled Ac	tivity (UDA)
Month	2017	2018
April	6	22
May	126	134
June	238	239
July	328	282
August	436	386
September	436	453
October	612	532
November	700	618
December	773	697
January	836	
February	980	_
March	1,056	
April	1,117	
May	1,117	
June	1,117	-

	Quantity	Base Number	Contract	AT	Region	England
% of FP17s for the same patient ID Re-attending within 3 months - Children	26	437	5.9%	10.1%	11.5%	12.0%
% of FP17s for the same patient ID Re-attending within 3 months - Adults	3	58	5.2%	14.5%	15.8%	15.9%
% of FP17s for the same patient ID Re-attending between 3 & 9 months - Children	309	437	70.7%	59.2%	60.5%	58.0%
% of FP17s for the same patient ID Re-attending between 3 & 9 months - Adults	35	58	60.3%	50.6%	51.8%	50.5%
% of FP17s for Band 1 Urgent Courses	12	454	2.6%	10.3%	9.5%	9.0%
% of FP17s Relating to Free Repair or Replacements	0	454	0.0%	0.9%	0.7%	0.8%
% of FP17s Relating to Continuations	4	454	0.9%	1.1%	1.0%	1.1%
% of Patients satisfied with the dentistry they have received	0	0	N/A	92.2%	92.1%	91.5%
% of Patients satisfied with the time they had to wait for an appointment	0	0	N/A	86.5%	88.3%	87.9%

^{*} This is based on patients treated on this contract for their most recent course of treatment.
Figures in italics indicate the base number of FP17s or Patient Questionnaire responses are less than 100. N/A is shown where the base number of responses is less than 10 during the period. % is calculated as Quantity/Base number*100



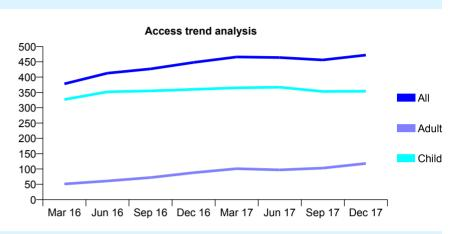
Q66 - Vital Signs At a Glance Contract Report for 135313/0001 - December 2017

Name or company name	Dean Hill Partnership
Contract type name GDS Contract	
Purpose of contract	General
Contract start date	28/03/2015
Contract end date	

17/18 Contracted general activity (UDA)	799
Carry forward general activity (UDA)	27
17/18 Contracted orthodontic activity (UOA)	0
Carry forward orthodontic activity (UOA)	0
Baseline contract value	£18,581.95

ACCESS*

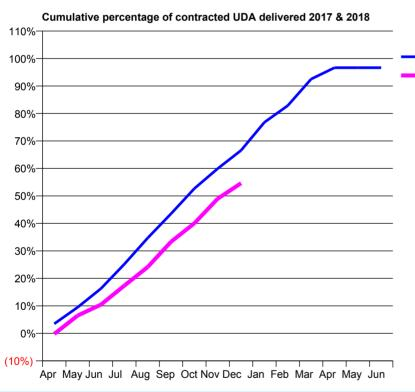
Patients seen in 24 months Tot		Change since previous quarter
Quarter ending December 2016	448	
Quarter ending March 2017	466	1
Quarter ending June 2017	464	\rightarrow
Quarter ending September 2017	456	1
Quarter ending December 2017	472	1
Variance since December 2016	5.4%	1



2017

2018

ACTIVITY



	Adjusted Scheduled Activi	ity (UDA)
Month	2017	2018
April	28	-2
May	76	52
June	130	84
July	201	139
August	277	193
September	348	266
October	421	320
November	479	392
December	532	437
January	614	
February	662	_
March	739	
April	772	
May	772	
June	772	

	Quantity	Base Number	Contract	AT	Region	England
% of FP17s for the same patient ID Re-attending within 3 months - Children	3	344	0.9%	10.1%	11.5%	12.0%
% of FP17s for the same patient ID Re-attending within 3 months - Adults	1	67	1.5%	14.5%	15.8%	15.9%
% of FP17s for the same patient ID Re-attending between 3 & 9 months - Children	176	344	51.2%	59.2%	60.5%	58.0%
% of FP17s for the same patient ID Re-attending between 3 & 9 months - Adults	14	67	20.9%	50.6%	51.8%	50.5%
% of FP17s for Band 1 Urgent Courses	18	388	4.6%	10.3%	9.5%	9.0%
% of FP17s Relating to Free Repair or Replacements	0	388	0.0%	0.9%	0.7%	0.8%
% of FP17s Relating to Continuations	0	388	0.0%	1.1%	1.0%	1.1%
% of Patients satisfied with the dentistry they have received	0	0	N/A	92.2%	92.1%	91.5%
% of Patients satisfied with the time they had to wait for an appointment	0	0	N/A	86.5%	88.3%	87.9%

^{*} This is based on patients treated on this contract for their most recent course of treatment.
Figures in italics indicate the base number of FP17s or Patient Questionnaire responses are less than 100. N/A is shown where the base number of responses is less than 10 during the period. % is calculated as Quantity/Base number*100



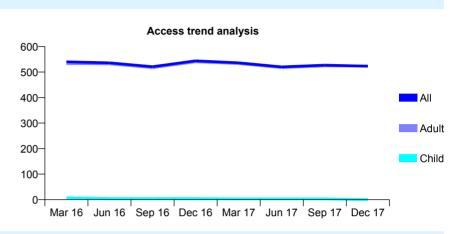
Q66 - Vital Signs At a Glance Contract Report for 135461/0001 - December 2017

Name or company name	The Visiting Dental Service Ltd
Contract type name	PDS Contract
Purpose of contract	General
Contract start date	01/04/2012
Contract end date	31/03/2019

17/18 Contracted general activity (UDA)	2,500
Carry forward general activity (UDA)	0
17/18 Contracted orthodontic activity (UOA)	0
Carry forward orthodontic activity (UOA)	0
Baseline contract value	£166,364.17

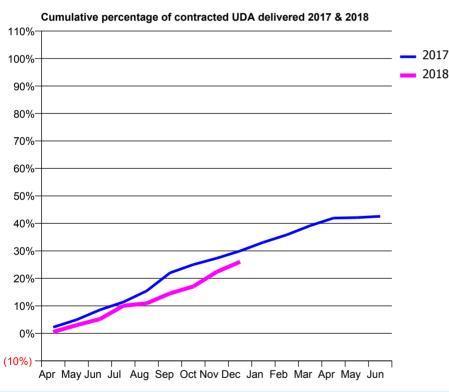
ACCESS*

Patients seen in 24 months	Total	Change since previous quarter
Quarter ending December 2016	544	
Quarter ending March 2017	536	1
Quarter ending June 2017	520	→
Quarter ending September 2017	527	\rightarrow
Quarter ending December 2017	523	\rightarrow
Variance since December 2016	(3.9%)	\



2017

ACTIVITY



	Adjusted Scheduled Act	ivity (UDA)
Month	2017	2018
April	56	13
May	124	75
June	214	130
July	285	251
August	386	273
September	551	364
October	626	427
November	683	560
December	750	651
January	828	
February	897	
March	979	
April	1,049	
May	1,053	
June	1,065	

QUALITY

40.12.1						
	Quantity	Base Number	Contract	AT	Region	England
% of FP17s for the same patient ID Re-attending within 3 months - Children	0	0	N/A	10.1%	11.5%	12.0%
% of FP17s for the same patient ID Re-attending within 3 months - Adults	24	332	7.2%	14.5%	15.8%	15.9%
% of FP17s for the same patient ID Re-attending between 3 & 9 months - Children	0	0	N/A	59.2%	60.5%	58.0%
% of FP17s for the same patient ID Re-attending between 3 & 9 months - Adults	130	332	39.2%	50.6%	51.8%	50.5%
% of FP17s for Band 1 Urgent Courses	24	308	7.8%	10.3%	9.5%	9.0%
% of FP17s Relating to Free Repair or Replacements	0	308	0.0%	0.9%	0.7%	0.8%
% of FP17s Relating to Continuations	1	308	0.3%	1.1%	1.0%	1.1%
% of Patients satisfied with the dentistry they have received	0	0	N/A	92.2%	92.1%	91.5%
% of Patients satisfied with the time they had to wait for an appointment	0	0	N/A	86.5%	88.3%	87.9%

* This is based on patients treated on this contract for their most recent course of treatment.
Figures in italics indicate the base number of FP17s or Patient Questionnaire responses are less than 100. N/A is shown where the base number of responses is less than 10 during the period. % is calculated as Quantity/Base number*100

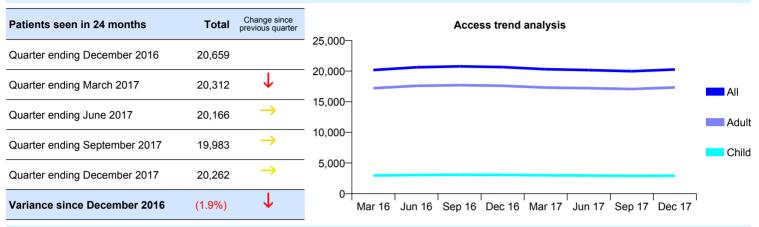


Q66 - Vital Signs At a Glance Contract Report for 136212/0001 - December 2017

Name or company name	PCH Dental CIC
Contract type name	PDS Contract
Purpose of contract	General
Contract start date	01/04/2013
Contract end date	31/03/2019

17/18 Contracted general activity (UDA)	46,000
Carry forward general activity (UDA)	0
17/18 Contracted orthodontic activity (UOA)	0
Carry forward orthodontic activity (UOA)	0
Baseline contract value	£6,642,031.25

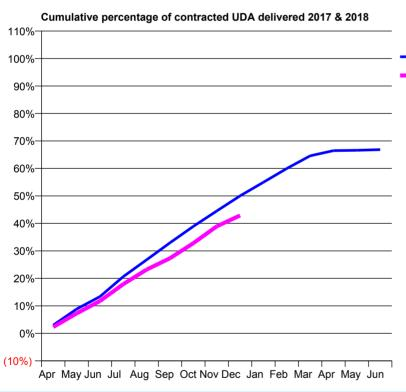
ACCESS*



2017

2018

ACTIVITY



	Adjusted Scheduled Ac	tivity (UDA)
Month	2017	2018
April	1,375	1,071
May	4,064	3,345
June	6,158	5,406
July	9,504	8,245
August	12,319	10,676
September	15,162	12,575
October	17,908	15,100
November	20,479	17,914
December	23,010	19,727
January	25,290	
February	27,588	
March	29,715	
April	30,581	
May	30,638	
June	30,749	

Q0/12.1.						
	Quantity	Base Number	Contract	AT	Region	England
% of FP17s for the same patient ID Re-attending within 3 months - Children	295	3,248	9.1%	10.1%	11.5%	12.0%
% of FP17s for the same patient ID Re-attending within 3 months - Adults	1,517	12,089	12.5%	14.5%	15.8%	15.9%
% of FP17s for the same patient ID Re-attending between 3 & 9 months - Children	493	3,248	15.2%	59.2%	60.5%	58.0%
% of FP17s for the same patient ID Re-attending between 3 & 9 months - Adults	1,253	12,089	10.4%	50.6%	51.8%	50.5%
% of FP17s for Band 1 Urgent Courses	11,606	14,122	82.2%	10.3%	9.5%	9.0%
% of FP17s Relating to Free Repair or Replacements	37	14,122	0.3%	0.9%	0.7%	0.8%
% of FP17s Relating to Continuations	2	14,122	0.0%	1.1%	1.0%	1.1%
% of Patients satisfied with the dentistry they have received	13	15	86.7%	92.2%	92.1%	91.5%
% of Patients satisfied with the time they had to wait for an appointment	13	15	86.7%	86.5%	88.3%	87.9%



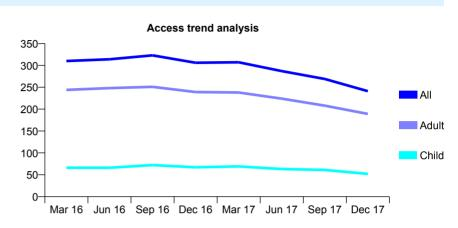
Q66 - Vital Signs At a Glance Contract Report for 136212/0003 - December 2017

Name or company name	PCH Dental CIC
Contract type name	GDS Contract
Purpose of contract	General
Contract start date	01/09/2014
Contract end date	

17/18 Contracted general activity (UDA)	1,400
Carry forward general activity (UDA)	-11
17/18 Contracted orthodontic activity (UOA)	0
Carry forward orthodontic activity (UOA)	0
Baseline contract value	£34,679.48

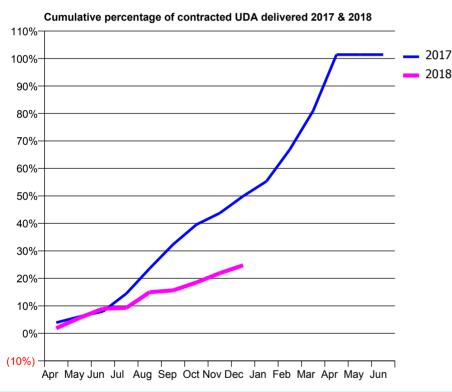
ACCESS*

Patients seen in 24 months	Total	Change since previous quarter
Quarter ending December 2016	306	
Quarter ending March 2017	307	\rightarrow
Quarter ending June 2017	287	→
Quarter ending September 2017	269	→
Quarter ending December 2017	241	→
Variance since December 2016	(21.2%)	1



2017

ACTIVITY



Adjusted Scheduled Activ	ity (UDA)
2017	2018
31	26
49	79
64	126
116	130
189	210
259	219
317	259
350	307
399	347
443	
535	
648	
811	
811	
811	
	2017 31 49 64 116 189 259 317 350 399 443 535 648 811 811

40712111						
	Quantity	Base Number	Contract	AT	Region	England
% of FP17s for the same patient ID Re-attending within 3 months - Children	2	36	5.6%	10.1%	11.5%	12.0%
% of FP17s for the same patient ID Re-attending within 3 months - Adults	25	141	17.7%	14.5%	15.8%	15.9%
% of FP17s for the same patient ID Re-attending between 3 & 9 months - Children	21	36	58.3%	59.2%	60.5%	58.0%
% of FP17s for the same patient ID Re-attending between 3 & 9 months - Adults	53	141	37.6%	50.6%	51.8%	50.5%
% of FP17s for Band 1 Urgent Courses	13	134	9.7%	10.3%	9.5%	9.0%
% of FP17s Relating to Free Repair or Replacements	0	134	0.0%	0.9%	0.7%	0.8%
% of FP17s Relating to Continuations	6	134	4.5%	1.1%	1.0%	1.1%
% of Patients satisfied with the dentistry they have received	1	1	N/A	92.2%	92.1%	91.5%
% of Patients satisfied with the time they had to wait for an appointment	1	1	N/A	86.5%	88.3%	87.9%



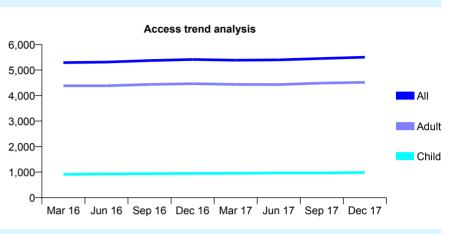
Q66 - Vital Signs At a Glance Contract Report for 136603/0001 - December 2017

Name or company name	Murgelas Practice Management Limited
Contract type name	GDS Contract
Purpose of contract	General
Contract start date	01/04/2010
Contract end date	

17/18 Contracted general activity (UDA)	15,730
Carry forward general activity (UDA)	0
17/18 Contracted orthodontic activity (UOA)	0
Carry forward orthodontic activity (UOA)	0
Baseline contract value	£455,261.43

ACCESS*

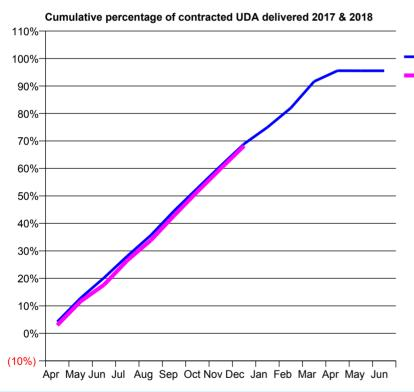




2017

2018

ACTIVITY



	Adjusted Scheduled Act	ivity (UDA)
Month	2017	2018
April	663	469
May	2,022	1,835
June	3,180	2,776
July	4,426	4,180
August	5,604	5,318
September	7,007	6,736
October	8,303	8,108
November	9,592	9,432
December	10,843	10,731
January	11,795	
February	12,895	_
March	14,416	
April	15,032	
May	15,026	
June	15,027	

40/12/1						
	Quantity	Base Number	Contract	AT	Region	England
% of FP17s for the same patient ID Re-attending within 3 months - Children	36	1,071	3.4%	10.1%	11.5%	12.0%
% of FP17s for the same patient ID Re-attending within 3 months - Adults	543	4,978	10.9%	14.5%	15.8%	15.9%
% of FP17s for the same patient ID Re-attending between 3 & 9 months - Children	717	1,071	66.9%	59.2%	60.5%	58.0%
% of FP17s for the same patient ID Re-attending between 3 & 9 months - Adults	2,775	4,978	55.7%	50.6%	51.8%	50.5%
% of FP17s for Band 1 Urgent Courses	260	5,764	4.5%	10.3%	9.5%	9.0%
% of FP17s Relating to Free Repair or Replacements	48	5,764	0.8%	0.9%	0.7%	0.8%
% of FP17s Relating to Continuations	126	5,764	2.2%	1.1%	1.0%	1.1%
% of Patients satisfied with the dentistry they have received	12	12	100.0%	92.2%	92.1%	91.5%
% of Patients satisfied with the time they had to wait for an appointment	10	12	83.3%	86.5%	88.3%	87.9%

^{*} This is based on patients treated on this contract for their most recent course of treatment.
Figures in italics indicate the base number of FP17s or Patient Questionnaire responses are less than 100. N/A is shown where the base number of responses is less than 10 during the period. % is calculated as Quantity/Base number*100

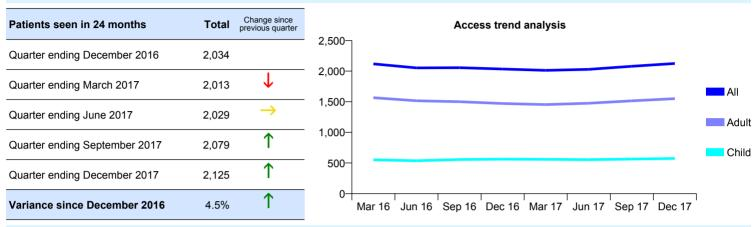


Q66 - Vital Signs At a Glance Contract Report for 136603/0002 - December 2017

Name or company name	Murgelas Practice Management Limited
Contract type name	GDS Contract
Purpose of contract	General
Contract start date	01/04/2010
Contract end date	

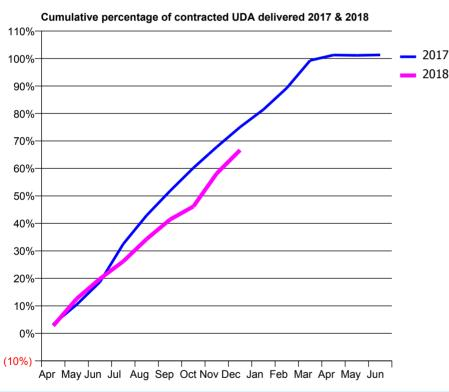
17/18 Contracted general activity (UDA)	7,060
Carry forward general activity (UDA)	-141
17/18 Contracted orthodontic activity (UOA)	0
Carry forward orthodontic activity (UOA)	0
Baseline contract value	£191,450.77

ACCESS*



2017

ACTIVITY



	Adjusted Scheduled Activ	vity (UDA)
Month	2017	2018
April	236	195
May	738	888
June	1,319	1,402
July	2,298	1,851
August	3,032	2,424
September	3,657	2,923
October	4,249	3,259
November	4,787	4,107
December	5,298	4,708
January	5,748	
February	6,303	
March	7,010	
April	7,149	
May	7,139	
June	7,151	

40712111						
	Quantity	Base Number	Contract	AT	Region	England
% of FP17s for the same patient ID Re-attending within 3 months - Children	30	611	4.9%	10.1%	11.5%	12.0%
% of FP17s for the same patient ID Re-attending within 3 months - Adults	224	1,558	14.4%	14.5%	15.8%	15.9%
% of FP17s for the same patient ID Re-attending between 3 & 9 months - Children	372	611	60.9%	59.2%	60.5%	58.0%
% of FP17s for the same patient ID Re-attending between 3 & 9 months - Adults	590	1,558	37.9%	50.6%	51.8%	50.5%
% of FP17s for Band 1 Urgent Courses	274	2,106	13.0%	10.3%	9.5%	9.0%
% of FP17s Relating to Free Repair or Replacements	19	2,106	0.9%	0.9%	0.7%	0.8%
% of FP17s Relating to Continuations	41	2,106	1.9%	1.1%	1.0%	1.1%
% of Patients satisfied with the dentistry they have received	1	1	N/A	92.2%	92.1%	91.5%
% of Patients satisfied with the time they had to wait for an appointment	0	1	N/A	86.5%	88.3%	87.9%

^{*} This is based on patients treated on this contract for their most recent course of treatment.
Figures in italics indicate the base number of FP17s or Patient Questionnaire responses are less than 100. N/A is shown where the base number of responses is less than 10 during the period. % is calculated as Quantity/Base number*100

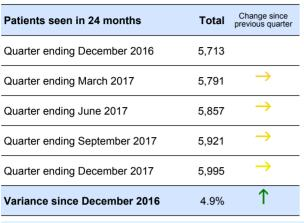


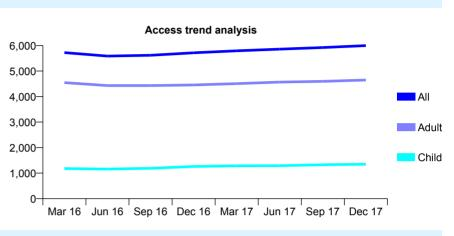
Q66 - Vital Signs At a Glance Contract Report for 136603/0003 - December 2017

Name or company name	Murgelas Practice Management Limited
Contract type name	GDS Contract
Purpose of contract	General
Contract start date	01/04/2011
Contract end date	

17/18 Contracted general activity (UDA)	19,250
Carry forward general activity (UDA)	0
17/18 Contracted orthodontic activity (UOA)	0
Carry forward orthodontic activity (UOA)	0
Baseline contract value	£553,382.37

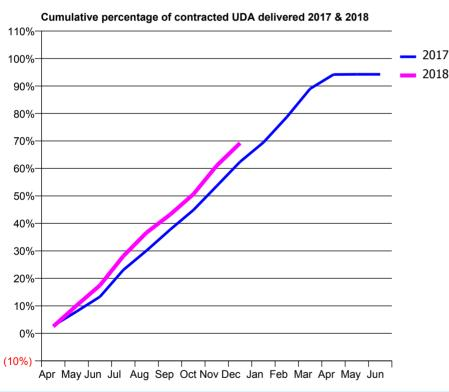
ACCESS*





2017

ACTIVITY



	Adjusted Scheduled Ac	tivity (UDA)
Month	2017	2018
April	532	482
May	1,537	1,954
June	2,566	3,365
July	4,438	5,412
August	5,805	7,064
September	7,257	8,313
October	8,636	9,742
November	10,320	11,748
December	12,016	13,325
January	13,372	
February	15,145	
March	17,131	
April	18,128	
May	18,140	
June	18,140	

Q0/12/1						
	Quantity	Base Number	Contract	AT	Region	England
% of FP17s for the same patient ID Re-attending within 3 months - Children	47	1,225	3.8%	10.1%	11.5%	12.0%
% of FP17s for the same patient ID Re-attending within 3 months - Adults	433	3,915	11.1%	14.5%	15.8%	15.9%
% of FP17s for the same patient ID Re-attending between 3 & 9 months - Children	568	1,225	46.4%	59.2%	60.5%	58.0%
% of FP17s for the same patient ID Re-attending between 3 & 9 months - Adults	1,703	3,915	43.5%	50.6%	51.8%	50.5%
% of FP17s for Band 1 Urgent Courses	614	4,879	12.6%	10.3%	9.5%	9.0%
% of FP17s Relating to Free Repair or Replacements	14	4,879	0.3%	0.9%	0.7%	0.8%
% of FP17s Relating to Continuations	46	4,879	0.9%	1.1%	1.0%	1.1%
% of Patients satisfied with the dentistry they have received	12	13	92.3%	92.2%	92.1%	91.5%
% of Patients satisfied with the time they had to wait for an appointment	12	13	92.3%	86.5%	88.3%	87.9%

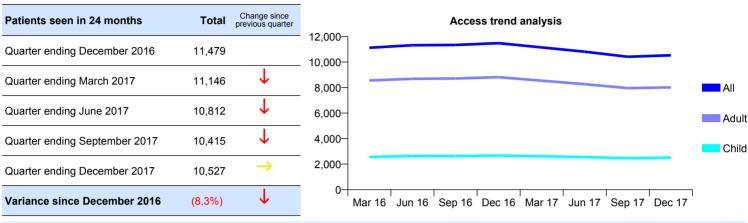


Q66 - Vital Signs At a Glance Contract Report for 137669/0001 - December 2017

Name or company name	Alliance Dental Care Ltd
Contract type name	GDS Contract
Purpose of contract	General
Contract start date	01/04/2012
Contract end date	

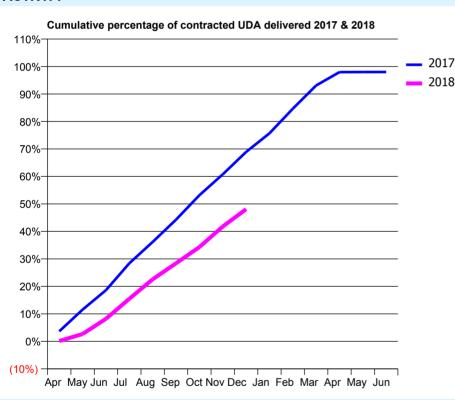
17/18 Contracted general activity (UDA)	40,450
Carry forward general activity (UDA)	746
17/18 Contracted orthodontic activity (UOA)	0
Carry forward orthodontic activity (UOA)	0
Baseline contract value	£1,040,211.98

ACCESS*



2017

ACTIVITY



	Adjusted Scheduled Ad	tivity (UDA)
Month	2017	2018
April	1,480	58
May	4,675	1,089
June	7,533	3,321
July	11,488	6,265
August	14,633	9,132
September	17,905	11,486
October	21,499	13,879
November	24,578	16,894
December	27,869	19,453
January	30,613	
February	34,238	
March	37,654	
April	39,625	
May	39,635	
June	39,638	

40 /12/17						
	Quantity	Base Number	Contract	AT	Region	England
% of FP17s for the same patient ID Re-attending within 3 months - Children	169	2,269	7.4%	10.1%	11.5%	12.0%
% of FP17s for the same patient ID Re-attending within 3 months - Adults	1,168	6,774	17.2%	14.5%	15.8%	15.9%
% of FP17s for the same patient ID Re-attending between 3 & 9 months - Children	1,196	2,269	52.7%	59.2%	60.5%	58.0%
% of FP17s for the same patient ID Re-attending between 3 & 9 months - Adults	3,302	6,774	48.7%	50.6%	51.8%	50.5%
% of FP17s for Band 1 Urgent Courses	1,641	8,534	19.2%	10.3%	9.5%	9.0%
% of FP17s Relating to Free Repair or Replacements	44	8,534	0.5%	0.9%	0.7%	0.8%
% of FP17s Relating to Continuations	29	8,534	0.3%	1.1%	1.0%	1.1%
% of Patients satisfied with the dentistry they have received	11	13	84.6%	92.2%	92.1%	91.5%
% of Patients satisfied with the time they had to wait for an appointment	11	13	84.6%	86.5%	88.3%	87.9%



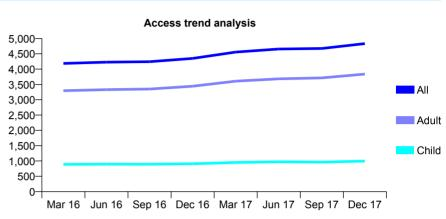
Q66 - Vital Signs At a Glance Contract Report for 138185/0001 - December 2017

Name or company name	Parkhill Dent Ltd
Contract type name	GDS Contract
Purpose of contract	General
Contract start date	19/01/2009
Contract end date	_

17/18 Contracted general activity (UDA)	16,000
Carry forward general activity (UDA)	0
17/18 Contracted orthodontic activity (UOA)	0
Carry forward orthodontic activity (UOA)	0
Baseline contract value	£433,886.71

ACCESS*

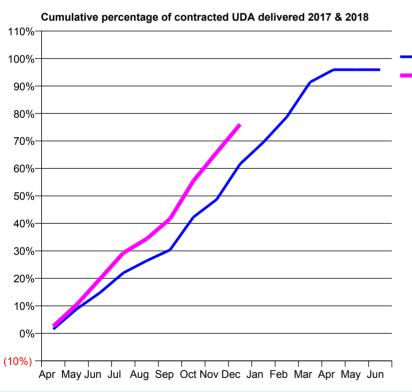




2017

2018

ACTIVITY



	Adjusted Scheduled Ac	tivity (UDA)
Month	2017	2018
April	243	414
May	1,415	1,671
June	2,366	3,165
July	3,521	4,681
August	4,227	5,505
September	4,861	6,666
October	6,766	8,874
November	7,800	10,536
December	9,856	12,167
January	11,126	
February	12,599	_
March	14,625	
April	15,345	
May	15,345	
June	15,345	

Q0/12.1.						
	Quantity	Base Number	Contract	AT	Region	England
% of FP17s for the same patient ID Re-attending within 3 months - Children	57	1,034	5.5%	10.1%	11.5%	12.0%
% of FP17s for the same patient ID Re-attending within 3 months - Adults	573	3,981	14.4%	14.5%	15.8%	15.9%
% of FP17s for the same patient ID Re-attending between 3 & 9 months - Children	574	1,034	55.5%	59.2%	60.5%	58.0%
% of FP17s for the same patient ID Re-attending between 3 & 9 months - Adults	2,056	3,981	51.6%	50.6%	51.8%	50.5%
% of FP17s for Band 1 Urgent Courses	276	4,779	5.8%	10.3%	9.5%	9.0%
% of FP17s Relating to Free Repair or Replacements	16	4,779	0.3%	0.9%	0.7%	0.8%
% of FP17s Relating to Continuations	92	4,779	1.9%	1.1%	1.0%	1.1%
% of Patients satisfied with the dentistry they have received	7	7	N/A	92.2%	92.1%	91.5%
% of Patients satisfied with the time they had to wait for an appointment	7	7	N/A	86.5%	88.3%	87.9%

^{*} This is based on patients treated on this contract for their most recent course of treatment.
Figures in italics indicate the base number of FP17s or Patient Questionnaire responses are less than 100. N/A is shown where the base number of responses is less than 10 during the period. % is calculated as Quantity/Base number*100



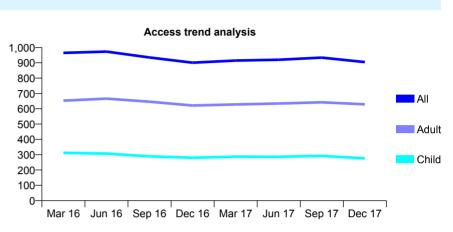
Q66 - Vital Signs At a Glance Contract Report for 139025/0001 - December 2017

Name or company name	Terrace Practice Care Ltd
Contract type name	GDS Contract
Purpose of contract	General
Contract start date	01/07/2007
Contract end date	

17/18 Contracted general activity (UDA)	1,900
Carry forward general activity (UDA)	-38
17/18 Contracted orthodontic activity (UOA)	0
Carry forward orthodontic activity (UOA)	0
Baseline contract value	£40,662.77

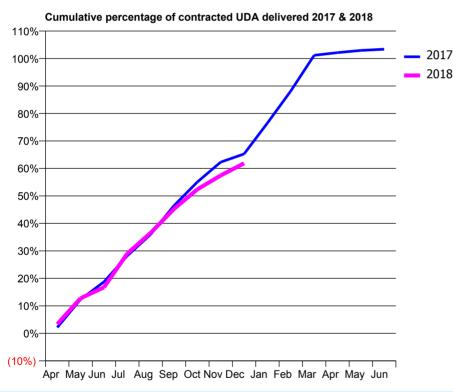
ACCESS*





2017

ACTIVITY



	Adjusted Scheduled A	Activity (UDA)
Month	2017	2018
April	41	64
May	235	243
June	356	318
July	536	552
August	684	694
September	883	860
October	1,046	996
November	1,184	1,092
December	1,240	1,175
January	1,454	
February	1,675	
March	1,922	
April	1,941	
May	1,956	
June	1,964	

40712111						
	Quantity	Base Number	Contract	AT	Region	England
% of FP17s for the same patient ID Re-attending within 3 months - Children	43	379	11.3%	10.1%	11.5%	12.0%
% of FP17s for the same patient ID Re-attending within 3 months - Adults	122	732	16.7%	14.5%	15.8%	15.9%
% of FP17s for the same patient ID Re-attending between 3 & 9 months - Children	241	379	63.6%	59.2%	60.5%	58.0%
% of FP17s for the same patient ID Re-attending between 3 & 9 months - Adults	425	732	58.1%	50.6%	51.8%	50.5%
% of FP17s for Band 1 Urgent Courses	27	616	4.4%	10.3%	9.5%	9.0%
% of FP17s Relating to Free Repair or Replacements	2	616	0.3%	0.9%	0.7%	0.8%
% of FP17s Relating to Continuations	0	616	0.0%	1.1%	1.0%	1.1%
% of Patients satisfied with the dentistry they have received	3	3	N/A	92.2%	92.1%	91.5%
% of Patients satisfied with the time they had to wait for an appointment	3	3	N/A	86.5%	88.3%	87.9%

^{*} This is based on patients treated on this contract for their most recent course of treatment.
Figures in italics indicate the base number of FP17s or Patient Questionnaire responses are less than 100. N/A is shown where the base number of responses is less than 10 during the period. % is calculated as Quantity/Base number*100

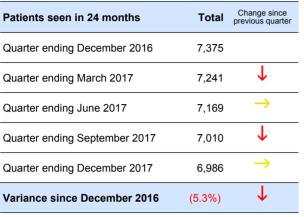


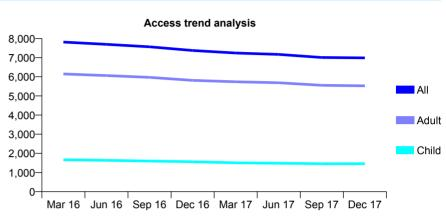
Q66 - Vital Signs At a Glance Contract Report for 139459/0001 - December 2017

Name or company name	The Helston Dental Practice Partnership
Contract type name	GDS Contract
Purpose of contract	General
Contract start date	01/08/2011
Contract end date	

17/18 Contracted general activity (UDA)	16,500
Carry forward general activity (UDA)	-104
17/18 Contracted orthodontic activity (UOA)	0
Carry forward orthodontic activity (UOA)	0
Baseline contract value	£432,868.41

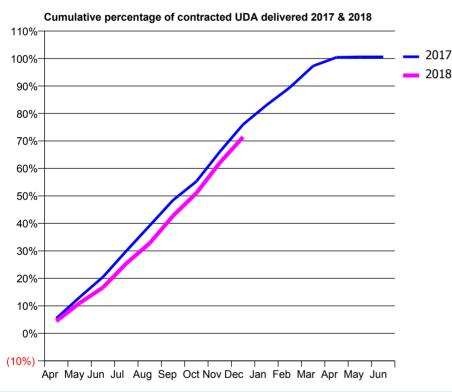
ACCESS*





2017

ACTIVITY



	Adjusted Scheduled Act	tivity (UDA)
Month	2017	2018
April	980	732
May	2,365	1,821
June	3,695	2,751
July	5,398	4,198
August	7,059	5,412
September	8,720	7,051
October	9,949	8,417
November	11,886	10,235
December	13,679	11,787
January	14,939	
February	16,100	
March	17,508	
April	18,075	
May	18,102	
June	18,104	

Q0/12.1.						
	Quantity	Base Number	Contract	AT	Region	England
% of FP17s for the same patient ID Re-attending within 3 months - Children	77	1,495	5.2%	10.1%	11.5%	12.0%
% of FP17s for the same patient ID Re-attending within 3 months - Adults	580	5,042	11.5%	14.5%	15.8%	15.9%
% of FP17s for the same patient ID Re-attending between 3 & 9 months - Children	829	1,495	55.5%	59.2%	60.5%	58.0%
% of FP17s for the same patient ID Re-attending between 3 & 9 months - Adults	1,766	5,042	35.0%	50.6%	51.8%	50.5%
% of FP17s for Band 1 Urgent Courses	297	6,231	4.8%	10.3%	9.5%	9.0%
% of FP17s Relating to Free Repair or Replacements	39	6,231	0.6%	0.9%	0.7%	0.8%
% of FP17s Relating to Continuations	122	6,231	2.0%	1.1%	1.0%	1.1%
% of Patients satisfied with the dentistry they have received	7	7	N/A	92.2%	92.1%	91.5%
% of Patients satisfied with the time they had to wait for an appointment	6	7	N/A	86.5%	88.3%	87.9%

^{*} This is based on patients treated on this contract for their most recent course of treatment.
Figures in italics indicate the base number of FP17s or Patient Questionnaire responses are less than 100. N/A is shown where the base number of responses is less than 10 during the period. % is calculated as Quantity/Base number*100



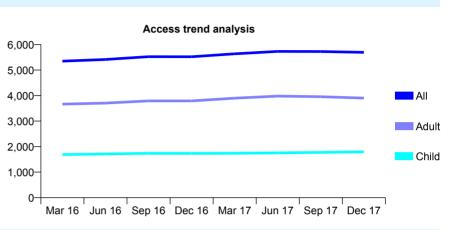
Q66 - Vital Signs At a Glance Contract Report for 141461/0001 - December 2017

Name or company name	Queen Annes Dental Practice Limited
Contract type name	GDS Contract
Purpose of contract	General and Orthodontic
Contract start date	01/10/2007
Contract end date	

17/18 Contracted general activity (UDA)	14,575
Carry forward general activity (UDA)	-75
17/18 Contracted orthodontic activity (UOA)	700
Carry forward orthodontic activity (UOA)	0
Baseline contract value	£442.350.76

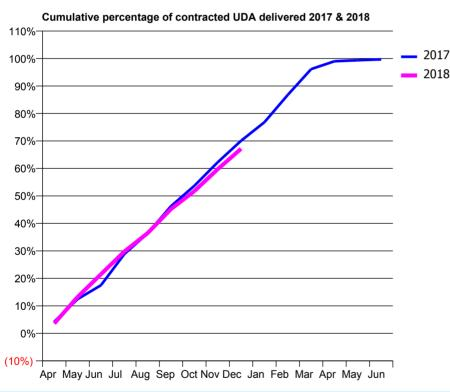
ACCESS*





2017

ACTIVITY



	Adjusted Scheduled Activ	vity (UDA)
Month	2017	2018
April	621	526
May	1,815	1,933
June	2,552	3,136
July	4,204	4,338
August	5,304	5,318
September	6,747	6,591
October	7,825	7,542
November	9,075	8,705
December	10,213	9,788
January	11,195	
February	12,645	
March	14,012	
April	14,430	
May	14,483	
June	14,528	

Q0/12/1						
	Quantity	Base Number	Contract	AT	Region	England
% of FP17s for the same patient ID Re-attending within 3 months - Children	325	2,226	14.6%	10.1%	11.5%	12.0%
% of FP17s for the same patient ID Re-attending within 3 months - Adults	760	4,363	17.4%	14.5%	15.8%	15.9%
% of FP17s for the same patient ID Re-attending between 3 & 9 months - Children	1,375	2,226	61.8%	59.2%	60.5%	58.0%
% of FP17s for the same patient ID Re-attending between 3 & 9 months - Adults	2,559	4,363	58.7%	50.6%	51.8%	50.5%
% of FP17s for Band 1 Urgent Courses	460	5,502	8.4%	10.3%	9.5%	9.0%
% of FP17s Relating to Free Repair or Replacements	55	5,502	1.0%	0.9%	0.7%	0.8%
% of FP17s Relating to Continuations	20	5,502	0.4%	1.1%	1.0%	1.1%
% of Patients satisfied with the dentistry they have received	19	22	86.4%	92.2%	92.1%	91.5%
% of Patients satisfied with the time they had to wait for an appointment	21	22	95.5%	86.5%	88.3%	87.9%

^{*} This is based on patients treated on this contract for their most recent course of treatment.
Figures in italics indicate the base number of FP17s or Patient Questionnaire responses are less than 100. N/A is shown where the base number of responses is less than 10 during the period. % is calculated as Quantity/Base number*100



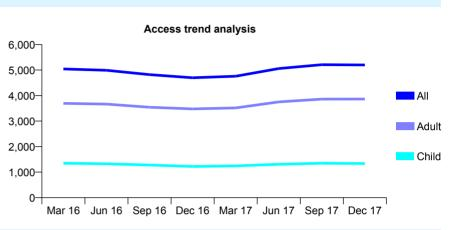
Q66 - Vital Signs At a Glance Contract Report for 144886/0001 - December 2017

Name or company name	Bodmin Dental Care Ltd
Contract type name	GDS Contract
Purpose of contract	General
Contract start date	01/01/2008
Contract end date	

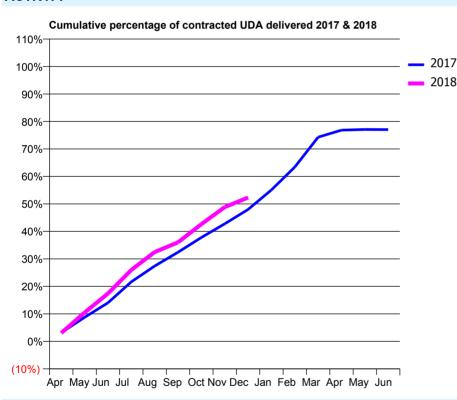
17/18 Contracted general activity (UDA)	21,112
Carry forward general activity (UDA)	0
17/18 Contracted orthodontic activity (UOA)	0
Carry forward orthodontic activity (UOA)	0
Baseline contract value	£503,043.96

ACCESS*





ACTIVITY



	Adjusted Scheduled Ad	ctivity (UDA)
Month	2017	2018
April	517	641
May	1,443	2,218
June	2,317	3,677
July	3,576	5,484
August	4,521	6,862
September	5,350	7,603
October	6,235	9,007
November	7,056	10,310
December	7,918	11,050
January	9,092	
February	10,465	
March	12,257	
April	12,679	
May	12,719	
June	12,711	

Q0712111						
	Quantity	Base Number	Contract	AT	Region	England
% of FP17s for the same patient ID Re-attending within 3 months - Children	125	1,357	9.2%	10.1%	11.5%	12.0%
% of FP17s for the same patient ID Re-attending within 3 months - Adults	689	4,066	16.9%	14.5%	15.8%	15.9%
% of FP17s for the same patient ID Re-attending between 3 & 9 months - Children	709	1,357	52.2%	59.2%	60.5%	58.0%
% of FP17s for the same patient ID Re-attending between 3 & 9 months - Adults	2,177	4,066	53.5%	50.6%	51.8%	50.5%
% of FP17s for Band 1 Urgent Courses	398	5,229	7.6%	10.3%	9.5%	9.0%
% of FP17s Relating to Free Repair or Replacements	147	5,229	2.8%	0.9%	0.7%	0.8%
% of FP17s Relating to Continuations	45	5,229	0.9%	1.1%	1.0%	1.1%
% of Patients satisfied with the dentistry they have received	5	6	N/A	92.2%	92.1%	91.5%
% of Patients satisfied with the time they had to wait for an appointment	4	6	N/A	86.5%	88.3%	87.9%

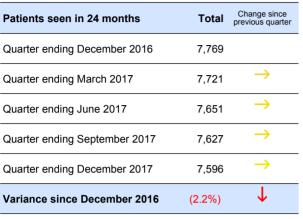


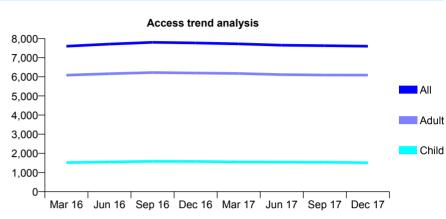
Q66 - Vital Signs At a Glance Contract Report for 145866/0001 - December 2017

Name or company name	Cathedral House Partnership
Contract type name	GDS Contract
Purpose of contract	General
Contract start date	01/10/2014
Contract end date	

17/18 Contracted general activity (UDA)	27,751
Carry forward general activity (UDA)	286
17/18 Contracted orthodontic activity (UOA)	0
Carry forward orthodontic activity (UOA)	0
Baseline contract value	£727.998.21

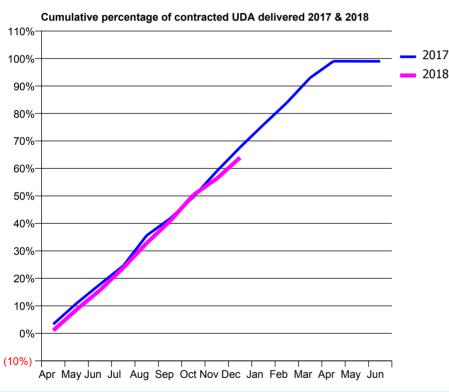
ACCESS*





2017

ACTIVITY



	Adjusted Scheduled Activity (UDA)				
Month	2017	2018			
April	925	290			
May	3,034	2,409			
June	4,953	4,359			
July	6,828	6,633			
August	9,884	9,116			
September	11,587	11,336			
October	13,766	13,970			
November	16,367	15,619			
December	18,786	17,745			
January	21,060				
February	23,282				
March	25,804				
April	27,478				
May	27,474				
June	27,464				

Q0/12.1.						
	Quantity	Base Number	Contract	AT	Region	England
% of FP17s for the same patient ID Re-attending within 3 months - Children	125	1,712	7.3%	10.1%	11.5%	12.0%
% of FP17s for the same patient ID Re-attending within 3 months - Adults	1,013	6,923	14.6%	14.5%	15.8%	15.9%
% of FP17s for the same patient ID Re-attending between 3 & 9 months - Children	1,021	1,712	59.6%	59.2%	60.5%	58.0%
% of FP17s for the same patient ID Re-attending between 3 & 9 months - Adults	3,849	6,923	55.6%	50.6%	51.8%	50.5%
% of FP17s for Band 1 Urgent Courses	447	7,982	5.6%	10.3%	9.5%	9.0%
% of FP17s Relating to Free Repair or Replacements	81	7,982	1.0%	0.9%	0.7%	0.8%
% of FP17s Relating to Continuations	135	7,982	1.7%	1.1%	1.0%	1.1%
% of Patients satisfied with the dentistry they have received	17	17	100.0%	92.2%	92.1%	91.5%
% of Patients satisfied with the time they had to wait for an appointment	17	17	100.0%	86.5%	88.3%	87.9%



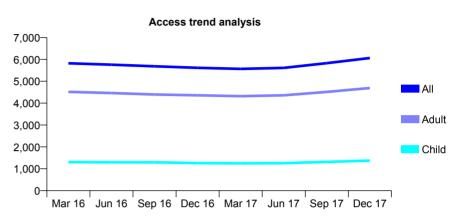
Q66 - Vital Signs At a Glance Contract Report for 148334/0001 - December 2017

Name or company name	Cedar Hut Dental Limited
Contract type name	GDS Contract
Purpose of contract	General
Contract start date	30/04/2013
Contract end date	

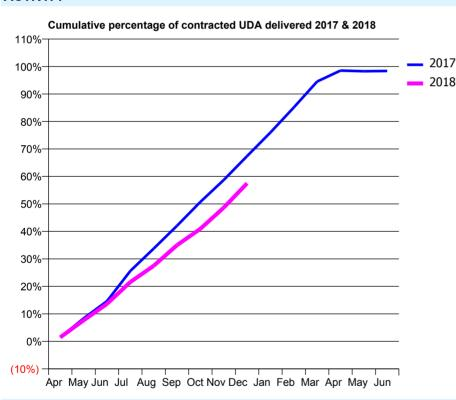
17/18 Contracted general activity (UDA)	22,045
Carry forward general activity (UDA)	281
17/18 Contracted orthodontic activity (UOA)	0
Carry forward orthodontic activity (UOA)	0
Baseline contract value	£511,853.79

ACCESS*





ACTIVITY



Adjusted Scheduled Activity (UDA)				
Month	2017	2018		
April	249	324		
May	1,434	1,689		
June	2,508	3,004		
July	4,396	4,757		
August	5,790	6,056		
September	7,218	7,718		
October	8,702	9,026		
November	10,071	10,721		
December	11,564	12,679		
January	13,038			
February	14,600			
March	16,218			
April	16,899			
May	16,857			
June	16,874			

	Quantity	Base Number	Contract	AT	Region	England
% of FP17s for the same patient ID Re-attending within 3 months - Children	167	1,772	9.4%	10.1%	11.5%	12.0%
% of FP17s for the same patient ID Re-attending within 3 months - Adults	604	5,412	11.2%	14.5%	15.8%	15.9%
% of FP17s for the same patient ID Re-attending between 3 & 9 months - Children	1,136	1,772	64.1%	59.2%	60.5%	58.0%
% of FP17s for the same patient ID Re-attending between 3 & 9 months - Adults	3,532	5,412	65.3%	50.6%	51.8%	50.5%
% of FP17s for Band 1 Urgent Courses	416	6,257	6.6%	10.3%	9.5%	9.0%
% of FP17s Relating to Free Repair or Replacements	48	6,257	0.8%	0.9%	0.7%	0.8%
% of FP17s Relating to Continuations	10	6,257	0.2%	1.1%	1.0%	1.1%
% of Patients satisfied with the dentistry they have received	12	12	100.0%	92.2%	92.1%	91.5%
% of Patients satisfied with the time they had to wait for an appointment	12	12	100.0%	86.5%	88.3%	87.9%

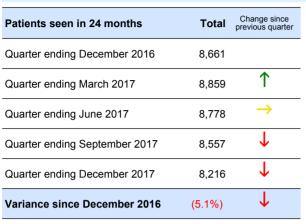


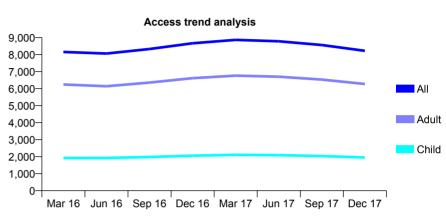
Q66 - Vital Signs At a Glance Contract Report for 149756/0001 - December 2017

Name or company name	IDH 331 Ltd
Contract type name	GDS Contract
Purpose of contract	General
Contract start date	01/12/2008
Contract end date	

17/18 Contracted general activity (UDA)	20,452
Carry forward general activity (UDA)	0
17/18 Contracted orthodontic activity (UOA)	0
Carry forward orthodontic activity (UOA)	0
Baseline contract value	£540,356.75

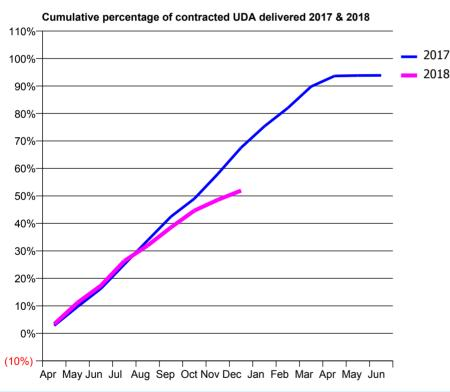
ACCESS*





2017

ACTIVITY



Adjusted Scheduled Activity (UDA				
Month	2017	2018		
April	722	690		
May	2,473	2,289		
June	4,146	3,559		
July	6,382	5,387		
August	8,616	6,541		
September	10,816	7,890		
October	12,472	9,137		
November	14,755	9,934		
December	17,199	10,622		
January	19,172			
February	20,866			
March	22,854			
April	23,834			
May	23,872			
June	23,888			

40712111						
	Quantity	Base Number	Contract	AT	Region	England
% of FP17s for the same patient ID Re-attending within 3 months - Children	112	1,781	6.3%	10.1%	11.5%	12.0%
% of FP17s for the same patient ID Re-attending within 3 months - Adults	700	5,336	13.1%	14.5%	15.8%	15.9%
% of FP17s for the same patient ID Re-attending between 3 & 9 months - Children	1,170	1,781	65.7%	59.2%	60.5%	58.0%
% of FP17s for the same patient ID Re-attending between 3 & 9 months - Adults	2,988	5,336	56.0%	50.6%	51.8%	50.5%
% of FP17s for Band 1 Urgent Courses	539	6,002	9.0%	10.3%	9.5%	9.0%
% of FP17s Relating to Free Repair or Replacements	60	6,002	1.0%	0.9%	0.7%	0.8%
% of FP17s Relating to Continuations	102	6,002	1.7%	1.1%	1.0%	1.1%
% of Patients satisfied with the dentistry they have received	17	19	89.5%	92.2%	92.1%	91.5%
% of Patients satisfied with the time they had to wait for an appointment	17	19	89.5%	86.5%	88.3%	87.9%

^{*} This is based on patients treated on this contract for their most recent course of treatment.
Figures in italics indicate the base number of FP17s or Patient Questionnaire responses are less than 100. N/A is shown where the base number of responses is less than 10 during the period. % is calculated as Quantity/Base number*100

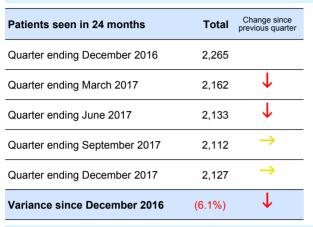


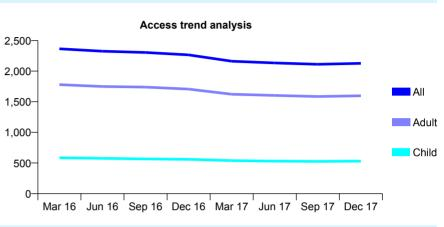
Q66 - Vital Signs At a Glance Contract Report for 150088/0001 - December 2017

Name or company name	Ben Pearson Limited
Contract type name	GDS Contract
Purpose of contract	General
Contract start date	01/04/2010
Contract end date	

17/18 Contracted general activity (UDA)	6,422
Carry forward general activity (UDA)	143
17/18 Contracted orthodontic activity (UOA)	0
Carry forward orthodontic activity (UOA)	0
Baseline contract value	£221,056.02

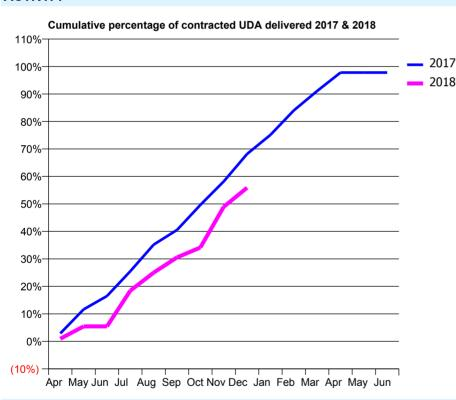
ACCESS*





2017

ACTIVITY



Adjusted Scheduled Activity (UDA)				
Month	2017	2018		
April	184	61		
May	748	349		
June	1,059	349		
July	1,638	1,185		
August	2,261	1,607		
September	2,603	1,961		
October	3,187	2,194		
November	3,737	3,144		
December	4,378	3,590		
January	4,824			
February	5,394			
March	5,850			
April	6,279			
May	6,279			
June	6,279			

Q0/12/11						
	Quantity	Base Number	Contract	AT	Region	England
% of FP17s for the same patient ID Re-attending within 3 months - Children	25	521	4.8%	10.1%	11.5%	12.0%
% of FP17s for the same patient ID Re-attending within 3 months - Adults	199	1,534	13.0%	14.5%	15.8%	15.9%
% of FP17s for the same patient ID Re-attending between 3 & 9 months - Children	281	521	53.9%	59.2%	60.5%	58.0%
% of FP17s for the same patient ID Re-attending between 3 & 9 months - Adults	695	1,534	45.3%	50.6%	51.8%	50.5%
% of FP17s for Band 1 Urgent Courses	61	1,882	3.2%	10.3%	9.5%	9.0%
% of FP17s Relating to Free Repair or Replacements	23	1,882	1.2%	0.9%	0.7%	0.8%
% of FP17s Relating to Continuations	30	1,882	1.6%	1.1%	1.0%	1.1%
% of Patients satisfied with the dentistry they have received	1	1	N/A	92.2%	92.1%	91.5%
% of Patients satisfied with the time they had to wait for an appointment	1	1	N/A	86.5%	88.3%	87.9%



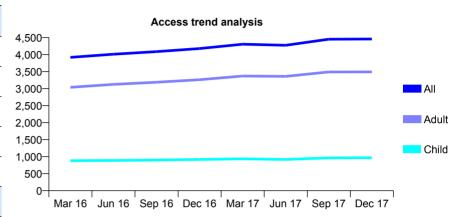
Q66 - Vital Signs At a Glance Contract Report for 150940/0001 - December 2017

Name or company name	Salisbury Villa Ltd
Contract type name	GDS Contract
Purpose of contract	General
Contract start date	03/12/2007
Contract end date	

17/18 Contracted general activity (UDA)	9,000
Carry forward general activity (UDA)	-34
17/18 Contracted orthodontic activity (UOA)	0
Carry forward orthodontic activity (UOA)	0
Baseline contract value	£229,203.16

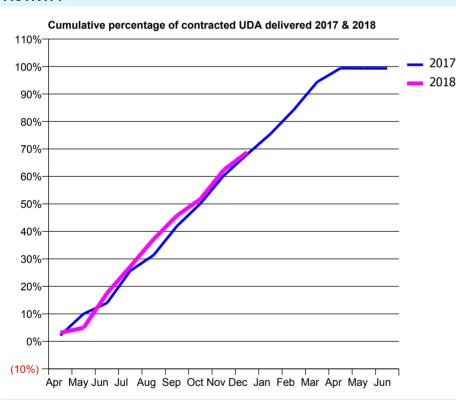
ACCESS*





2017

ACTIVITY



Adjusted Scheduled Activity (UDA)				
Month	2017	2018		
April	195	283		
May	903	444		
June	1,255	1,574		
July	2,311	2,451		
August	2,825	3,348		
September	3,777	4,117		
October	4,509	4,660		
November	5,427	5,613		
December	6,122	6,191		
January	6,792			
February	7,582			
March	8,493			
April	8,942			
May	8,941			
June	8,938			

	Quantity	Base Number	Contract	AT	Region	England
% of FP17s for the same patient ID Re-attending within 3 months - Children	110	1,088	10.1%	10.1%	11.5%	12.0%
% of FP17s for the same patient ID Re-attending within 3 months - Adults	506	3,624	14.0%	14.5%	15.8%	15.9%
% of FP17s for the same patient ID Re-attending between 3 & 9 months - Children	595	1,088	54.7%	59.2%	60.5%	58.0%
% of FP17s for the same patient ID Re-attending between 3 & 9 months - Adults	1,892	3,624	52.2%	50.6%	51.8%	50.5%
% of FP17s for Band 1 Urgent Courses	671	3,868	17.3%	10.3%	9.5%	9.0%
% of FP17s Relating to Free Repair or Replacements	31	3,868	0.8%	0.9%	0.7%	0.8%
% of FP17s Relating to Continuations	22	3,868	0.6%	1.1%	1.0%	1.1%
% of Patients satisfied with the dentistry they have received	11	11	100.0%	92.2%	92.1%	91.5%
% of Patients satisfied with the time they had to wait for an appointment	11	11	100.0%	86.5%	88.3%	87.9%

^{*} This is based on patients treated on this contract for their most recent course of treatment.
Figures in italics indicate the base number of FP17s or Patient Questionnaire responses are less than 100. N/A is shown where the base number of responses is less than 10 during the period. % is calculated as Quantity/Base number*100



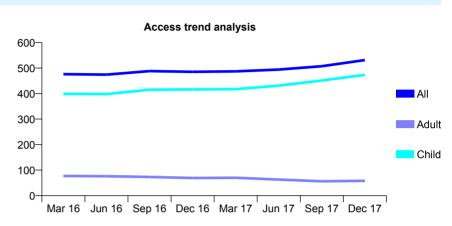
Q66 - Vital Signs At a Glance Contract Report for 151149/0001 - December 2017

Name or company name	B & M Dental Care Ltd
Contract type name	GDS Contract
Purpose of contract	General
Contract start date	01/11/2013
Contract end date	

17/18 Contracted general activity (UDA)	1,154
Carry forward general activity (UDA)	27
17/18 Contracted orthodontic activity (UOA)	0
Carry forward orthodontic activity (UOA)	0
Baseline contract value	£27,526.53

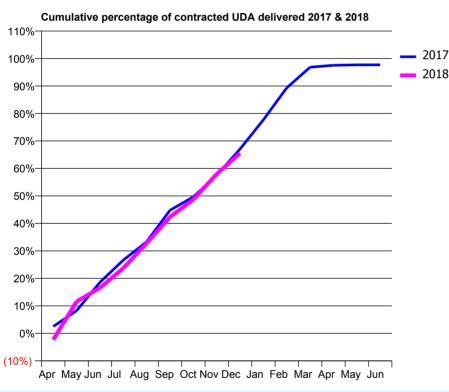
ACCESS*

Patients seen in 24 months	Total	Change since previous quarter
Quarter ending December 2016	485	
Quarter ending March 2017	487	\rightarrow
Quarter ending June 2017	494	\rightarrow
Quarter ending September 2017	507	1
Quarter ending December 2017	531	↑
Variance since December 2016	9.5%	1



2017

ACTIVITY



	Adjusted Scheduled Activ	vity (UDA)
Month	2017	2018
April	29	-27
May	95	134
June	214	191
July	308	274
August	385	378
September	517	488
October	573	562
November	664	669
December	774	756
January	897	
February	1,031	
March	1,117	
April	1,125	
May	1,127	
June	1,127	

40712111						
	Quantity	Base Number	Contract	AT	Region	England
% of FP17s for the same patient ID Re-attending within 3 months - Children	21	545	3.9%	10.1%	11.5%	12.0%
% of FP17s for the same patient ID Re-attending within 3 months - Adults	2	20	10.0%	14.5%	15.8%	15.9%
% of FP17s for the same patient ID Re-attending between 3 & 9 months - Children	353	545	64.8%	59.2%	60.5%	58.0%
% of FP17s for the same patient ID Re-attending between 3 & 9 months - Adults	10	20	50.0%	50.6%	51.8%	50.5%
% of FP17s for Band 1 Urgent Courses	10	556	1.8%	10.3%	9.5%	9.0%
% of FP17s Relating to Free Repair or Replacements	0	556	0.0%	0.9%	0.7%	0.8%
% of FP17s Relating to Continuations	0	556	0.0%	1.1%	1.0%	1.1%
% of Patients satisfied with the dentistry they have received	0	0	N/A	92.2%	92.1%	91.5%
% of Patients satisfied with the time they had to wait for an appointment	0	0	N/A	86.5%	88.3%	87.9%



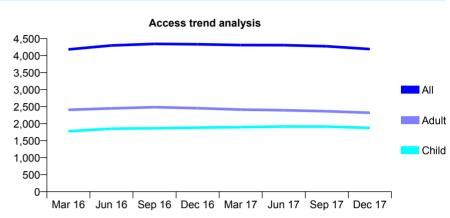
Q66 - Vital Signs At a Glance Contract Report for 153001/0001 - December 2017

Name or company name	Gentle Dental UK Ltd
Contract type name	GDS Contract
Purpose of contract	General
Contract start date	01/12/2007
Contract end date	

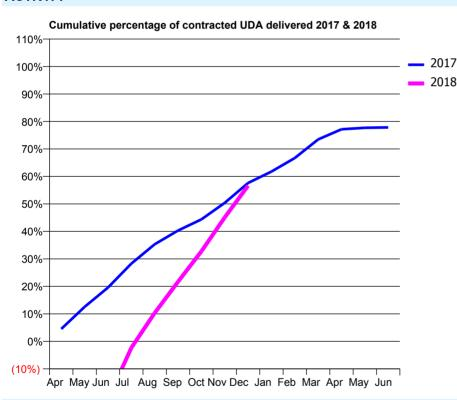
17/18 Contracted general activity (UDA)	6,748
Carry forward general activity (UDA)	3,252
17/18 Contracted orthodontic activity (UOA)	0
Carry forward orthodontic activity (UOA)	0
Baseline contract value	£178,737.65

ACCESS*





ACTIVITY



Adjusted Scheduled Activity (UDA)			
Month	2017	2018	
April	662	-2,992	
May	1,842	-2,189	
June	2,870	-1,429	
July	4,149	-160	
August	5,181	697	
September	5,915	1,462	
October	6,512	2,209	
November	7,395	3,044	
December	8,453	3,822	
January	9,065		
February	9,785		
March	10,780		
April	11,321		
May	11,399		
June	11,421		

4071211						
	Quantity	Base Number	Contract	AT	Region	England
% of FP17s for the same patient ID Re-attending within 3 months - Children	298	2,355	12.7%	10.1%	11.5%	12.0%
% of FP17s for the same patient ID Re-attending within 3 months - Adults	309	2,555	12.1%	14.5%	15.8%	15.9%
% of FP17s for the same patient ID Re-attending between 3 & 9 months - Children	1,474	2,355	62.6%	59.2%	60.5%	58.0%
% of FP17s for the same patient ID Re-attending between 3 & 9 months - Adults	1,728	2,555	67.6%	50.6%	51.8%	50.5%
% of FP17s for Band 1 Urgent Courses	166	3,995	4.2%	10.3%	9.5%	9.0%
% of FP17s Relating to Free Repair or Replacements	0	3,995	0.0%	0.9%	0.7%	0.8%
% of FP17s Relating to Continuations	12	3,995	0.3%	1.1%	1.0%	1.1%
% of Patients satisfied with the dentistry they have received	7	7	N/A	92.2%	92.1%	91.5%
% of Patients satisfied with the time they had to wait for an appointment	7	7	N/A	86.5%	88.3%	87.9%

^{*} This is based on patients treated on this contract for their most recent course of treatment.
Figures in italics indicate the base number of FP17s or Patient Questionnaire responses are less than 100. N/A is shown where the base number of responses is less than 10 during the period. % is calculated as Quantity/Base number*100

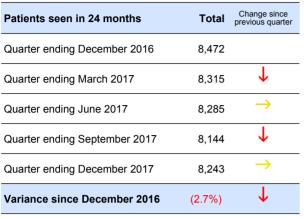


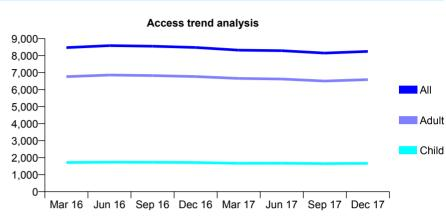
Q66 - Vital Signs At a Glance Contract Report for 157260/0001 - December 2017

Name or company name	Dart Vale Dental Care Ltd
Contract type name	GDS Contract
Purpose of contract	General
Contract start date	01/10/2008
Contract end date	

17/18 Contracted general activity (UDA)	25,500
Carry forward general activity (UDA)	914
17/18 Contracted orthodontic activity (UOA)	0
Carry forward orthodontic activity (UOA)	0
Baseline contract value	£640,660.83

ACCESS*

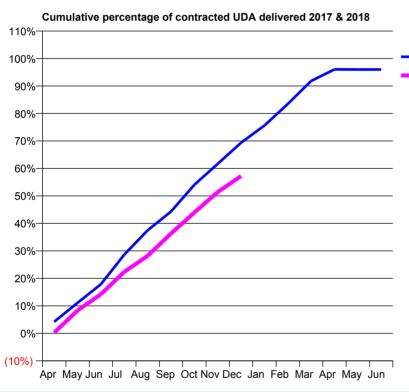




2017

2018

ACTIVITY



	Adjusted Scheduled Ad	tivity (UDA)
Month	2017	2018
April	1,079	67
May	2,835	2,131
June	4,564	3,638
July	7,308	5,707
August	9,565	7,196
September	11,300	9,258
October	13,790	11,215
November	15,725	13,108
December	17,686	14,594
January	19,280	
February	21,282	
March	23,410	
April	24,487	
May	24,476	
June	24,476	

Q0/12/11						
	Quantity	Base Number	Contract	AT	Region	England
% of FP17s for the same patient ID Re-attending within 3 months - Children	132	1,918	6.9%	10.1%	11.5%	12.0%
% of FP17s for the same patient ID Re-attending within 3 months - Adults	1,061	7,289	14.6%	14.5%	15.8%	15.9%
% of FP17s for the same patient ID Re-attending between 3 & 9 months - Children	1,231	1,918	64.2%	59.2%	60.5%	58.0%
% of FP17s for the same patient ID Re-attending between 3 & 9 months - Adults	4,509	7,289	61.9%	50.6%	51.8%	50.5%
% of FP17s for Band 1 Urgent Courses	913	8,710	10.5%	10.3%	9.5%	9.0%
% of FP17s Relating to Free Repair or Replacements	91	8,710	1.0%	0.9%	0.7%	0.8%
% of FP17s Relating to Continuations	100	8,710	1.1%	1.1%	1.0%	1.1%
% of Patients satisfied with the dentistry they have received	13	14	92.9%	92.2%	92.1%	91.5%
% of Patients satisfied with the time they had to wait for an appointment	14	14	100.0%	86.5%	88.3%	87.9%



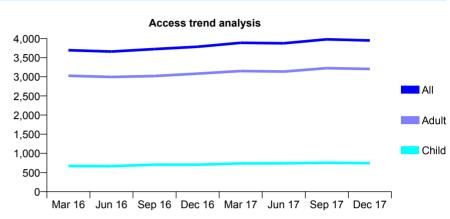
Q66 - Vital Signs At a Glance Contract Report for 159298/0001 - December 2017

Name or company name	DP Shipsey & AMA Shipsey
Contract type name	GDS Contract
Purpose of contract	General
Contract start date	01/04/2012
Contract end date	

17/18 Contracted general activity (UDA)	15,500
Carry forward general activity (UDA)	0
17/18 Contracted orthodontic activity (UOA)	0
Carry forward orthodontic activity (UOA)	0
Baseline contract value	£412,236.12

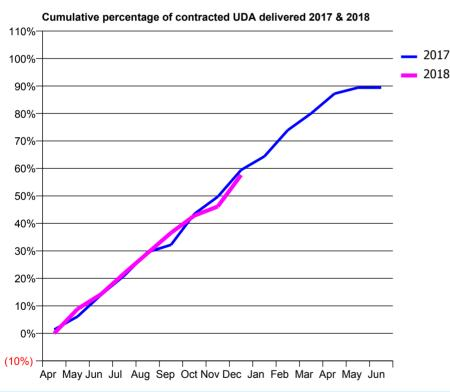
ACCESS*





2017

ACTIVITY



	Adjusted Scheduled Act	tivity (UDA)
Month	2017	2018
April	214	0
May	952	1,377
June	2,169	2,205
July	3,259	3,390
August	4,580	4,529
September	4,992	5,671
October	6,738	6,642
November	7,700	7,152
December	9,213	8,927
January	9,979	
February	11,460	
March	12,405	
April	13,515	
May	13,855	
June	13,856	

Q0/12/11						
	Quantity	Base Number	Contract	AT	Region	England
% of FP17s for the same patient ID Re-attending within 3 months - Children	61	768	7.9%	10.1%	11.5%	12.0%
% of FP17s for the same patient ID Re-attending within 3 months - Adults	537	3,595	14.9%	14.5%	15.8%	15.9%
% of FP17s for the same patient ID Re-attending between 3 & 9 months - Children	409	768	53.3%	59.2%	60.5%	58.0%
% of FP17s for the same patient ID Re-attending between 3 & 9 months - Adults	2,048	3,595	57.0%	50.6%	51.8%	50.5%
% of FP17s for Band 1 Urgent Courses	318	3,885	8.2%	10.3%	9.5%	9.0%
% of FP17s Relating to Free Repair or Replacements	42	3,885	1.1%	0.9%	0.7%	0.8%
% of FP17s Relating to Continuations	92	3,885	2.4%	1.1%	1.0%	1.1%
% of Patients satisfied with the dentistry they have received	8	9	N/A	92.2%	92.1%	91.5%
% of Patients satisfied with the time they had to wait for an appointment	7	9	N/A	86.5%	88.3%	87.9%

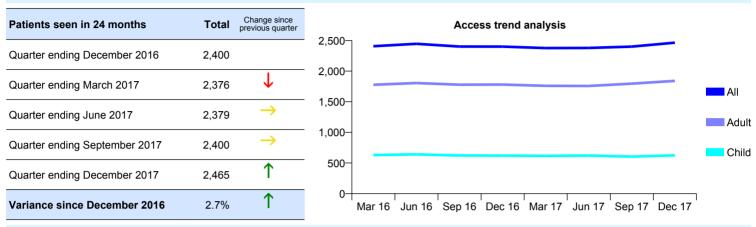


Q66 - Vital Signs At a Glance Contract Report for 159913/0001 - December 2017

Name or company name	Ingleby Dental Practice Limited
Contract type name	GDS Contract
Purpose of contract	General
Contract start date	01/05/2012
Contract end date	

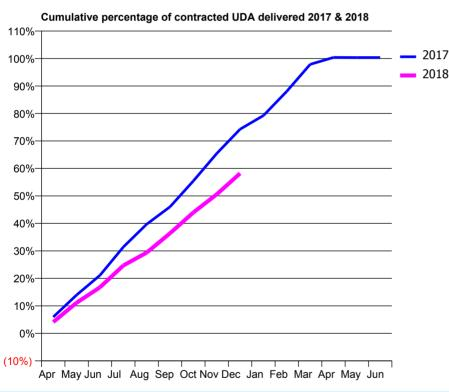
17/18 Contracted general activity (UDA)	8,029
Carry forward general activity (UDA)	-22
17/18 Contracted orthodontic activity (UOA)	0
Carry forward orthodontic activity (UOA)	0
Baseline contract value	£217,071.93

ACCESS*



2017

ACTIVITY



	Adjusted Scheduled Act	ivity (UDA)
Month	2017	2018
April	389	330
May	911	895
June	1,379	1,346
July	2,051	1,982
August	2,594	2,359
September	3,006	2,923
October	3,621	3,531
November	4,272	4,062
December	4,849	4,674
January	5,174	
February	5,748	
March	6,389	
April	6,553	
May	6,551	
June	6,551	

Q0/12.1.						
	Quantity	Base Number	Contract	AT	Region	England
% of FP17s for the same patient ID Re-attending within 3 months - Children	26	684	3.8%	10.1%	11.5%	12.0%
% of FP17s for the same patient ID Re-attending within 3 months - Adults	163	1,862	8.8%	14.5%	15.8%	15.9%
% of FP17s for the same patient ID Re-attending between 3 & 9 months - Children	465	684	68.0%	59.2%	60.5%	58.0%
% of FP17s for the same patient ID Re-attending between 3 & 9 months - Adults	1,100	1,862	59.1%	50.6%	51.8%	50.5%
% of FP17s for Band 1 Urgent Courses	93	2,457	3.8%	10.3%	9.5%	9.0%
% of FP17s Relating to Free Repair or Replacements	7	2,457	0.3%	0.9%	0.7%	0.8%
% of FP17s Relating to Continuations	39	2,457	1.6%	1.1%	1.0%	1.1%
% of Patients satisfied with the dentistry they have received	3	3	N/A	92.2%	92.1%	91.5%
% of Patients satisfied with the time they had to wait for an appointment	3	3	N/A	86.5%	88.3%	87.9%



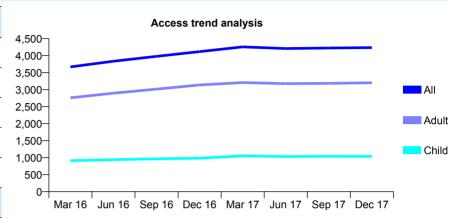
Q66 - Vital Signs At a Glance Contract Report for 160555/0001 - December 2017

Name or company name	Marlborough Dental Centre Partnership
Contract type name	GDS Contract
Purpose of contract	General
Contract start date	01/01/2015
Contract end date	

17/18 Contracted general activity (UDA)	13,361
Carry forward general activity (UDA)	388
17/18 Contracted orthodontic activity (UOA)	0
Carry forward orthodontic activity (UOA)	0
Baseline contract value	£348,594.40

ACCESS*

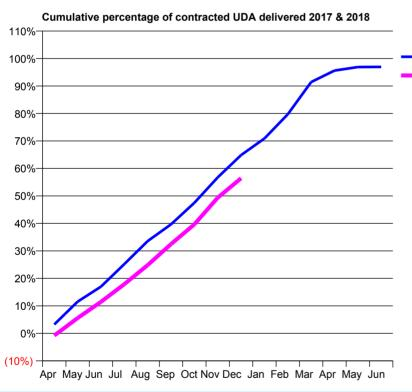




2017

2018

ACTIVITY



	Adjusted Scheduled Activ	vity (UDA)
Month	2017	2018
April	432	-108
May	1,542	743
June	2,270	1,531
July	3,367	2,391
August	4,485	3,319
September	5,298	4,339
October	6,347	5,299
November	7,583	6,596
December	8,666	7,540
January	9,473	
February	10,648	
March	12,214	
April	12,773	
May	12,945	
June	12,953	

40712111						
	Quantity	Base Number	Contract	AT	Region	England
% of FP17s for the same patient ID Re-attending within 3 months - Children	128	1,224	10.5%	10.1%	11.5%	12.0%
% of FP17s for the same patient ID Re-attending within 3 months - Adults	436	3,241	13.5%	14.5%	15.8%	15.9%
% of FP17s for the same patient ID Re-attending between 3 & 9 months - Children	708	1,224	57.8%	59.2%	60.5%	58.0%
% of FP17s for the same patient ID Re-attending between 3 & 9 months - Adults	1,509	3,241	46.6%	50.6%	51.8%	50.5%
% of FP17s for Band 1 Urgent Courses	438	4,211	10.4%	10.3%	9.5%	9.0%
% of FP17s Relating to Free Repair or Replacements	73	4,211	1.7%	0.9%	0.7%	0.8%
% of FP17s Relating to Continuations	25	4,211	0.6%	1.1%	1.0%	1.1%
% of Patients satisfied with the dentistry they have received	11	11	100.0%	92.2%	92.1%	91.5%
% of Patients satisfied with the time they had to wait for an appointment	9	11	81.8%	86.5%	88.3%	87.9%



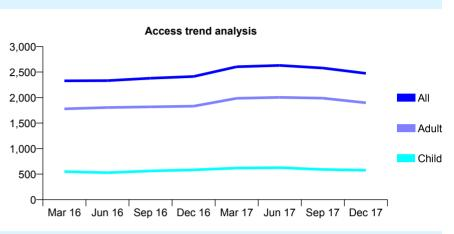
Q66 - Vital Signs At a Glance Contract Report for 160555/0002 - December 2017

Name or company name	Marlborough Dental Centre Partnership
Contract type name	GDS Contract
Purpose of contract	General
Contract start date	01/01/2015
Contract end date	

17/18 Contracted general activity (UDA)	7,561
Carry forward general activity (UDA)	0
17/18 Contracted orthodontic activity (UOA)	0
Carry forward orthodontic activity (UOA)	0
Baseline contract value	£203,984.34

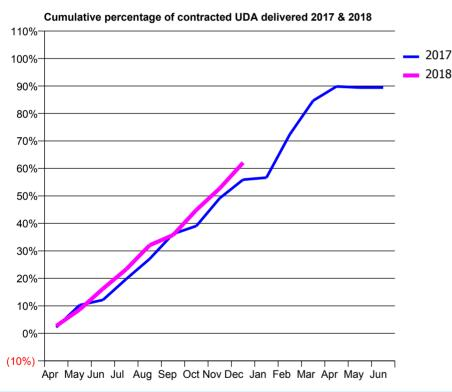
ACCESS*





2017

ACTIVITY



Adjusted Scheduled Activity (UDA)				
Month	2017	2018		
April	166	205		
May	776	654		
June	919	1,228		
July	1,498	1,766		
August	2,048	2,424		
September	2,735	2,703		
October	2,955	3,396		
November	3,718	3,988		
December	4,228	4,694		
January	4,283			
February	5,472			
March	6,400			
April	6,792			
May	6,760			
June	6,761			

40.12.1						
	Quantity	Base Number	Contract	AT	Region	England
% of FP17s for the same patient ID Re-attending within 3 months - Children	20	606	3.3%	10.1%	11.5%	12.0%
% of FP17s for the same patient ID Re-attending within 3 months - Adults	222	1,687	13.2%	14.5%	15.8%	15.9%
% of FP17s for the same patient ID Re-attending between 3 & 9 months - Children	325	606	53.6%	59.2%	60.5%	58.0%
% of FP17s for the same patient ID Re-attending between 3 & 9 months - Adults	550	1,687	32.6%	50.6%	51.8%	50.5%
% of FP17s for Band 1 Urgent Courses	292	2,162	13.5%	10.3%	9.5%	9.0%
% of FP17s Relating to Free Repair or Replacements	12	2,162	0.6%	0.9%	0.7%	0.8%
% of FP17s Relating to Continuations	20	2,162	0.9%	1.1%	1.0%	1.1%
% of Patients satisfied with the dentistry they have received	9	10	90.0%	92.2%	92.1%	91.5%
% of Patients satisfied with the time they had to wait for an appointment	10	10	100.0%	86.5%	88.3%	87.9%

^{*} This is based on patients treated on this contract for their most recent course of treatment.

Figures in italics indicate the base number of FP17s or Patient Questionnaire responses are less than 100. N/A is shown where the base number of responses is less than 10 during the period. % is calculated as Quantity/Base number*100



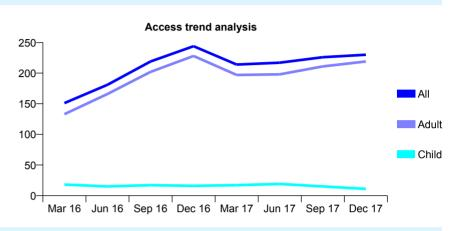
Q66 - Vital Signs At a Glance Contract Report for 160555/0003 - December 2017

Name or company name	Marlborough Dental Centre Partnership
Contract type name	GDS Contract
Purpose of contract	General
Contract start date	01/01/2015
Contract end date	

17/18 Contracted general activity (UDA)	230
Carry forward general activity (UDA)	-5
17/18 Contracted orthodontic activity (UOA)	0
Carry forward orthodontic activity (UOA)	0
Baseline contract value	£30.849.34

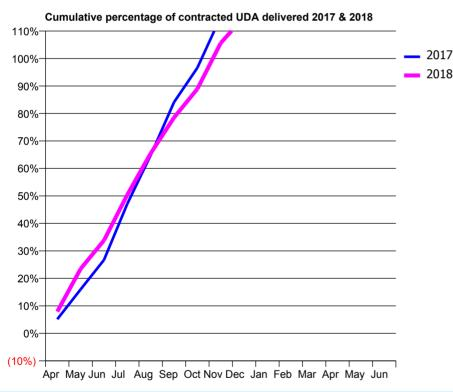
ACCESS*

Patients seen in 24 months	Total	Change since previous quarter
Quarter ending December 2016	244	
Quarter ending March 2017	214	1
Quarter ending June 2017	217	\rightarrow
Quarter ending September 2017	226	1
Quarter ending December 2017	230	\rightarrow
Variance since December 2016	(5.7%)	\



2017

ACTIVITY



Adjusted Scheduled Activity (UDA)				
Month	2017	2018		
April	12	18		
May	37	54		
June	61	78		
July	108	116		
August	149	151		
September	193	181		
October	222	205		
November	265	243		
December	283	265		
January	309			
February	335	_		
March	353			
April	371			
May	371			
June	371			

44.						
	Quantity	Base Number	Contract	AT	Region	England
% of FP17s for the same patient ID Re-attending within 3 months - Children	0	22	0.0%	10.1%	11.5%	12.0%
% of FP17s for the same patient ID Re-attending within 3 months - Adults	7	209	3.3%	14.5%	15.8%	15.9%
% of FP17s for the same patient ID Re-attending between 3 & 9 months - Children	0	22	0.0%	59.2%	60.5%	58.0%
% of FP17s for the same patient ID Re-attending between 3 & 9 months - Adults	3	209	1.4%	50.6%	51.8%	50.5%
% of FP17s for Band 1 Urgent Courses	208	216	96.3%	10.3%	9.5%	9.0%
% of FP17s Relating to Free Repair or Replacements	1	216	0.5%	0.9%	0.7%	0.8%
% of FP17s Relating to Continuations	0	216	0.0%	1.1%	1.0%	1.1%
% of Patients satisfied with the dentistry they have received	0	0	N/A	92.2%	92.1%	91.5%
% of Patients satisfied with the time they had to wait for an appointment	0	0	N/A	86.5%	88.3%	87.9%



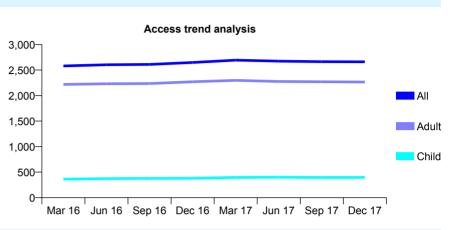
Q66 - Vital Signs At a Glance Contract Report for 160881/0001 - December 2017

Name or company name	The Trewirgie Dental Practice Partnership
Contract type name	GDS Contract
Purpose of contract	General
Contract start date	28/03/2014
Contract end date	

17/18 Contracted general activity (UDA)	8,000
Carry forward general activity (UDA)	0
17/18 Contracted orthodontic activity (UOA)	0
Carry forward orthodontic activity (UOA)	0
Baseline contract value	£209,885.06

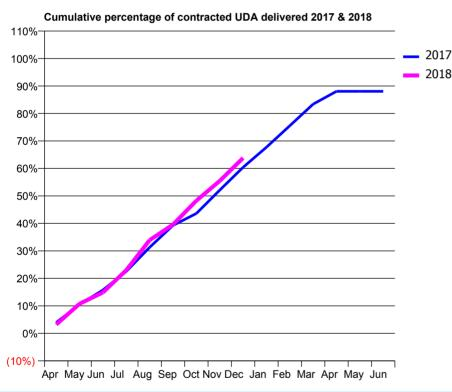
ACCESS*





2017

ACTIVITY



	Adjusted Scheduled Acti	vity (UDA)
Month	2017	2018
April	364	258
May	966	863
June	1,450	1,192
July	2,069	1,841
August	2,876	2,715
September	3,607	3,166
October	4,005	3,863
November	4,786	4,437
December	5,547	5,105
January	6,220	
February	6,938	_
March	7,658	
April	8,087	
May	8,086	
June	8,086	

40.1=11.						
	Quantity	Base Number	Contract	AT	Region	England
% of FP17s for the same patient ID Re-attending within 3 months - Children	16	362	4.4%	10.1%	11.5%	12.0%
% of FP17s for the same patient ID Re-attending within 3 months - Adults	246	2,139	11.5%	14.5%	15.8%	15.9%
% of FP17s for the same patient ID Re-attending between 3 & 9 months - Children	177	362	48.9%	59.2%	60.5%	58.0%
% of FP17s for the same patient ID Re-attending between 3 & 9 months - Adults	1,067	2,139	49.9%	50.6%	51.8%	50.5%
% of FP17s for Band 1 Urgent Courses	136	2,351	5.8%	10.3%	9.5%	9.0%
% of FP17s Relating to Free Repair or Replacements	17	2,351	0.7%	0.9%	0.7%	0.8%
% of FP17s Relating to Continuations	28	2,351	1.2%	1.1%	1.0%	1.1%
% of Patients satisfied with the dentistry they have received	3	4	N/A	92.2%	92.1%	91.5%
% of Patients satisfied with the time they had to wait for an appointment	3	4	N/A	86.5%	88.3%	87.9%

^{*} This is based on patients treated on this contract for their most recent course of treatment.

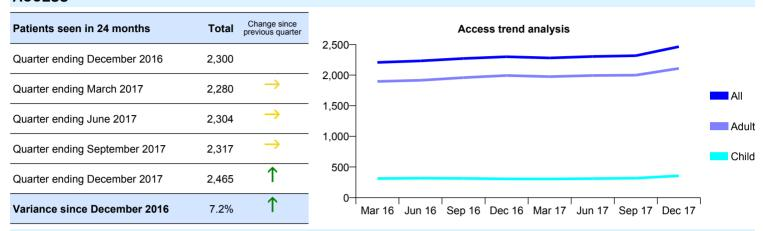


Q66 - Vital Signs At a Glance Contract Report for 161128/0001 - December 2017

Name or company name	The Old Brewery Yard Dental Practice Part
Contract type name	GDS Contract
Purpose of contract	General
Contract start date	17/12/2013
Contract end date	

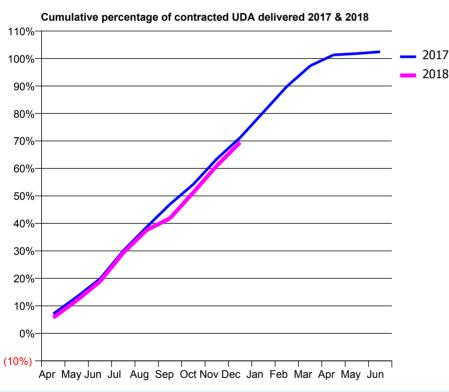
17/18 Contracted general activity (UDA)	8,000
Carry forward general activity (UDA)	-160
17/18 Contracted orthodontic activity (UOA)	0
Carry forward orthodontic activity (UOA)	0
Baseline contract value	£170,842.21

ACCESS*



2017

ACTIVITY



	Adjusted Scheduled Activ	vity (UDA)
Month	2017	2018
April	567	457
May	1,059	956
June	1,587	1,509
July	2,404	2,347
August	3,096	3,006
September	3,759	3,351
October	4,341	4,104
November	5,075	4,878
December	5,695	5,555
January	6,441	
February	7,184	
March	7,785	
April	8,104	
May	8,144	
June	8,195	

40712111						
	Quantity	Base Number	Contract	AT	Region	England
% of FP17s for the same patient ID Re-attending within 3 months - Children	24	418	5.7%	10.1%	11.5%	12.0%
% of FP17s for the same patient ID Re-attending within 3 months - Adults	322	2,456	13.1%	14.5%	15.8%	15.9%
% of FP17s for the same patient ID Re-attending between 3 & 9 months - Children	259	418	62.0%	59.2%	60.5%	58.0%
% of FP17s for the same patient ID Re-attending between 3 & 9 months - Adults	1,255	2,456	51.1%	50.6%	51.8%	50.5%
% of FP17s for Band 1 Urgent Courses	310	2,711	11.4%	10.3%	9.5%	9.0%
% of FP17s Relating to Free Repair or Replacements	37	2,711	1.4%	0.9%	0.7%	0.8%
% of FP17s Relating to Continuations	30	2,711	1.1%	1.1%	1.0%	1.1%
% of Patients satisfied with the dentistry they have received	7	7	N/A	92.2%	92.1%	91.5%
% of Patients satisfied with the time they had to wait for an appointment	7	7	N/A	86.5%	88.3%	87.9%

^{*} This is based on patients treated on this contract for their most recent course of treatment.
Figures in italics indicate the base number of FP17s or Patient Questionnaire responses are less than 100. N/A is shown where the base number of responses is less than 10 during the period. % is calculated as Quantity/Base number*100

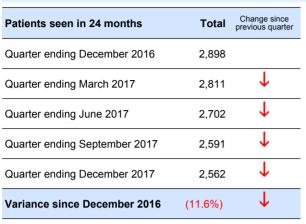


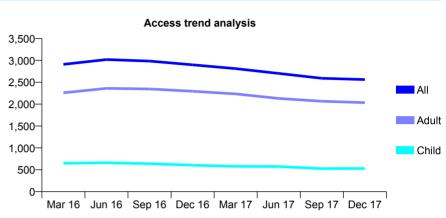
Q66 - Vital Signs At a Glance Contract Report for 161306/0001 - December 2017

Name or company name	Mount Folly Square Dental Practice Partner
Contract type name	GDS Contract
Purpose of contract	General
Contract start date	16/11/2010
Contract end date	

17/18 Contracted general activity (UDA)	7,250
Carry forward general activity (UDA)	-145
17/18 Contracted orthodontic activity (UOA)	0
Carry forward orthodontic activity (UOA)	0
Baseline contract value	£189,769.96

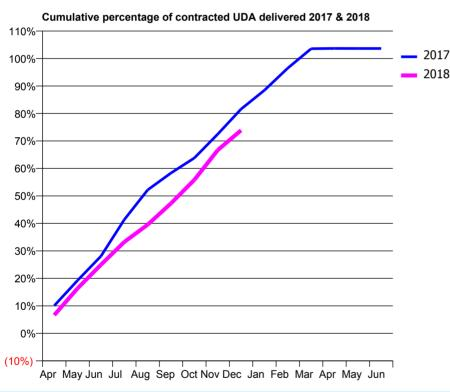
ACCESS*





2017

ACTIVITY



	Adjusted Scheduled Activ	ity (UDA)
Month	2017	2018
April	730	480
May	1,398	1,188
June	2,036	1,812
July	3,000	2,412
August	3,784	2,866
September	4,231	3,429
October	4,626	4,049
November	5,254	4,834
December	5,916	5,356
January	6,412	
February	6,996	
March	7,508	
April	7,514	
May	7,513	
June	7,513	

Q0/12.1.						
	Quantity	Base Number	Contract	AT	Region	England
% of FP17s for the same patient ID Re-attending within 3 months - Children	33	477	6.9%	10.1%	11.5%	12.0%
% of FP17s for the same patient ID Re-attending within 3 months - Adults	198	1,771	11.2%	14.5%	15.8%	15.9%
% of FP17s for the same patient ID Re-attending between 3 & 9 months - Children	201	477	42.1%	59.2%	60.5%	58.0%
% of FP17s for the same patient ID Re-attending between 3 & 9 months - Adults	828	1,771	46.8%	50.6%	51.8%	50.5%
% of FP17s for Band 1 Urgent Courses	118	2,238	5.3%	10.3%	9.5%	9.0%
% of FP17s Relating to Free Repair or Replacements	19	2,238	0.8%	0.9%	0.7%	0.8%
% of FP17s Relating to Continuations	52	2,238	2.3%	1.1%	1.0%	1.1%
% of Patients satisfied with the dentistry they have received	5	7	N/A	92.2%	92.1%	91.5%
% of Patients satisfied with the time they had to wait for an appointment	4	7	N/A	86.5%	88.3%	87.9%

^{*} This is based on patients treated on this contract for their most recent course of treatment.
Figures in italics indicate the base number of FP17s or Patient Questionnaire responses are less than 100. N/A is shown where the base number of responses is less than 10 during the period. % is calculated as Quantity/Base number*100



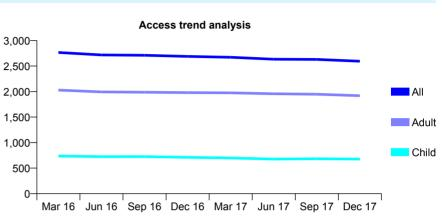
Q66 - Vital Signs At a Glance Contract Report for 161365/0001 - December 2017

Name or company name	The Chudleigh Practice Limited
Contract type name	GDS Contract
Purpose of contract	General
Contract start date	01/05/2010
Contract end date	

17/18 Contracted general activity (UDA)	8,400
Carry forward general activity (UDA)	0
17/18 Contracted orthodontic activity (UOA)	0
Carry forward orthodontic activity (UOA)	0
Baseline contract value	£209,532.98

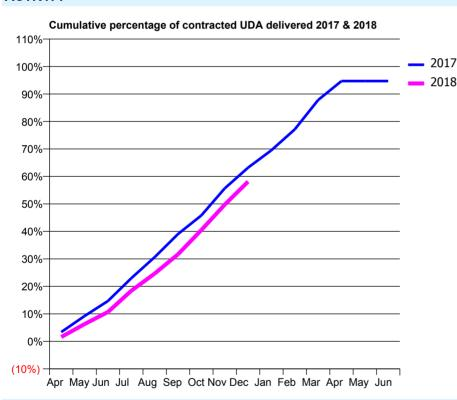
ACCESS*





2017

ACTIVITY



Adjusted Scheduled Activity (UDA)			
Month	2017	2018	
April	284	133	
May	775	529	
June	1,235	898	
July	1,932	1,549	
August	2,574	2,071	
September	3,280	2,660	
October	3,850	3,404	
November	4,675	4,178	
December	5,309	4,882	
January	5,841		
February	6,479		
March	7,377		
April	7,955		
May	7,955		
June	7,955		

40712111						
	Quantity	Base Number	Contract	AT	Region	England
% of FP17s for the same patient ID Re-attending within 3 months - Children	64	785	8.2%	10.1%	11.5%	12.0%
% of FP17s for the same patient ID Re-attending within 3 months - Adults	238	2,018	11.8%	14.5%	15.8%	15.9%
% of FP17s for the same patient ID Re-attending between 3 & 9 months - Children	475	785	60.5%	59.2%	60.5%	58.0%
% of FP17s for the same patient ID Re-attending between 3 & 9 months - Adults	1,194	2,018	59.2%	50.6%	51.8%	50.5%
% of FP17s for Band 1 Urgent Courses	172	2,615	6.6%	10.3%	9.5%	9.0%
% of FP17s Relating to Free Repair or Replacements	23	2,615	0.9%	0.9%	0.7%	0.8%
% of FP17s Relating to Continuations	56	2,615	2.1%	1.1%	1.0%	1.1%
% of Patients satisfied with the dentistry they have received	3	3	N/A	92.2%	92.1%	91.5%
% of Patients satisfied with the time they had to wait for an appointment	3	3	N/A	86.5%	88.3%	87.9%

^{*} This is based on patients treated on this contract for their most recent course of treatment.
Figures in italics indicate the base number of FP17s or Patient Questionnaire responses are less than 100. N/A is shown where the base number of responses is less than 10 during the period. % is calculated as Quantity/Base number*100

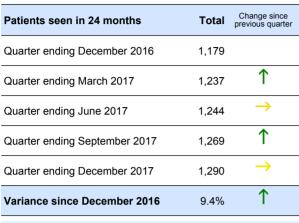


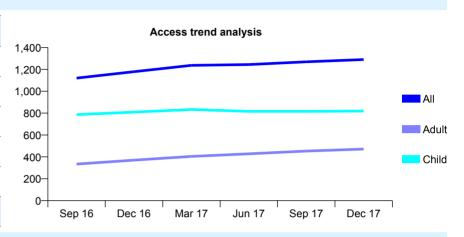
Q66 - Vital Signs At a Glance Contract Report for 163910/0001 - December 2017

Name or company name	White Rose Dental Practice Limited
Contract type name	GDS Contract
Purpose of contract	General
Contract start date	01/12/2015
Contract end date	

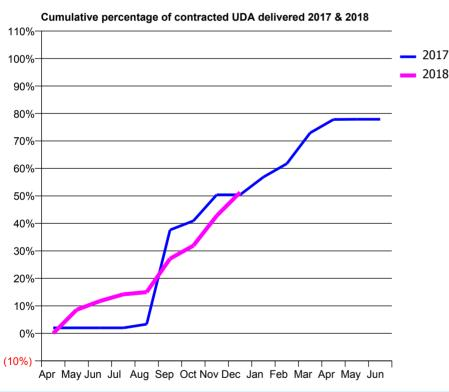
17/18 Contracted general activity (UDA)	4,200
Carry forward general activity (UDA)	0
17/18 Contracted orthodontic activity (UOA)	0
Carry forward orthodontic activity (UOA)	0
Baseline contract value	£89,691.42

ACCESS*





ACTIVITY



	Adjusted Scheduled Activ	ity (UDA)
Month	2017	2018
April	108	0
May	108	361
June	108	494
July	108	597
August	180	630
September	2,032	1,141
October	2,210	1,340
November	2,723	1,798
December	2,723	2,154
January	3,071	
February	3,332	
March	3,938	
April	4,202	
May	4,205	
June	4,205	

40712111						
	Quantity	Base Number	Contract	AT	Region	England
% of FP17s for the same patient ID Re-attending within 3 months - Children	125	1,074	11.6%	10.1%	11.5%	12.0%
% of FP17s for the same patient ID Re-attending within 3 months - Adults	34	287	11.8%	14.5%	15.8%	15.9%
% of FP17s for the same patient ID Re-attending between 3 & 9 months - Children	668	1,074	62.2%	59.2%	60.5%	58.0%
% of FP17s for the same patient ID Re-attending between 3 & 9 months - Adults	101	287	35.2%	50.6%	51.8%	50.5%
% of FP17s for Band 1 Urgent Courses	54	1,221	4.4%	10.3%	9.5%	9.0%
% of FP17s Relating to Free Repair or Replacements	0	1,221	0.0%	0.9%	0.7%	0.8%
% of FP17s Relating to Continuations	24	1,221	2.0%	1.1%	1.0%	1.1%
% of Patients satisfied with the dentistry they have received	1	1	N/A	92.2%	92.1%	91.5%
% of Patients satisfied with the time they had to wait for an appointment	1	1	N/A	86.5%	88.3%	87.9%



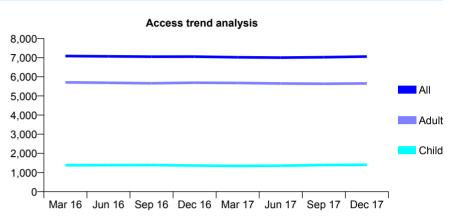
Q66 - Vital Signs At a Glance Contract Report for 164410/0001 - December 2017

Name or company name	QDP (DEVON) LTD
Contract type name	GDS Contract
Purpose of contract	General
Contract start date	01/05/2011
Contract end date	

17/18 Contracted general activity (UDA)	19,781
Carry forward general activity (UDA)	403
17/18 Contracted orthodontic activity (UOA)	0
Carry forward orthodontic activity (UOA)	0
Baseline contract value	£581,102.73

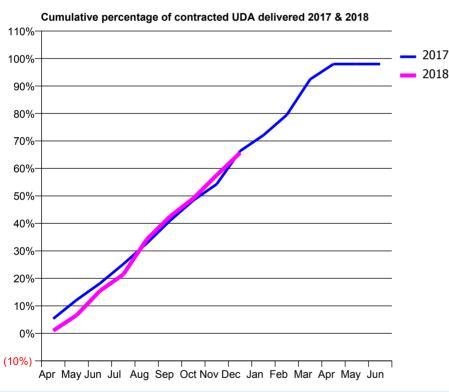
ACCESS*





2017

ACTIVITY



	Adjusted Scheduled Act	tivity (UDA)
Month	2017	2018
April	1,070	192
May	2,444	1,306
June	3,655	3,060
July	5,064	4,241
August	6,576	6,758
September	8,236	8,417
October	9,724	9,718
November	10,910	11,387
December	13,330	12,994
January	14,482	
February	15,973	_
March	18,571	
April	19,690	
May	19,688	
June	19,687	

Q0/12.1.						
	Quantity	Base Number	Contract	AT	Region	England
% of FP17s for the same patient ID Re-attending within 3 months - Children	103	1,627	6.3%	10.1%	11.5%	12.0%
% of FP17s for the same patient ID Re-attending within 3 months - Adults	875	5,922	14.8%	14.5%	15.8%	15.9%
% of FP17s for the same patient ID Re-attending between 3 & 9 months - Children	972	1,627	59.7%	59.2%	60.5%	58.0%
% of FP17s for the same patient ID Re-attending between 3 & 9 months - Adults	3,221	5,922	54.4%	50.6%	51.8%	50.5%
% of FP17s for Band 1 Urgent Courses	640	7,104	9.0%	10.3%	9.5%	9.0%
% of FP17s Relating to Free Repair or Replacements	80	7,104	1.1%	0.9%	0.7%	0.8%
% of FP17s Relating to Continuations	67	7,104	0.9%	1.1%	1.0%	1.1%
% of Patients satisfied with the dentistry they have received	8	9	N/A	92.2%	92.1%	91.5%
% of Patients satisfied with the time they had to wait for an appointment	8	9	N/A	86.5%	88.3%	87.9%

^{*} This is based on patients treated on this contract for their most recent course of treatment.
Figures in italics indicate the base number of FP17s or Patient Questionnaire responses are less than 100. N/A is shown where the base number of responses is less than 10 during the period. % is calculated as Quantity/Base number*100



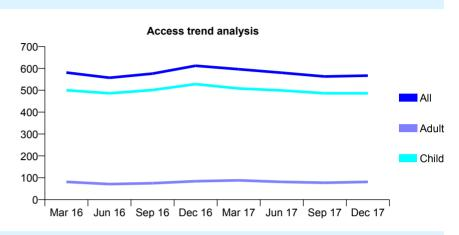
Q66 - Vital Signs At a Glance Contract Report for 164720/0001 - December 2017

Name or company name	Thomson Dental Ltd
Contract type name	GDS Contract
Purpose of contract	General
Contract start date	01/06/2007
Contract end date	

17/18 Contracted general activity (UDA)	1,150
Carry forward general activity (UDA)	0
17/18 Contracted orthodontic activity (UOA)	0
Carry forward orthodontic activity (UOA)	0
Baseline contract value	£32,392.80

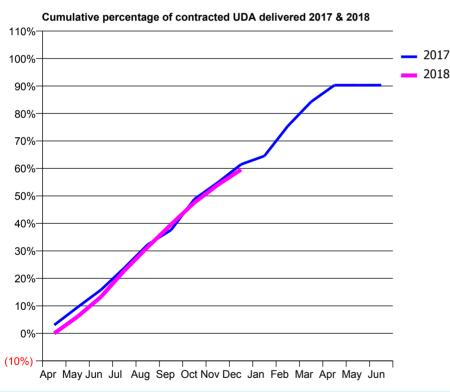
ACCESS*

Patients seen in 24 months	Total	Change since previous quarter
Quarter ending December 2016	612	
Quarter ending March 2017	596	1
Quarter ending June 2017	580	1
Quarter ending September 2017	563	1
Quarter ending December 2017	567	\rightarrow
Variance since December 2016	(7.4%)	↓



2017

ACTIVITY



Adjusted Scheduled Activity (UDA)				
Month	2017	2018		
April	35	0		
May	110	70		
June	182	153		
July	274	262		
August	371	361		
September	432	455		
October	561	547		
November	631	621		
December	707	685		
January	742			
February	867			
March	969			
April	1,038			
May	1,038			
June	1,038			

Q0/12.1.						
	Quantity	Base Number	Contract	AT	Region	England
% of FP17s for the same patient ID Re-attending within 3 months - Children	21	564	3.7%	10.1%	11.5%	12.0%
% of FP17s for the same patient ID Re-attending within 3 months - Adults	2	40	5.0%	14.5%	15.8%	15.9%
% of FP17s for the same patient ID Re-attending between 3 & 9 months - Children	390	564	69.1%	59.2%	60.5%	58.0%
% of FP17s for the same patient ID Re-attending between 3 & 9 months - Adults	25	40	62.5%	50.6%	51.8%	50.5%
% of FP17s for Band 1 Urgent Courses	16	549	2.9%	10.3%	9.5%	9.0%
% of FP17s Relating to Free Repair or Replacements	0	549	0.0%	0.9%	0.7%	0.8%
% of FP17s Relating to Continuations	5	549	0.9%	1.1%	1.0%	1.1%
% of Patients satisfied with the dentistry they have received	2	2	N/A	92.2%	92.1%	91.5%
% of Patients satisfied with the time they had to wait for an appointment	2	2	N/A	86.5%	88.3%	87.9%



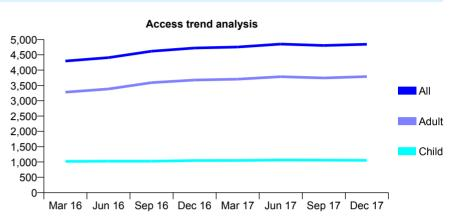
Q66 - Vital Signs At a Glance Contract Report for 164895/0001 - December 2017

Name or company name	Browns Dental Practice Ltd.
Contract type name	GDS Contract
Purpose of contract	General
Contract start date	01/02/2009
Contract end date	

17/18 Contracted general activity (UDA)	8,627
Carry forward general activity (UDA)	24
17/18 Contracted orthodontic activity (UOA)	0
Carry forward orthodontic activity (UOA)	0
Baseline contract value	£254,089.63

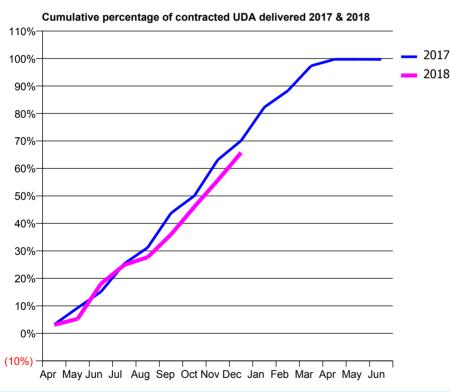
ACCESS*





2017

ACTIVITY



	Adjusted Scheduled Activity (UDA)			
Month	2017	2018		
April	247	268		
May	707	455		
June	1,154	1,557		
July	1,936	2,149		
August	2,381	2,390		
September	3,337	3,104		
October	3,818	3,973		
November	4,813	4,803		
December	5,346	5,670		
January	6,276			
February	6,730			
March	7,423			
April	7,605			
May	7,605			
June	7,603			

40 /12/17						
	Quantity	Base Number	Contract	AT	Region	England
% of FP17s for the same patient ID Re-attending within 3 months - Children	69	1,277	5.4%	10.1%	11.5%	12.0%
% of FP17s for the same patient ID Re-attending within 3 months - Adults	291	3,125	9.3%	14.5%	15.8%	15.9%
% of FP17s for the same patient ID Re-attending between 3 & 9 months - Children	864	1,277	67.7%	59.2%	60.5%	58.0%
% of FP17s for the same patient ID Re-attending between 3 & 9 months - Adults	1,267	3,125	40.5%	50.6%	51.8%	50.5%
% of FP17s for Band 1 Urgent Courses	56	3,008	1.9%	10.3%	9.5%	9.0%
% of FP17s Relating to Free Repair or Replacements	22	3,008	0.7%	0.9%	0.7%	0.8%
% of FP17s Relating to Continuations	36	3,008	1.2%	1.1%	1.0%	1.1%
% of Patients satisfied with the dentistry they have received	5	5	N/A	92.2%	92.1%	91.5%
% of Patients satisfied with the time they had to wait for an appointment	5	5	N/A	86.5%	88.3%	87.9%

^{*} This is based on patients treated on this contract for their most recent course of treatment.
Figures in italics indicate the base number of FP17s or Patient Questionnaire responses are less than 100. N/A is shown where the base number of responses is less than 10 during the period. % is calculated as Quantity/Base number*100

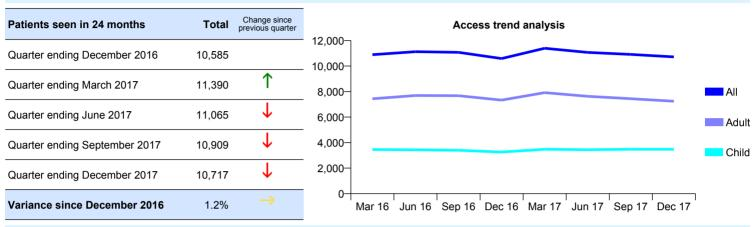


Q66 - Vital Signs At a Glance Contract Report for 165298/0001 - December 2017

Name or company name	Plymouth Community Dental Services Limit
Contract type name	PDS Contract
Purpose of contract	General and Orthodontic
Contract start date	01/10/2013
Contract end date	31/03/2019

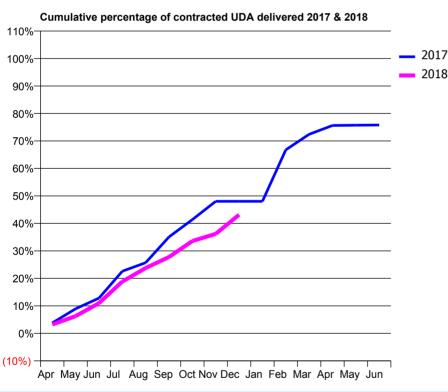
17/18 Contracted general activity (UDA)	29,150
Carry forward general activity (UDA)	0
17/18 Contracted orthodontic activity (UOA)	1,980
Carry forward orthodontic activity (UOA)	0
Baseline contract value	£2,983,609.97

ACCESS*



2017

ACTIVITY



	Adjusted Scheduled Ac	tivity (UDA)
Month	2017	2018
April	1,109	938
May	2,609	1,829
June	3,741	3,202
July	6,586	5,490
August	7,497	6,928
September	10,235	8,093
October	12,066	9,794
November	14,002	10,553
December	14,002	12,580
January	14,002	
February	19,463	
March	21,112	
April	22,044	
May	22,073	
June	22,094	

COALITI						
	Quantity	Base Number	Contract	AT	Region	England
% of FP17s for the same patient ID Re-attending within 3 months - Children	328	2,756	11.9%	10.1%	11.5%	12.0%
% of FP17s for the same patient ID Re-attending within 3 months - Adults	547	4,411	12.4%	14.5%	15.8%	15.9%
% of FP17s for the same patient ID Re-attending between 3 & 9 months - Children	650	2,756	23.6%	59.2%	60.5%	58.0%
% of FP17s for the same patient ID Re-attending between 3 & 9 months - Adults	681	4,411	15.4%	50.6%	51.8%	50.5%
% of FP17s for Band 1 Urgent Courses	2,378	6,598	36.0%	10.3%	9.5%	9.0%
% of FP17s Relating to Free Repair or Replacements	1	6,598	0.0%	0.9%	0.7%	0.8%
% of FP17s Relating to Continuations	7	6,598	0.1%	1.1%	1.0%	1.1%
% of Patients satisfied with the dentistry they have received	5	6	N/A	92.2%	92.1%	91.5%
% of Patients satisfied with the time they had to wait for an appointment	3	6	N/A	86.5%	88.3%	87.9%

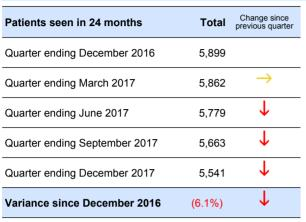


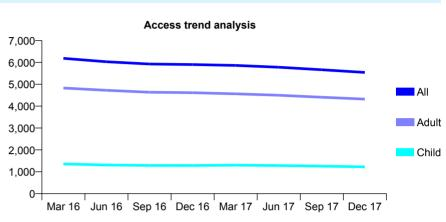
Q66 - Vital Signs At a Glance Contract Report for 167827/0001 - December 2017

Name or company name	Tully Crine LTD
Contract type name	GDS Contract
Purpose of contract	General
Contract start date	01/07/2011
Contract end date	_

17/18 Contracted general activity (UDA)	11,633
Carry forward general activity (UDA)	-240
17/18 Contracted orthodontic activity (UOA)	0
Carry forward orthodontic activity (UOA)	0
Baseline contract value	£305,195.44

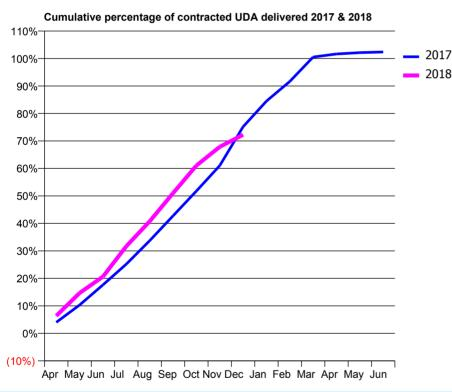
ACCESS*





2017

ACTIVITY



	Adjusted Scheduled Activ	ity (UDA)
Month	2017	2018
April	481	741
May	1,239	1,708
June	2,119	2,400
July	3,023	3,688
August	4,046	4,740
September	5,130	5,934
October	6,213	7,102
November	7,324	7,893
December	9,021	8,407
January	10,138	
February	10,996	
March	12,064	
April	12,196	
May	12,256	
June	12,285	

Q0/12/11						
	Quantity	Base Number	Contract	AT	Region	England
% of FP17s for the same patient ID Re-attending within 3 months - Children	76	1,412	5.4%	10.1%	11.5%	12.0%
% of FP17s for the same patient ID Re-attending within 3 months - Adults	453	4,138	10.9%	14.5%	15.8%	15.9%
% of FP17s for the same patient ID Re-attending between 3 & 9 months - Children	924	1,412	65.4%	59.2%	60.5%	58.0%
% of FP17s for the same patient ID Re-attending between 3 & 9 months - Adults	2,037	4,138	49.2%	50.6%	51.8%	50.5%
% of FP17s for Band 1 Urgent Courses	349	4,444	7.9%	10.3%	9.5%	9.0%
% of FP17s Relating to Free Repair or Replacements	31	4,444	0.7%	0.9%	0.7%	0.8%
% of FP17s Relating to Continuations	33	4,444	0.7%	1.1%	1.0%	1.1%
% of Patients satisfied with the dentistry they have received	12	12	100.0%	92.2%	92.1%	91.5%
% of Patients satisfied with the time they had to wait for an appointment	11	12	91.7%	86.5%	88.3%	87.9%



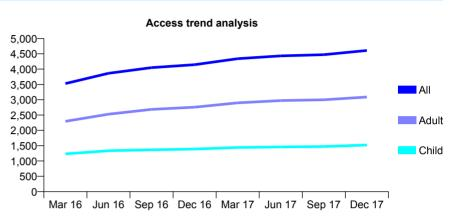
Q66 - Vital Signs At a Glance Contract Report for 168262/0001 - December 2017

Name or company name	SpaDental
Contract type name	GDS Contract
Purpose of contract	General
Contract start date	01/04/2015
Contract end date	

17/18 Contracted general activity (UDA)	17,394
Carry forward general activity (UDA)	319
17/18 Contracted orthodontic activity (UOA)	0
Carry forward orthodontic activity (UOA)	0
Baseline contract value	£452,413.27

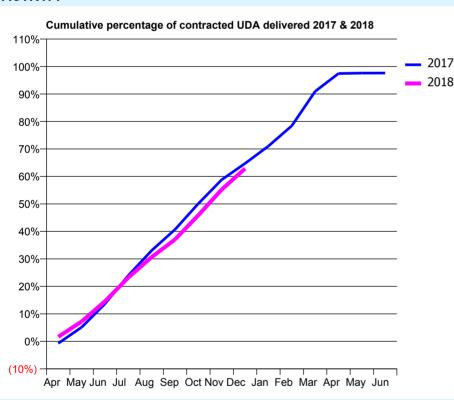
ACCESS*





2017

ACTIVITY



	Adjusted Scheduled Act	tivity (UDA)
Month	2017	2018
April	-99	290
May	687	1,256
June	1,829	2,534
July	3,213	4,037
August	4,428	5,332
September	5,453	6,449
October	6,714	7,986
November	7,876	9,609
December	8,671	10,933
January	9,514	
February	10,504	_
March	12,179	
April	13,050	
May	13,072	
June	13,075	

40712111						
	Quantity	Base Number	Contract	AT	Region	England
% of FP17s for the same patient ID Re-attending within 3 months - Children	75	1,870	4.0%	10.1%	11.5%	12.0%
% of FP17s for the same patient ID Re-attending within 3 months - Adults	428	3,622	11.8%	14.5%	15.8%	15.9%
% of FP17s for the same patient ID Re-attending between 3 & 9 months - Children	1,188	1,870	63.5%	59.2%	60.5%	58.0%
% of FP17s for the same patient ID Re-attending between 3 & 9 months - Adults	2,154	3,622	59.5%	50.6%	51.8%	50.5%
% of FP17s for Band 1 Urgent Courses	297	5,083	5.8%	10.3%	9.5%	9.0%
% of FP17s Relating to Free Repair or Replacements	29	5,083	0.6%	0.9%	0.7%	0.8%
% of FP17s Relating to Continuations	60	5,083	1.2%	1.1%	1.0%	1.1%
% of Patients satisfied with the dentistry they have received	9	10	90.0%	92.2%	92.1%	91.5%
% of Patients satisfied with the time they had to wait for an appointment	10	10	100.0%	86.5%	88.3%	87.9%

^{*} This is based on patients treated on this contract for their most recent course of treatment.
Figures in italics indicate the base number of FP17s or Patient Questionnaire responses are less than 100. N/A is shown where the base number of responses is less than 10 during the period. % is calculated as Quantity/Base number*100



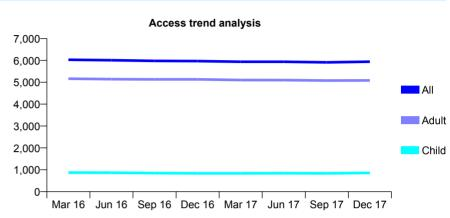
Q66 - Vital Signs At a Glance Contract Report for 170062/0001 - December 2017

Name or company name	St Pauls Dental Practice Ltd
Contract type name	GDS Contract
Purpose of contract	General
Contract start date	01/04/2009
Contract end date	

17/18 Contracted general activity (UDA)	19,373
Carry forward general activity (UDA)	270
17/18 Contracted orthodontic activity (UOA)	0
Carry forward orthodontic activity (UOA)	0
Baseline contract value	£646,624.56

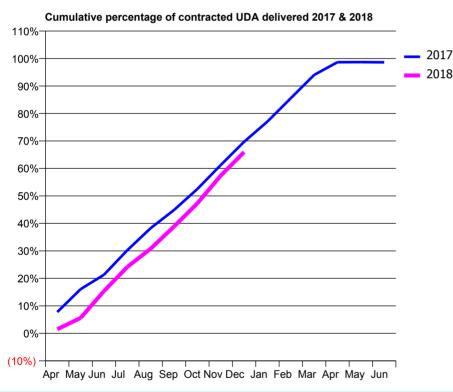
ACCESS*





2017

ACTIVITY



	Adjusted Scheduled Act	tivity (UDA)
Month	2017	2018
April	1,502	290
May	3,113	1,090
June	4,131	2,981
July	5,861	4,679
August	7,415	5,968
September	8,695	7,528
October	10,174	9,165
November	11,864	11,123
December	13,499	12,776
January	14,928	
February	16,575	_
March	18,215	
April	19,114	
May	19,116	
June	19,103	

40712111						
	Quantity	Base Number	Contract	AT	Region	England
% of FP17s for the same patient ID Re-attending within 3 months - Children	34	1,147	3.0%	10.1%	11.5%	12.0%
% of FP17s for the same patient ID Re-attending within 3 months - Adults	852	6,334	13.5%	14.5%	15.8%	15.9%
% of FP17s for the same patient ID Re-attending between 3 & 9 months - Children	867	1,147	75.6%	59.2%	60.5%	58.0%
% of FP17s for the same patient ID Re-attending between 3 & 9 months - Adults	3,197	6,334	50.5%	50.6%	51.8%	50.5%
% of FP17s for Band 1 Urgent Courses	278	7,035	4.0%	10.3%	9.5%	9.0%
% of FP17s Relating to Free Repair or Replacements	118	7,035	1.7%	0.9%	0.7%	0.8%
% of FP17s Relating to Continuations	174	7,035	2.5%	1.1%	1.0%	1.1%
% of Patients satisfied with the dentistry they have received	12	13	92.3%	92.2%	92.1%	91.5%
% of Patients satisfied with the time they had to wait for an appointment	13	13	100.0%	86.5%	88.3%	87.9%



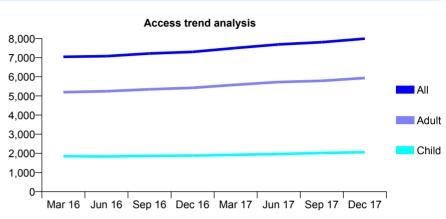
Q66 - Vital Signs At a Glance Contract Report for 170909/0001 - December 2017

Name or company name	Larkham House Dental Practice Limited
Contract type name	GDS Contract
Purpose of contract	General
Contract start date	06/01/2014
Contract end date	

17/18 Contracted general activity (UDA)	28,338
Carry forward general activity (UDA)	-12
17/18 Contracted orthodontic activity (UOA)	0
Carry forward orthodontic activity (UOA)	0
Baseline contract value	£729,662.26

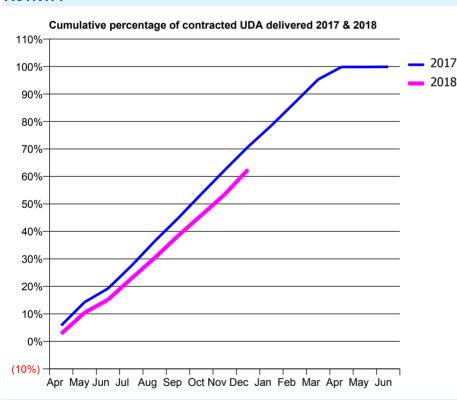
ACCESS*

Patients seen in 24 months	Total	Change since previous quarter
Quarter ending December 2016	7,302	
Quarter ending March 2017	7,504	↑
Quarter ending June 2017	7,693	↑
Quarter ending September 2017	7,807	\rightarrow
Quarter ending December 2017	7,993	↑
Variance since December 2016	9.5%	1



2017

ACTIVITY



Adjusted Scheduled Activity (UDA)			
Month	2017	2018	
April	1,469	784	
May	3,617	2,957	
June	4,867	4,288	
July	6,959	6,468	
August	9,227	8,598	
September	11,350	10,873	
October	13,588	13,004	
November	15,788	15,153	
December	17,937	17,712	
January	19,902		
February	22,012	_	
March	24,140		
April	25,291		
May	25,293		
June	25,302		

40712111						
	Quantity	Base Number	Contract	AT	Region	England
% of FP17s for the same patient ID Re-attending within 3 months - Children	155	2,599	6.0%	10.1%	11.5%	12.0%
% of FP17s for the same patient ID Re-attending within 3 months - Adults	1,110	7,378	15.0%	14.5%	15.8%	15.9%
% of FP17s for the same patient ID Re-attending between 3 & 9 months - Children	1,808	2,599	69.6%	59.2%	60.5%	58.0%
% of FP17s for the same patient ID Re-attending between 3 & 9 months - Adults	4,781	7,378	64.8%	50.6%	51.8%	50.5%
% of FP17s for Band 1 Urgent Courses	722	9,362	7.7%	10.3%	9.5%	9.0%
% of FP17s Relating to Free Repair or Replacements	95	9,362	1.0%	0.9%	0.7%	0.8%
% of FP17s Relating to Continuations	227	9,362	2.4%	1.1%	1.0%	1.1%
% of Patients satisfied with the dentistry they have received	10	11	90.9%	92.2%	92.1%	91.5%
% of Patients satisfied with the time they had to wait for an appointment	8	11	72.7%	86.5%	88.3%	87.9%

^{*} This is based on patients treated on this contract for their most recent course of treatment.
Figures in italics indicate the base number of FP17s or Patient Questionnaire responses are less than 100. N/A is shown where the base number of responses is less than 10 during the period. % is calculated as Quantity/Base number*100

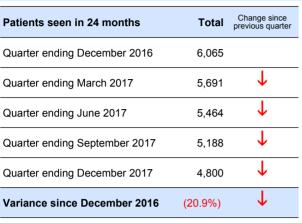


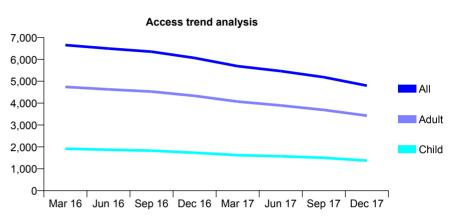
Q66 - Vital Signs At a Glance Contract Report for 172146/0001 - December 2017

Name or company name	Westpark Dental Practice Limited
Contract type name	GDS Contract
Purpose of contract	General
Contract start date	01/04/2011
Contract end date	

17/18 Contracted general activity (UDA)	9,668
Carry forward general activity (UDA)	0
17/18 Contracted orthodontic activity (UOA)	0
Carry forward orthodontic activity (UOA)	0
Baseline contract value	£223,842.06

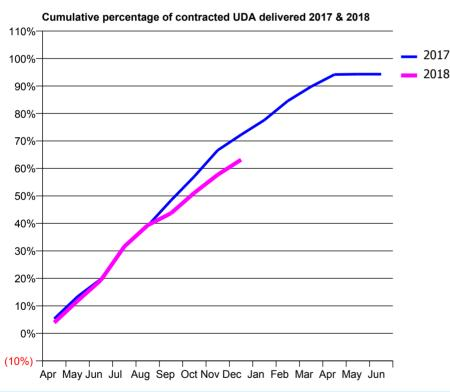
ACCESS*





2017

ACTIVITY



	Adjusted Scheduled Acti	ivity (UDA)
Month	2017	2018
April	720	379
May	1,810	1,145
June	2,672	1,876
July	4,240	3,053
August	5,281	3,802
September	6,530	4,225
October	7,709	4,945
November	8,992	5,580
December	9,751	6,109
January	10,477	
February	11,414	
March	12,118	
April	12,710	
May	12,725	
June	12,725	

Q0/12.1.						
	Quantity	Base Number	Contract	AT	Region	England
% of FP17s for the same patient ID Re-attending within 3 months - Children	48	821	5.8%	10.1%	11.5%	12.0%
% of FP17s for the same patient ID Re-attending within 3 months - Adults	311	2,086	14.9%	14.5%	15.8%	15.9%
% of FP17s for the same patient ID Re-attending between 3 & 9 months - Children	304	821	37.0%	59.2%	60.5%	58.0%
% of FP17s for the same patient ID Re-attending between 3 & 9 months - Adults	932	2,086	44.7%	50.6%	51.8%	50.5%
% of FP17s for Band 1 Urgent Courses	179	2,651	6.8%	10.3%	9.5%	9.0%
% of FP17s Relating to Free Repair or Replacements	22	2,651	0.8%	0.9%	0.7%	0.8%
% of FP17s Relating to Continuations	57	2,651	2.2%	1.1%	1.0%	1.1%
% of Patients satisfied with the dentistry they have received	2	2	N/A	92.2%	92.1%	91.5%
% of Patients satisfied with the time they had to wait for an appointment	0	2	N/A	86.5%	88.3%	87.9%

^{*} This is based on patients treated on this contract for their most recent course of treatment.
Figures in italics indicate the base number of FP17s or Patient Questionnaire responses are less than 100. N/A is shown where the base number of responses is less than 10 during the period. % is calculated as Quantity/Base number*100

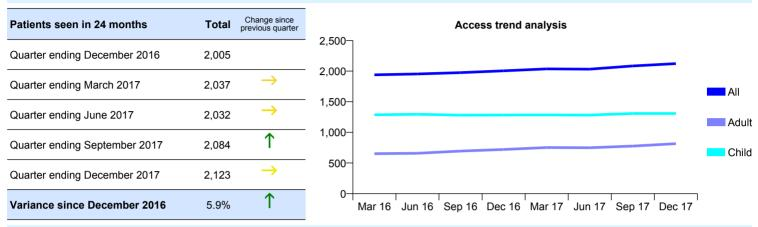


Q66 - Vital Signs At a Glance Contract Report for 174033/0001 - December 2017

Name or company name	El-Nashar Dental Care Ltd
Contract type name	GDS Contract
Purpose of contract	General
Contract start date	01/01/2008
Contract end date	_

17/18 Contracted general activity (UDA)	7,000
Carry forward general activity (UDA)	189
17/18 Contracted orthodontic activity (UOA)	0
Carry forward orthodontic activity (UOA)	0
Baseline contract value	£232,450.69

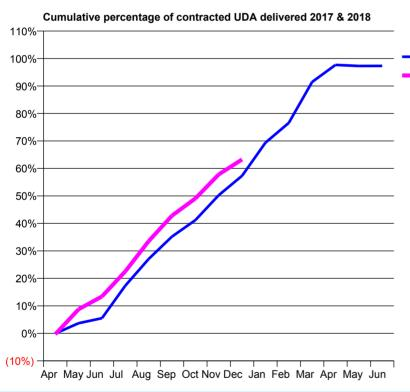
ACCESS*



2017

2018

ACTIVITY



	Adjusted Scheduled Act	ivity (UDA)
Month	2017	2018
April	-6	-24
May	260	615
June	387	941
July	1,216	1,579
August	1,896	2,349
September	2,465	2,998
October	2,883	3,436
November	3,519	4,046
December	4,013	4,429
January	4,856	
February	5,360	
March	6,404	
April	6,836	
May	6,810	
June	6,811	

QUALITY

Q0/12.1.						
	Quantity	Base Number	Contract	AT	Region	England
% of FP17s for the same patient ID Re-attending within 3 months - Children	216	1,924	11.2%	10.1%	11.5%	12.0%
% of FP17s for the same patient ID Re-attending within 3 months - Adults	144	883	16.3%	14.5%	15.8%	15.9%
% of FP17s for the same patient ID Re-attending between 3 & 9 months - Children	1,400	1,924	72.8%	59.2%	60.5%	58.0%
% of FP17s for the same patient ID Re-attending between 3 & 9 months - Adults	545	883	61.7%	50.6%	51.8%	50.5%
% of FP17s for Band 1 Urgent Courses	188	2,632	7.1%	10.3%	9.5%	9.0%
% of FP17s Relating to Free Repair or Replacements	8	2,632	0.3%	0.9%	0.7%	0.8%
% of FP17s Relating to Continuations	6	2,632	0.2%	1.1%	1.0%	1.1%
% of Patients satisfied with the dentistry they have received	2	2	N/A	92.2%	92.1%	91.5%
% of Patients satisfied with the time they had to wait for an appointment	2	2	N/A	86.5%	88.3%	87.9%

* This is based on patients treated on this contract for their most recent course of treatment.
Figures in italics indicate the base number of FP17s or Patient Questionnaire responses are less than 100. N/A is shown where the base number of responses is less than 10 during the period. % is calculated as Quantity/Base number*100



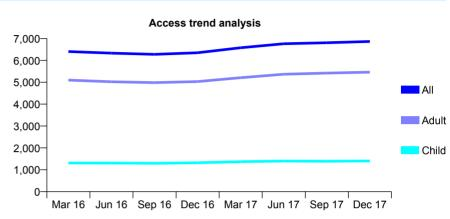
Q66 - Vital Signs At a Glance Contract Report for 174068/0001 - December 2017

Name or company name	The Treatment Centre Limited
Contract type name	GDS Contract
Purpose of contract	General
Contract start date	06/04/2012
Contract end date	

17/18 Contracted general activity (UDA)	16,562
Carry forward general activity (UDA)	601
17/18 Contracted orthodontic activity (UOA)	0
Carry forward orthodontic activity (UOA)	0
Baseline contract value	£437,013.93

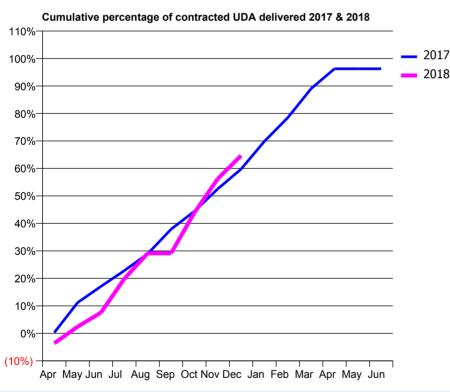
ACCESS*





2017

ACTIVITY



	Adjusted Scheduled Ac	tivity (UDA)
Month	2017	2018
April	43	-601
May	1,799	404
June	2,745	1,253
July	3,664	3,289
August	4,648	4,823
September	6,082	4,823
October	7,135	7,267
November	8,439	9,313
December	9,599	10,714
January	11,223	
February	12,604	
March	14,303	
April	15,461	
May	15,461	
June	15,461	

40712111						
	Quantity	Base Number	Contract	AT	Region	England
% of FP17s for the same patient ID Re-attending within 3 months - Children	48	1,321	3.6%	10.1%	11.5%	12.0%
% of FP17s for the same patient ID Re-attending within 3 months - Adults	527	5,686	9.3%	14.5%	15.8%	15.9%
% of FP17s for the same patient ID Re-attending between 3 & 9 months - Children	591	1,321	44.7%	59.2%	60.5%	58.0%
% of FP17s for the same patient ID Re-attending between 3 & 9 months - Adults	2,682	5,686	47.2%	50.6%	51.8%	50.5%
% of FP17s for Band 1 Urgent Courses	411	6,114	6.7%	10.3%	9.5%	9.0%
% of FP17s Relating to Free Repair or Replacements	132	6,114	2.2%	0.9%	0.7%	0.8%
% of FP17s Relating to Continuations	51	6,114	0.8%	1.1%	1.0%	1.1%
% of Patients satisfied with the dentistry they have received	9	10	90.0%	92.2%	92.1%	91.5%
% of Patients satisfied with the time they had to wait for an appointment	10	10	100.0%	86.5%	88.3%	87.9%



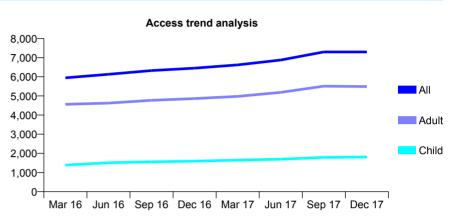
Q66 - Vital Signs At a Glance Contract Report for 174807/0001 - December 2017

Name or company name	Smile Care Paignton Ltd
Contract type name	PDS Plus Contract
Purpose of contract	General
Contract start date	23/07/2012
Contract end date	31/03/2020

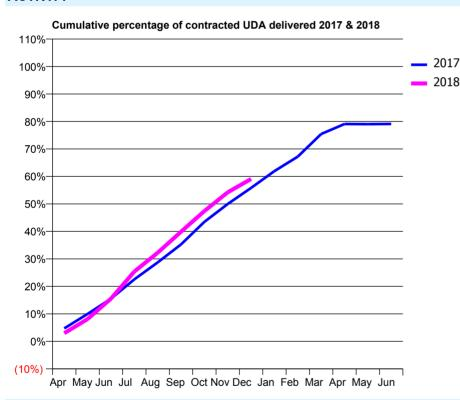
17/18 Contracted general activity (UDA)	22,000
Carry forward general activity (UDA)	0
17/18 Contracted orthodontic activity (UOA)	0
Carry forward orthodontic activity (UOA)	0
Baseline contract value	£331,343.74

ACCESS*





ACTIVITY



Adjusted Scheduled Activity (UDA)				
Month	2017	2018		
April	1,040	652		
May	2,196	1,786		
June	3,414	3,421		
July	4,964	5,589		
August	6,321	7,090		
September	7,762	8,774		
October	9,564	10,431		
November	10,997	11,927		
December	12,284	12,997		
January	13,629			
February	14,784			
March	16,596			
April	17,394			
May	17,388			
June	17,401			

G0712111						
	Quantity	Base Number	Contract	AT	Region	England
% of FP17s for the same patient ID Re-attending within 3 months - Children	127	1,614	7.9%	10.1%	11.5%	12.0%
% of FP17s for the same patient ID Re-attending within 3 months - Adults	823	5,113	16.1%	14.5%	15.8%	15.9%
% of FP17s for the same patient ID Re-attending between 3 & 9 months - Children	602	1,614	37.3%	59.2%	60.5%	58.0%
% of FP17s for the same patient ID Re-attending between 3 & 9 months - Adults	1,860	5,113	36.4%	50.6%	51.8%	50.5%
% of FP17s for Band 1 Urgent Courses	850	6,336	13.4%	10.3%	9.5%	9.0%
% of FP17s Relating to Free Repair or Replacements	59	6,336	0.9%	0.9%	0.7%	0.8%
% of FP17s Relating to Continuations	156	6,336	2.5%	1.1%	1.0%	1.1%
% of Patients satisfied with the dentistry they have received	7	7	N/A	92.2%	92.1%	91.5%
% of Patients satisfied with the time they had to wait for an appointment	7	7	N/A	86.5%	88.3%	87.9%

^{*} This is based on patients treated on this contract for their most recent course of treatment.
Figures in italics indicate the base number of FP17s or Patient Questionnaire responses are less than 100. N/A is shown where the base number of responses is less than 10 during the period. % is calculated as Quantity/Base number*100



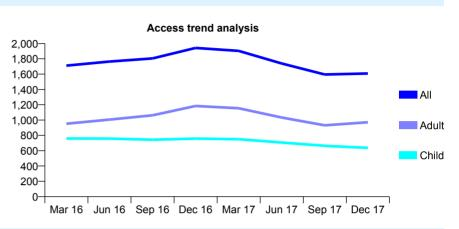
Q66 - Vital Signs At a Glance Contract Report for 174807/0002 - December 2017

Name or company name	Smile Care Paignton Ltd
Contract type name	GDS Contract
Purpose of contract	General
Contract start date	05/11/2012
Contract end date	

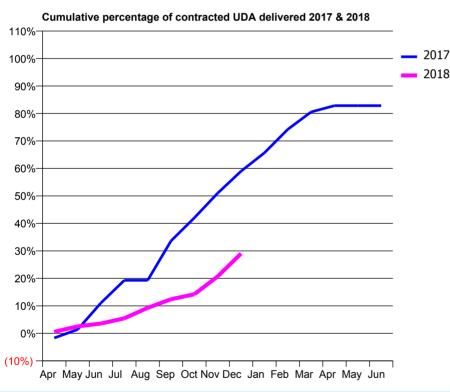
17/18 Contracted general activity (UDA)	6,000
Carry forward general activity (UDA)	0
17/18 Contracted orthodontic activity (UOA)	0
Carry forward orthodontic activity (UOA)	0
Baseline contract value	£166,999.83

ACCESS*

Patients seen in 24 months	Total	Change since previous quarter
Quarter ending December 2016	1,942	
Quarter ending March 2017	1,904	↓
Quarter ending June 2017	1,739	→
Quarter ending September 2017	1,595	1
Quarter ending December 2017	1,608	\rightarrow
Variance since December 2016	(17.2%)	1



ACTIVITY



Adjusted Scheduled Activity (UDA)				
Month	2017	2018		
April	-102	34		
May	83	153		
June	665	215		
July	1,158	328		
August	1,158	556		
September	2,019	745		
October	2,522	854		
November	3,061	1,244		
December	3,541	1,742		
January	3,940			
February	4,453			
March	4,833			
April	4,970			
May	4,970			
June	4,970			

40712111						
	Quantity	Base Number	Contract	AT	Region	England
% of FP17s for the same patient ID Re-attending within 3 months - Children	65	566	11.5%	10.1%	11.5%	12.0%
% of FP17s for the same patient ID Re-attending within 3 months - Adults	16	322	5.0%	14.5%	15.8%	15.9%
% of FP17s for the same patient ID Re-attending between 3 & 9 months - Children	345	566	61.0%	59.2%	60.5%	58.0%
% of FP17s for the same patient ID Re-attending between 3 & 9 months - Adults	43	322	13.4%	50.6%	51.8%	50.5%
% of FP17s for Band 1 Urgent Courses	47	848	5.5%	10.3%	9.5%	9.0%
% of FP17s Relating to Free Repair or Replacements	2	848	0.2%	0.9%	0.7%	0.8%
% of FP17s Relating to Continuations	0	848	0.0%	1.1%	1.0%	1.1%
% of Patients satisfied with the dentistry they have received	2	2	N/A	92.2%	92.1%	91.5%
% of Patients satisfied with the time they had to wait for an appointment	2	2	N/A	86.5%	88.3%	87.9%

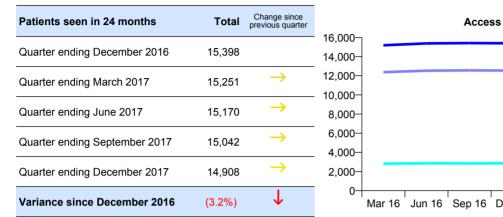


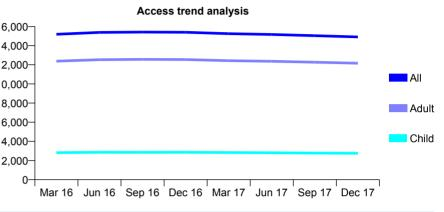
Q66 - Vital Signs At a Glance Contract Report for 175064/0001 - December 2017

Name or company name	Milehouse Dental Care Ltd
Contract type name	GDS Contract
Purpose of contract	General
Contract start date	01/09/2012
Contract end date	

17/18 Contracted general activity (UDA)	40,396
Carry forward general activity (UDA)	-170
17/18 Contracted orthodontic activity (UOA)	0
Carry forward orthodontic activity (UOA)	0
Baseline contract value	£1,081,738.39

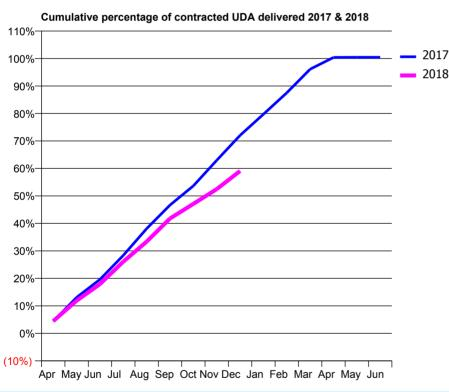
ACCESS*





2017

ACTIVITY



Adjusted Scheduled Activity (UDA)					
Month	2017	2018			
April	1,765	1,806			
May	5,287	4,812			
June	7,926	7,241			
July	11,465	10,542			
August	15,394	13,483			
September	18,854	16,881			
October	21,682	19,033			
November	25,438	21,196			
December	29,099	23,866			
January	32,205				
February	35,353				
March	38,825				
April	40,553				
May	40,566				
June	40,566				

COALITI						
	Quantity	Base Number	Contract	AT	Region	England
% of FP17s for the same patient ID Re-attending within 3 months - Children	217	3,481	6.2%	10.1%	11.5%	12.0%
% of FP17s for the same patient ID Re-attending within 3 months - Adults	1,455	10,971	13.3%	14.5%	15.8%	15.9%
% of FP17s for the same patient ID Re-attending between 3 & 9 months - Children	2,665	3,481	76.6%	59.2%	60.5%	58.0%
% of FP17s for the same patient ID Re-attending between 3 & 9 months - Adults	3,380	10,971	30.8%	50.6%	51.8%	50.5%
% of FP17s for Band 1 Urgent Courses	1,106	13,522	8.2%	10.3%	9.5%	9.0%
% of FP17s Relating to Free Repair or Replacements	114	13,522	0.8%	0.9%	0.7%	0.8%
% of FP17s Relating to Continuations	114	13,522	0.8%	1.1%	1.0%	1.1%
% of Patients satisfied with the dentistry they have received	30	31	96.8%	92.2%	92.1%	91.5%
% of Patients satisfied with the time they had to wait for an appointment	28	31	90.3%	86.5%	88.3%	87.9%

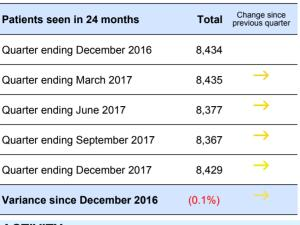


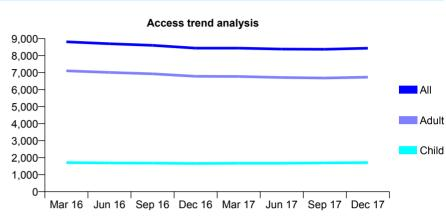
Q66 - Vital Signs At a Glance Contract Report for 175617/0001 - December 2017

Name or company name	Mr J Nuttall & Dr T Hodges
Contract type name	GDS Contract
Purpose of contract	General
Contract start date	01/04/2014
Contract end date	

17/18 Contracted general activity (UDA)	21,000
Carry forward general activity (UDA)	143
17/18 Contracted orthodontic activity (UOA)	0
Carry forward orthodontic activity (UOA)	0
Baseline contract value	£536,239.70

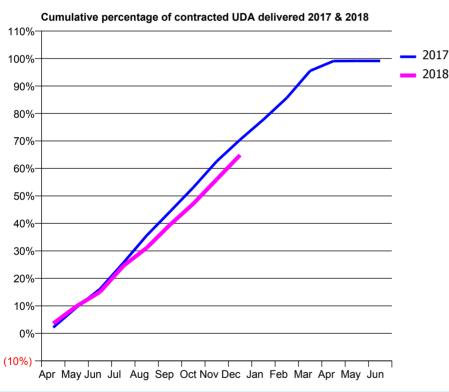
ACCESS*





2017

ACTIVITY



Adjusted Scheduled Activity (UDA)				
Month	2017	2018		
April	453	757		
May	1,991	2,084		
June	3,388	3,161		
July	5,391	5,147		
August	7,474	6,533		
September	9,301	8,301		
October	11,154	9,907		
November	13,146	11,771		
December	14,796	13,624		
January	16,334			
February	17,991			
March	20,056			
April	20,807			
May	20,817			
June	20,817			

40712111						
	Quantity	Base Number	Contract	AT	Region	England
% of FP17s for the same patient ID Re-attending within 3 months - Children	89	1,745	5.1%	10.1%	11.5%	12.0%
% of FP17s for the same patient ID Re-attending within 3 months - Adults	1,092	7,050	15.5%	14.5%	15.8%	15.9%
% of FP17s for the same patient ID Re-attending between 3 & 9 months - Children	1,058	1,745	60.6%	59.2%	60.5%	58.0%
% of FP17s for the same patient ID Re-attending between 3 & 9 months - Adults	3,470	7,050	49.2%	50.6%	51.8%	50.5%
% of FP17s for Band 1 Urgent Courses	644	7,012	9.2%	10.3%	9.5%	9.0%
% of FP17s Relating to Free Repair or Replacements	40	7,012	0.6%	0.9%	0.7%	0.8%
% of FP17s Relating to Continuations	47	7,012	0.7%	1.1%	1.0%	1.1%
% of Patients satisfied with the dentistry they have received	16	17	94.1%	92.2%	92.1%	91.5%
% of Patients satisfied with the time they had to wait for an appointment	16	17	94.1%	86.5%	88.3%	87.9%

^{*} This is based on patients treated on this contract for their most recent course of treatment.
Figures in italics indicate the base number of FP17s or Patient Questionnaire responses are less than 100. N/A is shown where the base number of responses is less than 10 during the period. % is calculated as Quantity/Base number*100

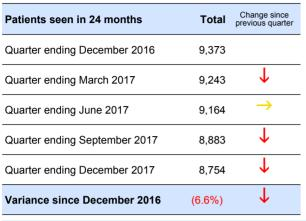


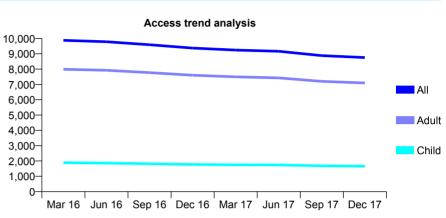
Q66 - Vital Signs At a Glance Contract Report for 175986/0001 - December 2017

Name or company name	DEN DENTAL GROUP PRACTICE LLP
Contract type name	GDS Contract
Purpose of contract	General
Contract start date	01/06/2011
Contract end date	

17/18 Contracted general activity (UDA)	26,014
Carry forward general activity (UDA)	139
17/18 Contracted orthodontic activity (UOA)	0
Carry forward orthodontic activity (UOA)	0
Baseline contract value	£829,773.23

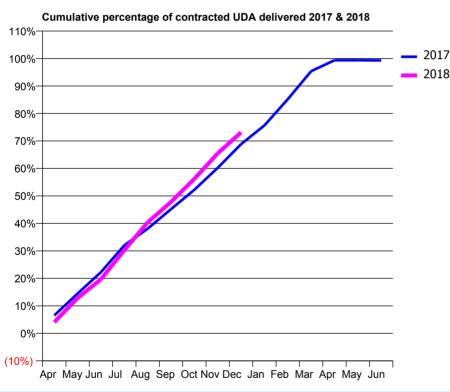
ACCESS*





2017

ACTIVITY



	Adjusted Scheduled Act	tivity (UDA)
Month	2017	2018
April	1,695	1,066
May	3,770	3,344
June	5,789	5,127
July	8,329	7,869
August	9,910	10,509
September	11,761	12,440
October	13,591	14,622
November	15,662	17,037
December	17,904	19,016
January	19,680	
February	22,163	_
March	24,809	
April	25,849	
May	25,849	
June	25,834	

COALITI						
	Quantity	Base Number	Contract	AT	Region	England
% of FP17s for the same patient ID Re-attending within 3 months - Children	86	1,879	4.6%	10.1%	11.5%	12.0%
% of FP17s for the same patient ID Re-attending within 3 months - Adults	1,003	7,863	12.8%	14.5%	15.8%	15.9%
% of FP17s for the same patient ID Re-attending between 3 & 9 months - Children	1,115	1,879	59.3%	59.2%	60.5%	58.0%
% of FP17s for the same patient ID Re-attending between 3 & 9 months - Adults	4,369	7,863	55.6%	50.6%	51.8%	50.5%
% of FP17s for Band 1 Urgent Courses	671	9,329	7.2%	10.3%	9.5%	9.0%
% of FP17s Relating to Free Repair or Replacements	93	9,329	1.0%	0.9%	0.7%	0.8%
% of FP17s Relating to Continuations	65	9,329	0.7%	1.1%	1.0%	1.1%
% of Patients satisfied with the dentistry they have received	23	24	95.8%	92.2%	92.1%	91.5%
% of Patients satisfied with the time they had to wait for an appointment	21	24	87.5%	86.5%	88.3%	87.9%

^{*} This is based on patients treated on this contract for their most recent course of treatment.
Figures in italics indicate the base number of FP17s or Patient Questionnaire responses are less than 100. N/A is shown where the base number of responses is less than 10 during the period. % is calculated as Quantity/Base number*100

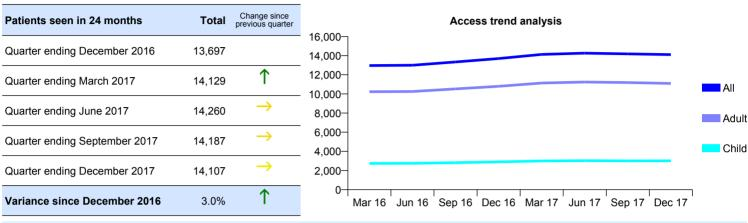


Q66 - Vital Signs At a Glance Contract Report for 175986/0002 - December 2017

Name or company name	DEN DENTAL GROUP PRACTICE LLP
Contract type name	GDS Contract
Purpose of contract	General
Contract start date	01/06/2011
Contract end date	

17/18 Contracted general activity (UDA)	34,870
Carry forward general activity (UDA)	801
17/18 Contracted orthodontic activity (UOA)	0
Carry forward orthodontic activity (UOA)	0
Baseline contract value	£1,072,028.51

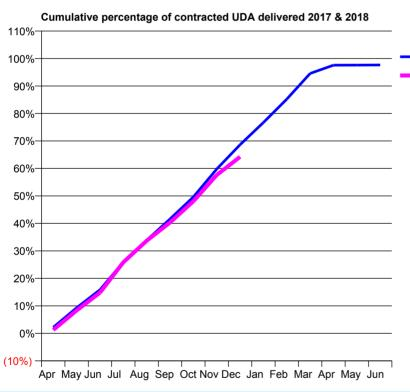
ACCESS*



2017

2018

ACTIVITY



	Adjusted Scheduled A	Activity (UDA)
Month	2017	2018
April	767	440
May	3,243	2,909
June	5,534	5,166
July	9,048	9,014
August	11,820	11,752
September	14,505	14,068
October	17,306	16,762
November	20,850	20,092
December	23,937	22,398
January	26,755	
February	29,718	
March	32,972	
April	34,019	
May	34,033	
June	34,049	

Q0/12.1.						
	Quantity	Base Number	Contract	AT	Region	England
% of FP17s for the same patient ID Re-attending within 3 months - Children	191	2,911	6.6%	10.1%	11.5%	12.0%
% of FP17s for the same patient ID Re-attending within 3 months - Adults	1,647	11,061	14.9%	14.5%	15.8%	15.9%
% of FP17s for the same patient ID Re-attending between 3 & 9 months - Children	1,330	2,911	45.7%	59.2%	60.5%	58.0%
% of FP17s for the same patient ID Re-attending between 3 & 9 months - Adults	5,078	11,061	45.9%	50.6%	51.8%	50.5%
% of FP17s for Band 1 Urgent Courses	1,392	13,380	10.4%	10.3%	9.5%	9.0%
% of FP17s Relating to Free Repair or Replacements	196	13,380	1.5%	0.9%	0.7%	0.8%
% of FP17s Relating to Continuations	99	13,380	0.7%	1.1%	1.0%	1.1%
% of Patients satisfied with the dentistry they have received	19	20	95.0%	92.2%	92.1%	91.5%
% of Patients satisfied with the time they had to wait for an appointment	15	20	75.0%	86.5%	88.3%	87.9%

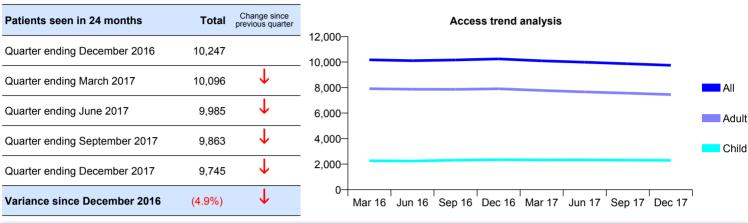


Q66 - Vital Signs At a Glance Contract Report for 175986/0004 - December 2017

Name or company name	DEN DENTAL GROUP PRACTICE LLP
Contract type name	GDS Contract
Purpose of contract	General
Contract start date	01/06/2011
Contract end date	

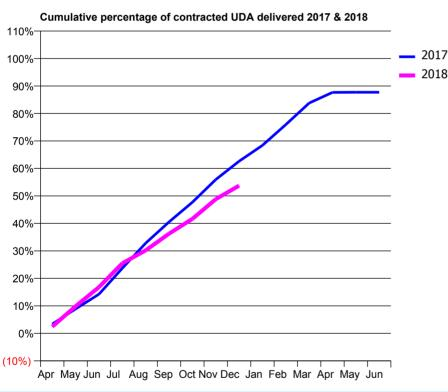
17/18 Contracted general activity (UDA)	28,374
Carry forward general activity (UDA)	0
17/18 Contracted orthodontic activity (UOA)	0
Carry forward orthodontic activity (UOA)	0
Baseline contract value	£784,888.69

ACCESS*



2017

ACTIVITY



	Adjusted Scheduled Ad	tivity (UDA)
Month	2017	2018
April	960	694
May	2,527	2,802
June	4,047	4,776
July	6,724	7,232
August	9,311	8,568
September	11,504	10,291
October	13,537	11,820
November	15,873	13,849
December	17,771	15,250
January	19,404	
February	21,546	
March	23,772	
April	24,875	
May	24,888	
June	24,889	

4071211						
	Quantity	Base Number	Contract	AT	Region	England
% of FP17s for the same patient ID Re-attending within 3 months - Children	159	2,432	6.5%	10.1%	11.5%	12.0%
% of FP17s for the same patient ID Re-attending within 3 months - Adults	800	7,019	11.4%	14.5%	15.8%	15.9%
% of FP17s for the same patient ID Re-attending between 3 & 9 months - Children	1,522	2,432	62.6%	59.2%	60.5%	58.0%
% of FP17s for the same patient ID Re-attending between 3 & 9 months - Adults	3,986	7,019	56.8%	50.6%	51.8%	50.5%
% of FP17s for Band 1 Urgent Courses	832	8,828	9.4%	10.3%	9.5%	9.0%
% of FP17s Relating to Free Repair or Replacements	99	8,828	1.1%	0.9%	0.7%	0.8%
% of FP17s Relating to Continuations	52	8,828	0.6%	1.1%	1.0%	1.1%
% of Patients satisfied with the dentistry they have received	4	5	N/A	92.2%	92.1%	91.5%
% of Patients satisfied with the time they had to wait for an appointment	5	5	N/A	86.5%	88.3%	87.9%



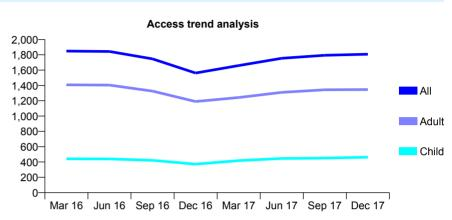
Q66 - Vital Signs At a Glance Contract Report for 175986/0005 - December 2017

Name or company name	DEN DENTAL GROUP PRACTICE LLP
Contract type name	GDS Contract
Purpose of contract	General
Contract start date	01/06/2011
Contract end date	

17/18 Contracted general activity (UDA)	4.676
	178
Carry forward general activity (UDA)	170
17/18 Contracted orthodontic activity (UOA)	0
Carry forward orthodontic activity (UOA)	0
Baseline contract value	£120,612.28

ACCESS*

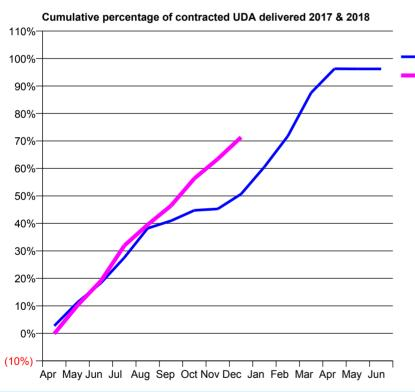
Patients seen in 24 months	Total	Change since previous quarter
Quarter ending December 2016	1,562	
Quarter ending March 2017	1,660	1
Quarter ending June 2017	1,755	1
Quarter ending September 2017	1,794	1
Quarter ending December 2017	1,808	\rightarrow
Variance since December 2016	15.7%	1



2017

2018

ACTIVITY



Adjusted Scheduled Act	tivity (UDA)
2017	2018
128	-8
530	479
857	894
1,289	1,492
1,788	1,849
1,915	2,173
2,093	2,635
2,117	2,966
2,370	3,337
2,833	
3,355	_
4,094	
4,501	
4,498	
4,498	
	2017 128 530 857 1,289 1,788 1,915 2,093 2,117 2,370 2,833 3,355 4,094 4,501 4,498

40712111						
	Quantity	Base Number	Contract	AT	Region	England
% of FP17s for the same patient ID Re-attending within 3 months - Children	43	524	8.2%	10.1%	11.5%	12.0%
% of FP17s for the same patient ID Re-attending within 3 months - Adults	152	1,401	10.8%	14.5%	15.8%	15.9%
% of FP17s for the same patient ID Re-attending between 3 & 9 months - Children	297	524	56.7%	59.2%	60.5%	58.0%
% of FP17s for the same patient ID Re-attending between 3 & 9 months - Adults	683	1,401	48.8%	50.6%	51.8%	50.5%
% of FP17s for Band 1 Urgent Courses	90	1,789	5.0%	10.3%	9.5%	9.0%
% of FP17s Relating to Free Repair or Replacements	32	1,789	1.8%	0.9%	0.7%	0.8%
% of FP17s Relating to Continuations	22	1,789	1.2%	1.1%	1.0%	1.1%
% of Patients satisfied with the dentistry they have received	5	5	N/A	92.2%	92.1%	91.5%
% of Patients satisfied with the time they had to wait for an appointment	4	5	N/A	86.5%	88.3%	87.9%

^{*} This is based on patients treated on this contract for their most recent course of treatment.
Figures in italics indicate the base number of FP17s or Patient Questionnaire responses are less than 100. N/A is shown where the base number of responses is less than 10 during the period. % is calculated as Quantity/Base number*100



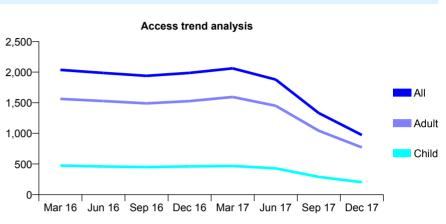
Q66 - Vital Signs At a Glance Contract Report for 175986/0006 - December 2017

Name or company name	DEN DENTAL GROUP PRACTICE LLP
Contract type name	GDS Contract
Purpose of contract	General
Contract start date	01/06/2011
Contract end date	04/06/2017

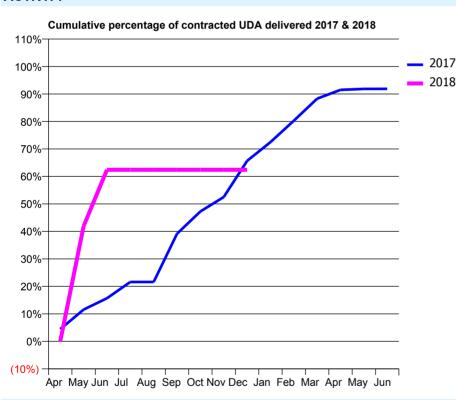
17/18 Contracted general activity (UDA)	800
Carry forward general activity (UDA)	0
17/18 Contracted orthodontic activity (UOA)	0
Carry forward orthodontic activity (UOA)	0
Baseline contract value	£21,260.11

ACCESS*





ACTIVITY



	Adjusted Scheduled Activ	ity (UDA)
Month	2017	2018
April	201	0
May	520	335
June	706	499
July	973	499
August	973	499
September	1,762	499
October	2,126	499
November	2,363	499
December	2,954	499
January	3,261	
February	3,612	
March	3,973	
April	4,117	
May	4,132	
June	4,133	

Q0/12.1.						
	Quantity	Base Number	Contract	AT	Region	England
% of FP17s for the same patient ID Re-attending within 3 months - Children	3	110	2.7%	10.1%	11.5%	12.0%
% of FP17s for the same patient ID Re-attending within 3 months - Adults	23	291	7.9%	14.5%	15.8%	15.9%
% of FP17s for the same patient ID Re-attending between 3 & 9 months - Children	63	110	57.3%	59.2%	60.5%	58.0%
% of FP17s for the same patient ID Re-attending between 3 & 9 months - Adults	172	291	59.1%	50.6%	51.8%	50.5%
% of FP17s for Band 1 Urgent Courses	22	300	7.3%	10.3%	9.5%	9.0%
% of FP17s Relating to Free Repair or Replacements	0	300	0.0%	0.9%	0.7%	0.8%
% of FP17s Relating to Continuations	0	300	0.0%	1.1%	1.0%	1.1%
% of Patients satisfied with the dentistry they have received	1	1	N/A	92.2%	92.1%	91.5%
% of Patients satisfied with the time they had to wait for an appointment	1	1	N/A	86.5%	88.3%	87.9%

^{*} This is based on patients treated on this contract for their most recent course of treatment.
Figures in italics indicate the base number of FP17s or Patient Questionnaire responses are less than 100. N/A is shown where the base number of responses is less than 10 during the period. % is calculated as Quantity/Base number*100



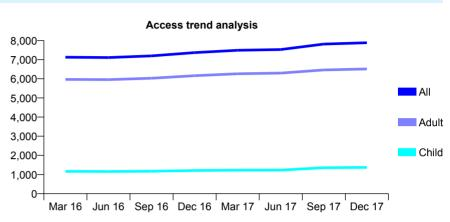
Q66 - Vital Signs At a Glance Contract Report for 175986/0007 - December 2017

Name or company name	DEN DENTAL GROUP PRACTICE LLP
Contract type name	PDS Plus Contract
Purpose of contract	General
Contract start date	01/06/2011
Contract end date	30/06/2020

17/18 Contracted general activity (UDA)	24,000
Carry forward general activity (UDA)	175
17/18 Contracted orthodontic activity (UOA)	0
Carry forward orthodontic activity (UOA)	0
Baseline contract value	£352,741.13

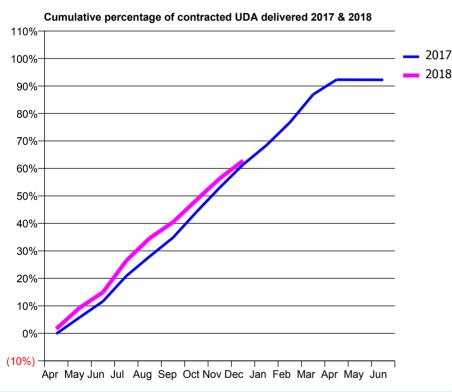
ACCESS*





2017

ACTIVITY



	Adjusted Scheduled Ac	tivity (UDA)
Month	2017	2018
April	-45	397
May	1,397	2,234
June	2,799	3,592
July	5,012	6,347
August	6,721	8,313
September	8,358	9,710
October	10,589	11,639
November	12,726	13,524
December	14,738	15,080
January	16,422	
February	18,413	
March	20,860	
April	22,144	
May	22,137	
June	22,135	

40712111						
	Quantity	Base Number	Contract	AT	Region	England
% of FP17s for the same patient ID Re-attending within 3 months - Children	102	1,444	7.1%	10.1%	11.5%	12.0%
% of FP17s for the same patient ID Re-attending within 3 months - Adults	1,035	6,914	15.0%	14.5%	15.8%	15.9%
% of FP17s for the same patient ID Re-attending between 3 & 9 months - Children	762	1,444	52.8%	59.2%	60.5%	58.0%
% of FP17s for the same patient ID Re-attending between 3 & 9 months - Adults	3,627	6,914	52.5%	50.6%	51.8%	50.5%
% of FP17s for Band 1 Urgent Courses	747	7,828	9.5%	10.3%	9.5%	9.0%
% of FP17s Relating to Free Repair or Replacements	110	7,828	1.4%	0.9%	0.7%	0.8%
% of FP17s Relating to Continuations	25	7,828	0.3%	1.1%	1.0%	1.1%
% of Patients satisfied with the dentistry they have received	12	13	92.3%	92.2%	92.1%	91.5%
% of Patients satisfied with the time they had to wait for an appointment	12	13	92.3%	86.5%	88.3%	87.9%

^{*} This is based on patients treated on this contract for their most recent course of treatment.
Figures in italics indicate the base number of FP17s or Patient Questionnaire responses are less than 100. N/A is shown where the base number of responses is less than 10 during the period. % is calculated as Quantity/Base number*100

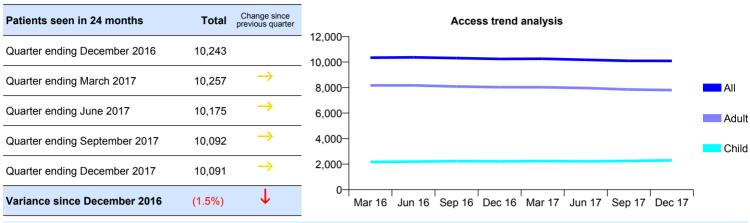


Q66 - Vital Signs At a Glance Contract Report for 175986/0008 - December 2017

Name or company name	DEN DENTAL GROUP PRACTICE LLP
Contract type name	PDS Plus Contract
Purpose of contract	General
Contract start date	01/06/2011
Contract end date	30/06/2020

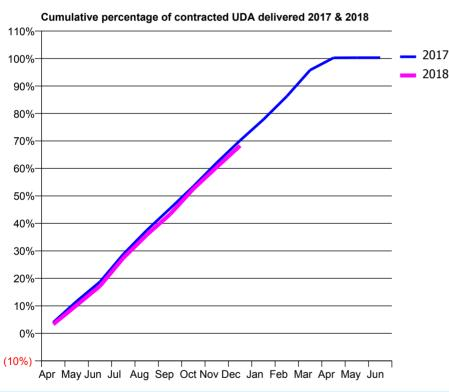
17/18 Contracted general activity (UDA)	27,000
Carry forward general activity (UDA)	-178
17/18 Contracted orthodontic activity (UOA)	0
Carry forward orthodontic activity (UOA)	0
Baseline contract value	£396,834.78

ACCESS*



2017

ACTIVITY



	Adjusted Scheduled Acti	ivity (UDA)
Month	2017	2018
April	1,077	895
May	3,152	2,765
June	5,067	4,647
July	7,781	7,410
August	10,118	9,670
September	12,264	11,699
October	14,441	14,198
November	16,764	16,332
December	18,945	18,426
January	21,008	
February	23,283	
March	25,865	
April	27,061	
May	27,075	
June	27,078	

40.12.1						
	Quantity	Base Number	Contract	AT	Region	England
% of FP17s for the same patient ID Re-attending within 3 months - Children	161	2,703	6.0%	10.1%	11.5%	12.0%
% of FP17s for the same patient ID Re-attending within 3 months - Adults	1,055	8,888	11.9%	14.5%	15.8%	15.9%
% of FP17s for the same patient ID Re-attending between 3 & 9 months - Children	1,747	2,703	64.6%	59.2%	60.5%	58.0%
% of FP17s for the same patient ID Re-attending between 3 & 9 months - Adults	5,752	8,888	64.7%	50.6%	51.8%	50.5%
% of FP17s for Band 1 Urgent Courses	916	10,953	8.4%	10.3%	9.5%	9.0%
% of FP17s Relating to Free Repair or Replacements	121	10,953	1.1%	0.9%	0.7%	0.8%
% of FP17s Relating to Continuations	58	10,953	0.5%	1.1%	1.0%	1.1%
% of Patients satisfied with the dentistry they have received	33	35	94.3%	92.2%	92.1%	91.5%
% of Patients satisfied with the time they had to wait for an appointment	31	35	88.6%	86.5%	88.3%	87.9%

^{*} This is based on patients treated on this contract for their most recent course of treatment.



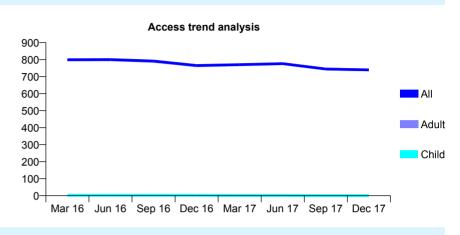
Q66 - Vital Signs At a Glance Contract Report for 175986/0009 - December 2017

Name or company name	DEN DENTAL GROUP PRACTICE LLP
Contract type name	PDS Contract
Purpose of contract	General
Contract start date	01/06/2012
Contract end date	31/05/2022

17/18 Contracted general activity (UDA)	3,000
Carry forward general activity (UDA)	0
17/18 Contracted orthodontic activity (UOA)	0
Carry forward orthodontic activity (UOA)	0
Baseline contract value	£187,329.31

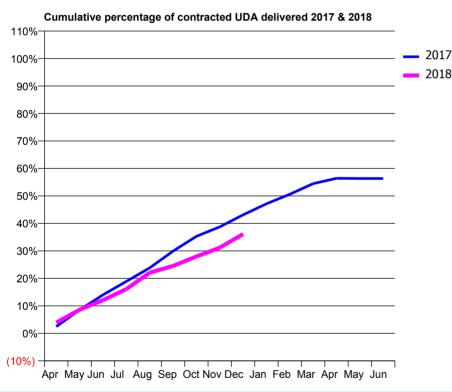
ACCESS*

Patients seen in 24 months	Total	Change since previous quarter
Quarter ending December 2016	765	
Quarter ending March 2017	770	\rightarrow
Quarter ending June 2017	776	\rightarrow
Quarter ending September 2017	744	1
Quarter ending December 2017	739	\rightarrow
Variance since December 2016	(3.4%)	1



2017

ACTIVITY



Adjusted Scheduled Acti	vity (UDA)
2017	2018
74	117
257	258
421	362
567	483
715	662
897	736
1,059	839
1,162	935
1,294	1,084
1,414	
1,518	_
1,634	
1,692	
1,690	
1,690	
	2017 74 257 421 567 715 897 1,059 1,162 1,294 1,414 1,518 1,634 1,692 1,690

COALITI						
	Quantity	Base Number	Contract	AT	Region	England
% of FP17s for the same patient ID Re-attending within 3 months - Children	0	1	0.0%	10.1%	11.5%	12.0%
% of FP17s for the same patient ID Re-attending within 3 months - Adults	21	392	5.4%	14.5%	15.8%	15.9%
% of FP17s for the same patient ID Re-attending between 3 & 9 months - Children	0	1	0.0%	59.2%	60.5%	58.0%
% of FP17s for the same patient ID Re-attending between 3 & 9 months - Adults	113	392	28.8%	50.6%	51.8%	50.5%
% of FP17s for Band 1 Urgent Courses	28	376	7.4%	10.3%	9.5%	9.0%
% of FP17s Relating to Free Repair or Replacements	3	376	0.8%	0.9%	0.7%	0.8%
% of FP17s Relating to Continuations	2	376	0.5%	1.1%	1.0%	1.1%
% of Patients satisfied with the dentistry they have received	3	3	N/A	92.2%	92.1%	91.5%
% of Patients satisfied with the time they had to wait for an appointment	2	3	N/A	86.5%	88.3%	87.9%



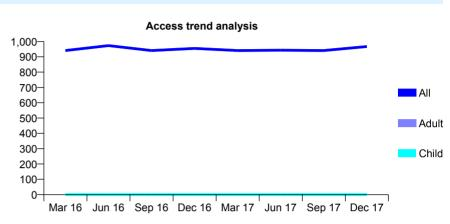
Q66 - Vital Signs At a Glance Contract Report for 176001/0001 - December 2017

Name or company name	Dental Home Visits Cornwall
Contract type name	PDS Contract
Purpose of contract	General
Contract start date	01/04/2012
Contract end date	31/03/2022

17/18 Contracted general activity (UDA)	2,388
Carry forward general activity (UDA)	-37
17/18 Contracted orthodontic activity (UOA)	0
Carry forward orthodontic activity (UOA)	0
Baseline contract value	£146,988.56

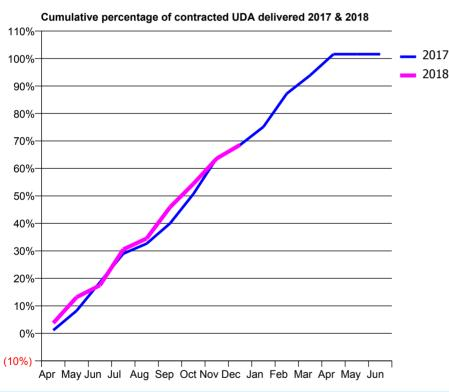
ACCESS*

Patients seen in 24 months	Total	Change since previous quarter
Quarter ending December 2016	955	
Quarter ending March 2017	941	1
Quarter ending June 2017	943	\rightarrow
Quarter ending September 2017	941	\rightarrow
Quarter ending December 2017	967	1
Variance since December 2016	1.3%	\rightarrow



2017

ACTIVITY



	Adjusted Scheduled Ad	tivity (UDA)
Month	2017	2018
April	27	89
May	197	314
June	444	417
July	693	730
August	780	825
September	955	1,096
October	1,211	1,299
November	1,522	1,519
December	1,637	1,638
January	1,794	
February	2,083	_
March	2,242	
April	2,425	
May	2,425	
June	2,425	

COALITI						
	Quantity	Base Number	Contract	AT	Region	England
% of FP17s for the same patient ID Re-attending within 3 months - Children	0	0	N/A	10.1%	11.5%	12.0%
% of FP17s for the same patient ID Re-attending within 3 months - Adults	123	655	18.8%	14.5%	15.8%	15.9%
% of FP17s for the same patient ID Re-attending between 3 & 9 months - Children	0	0	N/A	59.2%	60.5%	58.0%
% of FP17s for the same patient ID Re-attending between 3 & 9 months - Adults	121	655	18.5%	50.6%	51.8%	50.5%
% of FP17s for Band 1 Urgent Courses	165	606	27.2%	10.3%	9.5%	9.0%
% of FP17s Relating to Free Repair or Replacements	4	606	0.7%	0.9%	0.7%	0.8%
% of FP17s Relating to Continuations	19	606	3.1%	1.1%	1.0%	1.1%
% of Patients satisfied with the dentistry they have received	5	9	N/A	92.2%	92.1%	91.5%
% of Patients satisfied with the time they had to wait for an appointment	5	9	N/A	86.5%	88.3%	87.9%

^{*} This is based on patients treated on this contract for their most recent course of treatment.
Figures in italics indicate the base number of FP17s or Patient Questionnaire responses are less than 100. N/A is shown where the base number of responses is less than 10 during the period. % is calculated as Quantity/Base number*100

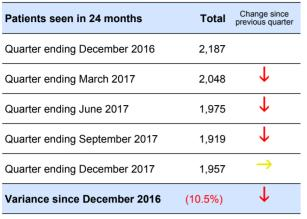


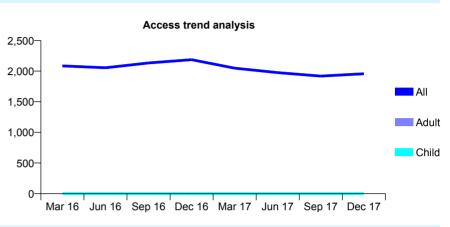
Q66 - Vital Signs At a Glance Contract Report for 176001/0002 - December 2017

Name or company name	Dental Home Visits Cornwall
Contract type name	PDS Contract
Purpose of contract	General
Contract start date	01/04/2012
Contract end date	31/03/2022

17/18 Contracted general activity (UDA)	3,816
Carry forward general activity (UDA)	-76
17/18 Contracted orthodontic activity (UOA)	0
Carry forward orthodontic activity (UOA)	0
Baseline contract value	£220,466.83

ACCESS*

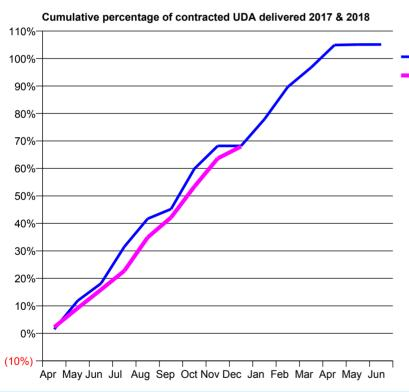




2017

2018

ACTIVITY



	Adjusted Scheduled Act	tivity (UDA)
Month	2017	2018
April	58	87
May	452	349
June	692	606
July	1,202	869
August	1,592	1,332
September	1,725	1,609
October	2,285	2,038
November	2,602	2,429
December	2,602	2,594
January	2,973	
February	3,421	
March	3,691	
April	4,003	
May	4,009	
June	4,010	

	Quantity	Base Number	Contract	AT	Region	England
% of FP17s for the same patient ID Re-attending within 3 months - Children	0	0	N/A	10.1%	11.5%	12.0%
% of FP17s for the same patient ID Re-attending within 3 months - Adults	143	1,202	11.9%	14.5%	15.8%	15.9%
% of FP17s for the same patient ID Re-attending between 3 & 9 months - Children	0	0	N/A	59.2%	60.5%	58.0%
% of FP17s for the same patient ID Re-attending between 3 & 9 months - Adults	271	1,202	22.5%	50.6%	51.8%	50.5%
% of FP17s for Band 1 Urgent Courses	152	1,110	13.7%	10.3%	9.5%	9.0%
% of FP17s Relating to Free Repair or Replacements	9	1,110	0.8%	0.9%	0.7%	0.8%
% of FP17s Relating to Continuations	5	1,110	0.5%	1.1%	1.0%	1.1%
% of Patients satisfied with the dentistry they have received	4	4	N/A	92.2%	92.1%	91.5%
% of Patients satisfied with the time they had to wait for an appointment	4	4	N/A	86.5%	88.3%	87.9%



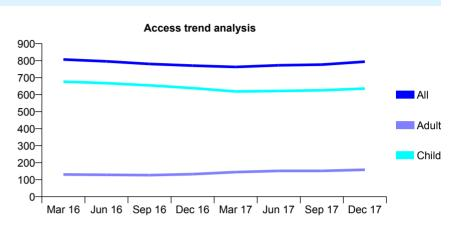
Q66 - Vital Signs At a Glance Contract Report for 177091/0001 - December 2017

Name or company name	Highland Dental Care Ltd
Contract type name	GDS Contract
Purpose of contract	General
Contract start date	01/08/2007
Contract end date	

17/18 Contracted general activity (UDA)	1,537
Carry forward general activity (UDA)	8
17/18 Contracted orthodontic activity (UOA)	0
Carry forward orthodontic activity (UOA)	0
Baseline contract value	£37,640.04

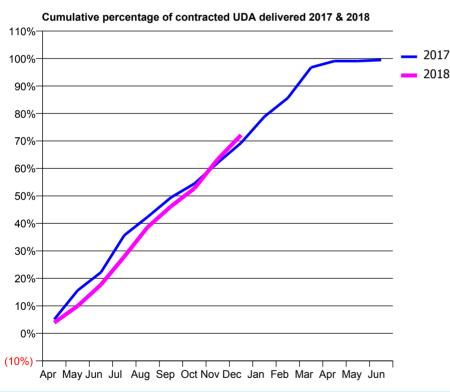
ACCESS*

Patients seen in 24 months	Total	Change since previous quarter
Quarter ending December 2016	770	
Quarter ending March 2017	762	1
Quarter ending June 2017	772	\rightarrow
Quarter ending September 2017	776	\rightarrow
Quarter ending December 2017	793	1
Variance since December 2016	3.0%	1



2017

ACTIVITY



	Adjusted Scheduled Act	ivity (UDA)
Month	2017	2018
April	78	60
May	240	153
June	342	272
July	549	429
August	652	594
September	760	710
October	837	810
November	954	974
December	1,065	1,109
January	1,212	
February	1,316	_
March	1,487	
April	1,523	
May	1,523	
June	1,529	

	Quantity	Base Number	Contract	AT	Region	England
% of FP17s for the same patient ID Re-attending within 3 months - Children	47	756	6.2%	10.1%	11.5%	12.0%
% of FP17s for the same patient ID Re-attending within 3 months - Adults	8	103	7.8%	14.5%	15.8%	15.9%
% of FP17s for the same patient ID Re-attending between 3 & 9 months - Children	394	756	52.1%	59.2%	60.5%	58.0%
% of FP17s for the same patient ID Re-attending between 3 & 9 months - Adults	32	103	31.1%	50.6%	51.8%	50.5%
% of FP17s for Band 1 Urgent Courses	5	821	0.6%	10.3%	9.5%	9.0%
% of FP17s Relating to Free Repair or Replacements	1	821	0.1%	0.9%	0.7%	0.8%
% of FP17s Relating to Continuations	0	821	0.0%	1.1%	1.0%	1.1%
% of Patients satisfied with the dentistry they have received	3	3	N/A	92.2%	92.1%	91.5%
% of Patients satisfied with the time they had to wait for an appointment	3	3	N/A	86.5%	88.3%	87.9%

^{*} This is based on patients treated on this contract for their most recent course of treatment.
Figures in italics indicate the base number of FP17s or Patient Questionnaire responses are less than 100. N/A is shown where the base number of responses is less than 10 during the period. % is calculated as Quantity/Base number*100



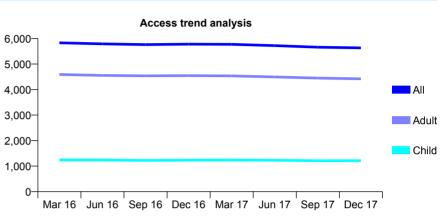
Q66 - Vital Signs At a Glance Contract Report for 178500/0001 - December 2017

Name or company name	Addy Dental Care Ltd
Contract type name	GDS Contract
Purpose of contract	General
Contract start date	01/05/2008
Contract end date	

17/18 Contracted general activity (UDA)	17,018
Carry forward general activity (UDA)	561
17/18 Contracted orthodontic activity (UOA)	0
Carry forward orthodontic activity (UOA)	0
Baseline contract value	£500,559.72

ACCESS*

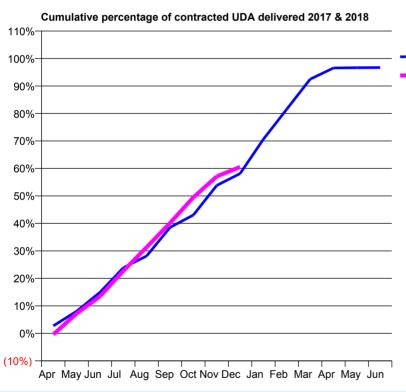




2017

2018

ACTIVITY



	Adjusted Scheduled Acti	vity (UDA)
Month	2017	2018
April	464	-72
May	1,367	1,228
June	2,541	2,295
July	4,063	3,867
August	4,791	5,339
September	6,559	6,837
October	7,326	8,422
November	9,157	9,716
December	9,892	10,302
January	12,025	
February	13,883	
March	15,735	
April	16,430	
May	16,447	
June	16,457	

40/12/1						
	Quantity	Base Number	Contract	AT	Region	England
% of FP17s for the same patient ID Re-attending within 3 months - Children	91	1,320	6.9%	10.1%	11.5%	12.0%
% of FP17s for the same patient ID Re-attending within 3 months - Adults	585	4,472	13.1%	14.5%	15.8%	15.9%
% of FP17s for the same patient ID Re-attending between 3 & 9 months - Children	895	1,320	67.8%	59.2%	60.5%	58.0%
% of FP17s for the same patient ID Re-attending between 3 & 9 months - Adults	2,678	4,472	59.9%	50.6%	51.8%	50.5%
% of FP17s for Band 1 Urgent Courses	414	5,418	7.6%	10.3%	9.5%	9.0%
% of FP17s Relating to Free Repair or Replacements	75	5,418	1.4%	0.9%	0.7%	0.8%
% of FP17s Relating to Continuations	77	5,418	1.4%	1.1%	1.0%	1.1%
% of Patients satisfied with the dentistry they have received	12	13	92.3%	92.2%	92.1%	91.5%
% of Patients satisfied with the time they had to wait for an appointment	13	13	100.0%	86.5%	88.3%	87.9%



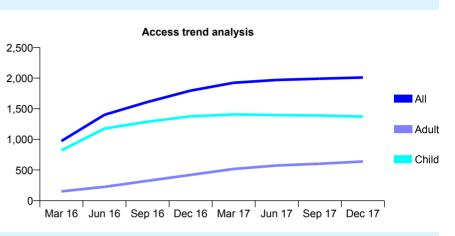
Q66 - Vital Signs At a Glance Contract Report for 178926/0001 - December 2017

Name or company name	Madford Lane Partnership
Contract type name	GDS Contract
Purpose of contract	General
Contract start date	01/12/2015
Contract end date	

17/18 Contracted general activity (UDA)	4,250
Carry forward general activity (UDA)	-26
17/18 Contracted orthodontic activity (UOA)	0
Carry forward orthodontic activity (UOA)	0
Baseline contract value	£108,303.72

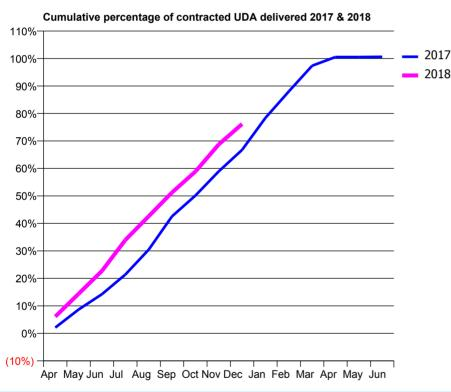
ACCESS*





2017

ACTIVITY



	Adjusted Scheduled Act	ivity (UDA)
Month	2017	2018
April	90	259
May	369	612
June	606	966
July	909	1,444
August	1,294	1,810
September	1,810	2,179
October	2,131	2,502
November	2,504	2,921
December	2,837	3,237
January	3,332	
February	3,740	_
March	4,138	
April	4,273	
May	4,273	
June	4,276	

Q0/12.1.						
	Quantity	Base Number	Contract	AT	Region	England
% of FP17s for the same patient ID Re-attending within 3 months - Children	91	1,848	4.9%	10.1%	11.5%	12.0%
% of FP17s for the same patient ID Re-attending within 3 months - Adults	56	603	9.3%	14.5%	15.8%	15.9%
% of FP17s for the same patient ID Re-attending between 3 & 9 months - Children	1,526	1,848	82.6%	59.2%	60.5%	58.0%
% of FP17s for the same patient ID Re-attending between 3 & 9 months - Adults	409	603	67.8%	50.6%	51.8%	50.5%
% of FP17s for Band 1 Urgent Courses	93	2,352	4.0%	10.3%	9.5%	9.0%
% of FP17s Relating to Free Repair or Replacements	0	2,352	0.0%	0.9%	0.7%	0.8%
% of FP17s Relating to Continuations	0	2,352	0.0%	1.1%	1.0%	1.1%
% of Patients satisfied with the dentistry they have received	2	2	N/A	92.2%	92.1%	91.5%
% of Patients satisfied with the time they had to wait for an appointment	2	2	N/A	86.5%	88.3%	87.9%

^{*} This is based on patients treated on this contract for their most recent course of treatment.
Figures in italics indicate the base number of FP17s or Patient Questionnaire responses are less than 100. N/A is shown where the base number of responses is less than 10 during the period. % is calculated as Quantity/Base number*100



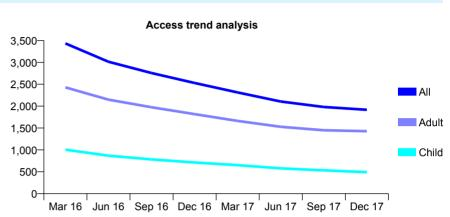
Q66 - Vital Signs At a Glance Contract Report for 179639/0001 - December 2017

Name or company name	Meneage Dental Care Limited
Contract type name	GDS Contract
Purpose of contract	General
Contract start date	31/03/2012
Contract end date	

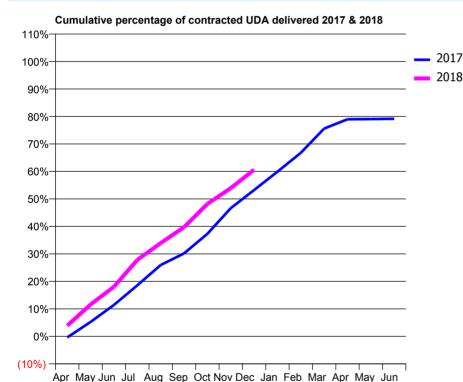
17/18 Contracted general activity (UDA)	7,912
Carry forward general activity (UDA)	0
17/18 Contracted orthodontic activity (UOA)	0
Carry forward orthodontic activity (UOA)	0
Baseline contract value	£207,566.97

ACCESS*





ACTIVITY



	Adjusted Scheduled Act	ivity (UDA)
Month	2017	2018
April	-31	308
May	416	920
June	905	1,429
July	1,470	2,201
August	2,054	2,686
September	2,388	3,142
October	2,953	3,811
November	3,689	4,268
December	4,211	4,797
January	4,740	
February	5,284	
March	5,982	
April	6,249	
May	6,254	
June	6,261	

Q0/12/11						
	Quantity	Base Number	Contract	AT	Region	England
% of FP17s for the same patient ID Re-attending within 3 months - Children	63	682	9.2%	10.1%	11.5%	12.0%
% of FP17s for the same patient ID Re-attending within 3 months - Adults	203	1,625	12.5%	14.5%	15.8%	15.9%
% of FP17s for the same patient ID Re-attending between 3 & 9 months - Children	530	682	77.7%	59.2%	60.5%	58.0%
% of FP17s for the same patient ID Re-attending between 3 & 9 months - Adults	1,104	1,625	67.9%	50.6%	51.8%	50.5%
% of FP17s for Band 1 Urgent Courses	81	2,188	3.7%	10.3%	9.5%	9.0%
% of FP17s Relating to Free Repair or Replacements	35	2,188	1.6%	0.9%	0.7%	0.8%
% of FP17s Relating to Continuations	5	2,188	0.2%	1.1%	1.0%	1.1%
% of Patients satisfied with the dentistry they have received	2	2	N/A	92.2%	92.1%	91.5%
% of Patients satisfied with the time they had to wait for an appointment	2	2	N/A	86.5%	88.3%	87.9%



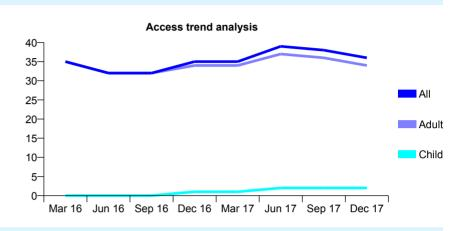
Q66 - Vital Signs At a Glance Contract Report for 179639/0002 - December 2017

Name or company name	Meneage Dental Care Limited
Contract type name	PDS Contract
Purpose of contract	General
Contract start date	31/03/2012
Contract end date	30/03/2022

17/18 Contracted general activity (UDA)	90
Carry forward general activity (UDA)	-2
17/18 Contracted orthodontic activity (UOA)	0
Carry forward orthodontic activity (UOA)	0
Baseline contract value	£5,236.72

ACCESS*

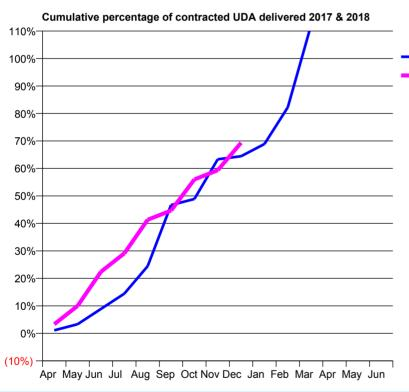
Patients seen in 24 months	Total	Change since previous quarter
Quarter ending December 2016	35	
Quarter ending March 2017	35	\rightarrow
Quarter ending June 2017	39	1
Quarter ending September 2017	38	→
Quarter ending December 2017	36	→
Variance since December 2016	2.9%	1



2017

2018

ACTIVITY



	Adjusted Scheduled Ad	ctivity (UDA)
Month	2017	2018
April	1	3
May	3	9
June	8	20
July	13	26
August	22	37
September	42	40
October	44	50
November	57	53
December	58	62
January	62	
February	74	
March	101	
April	102	
May	102	
June	102	

4071211						
	Quantity	Base Number	Contract	AT	Region	England
% of FP17s for the same patient ID Re-attending within 3 months - Children	0	3	0.0%	10.1%	11.5%	12.0%
% of FP17s for the same patient ID Re-attending within 3 months - Adults	6	42	14.3%	14.5%	15.8%	15.9%
% of FP17s for the same patient ID Re-attending between 3 & 9 months - Children	0	3	0.0%	59.2%	60.5%	58.0%
% of FP17s for the same patient ID Re-attending between 3 & 9 months - Adults	23	42	54.8%	50.6%	51.8%	50.5%
% of FP17s for Band 1 Urgent Courses	2	44	4.5%	10.3%	9.5%	9.0%
% of FP17s Relating to Free Repair or Replacements	0	44	0.0%	0.9%	0.7%	0.8%
% of FP17s Relating to Continuations	0	44	0.0%	1.1%	1.0%	1.1%
% of Patients satisfied with the dentistry they have received	0	0	N/A	92.2%	92.1%	91.5%
% of Patients satisfied with the time they had to wait for an appointment	0	0	N/A	86.5%	88.3%	87.9%

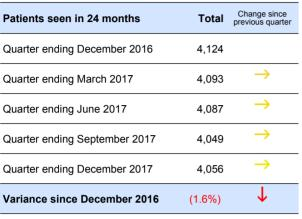


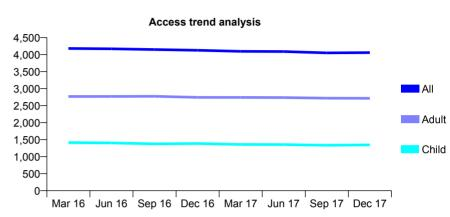
Q66 - Vital Signs At a Glance Contract Report for 180238/0001 - December 2017

Name or company name	Courtenay Dental Ltd
Contract type name	GDS Contract
Purpose of contract	General
Contract start date	01/04/2013
Contract end date	

17/18 Contracted general activity (UDA)	12,006
Carry forward general activity (UDA)	275
17/18 Contracted orthodontic activity (UOA)	0
Carry forward orthodontic activity (UOA)	0
Baseline contract value	£264.020.61

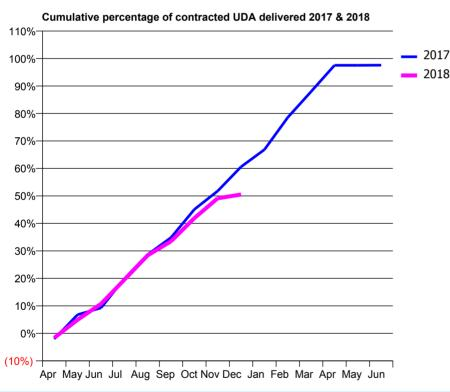
ACCESS*





2017

ACTIVITY



	Adjusted Scheduled Act	tivity (UDA)
Month	2017	2018
April	-247	-198
May	817	594
June	1,113	1,287
July	2,385	2,340
August	3,443	3,407
September	4,186	4,021
October	5,414	5,034
November	6,219	5,900
December	7,276	6,065
January	8,025	
February	9,434	
March	10,564	
April	11,709	
May	11,708	
June	11,714	

40712111						
	Quantity	Base Number	Contract	AT	Region	England
% of FP17s for the same patient ID Re-attending within 3 months - Children	102	1,537	6.6%	10.1%	11.5%	12.0%
% of FP17s for the same patient ID Re-attending within 3 months - Adults	325	2,610	12.5%	14.5%	15.8%	15.9%
% of FP17s for the same patient ID Re-attending between 3 & 9 months - Children	1,022	1,537	66.5%	59.2%	60.5%	58.0%
% of FP17s for the same patient ID Re-attending between 3 & 9 months - Adults	1,568	2,610	60.1%	50.6%	51.8%	50.5%
% of FP17s for Band 1 Urgent Courses	211	3,624	5.8%	10.3%	9.5%	9.0%
% of FP17s Relating to Free Repair or Replacements	12	3,624	0.3%	0.9%	0.7%	0.8%
% of FP17s Relating to Continuations	38	3,624	1.0%	1.1%	1.0%	1.1%
% of Patients satisfied with the dentistry they have received	7	10	70.0%	92.2%	92.1%	91.5%
% of Patients satisfied with the time they had to wait for an appointment	8	10	80.0%	86.5%	88.3%	87.9%

^{*} This is based on patients treated on this contract for their most recent course of treatment.
Figures in italics indicate the base number of FP17s or Patient Questionnaire responses are less than 100. N/A is shown where the base number of responses is less than 10 during the period. % is calculated as Quantity/Base number*100



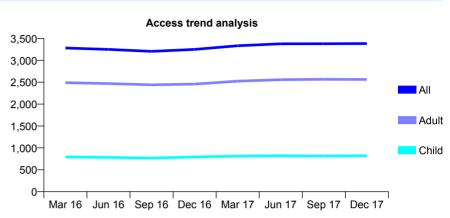
Q66 - Vital Signs At a Glance Contract Report for 181781/0001 - December 2017

Name or company name	Matford Dental Clinic Limited
Contract type name	GDS Contract
Purpose of contract	General
Contract start date	01/02/2010
Contract end date	

17/18 Contracted general activity (UDA)	10,500
Carry forward general activity (UDA)	51
17/18 Contracted orthodontic activity (UOA)	0
Carry forward orthodontic activity (UOA)	0
Baseline contract value	£333,827.02

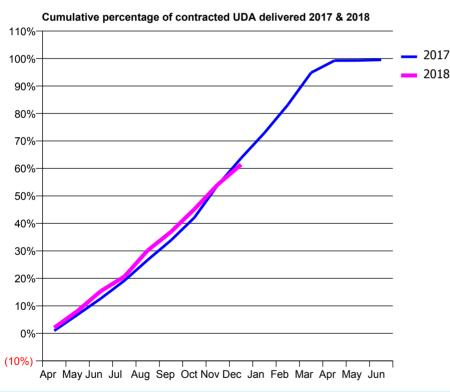
ACCESS*





2017

ACTIVITY



Adjusted Scheduled Activity (UDA)			
Month	2017	2018	
April	102	217	
May	716	861	
June	1,337	1,619	
July	2,011	2,171	
August	2,803	3,169	
September	3,557	3,879	
October	4,423	4,744	
November	5,663	5,684	
December	6,693	6,448	
January	7,658		
February	8,727	_	
March	9,958		
April	10,419		
May	10,424		
June	10,449		

Q0/12.1.						
	Quantity	Base Number	Contract	AT	Region	England
% of FP17s for the same patient ID Re-attending within 3 months - Children	92	924	10.0%	10.1%	11.5%	12.0%
% of FP17s for the same patient ID Re-attending within 3 months - Adults	488	3,175	15.4%	14.5%	15.8%	15.9%
% of FP17s for the same patient ID Re-attending between 3 & 9 months - Children	610	924	66.0%	59.2%	60.5%	58.0%
% of FP17s for the same patient ID Re-attending between 3 & 9 months - Adults	2,087	3,175	65.7%	50.6%	51.8%	50.5%
% of FP17s for Band 1 Urgent Courses	181	3,524	5.1%	10.3%	9.5%	9.0%
% of FP17s Relating to Free Repair or Replacements	36	3,524	1.0%	0.9%	0.7%	0.8%
% of FP17s Relating to Continuations	29	3,524	0.8%	1.1%	1.0%	1.1%
% of Patients satisfied with the dentistry they have received	5	8	N/A	92.2%	92.1%	91.5%
% of Patients satisfied with the time they had to wait for an appointment	6	8	N/A	86.5%	88.3%	87.9%

^{*} This is based on patients treated on this contract for their most recent course of treatment.
Figures in italics indicate the base number of FP17s or Patient Questionnaire responses are less than 100. N/A is shown where the base number of responses is less than 10 during the period. % is calculated as Quantity/Base number*100



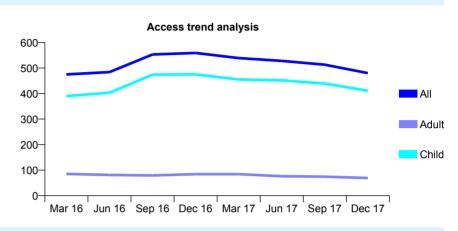
Q66 - Vital Signs At a Glance Contract Report for 185981/0001 - December 2017

Name or company name	Clark House Dental Surgeries Limited
Contract type name	GDS Contract
Purpose of contract	General
Contract start date	01/03/2012
Contract end date	

17/18 Contracted general activity (UDA)	850
Carry forward general activity (UDA)	-17
17/18 Contracted orthodontic activity (UOA)	0
Carry forward orthodontic activity (UOA)	0
Baseline contract value	£19.748.67

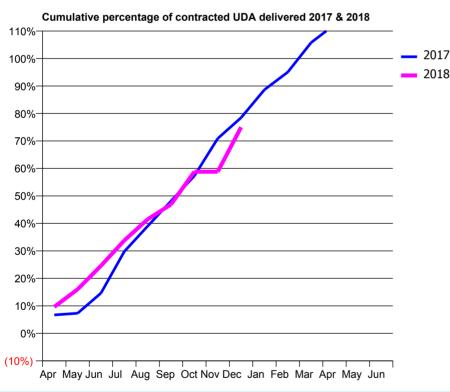
ACCESS*

Patients seen in 24 months	Total	Change since previous quarter
Quarter ending December 2016	559	
Quarter ending March 2017	539	1
Quarter ending June 2017	528	→
Quarter ending September 2017	513	→
Quarter ending December 2017	480	→
Variance since December 2016	(14.1%)	\



2017

ACTIVITY



Adjusted Scheduled Activity (UDA)			
Month	2017	2018	
April	57	82	
May	62	136	
June	124	209	
July	253	287	
August	332	353	
September	409	399	
October	487	500	
November	603	500	
December	667	637	
January	753		
February	808		
March	899		
April	954		
May	958		
June	958		

4071211						
	Quantity	Base Number	Contract	AT	Region	England
% of FP17s for the same patient ID Re-attending within 3 months - Children	35	521	6.7%	10.1%	11.5%	12.0%
% of FP17s for the same patient ID Re-attending within 3 months - Adults	1	10	10.0%	14.5%	15.8%	15.9%
% of FP17s for the same patient ID Re-attending between 3 & 9 months - Children	379	521	72.7%	59.2%	60.5%	58.0%
% of FP17s for the same patient ID Re-attending between 3 & 9 months - Adults	7	10	70.0%	50.6%	51.8%	50.5%
% of FP17s for Band 1 Urgent Courses	12	482	2.5%	10.3%	9.5%	9.0%
% of FP17s Relating to Free Repair or Replacements	0	482	0.0%	0.9%	0.7%	0.8%
% of FP17s Relating to Continuations	0	482	0.0%	1.1%	1.0%	1.1%
% of Patients satisfied with the dentistry they have received	0	0	N/A	92.2%	92.1%	91.5%
% of Patients satisfied with the time they had to wait for an appointment	0	0	N/A	86.5%	88.3%	87.9%

^{*} This is based on patients treated on this contract for their most recent course of treatment.
Figures in italics indicate the base number of FP17s or Patient Questionnaire responses are less than 100. N/A is shown where the base number of responses is less than 10 during the period. % is calculated as Quantity/Base number*100



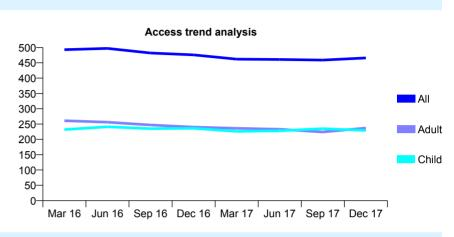
Q66 - Vital Signs At a Glance Contract Report for 186783/0001 - December 2017

Name or company name	The Smile Dispensary
Contract type name	GDS Contract
Purpose of contract	General
Contract start date	01/04/2011
Contract end date	_

17/18 Contracted general activity (UDA)	1,300
Carry forward general activity (UDA)	0
17/18 Contracted orthodontic activity (UOA)	0
Carry forward orthodontic activity (UOA)	0
Baseline contract value	£29,112.62

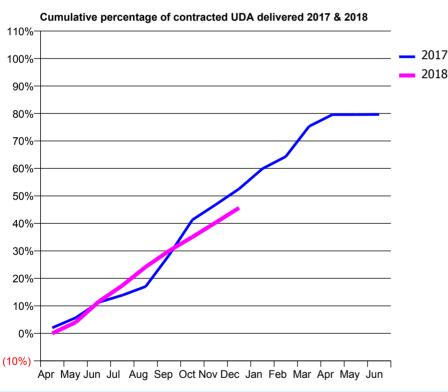
ACCESS*

Patients seen in 24 months	Total	Change since previous quarter
Quarter ending December 2016	476	
Quarter ending March 2017	462	1
Quarter ending June 2017	461	\rightarrow
Quarter ending September 2017	459	\rightarrow
Quarter ending December 2017	466	\rightarrow
Variance since December 2016	(2.1%)	\



2017

ACTIVITY



Adjusted Scheduled Activity (UDA			
Month	2017	2018	
April	26	0	
May	74	52	
June	147	151	
July	180	226	
August	222	314	
September	370	390	
October	537	456	
November	609	524	
December	683	594	
January	779		
February	836		
March	979		
April	1,035		
May	1,035		
June	1,036		

Q0/12.1.						
	Quantity	Base Number	Contract	AT	Region	England
% of FP17s for the same patient ID Re-attending within 3 months - Children	3	268	1.1%	10.1%	11.5%	12.0%
% of FP17s for the same patient ID Re-attending within 3 months - Adults	13	212	6.1%	14.5%	15.8%	15.9%
% of FP17s for the same patient ID Re-attending between 3 & 9 months - Children	188	268	70.1%	59.2%	60.5%	58.0%
% of FP17s for the same patient ID Re-attending between 3 & 9 months - Adults	136	212	64.2%	50.6%	51.8%	50.5%
% of FP17s for Band 1 Urgent Courses	18	444	4.1%	10.3%	9.5%	9.0%
% of FP17s Relating to Free Repair or Replacements	0	444	0.0%	0.9%	0.7%	0.8%
% of FP17s Relating to Continuations	0	444	0.0%	1.1%	1.0%	1.1%
% of Patients satisfied with the dentistry they have received	1	1	N/A	92.2%	92.1%	91.5%
% of Patients satisfied with the time they had to wait for an appointment	1	1	N/A	86.5%	88.3%	87.9%

^{*} This is based on patients treated on this contract for their most recent course of treatment.
Figures in italics indicate the base number of FP17s or Patient Questionnaire responses are less than 100. N/A is shown where the base number of responses is less than 10 during the period. % is calculated as Quantity/Base number*100



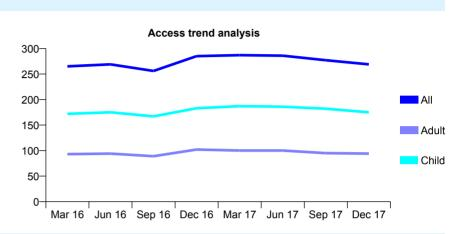
Q66 - Vital Signs At a Glance Contract Report for 187569/0001 - December 2017

Name or company name	Smile for Life Ltd
Contract type name	GDS Contract
Purpose of contract	General
Contract start date	01/01/2007
Contract end date	_

17/18 Contracted general activity (UDA)	485
Carry forward general activity (UDA)	-6
17/18 Contracted orthodontic activity (UOA)	0
Carry forward orthodontic activity (UOA)	0
Baseline contract value	£11,598.30

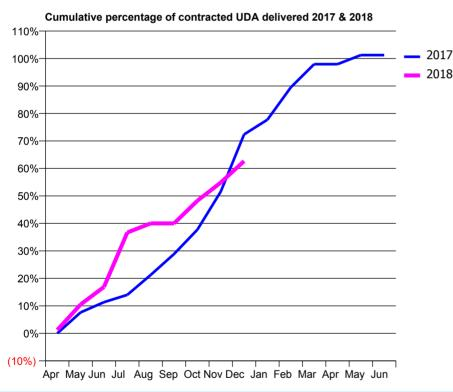
ACCESS*

Patients seen in 24 months	Total	Change since previous quarter
Quarter ending December 2016	285	
Quarter ending March 2017	287	\rightarrow
Quarter ending June 2017	286	\rightarrow
Quarter ending September 2017	277	1
Quarter ending December 2017	269	\
Variance since December 2016	(5.6%)	1



2017

ACTIVITY



Adjusted Scheduled Activity (UDA)				
Month	2017	2018		
April	0	6		
May	37	51		
June	55	82		
July	68	178		
August	103	194		
September	140	194		
October	183	234		
November	250	266		
December	351	304		
January	377			
February	434			
March	475			
April	475			
May	491			
June	491			

Q0/12/11						
	Quantity	Base Number	Contract	AT	Region	England
% of FP17s for the same patient ID Re-attending within 3 months - Children	10	174	5.7%	10.1%	11.5%	12.0%
% of FP17s for the same patient ID Re-attending within 3 months - Adults	2	42	4.8%	14.5%	15.8%	15.9%
% of FP17s for the same patient ID Re-attending between 3 & 9 months - Children	107	174	61.5%	59.2%	60.5%	58.0%
% of FP17s for the same patient ID Re-attending between 3 & 9 months - Adults	26	42	61.9%	50.6%	51.8%	50.5%
% of FP17s for Band 1 Urgent Courses	0	205	0.0%	10.3%	9.5%	9.0%
% of FP17s Relating to Free Repair or Replacements	0	205	0.0%	0.9%	0.7%	0.8%
% of FP17s Relating to Continuations	0	205	0.0%	1.1%	1.0%	1.1%
% of Patients satisfied with the dentistry they have received	1	1	N/A	92.2%	92.1%	91.5%
% of Patients satisfied with the time they had to wait for an appointment	1	1	N/A	86.5%	88.3%	87.9%

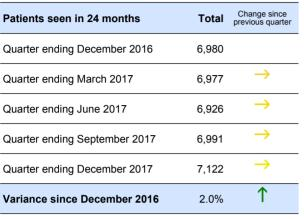


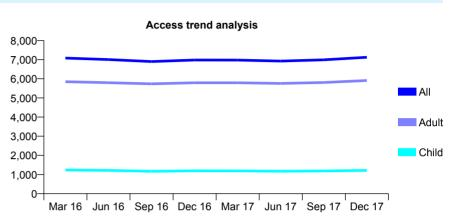
Q66 - Vital Signs At a Glance Contract Report for 189472/0001 - December 2017

Name or company name	St Leonard's Dental Practice Ltd
Contract type name	GDS Contract
Purpose of contract	General
Contract start date	01/08/2009
Contract end date	

17/18 Contracted general activity (UDA)	23,973
Carry forward general activity (UDA)	-439
17/18 Contracted orthodontic activity (UOA)	0
Carry forward orthodontic activity (UOA)	0
Baseline contract value	£753.631.56

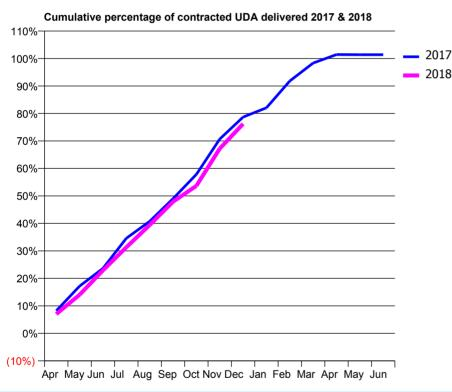
ACCESS*





2017

ACTIVITY



	Adjusted Scheduled Ac	tivity (UDA)
Month	2017	2018
April	1,803	1,677
May	3,777	3,372
June	5,195	5,493
July	7,599	7,508
August	8,957	9,449
September	10,769	11,478
October	12,709	12,865
November	15,529	16,110
December	17,290	18,267
January	18,032	
February	20,172	_
March	21,607	
April	22,287	
May	22,274	
June	22,274	-

40712111						
	Quantity	Base Number	Contract	AT	Region	England
% of FP17s for the same patient ID Re-attending within 3 months - Children	81	1,547	5.2%	10.1%	11.5%	12.0%
% of FP17s for the same patient ID Re-attending within 3 months - Adults	1,044	7,697	13.6%	14.5%	15.8%	15.9%
% of FP17s for the same patient ID Re-attending between 3 & 9 months - Children	1,069	1,547	69.1%	59.2%	60.5%	58.0%
% of FP17s for the same patient ID Re-attending between 3 & 9 months - Adults	4,708	7,697	61.2%	50.6%	51.8%	50.5%
% of FP17s for Band 1 Urgent Courses	790	8,958	8.8%	10.3%	9.5%	9.0%
% of FP17s Relating to Free Repair or Replacements	38	8,958	0.4%	0.9%	0.7%	0.8%
% of FP17s Relating to Continuations	40	8,958	0.4%	1.1%	1.0%	1.1%
% of Patients satisfied with the dentistry they have received	18	20	90.0%	92.2%	92.1%	91.5%
% of Patients satisfied with the time they had to wait for an appointment	16	20	80.0%	86.5%	88.3%	87.9%

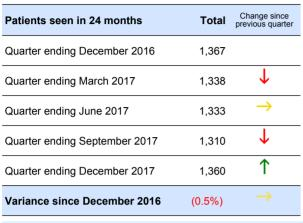


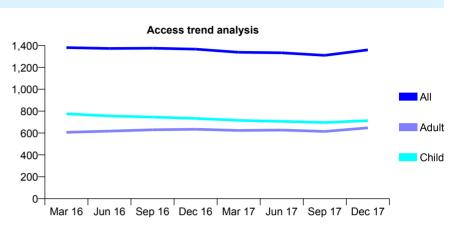
Q66 - Vital Signs At a Glance Contract Report for 189731/0001 - December 2017

Name or company name	Spicer Road Dental Practice Ltd
Contract type name	GDS Contract
Purpose of contract	General
Contract start date	01/01/2013
Contract end date	_

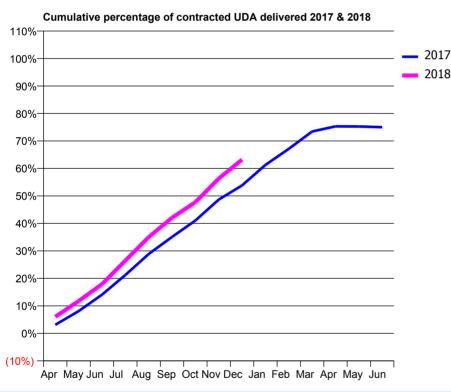
17/18 Contracted general activity (UDA)	4,200
Carry forward general activity (UDA)	0
17/18 Contracted orthodontic activity (UOA)	0
Carry forward orthodontic activity (UOA)	0
Baseline contract value	£101,474.95

ACCESS*





ACTIVITY



	Adjusted Scheduled Act	tivity (UDA)
Month	2017	2018
April	131	253
May	340	494
June	590	752
July	892	1,112
August	1,213	1,470
September	1,473	1,767
October	1,724	2,004
November	2,044	2,365
December	2,261	2,656
January	2,574	
February	2,820	
March	3,084	
April	3,163	
May	3,161	
June	3,150	

40712111						
	Quantity	Base Number	Contract	AT	Region	England
% of FP17s for the same patient ID Re-attending within 3 months - Children	78	938	8.3%	10.1%	11.5%	12.0%
% of FP17s for the same patient ID Re-attending within 3 months - Adults	122	721	16.9%	14.5%	15.8%	15.9%
% of FP17s for the same patient ID Re-attending between 3 & 9 months - Children	615	938	65.6%	59.2%	60.5%	58.0%
% of FP17s for the same patient ID Re-attending between 3 & 9 months - Adults	404	721	56.0%	50.6%	51.8%	50.5%
% of FP17s for Band 1 Urgent Courses	113	1,597	7.1%	10.3%	9.5%	9.0%
% of FP17s Relating to Free Repair or Replacements	14	1,597	0.9%	0.9%	0.7%	0.8%
% of FP17s Relating to Continuations	2	1,597	0.1%	1.1%	1.0%	1.1%
% of Patients satisfied with the dentistry they have received	2	2	N/A	92.2%	92.1%	91.5%
% of Patients satisfied with the time they had to wait for an appointment	2	2	N/A	86.5%	88.3%	87.9%

^{*} This is based on patients treated on this contract for their most recent course of treatment.
Figures in italics indicate the base number of FP17s or Patient Questionnaire responses are less than 100. N/A is shown where the base number of responses is less than 10 during the period. % is calculated as Quantity/Base number*100

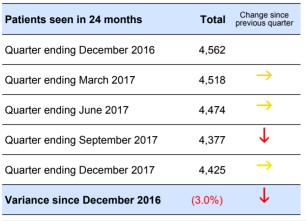


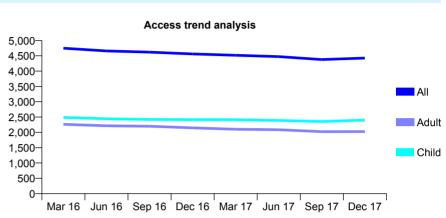
Q66 - Vital Signs At a Glance Contract Report for 191078/0001 - December 2017

Name or company name	Lynbridge House NHS Dental Practice
Contract type name	GDS Contract
Purpose of contract	General
Contract start date	01/04/2006
Contract end date	

17/18 Contracted general activity (UDA)	12,250
Carry forward general activity (UDA)	0
17/18 Contracted orthodontic activity (UOA)	0
Carry forward orthodontic activity (UOA)	0
Baseline contract value	£292,454.58

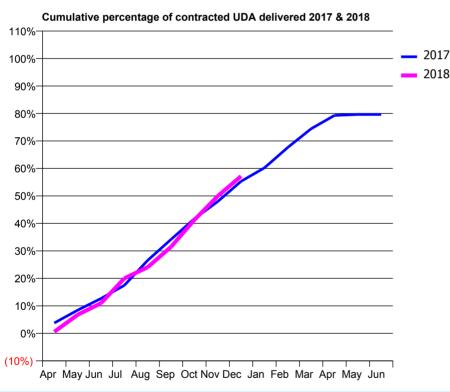
ACCESS*





2017

ACTIVITY



	Adjusted Scheduled Activity (UDA)			
Month	2017	2018		
April	464	70		
May	1,033	829		
June	1,553	1,342		
July	2,140	2,452		
August	3,253	2,947		
September	4,188	3,853		
October	5,107	5,056		
November	5,876	6,120		
December	6,775	7,006		
January	7,378			
February	8,287			
March	9,118			
April	9,713			
May	9,754			
June	9,755			

Q0/12.1.						
	Quantity	Base Number	Contract	AT	Region	England
% of FP17s for the same patient ID Re-attending within 3 months - Children	176	2,281	7.7%	10.1%	11.5%	12.0%
% of FP17s for the same patient ID Re-attending within 3 months - Adults	473	1,869	25.3%	14.5%	15.8%	15.9%
% of FP17s for the same patient ID Re-attending between 3 & 9 months - Children	1,039	2,281	45.6%	59.2%	60.5%	58.0%
% of FP17s for the same patient ID Re-attending between 3 & 9 months - Adults	773	1,869	41.4%	50.6%	51.8%	50.5%
% of FP17s for Band 1 Urgent Courses	455	3,440	13.2%	10.3%	9.5%	9.0%
% of FP17s Relating to Free Repair or Replacements	1	3,440	0.0%	0.9%	0.7%	0.8%
% of FP17s Relating to Continuations	25	3,440	0.7%	1.1%	1.0%	1.1%
% of Patients satisfied with the dentistry they have received	4	4	N/A	92.2%	92.1%	91.5%
% of Patients satisfied with the time they had to wait for an appointment	4	4	N/A	86.5%	88.3%	87.9%

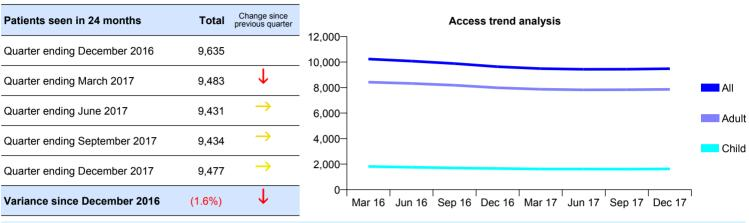


Q66 - Vital Signs At a Glance Contract Report for 193305/0001 - December 2017

Name or company name	HONITON DENTAL CENTRE
Contract type name	GDS Contract
Purpose of contract	General and Orthodontic
Contract start date	01/09/2009
Contract end date	

17/18 Contracted general activity (UDA)	34,432
Carry forward general activity (UDA)	966
17/18 Contracted orthodontic activity (UOA)	0
Carry forward orthodontic activity (UOA)	0
Baseline contract value	£1,120,960.86

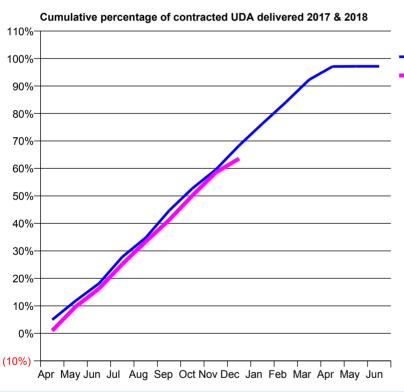
ACCESS*



2017

2018

ACTIVITY



	Adjusted Scheduled Act	tivity (UDA)
Month	2017	2018
April	1,706	348
May	4,085	3,350
June	6,243	5,594
July	9,578	8,681
August	11,977	11,481
September	15,365	14,190
October	18,157	17,264
November	20,506	20,150
December	23,532	21,891
January	26,271	
February	28,944	_
March	31,773	
April	33,428	
May	33,448	
June	33,453	

4071211						
	Quantity	Base Number	Contract	AT	Region	England
% of FP17s for the same patient ID Re-attending within 3 months - Children	108	2,027	5.3%	10.1%	11.5%	12.0%
% of FP17s for the same patient ID Re-attending within 3 months - Adults	1,693	9,701	17.5%	14.5%	15.8%	15.9%
% of FP17s for the same patient ID Re-attending between 3 & 9 months - Children	1,474	2,027	72.7%	59.2%	60.5%	58.0%
% of FP17s for the same patient ID Re-attending between 3 & 9 months - Adults	5,633	9,701	58.1%	50.6%	51.8%	50.5%
% of FP17s for Band 1 Urgent Courses	785	10,953	7.2%	10.3%	9.5%	9.0%
% of FP17s Relating to Free Repair or Replacements	91	10,953	0.8%	0.9%	0.7%	0.8%
% of FP17s Relating to Continuations	159	10,953	1.5%	1.1%	1.0%	1.1%
% of Patients satisfied with the dentistry they have received	26	26	100.0%	92.2%	92.1%	91.5%
% of Patients satisfied with the time they had to wait for an appointment	25	26	96.2%	86.5%	88.3%	87.9%

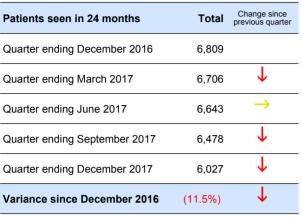


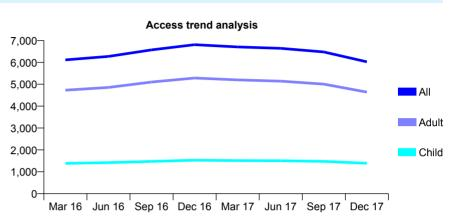
Q66 - Vital Signs At a Glance Contract Report for 194921/0001 - December 2017

Name or company name	The Harbour Way Partnership
Contract type name	GDS Contract
Purpose of contract	General and Orthodontic
Contract start date	01/02/2014
Contract end date	

17/18 Contracted general activity (UDA)	20,000
Carry forward general activity (UDA)	164
17/18 Contracted orthodontic activity (UOA)	0
Carry forward orthodontic activity (UOA)	0
Baseline contract value	£448,267.57

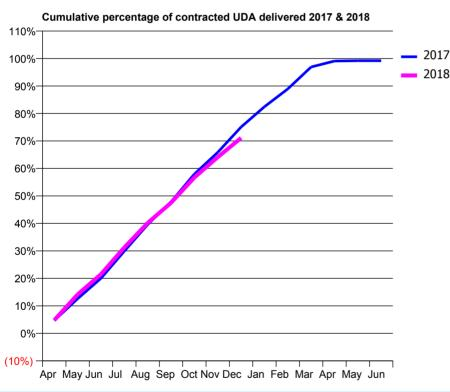
ACCESS*





2017

ACTIVITY



	Adjusted Scheduled Act	tivity (UDA)
Month	2017	2018
April	937	958
May	2,522	2,834
June	4,007	4,303
July	5,983	6,247
August	7,915	8,033
September	9,567	9,499
October	11,594	11,338
November	13,169	12,819
December	15,013	14,217
January	16,489	
February	17,787	
March	19,382	
April	19,816	
May	19,836	
June	19,836	

4071211						
	Quantity	Base Number	Contract	AT	Region	England
% of FP17s for the same patient ID Re-attending within 3 months - Children	128	1,629	7.9%	10.1%	11.5%	12.0%
% of FP17s for the same patient ID Re-attending within 3 months - Adults	1,161	5,636	20.6%	14.5%	15.8%	15.9%
% of FP17s for the same patient ID Re-attending between 3 & 9 months - Children	1,003	1,629	61.6%	59.2%	60.5%	58.0%
% of FP17s for the same patient ID Re-attending between 3 & 9 months - Adults	3,236	5,636	57.4%	50.6%	51.8%	50.5%
% of FP17s for Band 1 Urgent Courses	739	7,036	10.5%	10.3%	9.5%	9.0%
% of FP17s Relating to Free Repair or Replacements	135	7,036	1.9%	0.9%	0.7%	0.8%
% of FP17s Relating to Continuations	234	7,036	3.3%	1.1%	1.0%	1.1%
% of Patients satisfied with the dentistry they have received	15	16	93.8%	92.2%	92.1%	91.5%
% of Patients satisfied with the time they had to wait for an appointment	14	16	87.5%	86.5%	88.3%	87.9%

^{*} This is based on patients treated on this contract for their most recent course of treatment.
Figures in italics indicate the base number of FP17s or Patient Questionnaire responses are less than 100. N/A is shown where the base number of responses is less than 10 during the period. % is calculated as Quantity/Base number*100



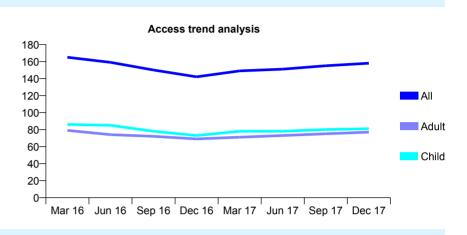
Q66 - Vital Signs At a Glance Contract Report for 195715/0001 - December 2017

Name or company name	Tor Lodge Dental Partnership
Contract type name	GDS Contract
Purpose of contract	General and Orthodontic
Contract start date	15/11/2013
Contract end date	

17/18 Contracted general activity (UDA)	465
Carry forward general activity (UDA)	-3
17/18 Contracted orthodontic activity (UOA)	600
Carry forward orthodontic activity (UOA)	6
Baseline contract value	£54,235.27

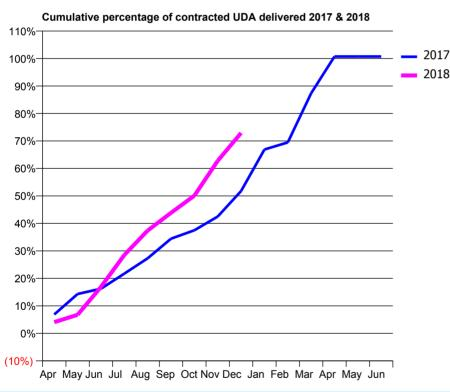
ACCESS*

Patients seen in 24 months	Total	Change since previous quarter
Quarter ending December 2016	142	
Quarter ending March 2017	149	1
Quarter ending June 2017	151	\rightarrow
Quarter ending September 2017	155	1
Quarter ending December 2017	158	\rightarrow
Variance since December 2016	11.3%	1



2017

ACTIVITY



Adjusted Scheduled Activi	ty (UDA)
2017	2018
32	19
67	31
76	79
101	133
127	174
160	204
174	233
198	292
241	339
311	
323	_
406	
468	
468	
468	
	2017 32 67 76 101 127 160 174 198 241 311 323 406 468 468

Q0712111						
	Quantity	Base Number	Contract	AT	Region	England
% of FP17s for the same patient ID Re-attending within 3 months - Children	24	180	13.3%	10.1%	11.5%	12.0%
% of FP17s for the same patient ID Re-attending within 3 months - Adults	12	87	13.8%	14.5%	15.8%	15.9%
% of FP17s for the same patient ID Re-attending between 3 & 9 months - Children	69	180	38.3%	59.2%	60.5%	58.0%
% of FP17s for the same patient ID Re-attending between 3 & 9 months - Adults	54	87	62.1%	50.6%	51.8%	50.5%
% of FP17s for Band 1 Urgent Courses	5	152	3.3%	10.3%	9.5%	9.0%
% of FP17s Relating to Free Repair or Replacements	0	152	0.0%	0.9%	0.7%	0.8%
% of FP17s Relating to Continuations	0	152	0.0%	1.1%	1.0%	1.1%
% of Patients satisfied with the dentistry they have received	0	0	N/A	92.2%	92.1%	91.5%
% of Patients satisfied with the time they had to wait for an appointment	0	0	N/A	86.5%	88.3%	87.9%



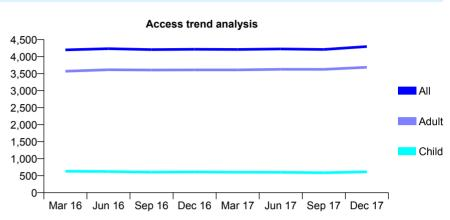
Q66 - Vital Signs At a Glance Contract Report for 196002/0001 - December 2017

Name or company name	Ingrid Cubbon Dental surgery (SW) Limited
Contract type name	GDS Contract
Purpose of contract	General
Contract start date	01/12/2012
Contract end date	

17/18 Contracted general activity (UDA)	15,021
Carry forward general activity (UDA)	-238
17/18 Contracted orthodontic activity (UOA)	0
Carry forward orthodontic activity (UOA)	0
Baseline contract value	£347,419.06

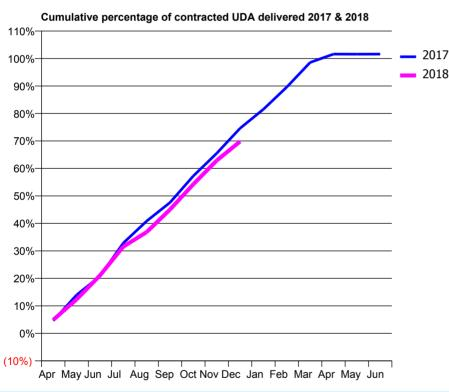
ACCESS*





2017

ACTIVITY



	Adjusted Scheduled Ad	tivity (UDA)
Month	2017	2018
April	694	738
May	2,099	1,859
June	3,124	3,167
July	4,936	4,741
August	6,135	5,534
September	7,148	6,769
October	8,605	8,152
November	9,839	9,445
December	11,208	10,485
January	12,246	
February	13,460	_
March	14,804	
April	15,259	
May	15,258	
June	15,259	

Q0/12/1						
	Quantity	Base Number	Contract	AT	Region	England
% of FP17s for the same patient ID Re-attending within 3 months - Children	34	699	4.9%	10.1%	11.5%	12.0%
% of FP17s for the same patient ID Re-attending within 3 months - Adults	667	4,861	13.7%	14.5%	15.8%	15.9%
% of FP17s for the same patient ID Re-attending between 3 & 9 months - Children	499	699	71.4%	59.2%	60.5%	58.0%
% of FP17s for the same patient ID Re-attending between 3 & 9 months - Adults	3,391	4,861	69.8%	50.6%	51.8%	50.5%
% of FP17s for Band 1 Urgent Courses	284	5,305	5.4%	10.3%	9.5%	9.0%
% of FP17s Relating to Free Repair or Replacements	36	5,305	0.7%	0.9%	0.7%	0.8%
% of FP17s Relating to Continuations	57	5,305	1.1%	1.1%	1.0%	1.1%
% of Patients satisfied with the dentistry they have received	15	15	100.0%	92.2%	92.1%	91.5%
% of Patients satisfied with the time they had to wait for an appointment	14	15	93.3%	86.5%	88.3%	87.9%



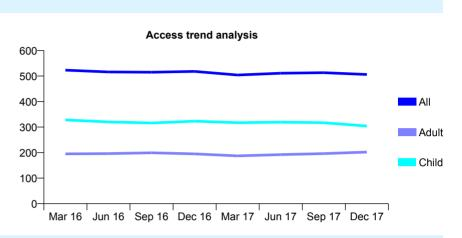
Q66 - Vital Signs At a Glance Contract Report for 196045/0001 - December 2017

Name or company name	Millbrook Villas Limited
Contract type name	GDS Contract
Purpose of contract	General
Contract start date	01/05/2013
Contract end date	

17/18 Contracted general activity (UDA)	1,100
Carry forward general activity (UDA)	0
17/18 Contracted orthodontic activity (UOA)	0
Carry forward orthodontic activity (UOA)	0
Baseline contract value	£27,764.53

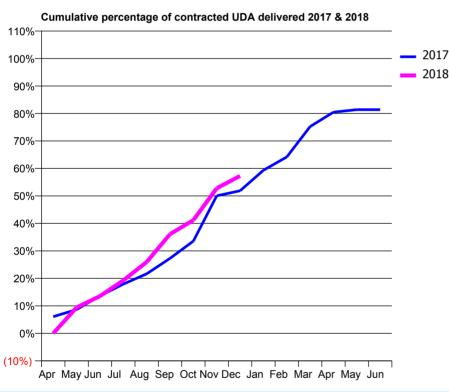
ACCESS*

Patients seen in 24 months	Total	Change since previous quarter
Quarter ending December 2016	518	
Quarter ending March 2017	504	1
Quarter ending June 2017	511	\rightarrow
Quarter ending September 2017	513	\rightarrow
Quarter ending December 2017	506	1
Variance since December 2016	(2.3%)	1



2017

ACTIVITY



Adjusted Scheduled Activity (UDA)				
Month	2017	2018		
April	67	0		
May	95	104		
June	150	149		
July	197	212		
August	238	285		
September	300	397		
October	369	453		
November	551	581		
December	571	630		
January	653			
February	706			
March	828			
April	885			
May	895			
June	895			

COALITI						
	Quantity	Base Number	Contract	AT	Region	England
% of FP17s for the same patient ID Re-attending within 3 months - Children	20	432	4.6%	10.1%	11.5%	12.0%
% of FP17s for the same patient ID Re-attending within 3 months - Adults	14	151	9.3%	14.5%	15.8%	15.9%
% of FP17s for the same patient ID Re-attending between 3 & 9 months - Children	322	432	74.5%	59.2%	60.5%	58.0%
% of FP17s for the same patient ID Re-attending between 3 & 9 months - Adults	80	151	53.0%	50.6%	51.8%	50.5%
% of FP17s for Band 1 Urgent Courses	21	522	4.0%	10.3%	9.5%	9.0%
% of FP17s Relating to Free Repair or Replacements	0	522	0.0%	0.9%	0.7%	0.8%
% of FP17s Relating to Continuations	0	522	0.0%	1.1%	1.0%	1.1%
% of Patients satisfied with the dentistry they have received	0	0	N/A	92.2%	92.1%	91.5%
% of Patients satisfied with the time they had to wait for an appointment	0	0	N/A	86.5%	88.3%	87.9%

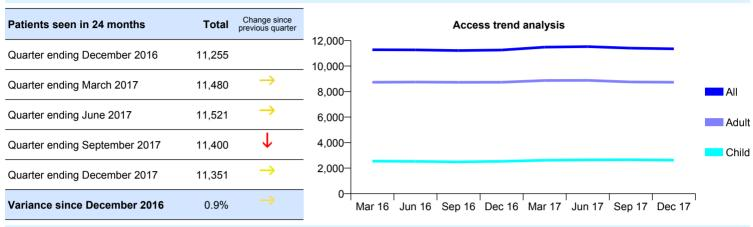


Q66 - Vital Signs At a Glance Contract Report for 196053/0001 - December 2017

Name or company name	Truro Dental Health
Contract type name	GDS Contract
Purpose of contract	General
Contract start date	01/02/2007
Contract end date	

17/18 Contracted general activity (UDA)	29,737
Carry forward general activity (UDA)	0
17/18 Contracted orthodontic activity (UOA)	0
Carry forward orthodontic activity (UOA)	0
Baseline contract value	£780,133.81

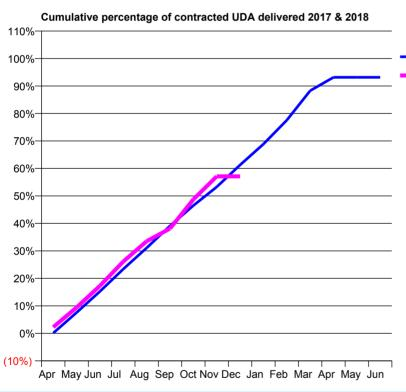
ACCESS*



2017

2018

ACTIVITY



	Adjusted Scheduled Ac	tivity (UDA)
Month	2017	2018
April	30	675
May	2,255	2,810
June	4,544	5,146
July	6,959	7,776
August	9,247	9,967
September	11,626	11,338
October	13,830	14,497
November	15,841	16,983
December	18,219	16,983
January	20,473	
February	23,062	
March	26,251	
April	27,702	
May	27,699	
June	27,701	

40712111						
	Quantity	Base Number	Contract	AT	Region	England
% of FP17s for the same patient ID Re-attending within 3 months - Children	162	2,604	6.2%	10.1%	11.5%	12.0%
% of FP17s for the same patient ID Re-attending within 3 months - Adults	1,184	8,361	14.2%	14.5%	15.8%	15.9%
% of FP17s for the same patient ID Re-attending between 3 & 9 months - Children	1,506	2,604	57.8%	59.2%	60.5%	58.0%
% of FP17s for the same patient ID Re-attending between 3 & 9 months - Adults	4,648	8,361	55.6%	50.6%	51.8%	50.5%
% of FP17s for Band 1 Urgent Courses	871	9,636	9.0%	10.3%	9.5%	9.0%
% of FP17s Relating to Free Repair or Replacements	165	9,636	1.7%	0.9%	0.7%	0.8%
% of FP17s Relating to Continuations	120	9,636	1.2%	1.1%	1.0%	1.1%
% of Patients satisfied with the dentistry they have received	13	15	86.7%	92.2%	92.1%	91.5%
% of Patients satisfied with the time they had to wait for an appointment	15	15	100.0%	86.5%	88.3%	87.9%

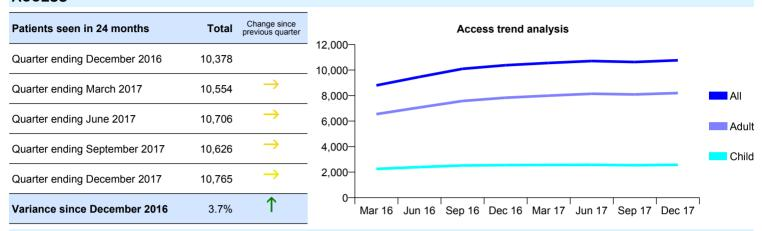


Q66 - Vital Signs At a Glance Contract Report for 196460/0001 - December 2017

Name or company name	The Windsor Place Partnership
Contract type name	GDS Contract
Purpose of contract	General
Contract start date	01/12/2014
Contract end date	

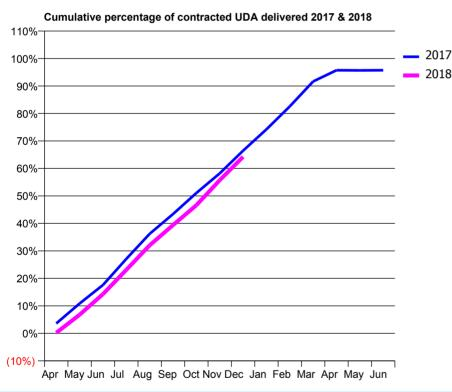
17/18 Contracted general activity (UDA)	34,038
Carry forward general activity (UDA)	1,193
17/18 Contracted orthodontic activity (UOA)	0
Carry forward orthodontic activity (UOA)	0
Baseline contract value	£930,041.61

ACCESS*



2017

ACTIVITY



	Adjusted Scheduled Ac	tivity (UDA)
Month	2017	2018
April	1,229	71
May	3,698	2,307
June	5,989	4,857
July	9,225	7,869
August	12,327	10,911
September	14,776	13,413
October	17,386	15,872
November	19,809	18,965
December	22,620	21,859
January	25,267	
February	28,102	
March	31,195	
April	32,578	
May	32,567	
June	32,578	

COALITI						
	Quantity	Base Number	Contract	AT	Region	England
% of FP17s for the same patient ID Re-attending within 3 months - Children	205	2,628	7.8%	10.1%	11.5%	12.0%
% of FP17s for the same patient ID Re-attending within 3 months - Adults	1,699	8,903	19.1%	14.5%	15.8%	15.9%
% of FP17s for the same patient ID Re-attending between 3 & 9 months - Children	1,398	2,628	53.2%	59.2%	60.5%	58.0%
% of FP17s for the same patient ID Re-attending between 3 & 9 months - Adults	4,384	8,903	49.2%	50.6%	51.8%	50.5%
% of FP17s for Band 1 Urgent Courses	1,576	10,994	14.3%	10.3%	9.5%	9.0%
% of FP17s Relating to Free Repair or Replacements	254	10,994	2.3%	0.9%	0.7%	0.8%
% of FP17s Relating to Continuations	115	10,994	1.0%	1.1%	1.0%	1.1%
% of Patients satisfied with the dentistry they have received	18	19	94.7%	92.2%	92.1%	91.5%
% of Patients satisfied with the time they had to wait for an appointment	15	19	78.9%	86.5%	88.3%	87.9%

^{*} This is based on patients treated on this contract for their most recent course of treatment.
Figures in italics indicate the base number of FP17s or Patient Questionnaire responses are less than 100. N/A is shown where the base number of responses is less than 10 during the period. % is calculated as Quantity/Base number*100

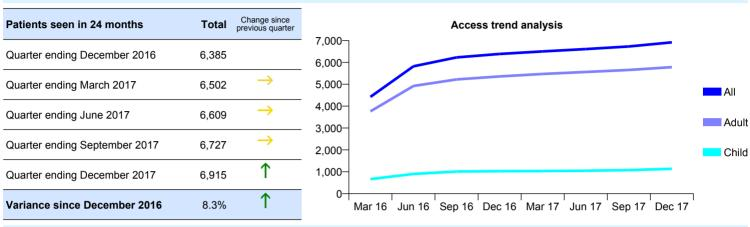


Q66 - Vital Signs At a Glance Contract Report for 196665/0001 - December 2017

Name or company name	Dr Jaswinder Dhariwal
Contract type name	GDS Contract
Purpose of contract	General
Contract start date	14/09/2015
Contract end date	

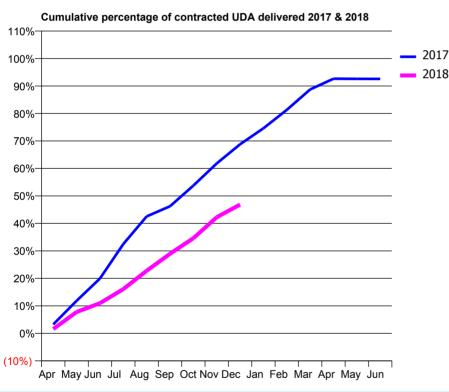
17/18 Contracted general activity (UDA)	28,000
Carry forward general activity (UDA)	0
17/18 Contracted orthodontic activity (UOA)	0
Carry forward orthodontic activity (UOA)	0
Baseline contract value	£740,405.20

ACCESS*



2017

ACTIVITY



	Adjusted Scheduled Act	tivity (UDA)
Month	2017	2018
April	718	444
May	2,606	2,176
June	4,389	3,073
July	7,153	4,509
August	9,362	6,376
September	10,172	8,108
October	11,828	9,690
November	13,599	11,831
December	15,133	13,119
January	16,416	
February	17,889	_
March	19,521	
April	20,383	
May	20,368	
June	20,366	

	Quantity	Base Number	Contract	AT	Region	England
% of FP17s for the same patient ID Re-attending within 3 months - Children	216	1,492	14.5%	10.1%	11.5%	12.0%
% of FP17s for the same patient ID Re-attending within 3 months - Adults	670	6,119	10.9%	14.5%	15.8%	15.9%
% of FP17s for the same patient ID Re-attending between 3 & 9 months - Children	795	1,492	53.3%	59.2%	60.5%	58.0%
% of FP17s for the same patient ID Re-attending between 3 & 9 months - Adults	3,566	6,119	58.3%	50.6%	51.8%	50.5%
% of FP17s for Band 1 Urgent Courses	528	7,167	7.4%	10.3%	9.5%	9.0%
% of FP17s Relating to Free Repair or Replacements	80	7,167	1.1%	0.9%	0.7%	0.8%
% of FP17s Relating to Continuations	14	7,167	0.2%	1.1%	1.0%	1.1%
% of Patients satisfied with the dentistry they have received	11	12	91.7%	92.2%	92.1%	91.5%
% of Patients satisfied with the time they had to wait for an appointment	9	12	75.0%	86.5%	88.3%	87.9%



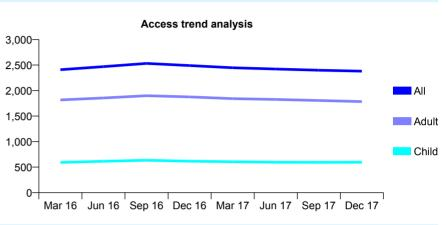
Q66 - Vital Signs At a Glance Contract Report for 196681/0001 - December 2017

Name or company name	Salcombe Dental Practice Limited
Contract type name	GDS Contract
Purpose of contract	General
Contract start date	01/04/2011
Contract end date	

17/18 Contracted general activity (UDA)	7,250
Carry forward general activity (UDA)	-82
17/18 Contracted orthodontic activity (UOA)	0
Carry forward orthodontic activity (UOA)	0
Baseline contract value	£191,021.95

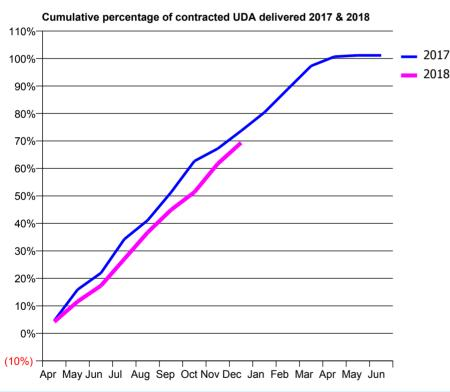
ACCESS*





2017

ACTIVITY



	Adjusted Scheduled Activ	vity (UDA)
Month	2017	2018
April	335	305
May	1,155	841
June	1,593	1,259
July	2,483	1,960
August	2,982	2,663
September	3,719	3,257
October	4,543	3,724
November	4,873	4,473
December	5,341	5,028
January	5,828	
February	6,443	_
March	7,055	
April	7,299	
May	7,332	
June	7,332	

	Quantity	Base Number	Contract	AT	Region	England
% of FP17s for the same patient ID Re-attending within 3 months - Children	48	723	6.6%	10.1%	11.5%	12.0%
% of FP17s for the same patient ID Re-attending within 3 months - Adults	258	1,865	13.8%	14.5%	15.8%	15.9%
% of FP17s for the same patient ID Re-attending between 3 & 9 months - Children	445	723	61.5%	59.2%	60.5%	58.0%
% of FP17s for the same patient ID Re-attending between 3 & 9 months - Adults	1,067	1,865	57.2%	50.6%	51.8%	50.5%
% of FP17s for Band 1 Urgent Courses	165	2,468	6.7%	10.3%	9.5%	9.0%
% of FP17s Relating to Free Repair or Replacements	9	2,468	0.4%	0.9%	0.7%	0.8%
% of FP17s Relating to Continuations	39	2,468	1.6%	1.1%	1.0%	1.1%
% of Patients satisfied with the dentistry they have received	3	3	N/A	92.2%	92.1%	91.5%
% of Patients satisfied with the time they had to wait for an appointment	1	3	N/A	86.5%	88.3%	87.9%

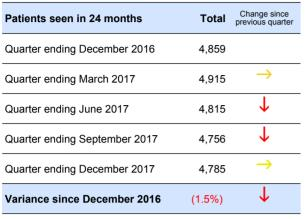


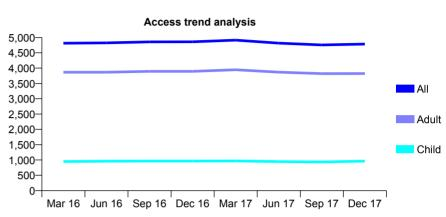
Q66 - Vital Signs At a Glance Contract Report for 197521/0001 - December 2017

Name or company name	Fresh Dental Health Care Limited
Contract type name	PDS Plus Contract
Purpose of contract	General
Contract start date	01/04/2010
Contract end date	30/06/2020

17/18 Contracted general activity (UDA)	14,300
Carry forward general activity (UDA)	275
17/18 Contracted orthodontic activity (UOA)	0
Carry forward orthodontic activity (UOA)	0
Baseline contract value	£235,674.52

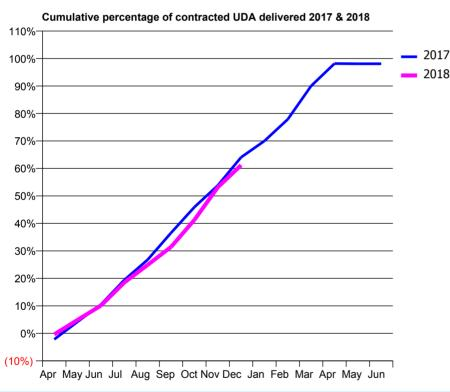
ACCESS*





2017

ACTIVITY



	Adjusted Scheduled Act	ivity (UDA)
Month	2017	2018
April	-313	-56
May	607	704
June	1,504	1,445
July	2,777	2,647
August	3,834	3,560
September	5,227	4,497
October	6,566	5,901
November	7,690	7,594
December	9,158	8,751
January	10,011	
February	11,137	_
March	12,873	
April	14,034	
May	14,023	
June	14,025	

Q0/12/1						
	Quantity	Base Number	Contract	AT	Region	England
% of FP17s for the same patient ID Re-attending within 3 months - Children	86	940	9.1%	10.1%	11.5%	12.0%
% of FP17s for the same patient ID Re-attending within 3 months - Adults	639	3,691	17.3%	14.5%	15.8%	15.9%
% of FP17s for the same patient ID Re-attending between 3 & 9 months - Children	498	940	53.0%	59.2%	60.5%	58.0%
% of FP17s for the same patient ID Re-attending between 3 & 9 months - Adults	1,713	3,691	46.4%	50.6%	51.8%	50.5%
% of FP17s for Band 1 Urgent Courses	543	4,267	12.7%	10.3%	9.5%	9.0%
% of FP17s Relating to Free Repair or Replacements	35	4,267	0.8%	0.9%	0.7%	0.8%
% of FP17s Relating to Continuations	30	4,267	0.7%	1.1%	1.0%	1.1%
% of Patients satisfied with the dentistry they have received	13	14	92.9%	92.2%	92.1%	91.5%
% of Patients satisfied with the time they had to wait for an appointment	13	14	92.9%	86.5%	88.3%	87.9%

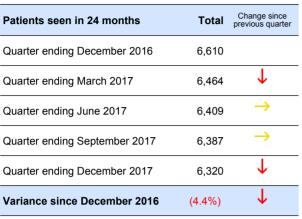


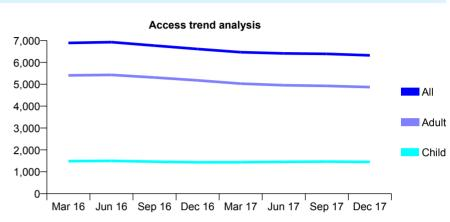
Q66 - Vital Signs At a Glance Contract Report for 197971/0001 - December 2017

Name or company name	Maidwell Dental Practice Limited
Contract type name	GDS Contract
Purpose of contract	General
Contract start date	01/08/2010
Contract end date	

17/18 Contracted general activity (UDA)	16,293
Carry forward general activity (UDA)	563
17/18 Contracted orthodontic activity (UOA)	0
Carry forward orthodontic activity (UOA)	0
Baseline contract value	£433,493.47

ACCESS*

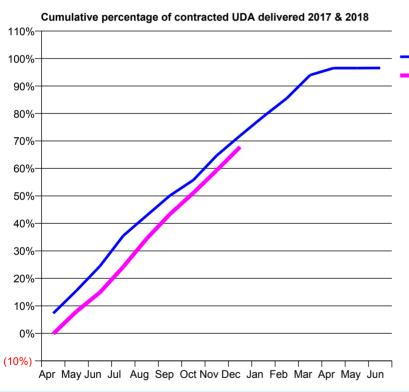




2017

2018

ACTIVITY



	Adjusted Scheduled Acti	ivity (UDA)
Month	2017	2018
April	1,189	-27
May	2,544	1,305
June	3,986	2,428
July	5,789	3,947
August	6,986	5,613
September	8,169	7,071
October	9,087	8,326
November	10,543	9,664
December	11,716	11,050
January	12,855	
February	13,934	
March	15,312	
April	15,721	
May	15,724	
June	15,730	

Q0/12/11						
	Quantity	Base Number	Contract	AT	Region	England
% of FP17s for the same patient ID Re-attending within 3 months - Children	69	1,421	4.9%	10.1%	11.5%	12.0%
% of FP17s for the same patient ID Re-attending within 3 months - Adults	597	4,717	12.7%	14.5%	15.8%	15.9%
% of FP17s for the same patient ID Re-attending between 3 & 9 months - Children	620	1,421	43.6%	59.2%	60.5%	58.0%
% of FP17s for the same patient ID Re-attending between 3 & 9 months - Adults	2,265	4,717	48.0%	50.6%	51.8%	50.5%
% of FP17s for Band 1 Urgent Courses	272	5,927	4.6%	10.3%	9.5%	9.0%
% of FP17s Relating to Free Repair or Replacements	6	5,927	0.1%	0.9%	0.7%	0.8%
% of FP17s Relating to Continuations	164	5,927	2.8%	1.1%	1.0%	1.1%
% of Patients satisfied with the dentistry they have received	7	8	N/A	92.2%	92.1%	91.5%
% of Patients satisfied with the time they had to wait for an appointment	6	8	N/A	86.5%	88.3%	87.9%



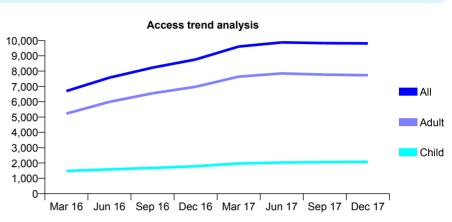
Q66 - Vital Signs At a Glance Contract Report for 198382/0001 - December 2017

Name or company name	Bond Street Dental Partners
Contract type name	GDS Contract
Purpose of contract	General
Contract start date	01/07/2015
Contract end date	

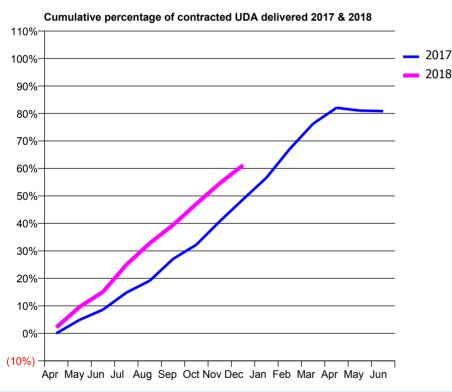
17/18 Contracted general activity (UDA)	33,000
Carry forward general activity (UDA)	0
17/18 Contracted orthodontic activity (UOA)	0
Carry forward orthodontic activity (UOA)	0
Baseline contract value	£865,736.83

ACCESS*

Patients seen in 24 months	Total	Change since previous quarter
Quarter ending December 2016	8,762	
Quarter ending March 2017	9,606	1
Quarter ending June 2017	9,876	↑
Quarter ending September 2017	9,826	\rightarrow
Quarter ending December 2017	9,811	\rightarrow
Variance since December 2016	12.0%	1



ACTIVITY



Adjusted Scheduled Activity (UDA			
Month	2017	2018	
April	-13	709	
May	1,624	3,184	
June	2,847	4,978	
July	4,892	8,238	
August	6,311	10,813	
September	8,937	13,011	
October	10,645	15,556	
November	13,453	18,014	
December	16,096	20,192	
January	18,689		
February	22,148		
March	25,173		
April	27,077		
May	26,740		
June	26,678		

Q0/12.1.						
	Quantity	Base Number	Contract	AT	Region	England
% of FP17s for the same patient ID Re-attending within 3 months - Children	163	1,824	8.9%	10.1%	11.5%	12.0%
% of FP17s for the same patient ID Re-attending within 3 months - Adults	1,141	6,186	18.4%	14.5%	15.8%	15.9%
% of FP17s for the same patient ID Re-attending between 3 & 9 months - Children	781	1,824	42.8%	59.2%	60.5%	58.0%
% of FP17s for the same patient ID Re-attending between 3 & 9 months - Adults	2,262	6,186	36.6%	50.6%	51.8%	50.5%
% of FP17s for Band 1 Urgent Courses	898	7,491	12.0%	10.3%	9.5%	9.0%
% of FP17s Relating to Free Repair or Replacements	144	7,491	1.9%	0.9%	0.7%	0.8%
% of FP17s Relating to Continuations	39	7,491	0.5%	1.1%	1.0%	1.1%
% of Patients satisfied with the dentistry they have received	14	16	87.5%	92.2%	92.1%	91.5%
% of Patients satisfied with the time they had to wait for an appointment	12	16	75.0%	86.5%	88.3%	87.9%

^{*} This is based on patients treated on this contract for their most recent course of treatment.
Figures in italics indicate the base number of FP17s or Patient Questionnaire responses are less than 100. N/A is shown where the base number of responses is less than 10 during the period. % is calculated as Quantity/Base number*100



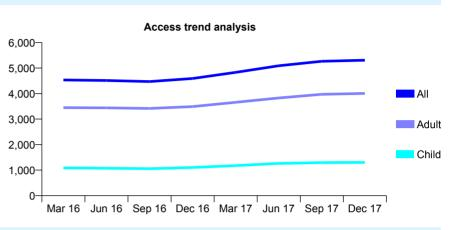
Q66 - Vital Signs At a Glance Contract Report for 199109/0001 - December 2017

Name or company name	Central Park Dental Practice Limited
Contract type name	GDS Contract
Purpose of contract	General
Contract start date	01/04/2010
Contract end date	

17/18 Contracted general activity (UDA)	18,000
Carry forward general activity (UDA)	-56
17/18 Contracted orthodontic activity (UOA)	0
Carry forward orthodontic activity (UOA)	0
Baseline contract value	£456,578.80

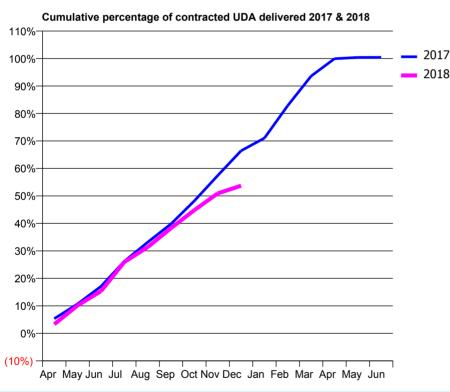
ACCESS*





2017

ACTIVITY



	Adjusted Scheduled Act	ivity (UDA)
Month	2017	2018
April	749	596
May	1,500	1,827
June	2,395	2,762
July	3,672	4,672
August	4,644	5,648
September	5,577	6,891
October	6,748	8,068
November	8,039	9,168
December	9,301	9,670
January	9,946	
February	11,604	
March	13,105	
April	13,990	
May	14,053	
June	14,056	

40 /12/17						
	Quantity	Base Number	Contract	AT	Region	England
% of FP17s for the same patient ID Re-attending within 3 months - Children	73	1,263	5.8%	10.1%	11.5%	12.0%
% of FP17s for the same patient ID Re-attending within 3 months - Adults	563	3,714	15.2%	14.5%	15.8%	15.9%
% of FP17s for the same patient ID Re-attending between 3 & 9 months - Children	626	1,263	49.6%	59.2%	60.5%	58.0%
% of FP17s for the same patient ID Re-attending between 3 & 9 months - Adults	1,656	3,714	44.6%	50.6%	51.8%	50.5%
% of FP17s for Band 1 Urgent Courses	309	4,420	7.0%	10.3%	9.5%	9.0%
% of FP17s Relating to Free Repair or Replacements	38	4,420	0.9%	0.9%	0.7%	0.8%
% of FP17s Relating to Continuations	97	4,420	2.2%	1.1%	1.0%	1.1%
% of Patients satisfied with the dentistry they have received	15	15	100.0%	92.2%	92.1%	91.5%
% of Patients satisfied with the time they had to wait for an appointment	15	15	100.0%	86.5%	88.3%	87.9%

^{*} This is based on patients treated on this contract for their most recent course of treatment.
Figures in italics indicate the base number of FP17s or Patient Questionnaire responses are less than 100. N/A is shown where the base number of responses is less than 10 during the period. % is calculated as Quantity/Base number*100

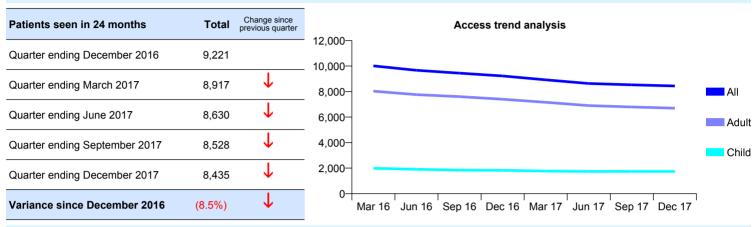


Q66 - Vital Signs At a Glance Contract Report for 199222/0001 - December 2017

Name or company name	Green Lane Dental Practice Partnership
Contract type name	GDS Contract
Purpose of contract	General
Contract start date	24/01/2013
Contract end date	

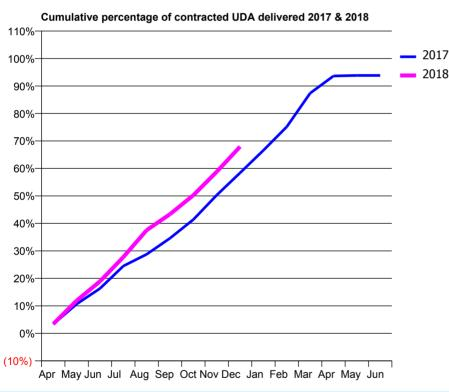
17/18 Contracted general activity (UDA)	25,011
Carry forward general activity (UDA)	0
17/18 Contracted orthodontic activity (UOA)	0
Carry forward orthodontic activity (UOA)	0
Baseline contract value	£656,205.58

ACCESS*



2017

ACTIVITY



	Adjusted Scheduled A	ctivity (UDA)
Month	2017	2018
April	761	855
May	2,426	2,978
June	3,711	4,732
July	5,572	6,939
August	6,543	9,390
September	7,873	10,848
October	9,416	12,572
November	11,436	14,702
December	13,282	16,993
January	15,148	
February	17,093	
March	19,869	
April	21,293	
May	21,335	
June	21,336	

QUALITY

40 /12/17						
	Quantity	Base Number	Contract	AT	Region	England
% of FP17s for the same patient ID Re-attending within 3 months - Children	88	1,735	5.1%	10.1%	11.5%	12.0%
% of FP17s for the same patient ID Re-attending within 3 months - Adults	847	6,727	12.6%	14.5%	15.8%	15.9%
% of FP17s for the same patient ID Re-attending between 3 & 9 months - Children	774	1,735	44.6%	59.2%	60.5%	58.0%
% of FP17s for the same patient ID Re-attending between 3 & 9 months - Adults	2,969	6,727	44.1%	50.6%	51.8%	50.5%
% of FP17s for Band 1 Urgent Courses	587	7,894	7.4%	10.3%	9.5%	9.0%
% of FP17s Relating to Free Repair or Replacements	57	7,894	0.7%	0.9%	0.7%	0.8%
% of FP17s Relating to Continuations	141	7,894	1.8%	1.1%	1.0%	1.1%
% of Patients satisfied with the dentistry they have received	23	27	85.2%	92.2%	92.1%	91.5%
% of Patients satisfied with the time they had to wait for an appointment	24	27	88.9%	86.5%	88.3%	87.9%

* This is based on patients treated on this contract for their most recent course of treatment.
Figures in italics indicate the base number of FP17s or Patient Questionnaire responses are less than 100. N/A is shown where the base number of responses is less than 10 during the period. % is calculated as Quantity/Base number*100



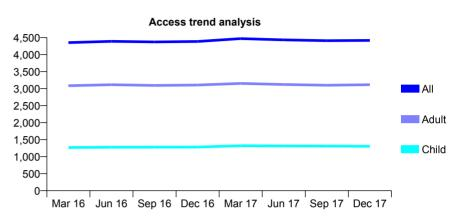
Q66 - Vital Signs At a Glance Contract Report for 199672/0001 - December 2017

Name or company name	Murgelas Practice Management Ltd
Contract type name	GDS Contract
Purpose of contract	General
Contract start date	01/06/2010
Contract end date	

17/18 Contracted general activity (UDA)	14,230
Carry forward general activity (UDA)	0
17/18 Contracted orthodontic activity (UOA)	0
Carry forward orthodontic activity (UOA)	0
Baseline contract value	£372,656.57

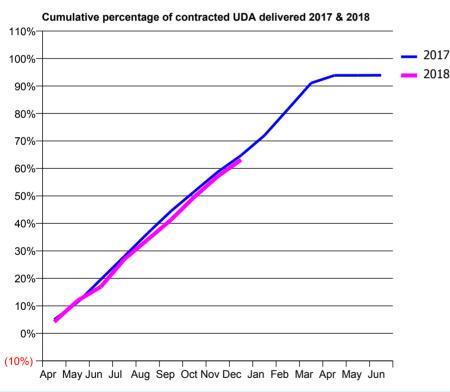
ACCESS*





2017

ACTIVITY



	Adjusted Scheduled Acti	vity (UDA)
Month	2017	2018
April	717	594
May	1,606	1,693
June	2,799	2,414
July	3,988	3,836
August	5,187	4,854
September	6,332	5,878
October	7,345	7,062
November	8,355	8,128
December	9,214	8,984
January	10,243	
February	11,596	_
March	12,958	
April	13,356	
May	13,356	
June	13,363	

40712111						
	Quantity	Base Number	Contract	AT	Region	England
% of FP17s for the same patient ID Re-attending within 3 months - Children	109	1,391	7.8%	10.1%	11.5%	12.0%
% of FP17s for the same patient ID Re-attending within 3 months - Adults	408	2,816	14.5%	14.5%	15.8%	15.9%
% of FP17s for the same patient ID Re-attending between 3 & 9 months - Children	885	1,391	63.6%	59.2%	60.5%	58.0%
% of FP17s for the same patient ID Re-attending between 3 & 9 months - Adults	1,360	2,816	48.3%	50.6%	51.8%	50.5%
% of FP17s for Band 1 Urgent Courses	364	4,045	9.0%	10.3%	9.5%	9.0%
% of FP17s Relating to Free Repair or Replacements	26	4,045	0.6%	0.9%	0.7%	0.8%
% of FP17s Relating to Continuations	62	4,045	1.5%	1.1%	1.0%	1.1%
% of Patients satisfied with the dentistry they have received	3	5	N/A	92.2%	92.1%	91.5%
% of Patients satisfied with the time they had to wait for an appointment	4	5	N/A	86.5%	88.3%	87.9%

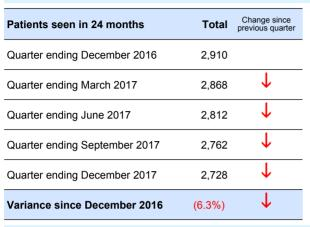


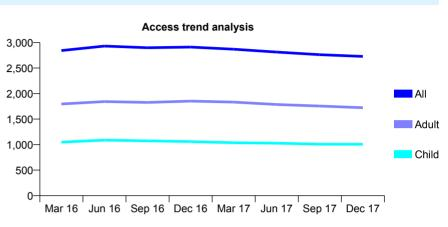
Q66 - Vital Signs At a Glance Contract Report for 199982/0001 - December 2017

Name or company name	The White House Dental Surgery
Contract type name	GDS Contract
Purpose of contract	General
Contract start date	01/11/2007
Contract end date	

17/18 Contracted general activity (UDA)	7,461
Carry forward general activity (UDA)	42
17/18 Contracted orthodontic activity (UOA)	0
Carry forward orthodontic activity (UOA)	0
Baseline contract value	£172,192.82

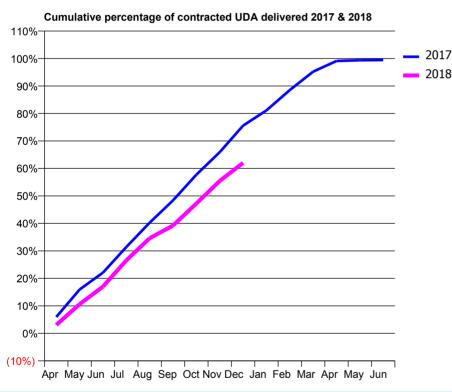
ACCESS*





2017

ACTIVITY



	Adjusted Scheduled Acti	vity (UDA)
Month	2017	2018
April	444	230
May	1,190	792
June	1,648	1,271
July	2,344	1,981
August	3,005	2,583
September	3,610	2,926
October	4,309	3,525
November	4,919	4,138
December	5,639	4,626
January	6,051	
February	6,604	
March	7,105	
April	7,393	
May	7,414	
June	7,419	

Q0/12.1.						
	Quantity	Base Number	Contract	AT	Region	England
% of FP17s for the same patient ID Re-attending within 3 months - Children	60	1,162	5.2%	10.1%	11.5%	12.0%
% of FP17s for the same patient ID Re-attending within 3 months - Adults	217	1,850	11.7%	14.5%	15.8%	15.9%
% of FP17s for the same patient ID Re-attending between 3 & 9 months - Children	752	1,162	64.7%	59.2%	60.5%	58.0%
% of FP17s for the same patient ID Re-attending between 3 & 9 months - Adults	1,139	1,850	61.6%	50.6%	51.8%	50.5%
% of FP17s for Band 1 Urgent Courses	145	2,843	5.1%	10.3%	9.5%	9.0%
% of FP17s Relating to Free Repair or Replacements	22	2,843	0.8%	0.9%	0.7%	0.8%
% of FP17s Relating to Continuations	33	2,843	1.2%	1.1%	1.0%	1.1%
% of Patients satisfied with the dentistry they have received	5	5	N/A	92.2%	92.1%	91.5%
% of Patients satisfied with the time they had to wait for an appointment	4	5	N/A	86.5%	88.3%	87.9%

^{*} This is based on patients treated on this contract for their most recent course of treatment.
Figures in italics indicate the base number of FP17s or Patient Questionnaire responses are less than 100. N/A is shown where the base number of responses is less than 10 during the period. % is calculated as Quantity/Base number*100



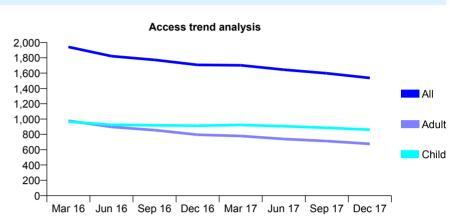
Q66 - Vital Signs At a Glance Contract Report for 199990/0003 - December 2017

Name or company name	Endsleigh Dental Practices Limited
Contract type name	GDS Contract
Purpose of contract	General
Contract start date	01/09/2006
Contract end date	

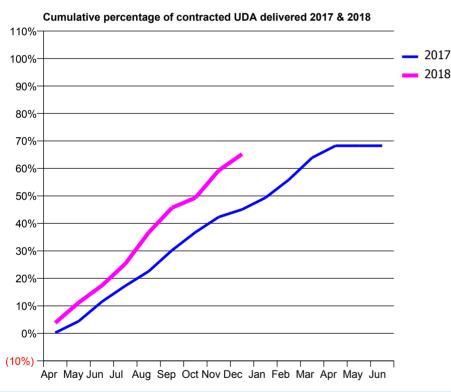
17/18 Contracted general activity (UDA)	2,500
Carry forward general activity (UDA)	0
17/18 Contracted orthodontic activity (UOA)	0
Carry forward orthodontic activity (UOA)	0
Baseline contract value	£67,243.84

ACCESS*





ACTIVITY



Adjusted Scheduled A	ctivity (UDA)
2017	2018
10	96
177	279
462	435
692	633
903	917
1,209	1,143
1,471	1,233
1,694	1,482
1,803	1,630
1,973	
2,235	
2,556	
2,730	
2,730	
2,730	
	2017 10 177 462 692 903 1,209 1,471 1,694 1,803 1,973 2,235 2,556 2,730 2,730

Q0/12/1						
	Quantity	Base Number	Contract	AT	Region	England
% of FP17s for the same patient ID Re-attending within 3 months - Children	48	850	5.6%	10.1%	11.5%	12.0%
% of FP17s for the same patient ID Re-attending within 3 months - Adults	38	467	8.1%	14.5%	15.8%	15.9%
% of FP17s for the same patient ID Re-attending between 3 & 9 months - Children	447	850	52.6%	59.2%	60.5%	58.0%
% of FP17s for the same patient ID Re-attending between 3 & 9 months - Adults	252	467	54.0%	50.6%	51.8%	50.5%
% of FP17s for Band 1 Urgent Courses	52	1,212	4.3%	10.3%	9.5%	9.0%
% of FP17s Relating to Free Repair or Replacements	0	1,212	0.0%	0.9%	0.7%	0.8%
% of FP17s Relating to Continuations	11	1,212	0.9%	1.1%	1.0%	1.1%
% of Patients satisfied with the dentistry they have received	1	1	N/A	92.2%	92.1%	91.5%
% of Patients satisfied with the time they had to wait for an appointment	1	1	N/A	86.5%	88.3%	87.9%



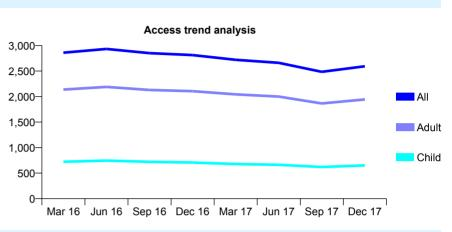
Q66 - Vital Signs At a Glance Contract Report for 221171/0001 - December 2017

Name or company name	MR MB RETALLACK
Contract type name	GDS Contract
Purpose of contract	General
Contract start date	01/08/2008
Contract end date	

17/18 Contracted general activity (UDA)	10,500
Carry forward general activity (UDA)	-91
17/18 Contracted orthodontic activity (UOA)	0
Carry forward orthodontic activity (UOA)	0
Baseline contract value	£255,440.22

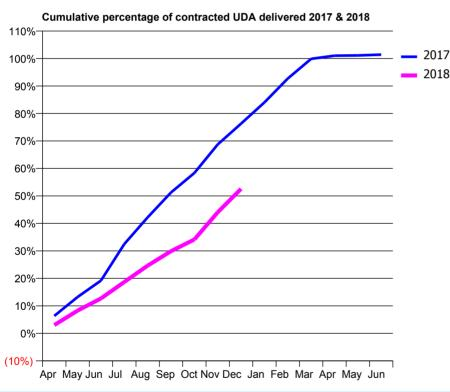
ACCESS*





2017

ACTIVITY



	Adjusted Scheduled Activ	vity (UDA)
Month	2017	2018
April	413	317
May	861	869
June	1,249	1,334
July	2,113	1,963
August	2,744	2,587
September	3,332	3,140
October	3,793	3,586
November	4,469	4,626
December	4,960	5,519
January	5,461	
February	6,026	
March	6,491	
April	6,566	
May	6,572	
June	6,591	

Q0/12/11						
	Quantity	Base Number	Contract	AT	Region	England
% of FP17s for the same patient ID Re-attending within 3 months - Children	47	729	6.4%	10.1%	11.5%	12.0%
% of FP17s for the same patient ID Re-attending within 3 months - Adults	305	2,023	15.1%	14.5%	15.8%	15.9%
% of FP17s for the same patient ID Re-attending between 3 & 9 months - Children	320	729	43.9%	59.2%	60.5%	58.0%
% of FP17s for the same patient ID Re-attending between 3 & 9 months - Adults	872	2,023	43.1%	50.6%	51.8%	50.5%
% of FP17s for Band 1 Urgent Courses	266	2,705	9.8%	10.3%	9.5%	9.0%
% of FP17s Relating to Free Repair or Replacements	86	2,705	3.2%	0.9%	0.7%	0.8%
% of FP17s Relating to Continuations	19	2,705	0.7%	1.1%	1.0%	1.1%
% of Patients satisfied with the dentistry they have received	6	6	N/A	92.2%	92.1%	91.5%
% of Patients satisfied with the time they had to wait for an appointment	6	6	N/A	86.5%	88.3%	87.9%

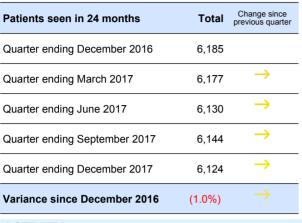


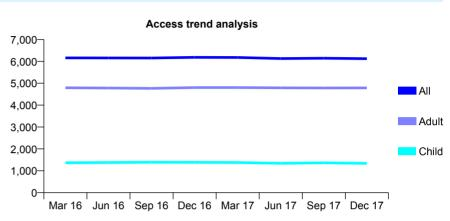
Q66 - Vital Signs At a Glance Contract Report for 229342/0001 - December 2017

Name or company name	MR IJ MILLS
Contract type name	GDS Contract
Purpose of contract	General and Orthodontic
Contract start date	01/04/2006
Contract end date	

17/18 Contracted general activity (UDA)	17,382
Carry forward general activity (UDA)	0
17/18 Contracted orthodontic activity (UOA)	1,004
Carry forward orthodontic activity (UOA)	7
Baseline contract value	£790,275.77

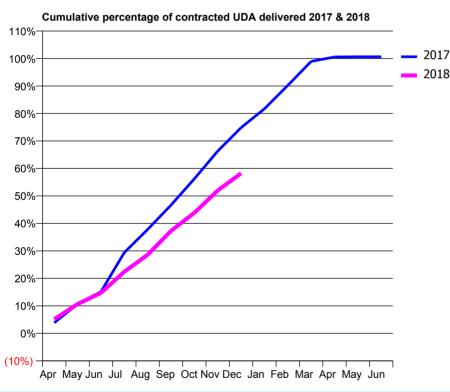
ACCESS*





2017

ACTIVITY



	Adjusted Scheduled Acti	vity (UDA)
Month	2017	2018
April	662	895
May	1,829	1,852
June	2,597	2,558
July	5,034	3,902
August	6,478	4,971
September	7,992	6,479
October	9,629	7,623
November	11,355	9,038
December	12,816	10,123
January	13,991	
February	15,448	
March	16,941	
April	17,218	
May	17,231	
June	17,232	

40712111						
	Quantity	Base Number	Contract	AT	Region	England
% of FP17s for the same patient ID Re-attending within 3 months - Children	186	1,341	13.9%	10.1%	11.5%	12.0%
% of FP17s for the same patient ID Re-attending within 3 months - Adults	568	4,290	13.2%	14.5%	15.8%	15.9%
% of FP17s for the same patient ID Re-attending between 3 & 9 months - Children	657	1,341	49.0%	59.2%	60.5%	58.0%
% of FP17s for the same patient ID Re-attending between 3 & 9 months - Adults	2,225	4,290	51.9%	50.6%	51.8%	50.5%
% of FP17s for Band 1 Urgent Courses	586	5,420	10.8%	10.3%	9.5%	9.0%
% of FP17s Relating to Free Repair or Replacements	39	5,420	0.7%	0.9%	0.7%	0.8%
% of FP17s Relating to Continuations	67	5,420	1.2%	1.1%	1.0%	1.1%
% of Patients satisfied with the dentistry they have received	4	5	N/A	92.2%	92.1%	91.5%
% of Patients satisfied with the time they had to wait for an appointment	5	5	N/A	86.5%	88.3%	87.9%

^{*} This is based on patients treated on this contract for their most recent course of treatment.
Figures in italics indicate the base number of FP17s or Patient Questionnaire responses are less than 100. N/A is shown where the base number of responses is less than 10 during the period. % is calculated as Quantity/Base number*100



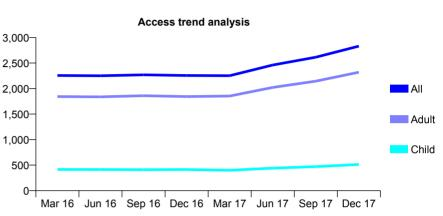
Q66 - Vital Signs At a Glance Contract Report for 230499/0001 - December 2017

Name or company name	Tregenna Hill Dental Surgery Partnership
Contract type name	GDS Contract
Purpose of contract	General
Contract start date	01/04/2006
Contract end date	

17/18 Contracted general activity (UDA)	8,530
Carry forward general activity (UDA)	-94
17/18 Contracted orthodontic activity (UOA)	0
Carry forward orthodontic activity (UOA)	0
Baseline contract value	£223,556.86

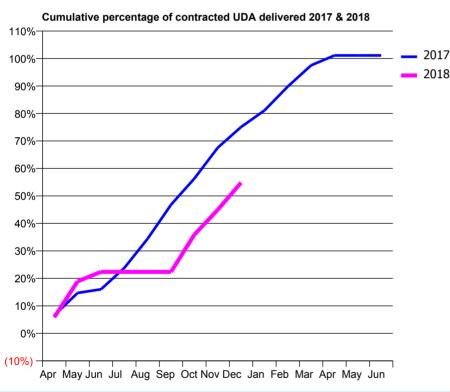
ACCESS*





2017

ACTIVITY



	Adjusted Scheduled Activ	vity (UDA)
Month	2017	2018
April	560	498
May	1,256	1,617
June	1,367	1,907
July	2,030	1,907
August	2,938	1,907
September	3,993	1,907
October	4,805	3,065
November	5,761	3,835
December	6,404	4,677
January	6,917	
February	7,660	
March	8,319	
April	8,624	
May	8,624	
June	8,624	

40.1=11.						
	Quantity	Base Number	Contract	AT	Region	England
% of FP17s for the same patient ID Re-attending within 3 months - Children	18	441	4.1%	10.1%	11.5%	12.0%
% of FP17s for the same patient ID Re-attending within 3 months - Adults	294	2,037	14.4%	14.5%	15.8%	15.9%
% of FP17s for the same patient ID Re-attending between 3 & 9 months - Children	92	441	20.9%	59.2%	60.5%	58.0%
% of FP17s for the same patient ID Re-attending between 3 & 9 months - Adults	523	2,037	25.7%	50.6%	51.8%	50.5%
% of FP17s for Band 1 Urgent Courses	231	2,366	9.8%	10.3%	9.5%	9.0%
% of FP17s Relating to Free Repair or Replacements	25	2,366	1.1%	0.9%	0.7%	0.8%
% of FP17s Relating to Continuations	51	2,366	2.2%	1.1%	1.0%	1.1%
% of Patients satisfied with the dentistry they have received	3	3	N/A	92.2%	92.1%	91.5%
% of Patients satisfied with the time they had to wait for an appointment	3	3	N/A	86.5%	88.3%	87.9%

^{*} This is based on patients treated on this contract for their most recent course of treatment.

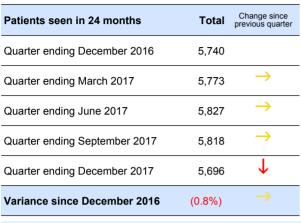


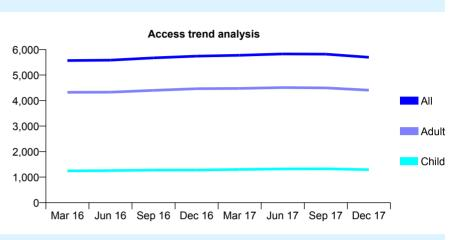
Q66 - Vital Signs At a Glance Contract Report for 235326/0001 - December 2017

Name or company name	Yim Sun Chan & Magdalena Laskowska
Contract type name	GDS Contract
Purpose of contract	General
Contract start date	01/04/2006
Contract end date	

17/18 Contracted general activity (UDA)	14,000
Carry forward general activity (UDA)	0
17/18 Contracted orthodontic activity (UOA)	0
Carry forward orthodontic activity (UOA)	0
Baseline contract value	£363,185.44

ACCESS*

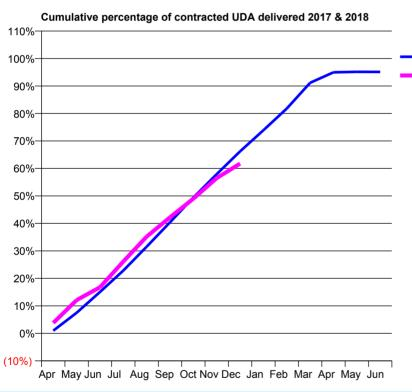




2017

2018

ACTIVITY



	Adjusted Scheduled Activity (UDA			
Month	2017	2018		
April	138	533		
May	1,047	1,694		
June	2,109	2,349		
July	3,199	3,660		
August	4,413	4,928		
September	5,658	5,913		
October	6,919	6,860		
November	8,112	7,907		
December	9,271	8,648		
January	10,346			
February	11,452			
March	12,761			
April	13,296			
May	13,321			
June	13,317			

40712111						
	Quantity	Base Number	Contract	AT	Region	England
% of FP17s for the same patient ID Re-attending within 3 months - Children	37	1,053	3.5%	10.1%	11.5%	12.0%
% of FP17s for the same patient ID Re-attending within 3 months - Adults	330	3,891	8.5%	14.5%	15.8%	15.9%
% of FP17s for the same patient ID Re-attending between 3 & 9 months - Children	482	1,053	45.8%	59.2%	60.5%	58.0%
% of FP17s for the same patient ID Re-attending between 3 & 9 months - Adults	2,149	3,891	55.2%	50.6%	51.8%	50.5%
% of FP17s for Band 1 Urgent Courses	202	4,059	5.0%	10.3%	9.5%	9.0%
% of FP17s Relating to Free Repair or Replacements	3	4,059	0.1%	0.9%	0.7%	0.8%
% of FP17s Relating to Continuations	10	4,059	0.2%	1.1%	1.0%	1.1%
% of Patients satisfied with the dentistry they have received	13	13	100.0%	92.2%	92.1%	91.5%
% of Patients satisfied with the time they had to wait for an appointment	13	13	100.0%	86.5%	88.3%	87.9%

^{*} This is based on patients treated on this contract for their most recent course of treatment.
Figures in italics indicate the base number of FP17s or Patient Questionnaire responses are less than 100. N/A is shown where the base number of responses is less than 10 during the period. % is calculated as Quantity/Base number*100



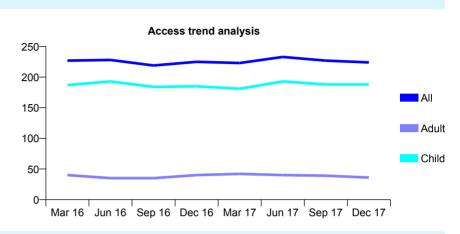
Q66 - Vital Signs At a Glance Contract Report for 235512/0001 - December 2017

Name or company name	MR SF O'CONAILL
Contract type name	GDS Contract
Purpose of contract	General
Contract start date	01/04/2006
Contract end date	

17/18 Contracted general activity (UDA)	434
Carry forward general activity (UDA)	1
17/18 Contracted orthodontic activity (UOA)	0
Carry forward orthodontic activity (UOA)	0
Baseline contract value	£12,432.54

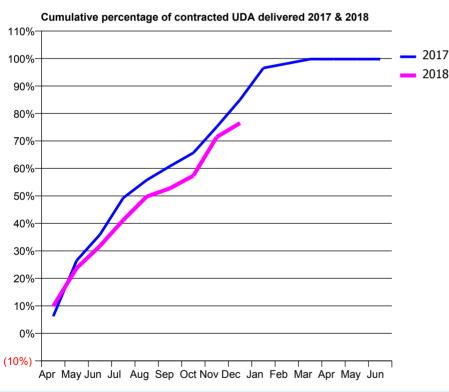
ACCESS*

Patients seen in 24 months	Total	Change since previous quarter
Quarter ending December 2016	225	
Quarter ending March 2017	223	\rightarrow
Quarter ending June 2017	233	1
Quarter ending September 2017	227	1
Quarter ending December 2017	224	1
Variance since December 2016	(0.4%)	\rightarrow



2017

ACTIVITY



Adjusted Scheduled Activity (UDA)				
Month	2017	2018		
April	27	43		
May	115	103		
June	156	138		
July	214	179		
August	242	216		
September	264	229		
October	285	249		
November	326	310		
December	369	332		
January	419			
February	426			
March	433			
April	433			
May	433			
June	433			

QUALITY

40 7 (201)						
	Quantity	Base Number	Contract	AT	Region	England
% of FP17s for the same patient ID Re-attending within 3 months - Children	10	264	3.8%	10.1%	11.5%	12.0%
% of FP17s for the same patient ID Re-attending within 3 months - Adults	0	18	0.0%	14.5%	15.8%	15.9%
% of FP17s for the same patient ID Re-attending between 3 & 9 months - Children	194	264	73.5%	59.2%	60.5%	58.0%
% of FP17s for the same patient ID Re-attending between 3 & 9 months - Adults	11	18	61.1%	50.6%	51.8%	50.5%
% of FP17s for Band 1 Urgent Courses	0	282	0.0%	10.3%	9.5%	9.0%
% of FP17s Relating to Free Repair or Replacements	0	282	0.0%	0.9%	0.7%	0.8%
% of FP17s Relating to Continuations	0	282	0.0%	1.1%	1.0%	1.1%
% of Patients satisfied with the dentistry they have received	3	3	N/A	92.2%	92.1%	91.5%
% of Patients satisfied with the time they had to wait for an appointment	3	3	N/A	86.5%	88.3%	87.9%

* This is based on patients treated on this contract for their most recent course of treatment.
Figures in italics indicate the base number of FP17s or Patient Questionnaire responses are less than 100. N/A is shown where the base number of responses is less than 10 during the period. % is calculated as Quantity/Base number*100



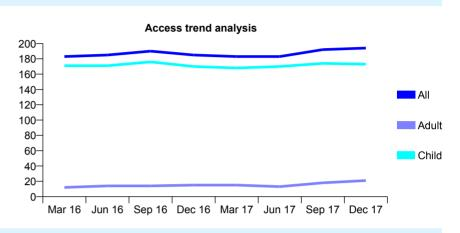
Q66 - Vital Signs At a Glance Contract Report for 243841/0001 - December 2017

Name or company name	MRS HL WILMOT
Contract type name	GDS Contract
Purpose of contract	General
Contract start date	01/04/2006
Contract end date	_

17/18 Contracted general activity (UDA)	555
Carry forward general activity (UDA)	-11
17/18 Contracted orthodontic activity (UOA)	0
Carry forward orthodontic activity (UOA)	0
Baseline contract value	£14,478.03

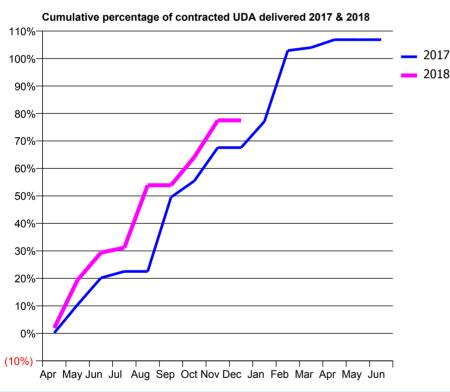
ACCESS*

Patients seen in 24 months	Total	Change since previous quarter
Quarter ending December 2016	185	
Quarter ending March 2017	183	1
Quarter ending June 2017	183	\rightarrow
Quarter ending September 2017	192	1
Quarter ending December 2017	194	\rightarrow
Variance since December 2016	4.9%	1



2017

ACTIVITY



Adjusted Scheduled Activity (UDA)				
Month	2017	2018		
April	1	11		
May	58	108		
June	112	163		
July	125	173		
August	125	299		
September	275	299		
October	308	356		
November	375	430		
December	375	430		
January	428			
February	571	_		
March	577			
April	593			
May	593			
June	593			

40 7 (201)						
	Quantity	Base Number	Contract	AT	Region	England
% of FP17s for the same patient ID Re-attending within 3 months - Children	7	199	3.5%	10.1%	11.5%	12.0%
% of FP17s for the same patient ID Re-attending within 3 months - Adults	0	0	N/A	14.5%	15.8%	15.9%
% of FP17s for the same patient ID Re-attending between 3 & 9 months - Children	137	199	68.8%	59.2%	60.5%	58.0%
% of FP17s for the same patient ID Re-attending between 3 & 9 months - Adults	0	0	N/A	50.6%	51.8%	50.5%
% of FP17s for Band 1 Urgent Courses	0	191	0.0%	10.3%	9.5%	9.0%
% of FP17s Relating to Free Repair or Replacements	0	191	0.0%	0.9%	0.7%	0.8%
% of FP17s Relating to Continuations	1	191	0.5%	1.1%	1.0%	1.1%
% of Patients satisfied with the dentistry they have received	0	0	N/A	92.2%	92.1%	91.5%
% of Patients satisfied with the time they had to wait for an appointment	0	0	N/A	86.5%	88.3%	87.9%



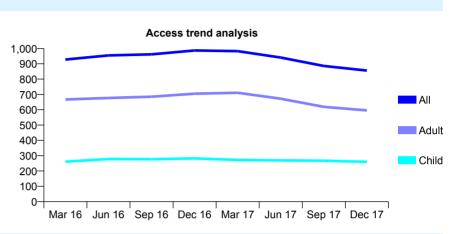
Q66 - Vital Signs At a Glance Contract Report for 248924/0001 - December 2017

Name or company name	Spring Hill Dental Partnership
Contract type name	GDS Contract
Purpose of contract	General
Contract start date	01/04/2006
Contract end date	31/01/2018

17/18 Contracted general activity (UDA)	2,373
Carry forward general activity (UDA)	25
17/18 Contracted orthodontic activity (UOA)	0
Carry forward orthodontic activity (UOA)	0
Baseline contract value	£74,532.26

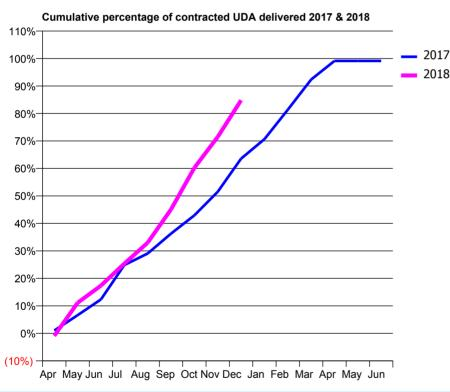
ACCESS*

Patients seen in 24 months	Total	Change since previous quarter
Quarter ending December 2016	987	
Quarter ending March 2017	983	\rightarrow
Quarter ending June 2017	941	1
Quarter ending September 2017	886	1
Quarter ending December 2017	856	1
Variance since December 2016	(13.3%)	1



2017

ACTIVITY



	Adjusted Scheduled A	ctivity (UDA)
Month	2017	2018
April	29	-22
May	188	264
June	352	412
July	708	602
August	828	783
September	1,033	1,070
October	1,222	1,430
November	1,466	1,696
December	1,810	2,013
January	2,012	
February	2,316	
March	2,629	
April	2,822	
May	2,822	
June	2,822	

Q0/12.1.						
	Quantity	Base Number	Contract	AT	Region	England
% of FP17s for the same patient ID Re-attending within 3 months - Children	16	317	5.0%	10.1%	11.5%	12.0%
% of FP17s for the same patient ID Re-attending within 3 months - Adults	163	767	21.3%	14.5%	15.8%	15.9%
% of FP17s for the same patient ID Re-attending between 3 & 9 months - Children	209	317	65.9%	59.2%	60.5%	58.0%
% of FP17s for the same patient ID Re-attending between 3 & 9 months - Adults	442	767	57.6%	50.6%	51.8%	50.5%
% of FP17s for Band 1 Urgent Courses	68	1,010	6.7%	10.3%	9.5%	9.0%
% of FP17s Relating to Free Repair or Replacements	12	1,010	1.2%	0.9%	0.7%	0.8%
% of FP17s Relating to Continuations	15	1,010	1.5%	1.1%	1.0%	1.1%
% of Patients satisfied with the dentistry they have received	3	3	N/A	92.2%	92.1%	91.5%
% of Patients satisfied with the time they had to wait for an appointment	3	3	N/A	86.5%	88.3%	87.9%

^{*} This is based on patients treated on this contract for their most recent course of treatment.
Figures in italics indicate the base number of FP17s or Patient Questionnaire responses are less than 100. N/A is shown where the base number of responses is less than 10 during the period. % is calculated as Quantity/Base number*100



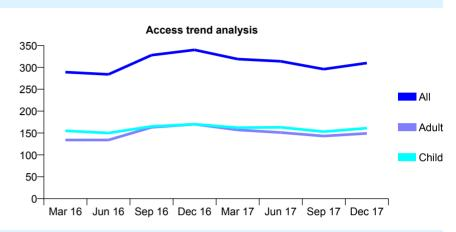
Q66 - Vital Signs At a Glance Contract Report for 258504/0001 - December 2017

Name or company name	MR ME SHAW
Contract type name	GDS Contract
Purpose of contract	General
Contract start date	01/04/2006
Contract end date	

17/18 Contracted general activity (UDA)	1,035
Carry forward general activity (UDA)	-3
17/18 Contracted orthodontic activity (UOA)	0
Carry forward orthodontic activity (UOA)	0
Baseline contract value	£26.847.95

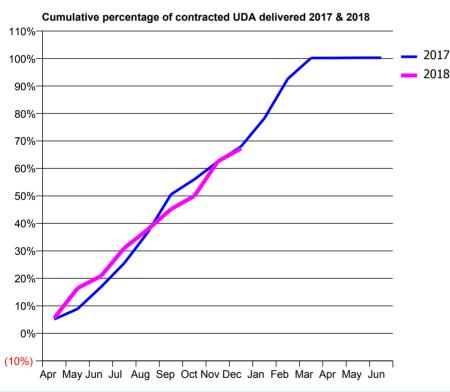
ACCESS*

Patients seen in 24 months		Change since previous quarter
Quarter ending December 2016	340	
Quarter ending March 2017	319	1
Quarter ending June 2017	314	→
Quarter ending September 2017	296	→
Quarter ending December 2017	310	1
Variance since December 2016	(8.8%)	\



2017

ACTIVITY



Adjusted Scheduled Acti	vity (UDA)
2017	2018
53	58
92	170
174	216
265	321
380	391
523	468
580	517
646	647
704	696
810	
959	
1,037	
1,037	
1,038	
1,038	
	2017 53 92 174 265 380 523 580 646 704 810 959 1,037 1,037 1,038

Q0/12.1.						
	Quantity	Base Number	Contract	AT	Region	England
% of FP17s for the same patient ID Re-attending within 3 months - Children	11	227	4.8%	10.1%	11.5%	12.0%
% of FP17s for the same patient ID Re-attending within 3 months - Adults	14	168	8.3%	14.5%	15.8%	15.9%
% of FP17s for the same patient ID Re-attending between 3 & 9 months - Children	164	227	72.2%	59.2%	60.5%	58.0%
% of FP17s for the same patient ID Re-attending between 3 & 9 months - Adults	91	168	54.2%	50.6%	51.8%	50.5%
% of FP17s for Band 1 Urgent Courses	22	394	5.6%	10.3%	9.5%	9.0%
% of FP17s Relating to Free Repair or Replacements	0	394	0.0%	0.9%	0.7%	0.8%
% of FP17s Relating to Continuations	0	394	0.0%	1.1%	1.0%	1.1%
% of Patients satisfied with the dentistry they have received	0	0	N/A	92.2%	92.1%	91.5%
% of Patients satisfied with the time they had to wait for an appointment	0	0	N/A	86.5%	88.3%	87.9%

^{*} This is based on patients treated on this contract for their most recent course of treatment.
Figures in italics indicate the base number of FP17s or Patient Questionnaire responses are less than 100. N/A is shown where the base number of responses is less than 10 during the period. % is calculated as Quantity/Base number*100



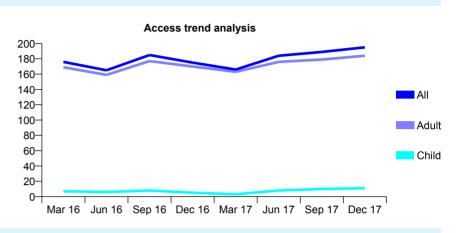
Q66 - Vital Signs At a Glance Contract Report for 258504/0002 - December 2017

Name or company name	MR ME SHAW
Contract type name	PDS Contract
Purpose of contract	General
Contract start date	01/07/2007
Contract end date	30/06/2020

17/18 Contracted general activity (UDA)	400
Carry forward general activity (UDA)	0
17/18 Contracted orthodontic activity (UOA)	0
Carry forward orthodontic activity (UOA)	0
Baseline contract value	£56,380.84

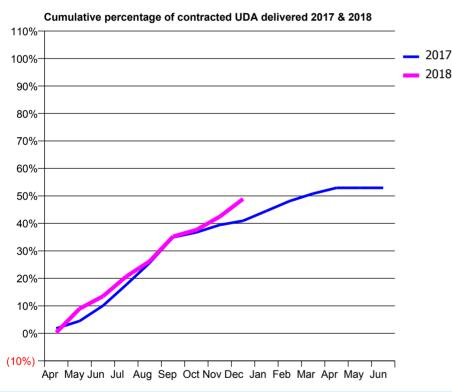
ACCESS*

Patients seen in 24 months		Change since previous quarter
Quarter ending December 2016	175	
Quarter ending March 2017	166	1
Quarter ending June 2017	184	1
Quarter ending September 2017	189	1
Quarter ending December 2017	195	1
Variance since December 2016	11.4%	1



2017

ACTIVITY



	Adjusted Scheduled Ad	tivity (UDA)
Month	2017	2018
April	7	1
May	18	36
June	40	54
July	71	83
August	103	105
September	140	141
October	147	151
November	158	170
December	164	196
January	178	
February	193	_
March	203	
April	212	
May	212	
June	212	

COALITI						
	Quantity	Base Number	Contract	AT	Region	England
% of FP17s for the same patient ID Re-attending within 3 months - Children	1	18	5.6%	10.1%	11.5%	12.0%
% of FP17s for the same patient ID Re-attending within 3 months - Adults	22	149	14.8%	14.5%	15.8%	15.9%
% of FP17s for the same patient ID Re-attending between 3 & 9 months - Children	0	18	0.0%	59.2%	60.5%	58.0%
% of FP17s for the same patient ID Re-attending between 3 & 9 months - Adults	2	149	1.3%	50.6%	51.8%	50.5%
% of FP17s for Band 1 Urgent Courses	158	160	98.8%	10.3%	9.5%	9.0%
% of FP17s Relating to Free Repair or Replacements	0	160	0.0%	0.9%	0.7%	0.8%
% of FP17s Relating to Continuations	0	160	0.0%	1.1%	1.0%	1.1%
% of Patients satisfied with the dentistry they have received	1	1	N/A	92.2%	92.1%	91.5%
% of Patients satisfied with the time they had to wait for an appointment	1	1	N/A	86.5%	88.3%	87.9%



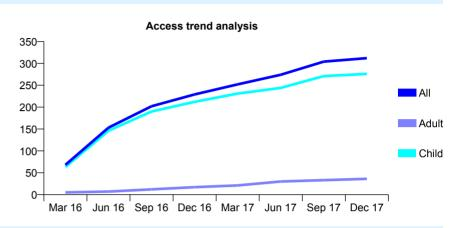
Q66 - Vital Signs At a Glance Contract Report for 308412/0002 - December 2017

Name or company name	Archway Dental Surgery
Contract type name	GDS Contract
Purpose of contract	General
Contract start date	18/01/2016
Contract end date	

17/18 Contracted general activity (UDA)	340
Carry forward general activity (UDA)	-7
17/18 Contracted orthodontic activity (UOA)	0
Carry forward orthodontic activity (UOA)	0
Baseline contract value	£8,533.44

ACCESS*

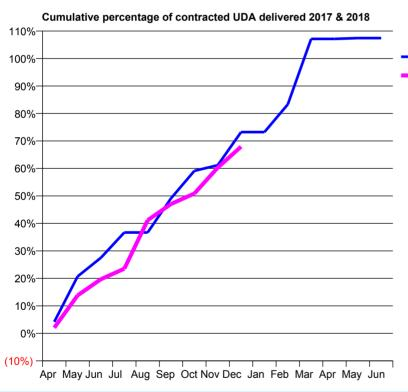
Patients seen in 24 months	Total	Change since previous quarter
Quarter ending December 2016	229	
Quarter ending March 2017	252	1
Quarter ending June 2017	274	1
Quarter ending September 2017	304	1
Quarter ending December 2017	312	1
Variance since December 2016	36.2%	1



2017

2018

ACTIVITY



Adjusted Scheduled Activity (UDA)			
Month	2017	2018	
April	14	7	
May	70	47	
June	94	67	
July	125	80	
August	125	140	
September	167	160	
October	201	173	
November	208	205	
December	249	231	
January	249		
February	283		
March	364		
April	364		
May	365		
June	365		

40712111						
	Quantity	Base Number	Contract	AT	Region	England
% of FP17s for the same patient ID Re-attending within 3 months - Children	1	189	0.5%	10.1%	11.5%	12.0%
% of FP17s for the same patient ID Re-attending within 3 months - Adults	0	6	0.0%	14.5%	15.8%	15.9%
% of FP17s for the same patient ID Re-attending between 3 & 9 months - Children	53	189	28.0%	59.2%	60.5%	58.0%
% of FP17s for the same patient ID Re-attending between 3 & 9 months - Adults	1	6	16.7%	50.6%	51.8%	50.5%
% of FP17s for Band 1 Urgent Courses	0	193	0.0%	10.3%	9.5%	9.0%
% of FP17s Relating to Free Repair or Replacements	0	193	0.0%	0.9%	0.7%	0.8%
% of FP17s Relating to Continuations	0	193	0.0%	1.1%	1.0%	1.1%
% of Patients satisfied with the dentistry they have received	2	2	N/A	92.2%	92.1%	91.5%
% of Patients satisfied with the time they had to wait for an appointment	1	2	N/A	86.5%	88.3%	87.9%

^{*} This is based on patients treated on this contract for their most recent course of treatment.
Figures in italics indicate the base number of FP17s or Patient Questionnaire responses are less than 100. N/A is shown where the base number of responses is less than 10 during the period. % is calculated as Quantity/Base number*100



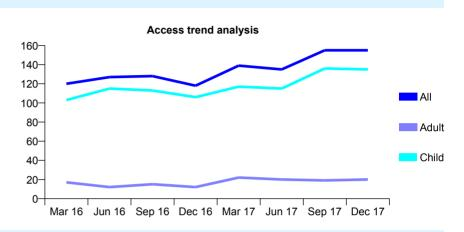
Q66 - Vital Signs At a Glance Contract Report for 322792/0001 - December 2017

Name or company name	MR NG PERCIVAL
Contract type name	GDS Contract
Purpose of contract	General and Orthodontic
Contract start date	01/04/2006
Contract end date	

17/18 Contracted general activity (UDA)	290
Carry forward general activity (UDA)	8
17/18 Contracted orthodontic activity (UOA)	0
Carry forward orthodontic activity (UOA)	0
Baseline contract value	£7,012.65

ACCESS*

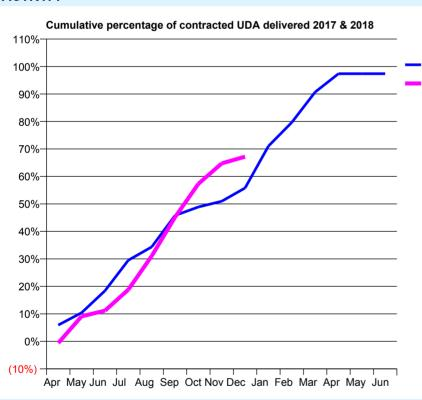
Patients seen in 24 months	Total	Change since previous quarter
Quarter ending December 2016	118	
Quarter ending March 2017	139	1
Quarter ending June 2017	135	→
Quarter ending September 2017	155	1
Quarter ending December 2017	155	\rightarrow
Variance since December 2016	31.4%	1



2017

2018

ACTIVITY



Adjusted Scheduled Activity (UDA)			
Month	2017	2018	
April	17	-2	
May	30	26	
June	53	32	
July	86	55	
August	100	90	
September	133	131	
October	142	166	
November	148	188	
December	162	195	
January	206		
February	231	_	
March	263		
April	282		
May	282		
June	282		

40 7 (201)						
	Quantity	Base Number	Contract	AT	Region	England
% of FP17s for the same patient ID Re-attending within 3 months - Children	15	154	9.7%	10.1%	11.5%	12.0%
% of FP17s for the same patient ID Re-attending within 3 months - Adults	0	3	0.0%	14.5%	15.8%	15.9%
% of FP17s for the same patient ID Re-attending between 3 & 9 months - Children	61	154	39.6%	59.2%	60.5%	58.0%
% of FP17s for the same patient ID Re-attending between 3 & 9 months - Adults	0	3	0.0%	50.6%	51.8%	50.5%
% of FP17s for Band 1 Urgent Courses	19	141	13.5%	10.3%	9.5%	9.0%
% of FP17s Relating to Free Repair or Replacements	0	141	0.0%	0.9%	0.7%	0.8%
% of FP17s Relating to Continuations	0	141	0.0%	1.1%	1.0%	1.1%
% of Patients satisfied with the dentistry they have received	1	1	N/A	92.2%	92.1%	91.5%
% of Patients satisfied with the time they had to wait for an appointment	1	1	N/A	86.5%	88.3%	87.9%

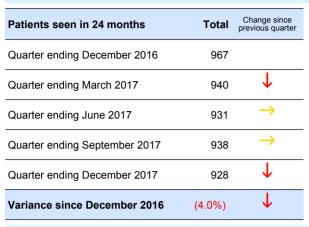


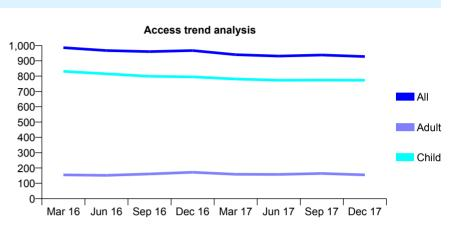
Q66 - Vital Signs At a Glance Contract Report for 324205/0001 - December 2017

Name or company name	MR DK BURGESS
Contract type name	GDS Contract
Purpose of contract	General and Orthodontic
Contract start date	01/04/2006
Contract end date	

17/18 Contracted general activity (UDA)	2,137
Carry forward general activity (UDA)	0
17/18 Contracted orthodontic activity (UOA)	728
Carry forward orthodontic activity (UOA)	5
Baseline contract value	£104,850.36

ACCESS*

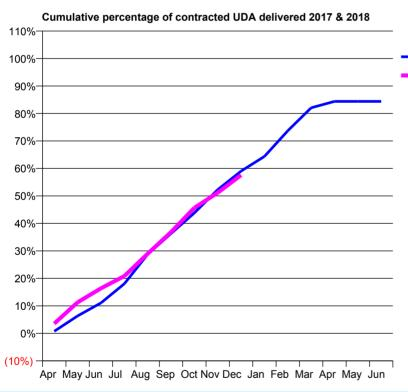




2017

2018

ACTIVITY



Adjusted Scheduled Activity (UDA			
Month	2017	2018	
April	16	76	
May	135	241	
June	237	350	
July	386	445	
August	614	619	
September	776	787	
October	936	976	
November	1,117	1,093	
December	1,262	1,231	
January	1,375		
February	1,575		
March	1,754		
April	1,804		
May	1,804		
June	1,804		

Q0/12.1.						
	Quantity	Base Number	Contract	AT	Region	England
% of FP17s for the same patient ID Re-attending within 3 months - Children	74	960	7.7%	10.1%	11.5%	12.0%
% of FP17s for the same patient ID Re-attending within 3 months - Adults	9	60	15.0%	14.5%	15.8%	15.9%
% of FP17s for the same patient ID Re-attending between 3 & 9 months - Children	671	960	69.9%	59.2%	60.5%	58.0%
% of FP17s for the same patient ID Re-attending between 3 & 9 months - Adults	25	60	41.7%	50.6%	51.8%	50.5%
% of FP17s for Band 1 Urgent Courses	8	907	0.9%	10.3%	9.5%	9.0%
% of FP17s Relating to Free Repair or Replacements	0	907	0.0%	0.9%	0.7%	0.8%
% of FP17s Relating to Continuations	0	907	0.0%	1.1%	1.0%	1.1%
% of Patients satisfied with the dentistry they have received	1	1	N/A	92.2%	92.1%	91.5%
% of Patients satisfied with the time they had to wait for an appointment	1	1	N/A	86.5%	88.3%	87.9%

^{*} This is based on patients treated on this contract for their most recent course of treatment.
Figures in italics indicate the base number of FP17s or Patient Questionnaire responses are less than 100. N/A is shown where the base number of responses is less than 10 during the period. % is calculated as Quantity/Base number*100



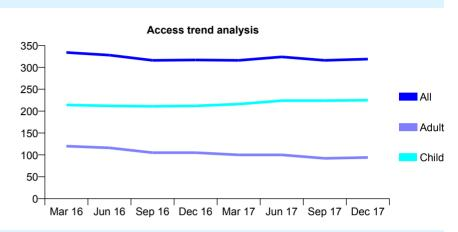
Q66 - Vital Signs At a Glance Contract Report for 329037/0001 - December 2017

Name or company name	MISS EL CHOUROT
Contract type name	GDS Contract
Purpose of contract	General
Contract start date	01/04/2006
Contract end date	

17/18 Contracted general activity (UDA)	700
Carry forward general activity (UDA)	-9
17/18 Contracted orthodontic activity (UOA)	0
Carry forward orthodontic activity (UOA)	0
Baseline contract value	£15,546.51

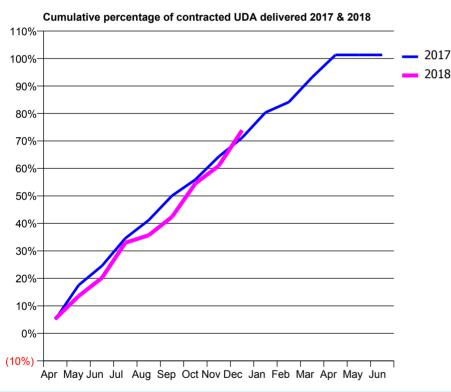
ACCESS*

Patients seen in 24 months	Total	Change since previous quarter
Quarter ending December 2016	317	
Quarter ending March 2017	316	\rightarrow
Quarter ending June 2017	324	1
Quarter ending September 2017	316	1
Quarter ending December 2017	319	\rightarrow
Variance since December 2016	0.6%	\rightarrow



2017

ACTIVITY



Adjusted Scheduled Activi	ty (UDA)
2017	2018
35	37
123	95
172	141
242	231
288	250
351	297
392	382
450	427
498	517
563	
589	
652	
709	
709	
709	
	2017 35 123 172 242 288 351 392 450 498 563 589 652 709 709

Q0/12.1.						
	Quantity	Base Number	Contract	AT	Region	England
% of FP17s for the same patient ID Re-attending within 3 months - Children	16	290	5.5%	10.1%	11.5%	12.0%
% of FP17s for the same patient ID Re-attending within 3 months - Adults	13	89	14.6%	14.5%	15.8%	15.9%
% of FP17s for the same patient ID Re-attending between 3 & 9 months - Children	213	290	73.4%	59.2%	60.5%	58.0%
% of FP17s for the same patient ID Re-attending between 3 & 9 months - Adults	40	89	44.9%	50.6%	51.8%	50.5%
% of FP17s for Band 1 Urgent Courses	21	352	6.0%	10.3%	9.5%	9.0%
% of FP17s Relating to Free Repair or Replacements	0	352	0.0%	0.9%	0.7%	0.8%
% of FP17s Relating to Continuations	0	352	0.0%	1.1%	1.0%	1.1%
% of Patients satisfied with the dentistry they have received	2	2	N/A	92.2%	92.1%	91.5%
% of Patients satisfied with the time they had to wait for an appointment	2	2	N/A	86.5%	88.3%	87.9%

^{*} This is based on patients treated on this contract for their most recent course of treatment.
Figures in italics indicate the base number of FP17s or Patient Questionnaire responses are less than 100. N/A is shown where the base number of responses is less than 10 during the period. % is calculated as Quantity/Base number*100



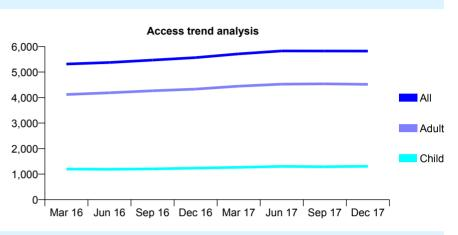
Q66 - Vital Signs At a Glance Contract Report for 331872/0001 - December 2017

Name or company name	MR SC PACE
Contract type name	GDS Contract
Purpose of contract	General
Contract start date	01/04/2006
Contract end date	

17/18 Contracted general activity (UDA)	17,536
Carry forward general activity (UDA)	0
17/18 Contracted orthodontic activity (UOA)	0
Carry forward orthodontic activity (UOA)	0
Baseline contract value	£460,047.32

ACCESS*

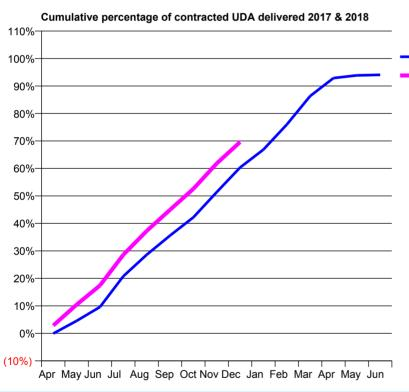




2017

2018

ACTIVITY



	Adjusted Scheduled Ad	tivity (UDA)
Month	2017	2018
April	-13	498
May	799	1,832
June	1,684	3,057
July	3,645	5,015
August	5,014	6,533
September	6,240	7,884
October	7,404	9,220
November	9,012	10,840
December	10,583	12,206
January	11,726	
February	13,322	_
March	15,137	
April	16,289	
May	16,458	
June	16,493	

COALITI						
	Quantity	Base Number	Contract	AT	Region	England
% of FP17s for the same patient ID Re-attending within 3 months - Children	108	1,685	6.4%	10.1%	11.5%	12.0%
% of FP17s for the same patient ID Re-attending within 3 months - Adults	722	5,231	13.8%	14.5%	15.8%	15.9%
% of FP17s for the same patient ID Re-attending between 3 & 9 months - Children	1,146	1,685	68.0%	59.2%	60.5%	58.0%
% of FP17s for the same patient ID Re-attending between 3 & 9 months - Adults	3,116	5,231	59.6%	50.6%	51.8%	50.5%
% of FP17s for Band 1 Urgent Courses	251	6,434	3.9%	10.3%	9.5%	9.0%
% of FP17s Relating to Free Repair or Replacements	132	6,434	2.1%	0.9%	0.7%	0.8%
% of FP17s Relating to Continuations	53	6,434	0.8%	1.1%	1.0%	1.1%
% of Patients satisfied with the dentistry they have received	10	11	90.9%	92.2%	92.1%	91.5%
% of Patients satisfied with the time they had to wait for an appointment	11	11	100.0%	86.5%	88.3%	87.9%

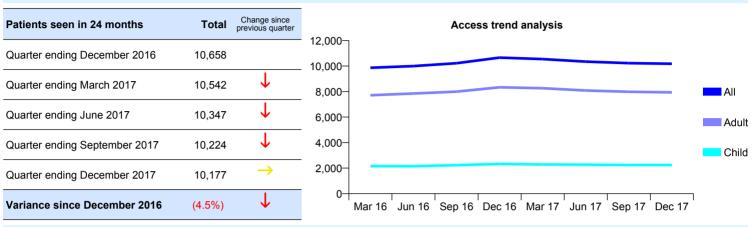


Q66 - Vital Signs At a Glance Contract Report for 331872/0002 - December 2017

Name or company name	MR SC PACE
Contract type name	GDS Contract
Purpose of contract	General
Contract start date	01/04/2006
Contract end date	

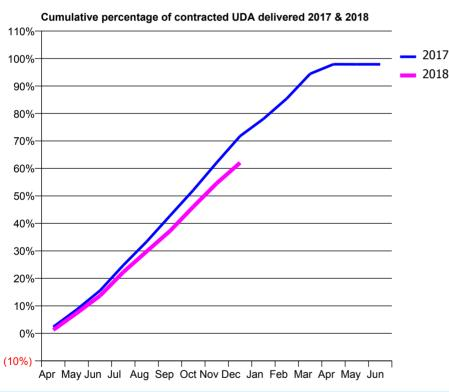
17/18 Contracted general activity (UDA)	37,242
Carry forward general activity (UDA)	790
17/18 Contracted orthodontic activity (UOA)	0
Carry forward orthodontic activity (UOA)	0
Baseline contract value	£1,012,879.20

ACCESS*



2017

ACTIVITY



	Adjusted Scheduled A	ctivity (UDA)
Month	2017	2018
April	872	465
May	3,213	2,735
June	5,784	5,096
July	9,236	8,304
August	12,428	11,105
September	15,933	13,876
October	19,416	17,164
November	23,139	20,340
December	26,727	23,117
January	29,059	
February	31,816	_
March	35,167	
April	36,461	
May	36,452	
June	36,452	

	Quantity	Base Number	Contract	AT	Region	England
% of FP17s for the same patient ID Re-attending within 3 months - Children	153	2,479	6.2%	10.1%	11.5%	12.0%
% of FP17s for the same patient ID Re-attending within 3 months - Adults	941	8,619	10.9%	14.5%	15.8%	15.9%
% of FP17s for the same patient ID Re-attending between 3 & 9 months - Children	1,604	2,479	64.7%	59.2%	60.5%	58.0%
% of FP17s for the same patient ID Re-attending between 3 & 9 months - Adults	5,742	8,619	66.6%	50.6%	51.8%	50.5%
% of FP17s for Band 1 Urgent Courses	415	10,598	3.9%	10.3%	9.5%	9.0%
% of FP17s Relating to Free Repair or Replacements	61	10,598	0.6%	0.9%	0.7%	0.8%
% of FP17s Relating to Continuations	25	10,598	0.2%	1.1%	1.0%	1.1%
% of Patients satisfied with the dentistry they have received	18	21	85.7%	92.2%	92.1%	91.5%
% of Patients satisfied with the time they had to wait for an appointment	19	21	90.5%	86.5%	88.3%	87.9%

^{*} This is based on patients treated on this contract for their most recent course of treatment.
Figures in italics indicate the base number of FP17s or Patient Questionnaire responses are less than 100. N/A is shown where the base number of responses is less than 10 during the period. % is calculated as Quantity/Base number*100

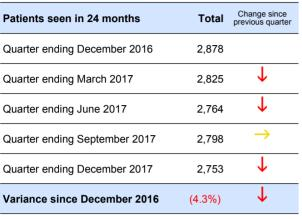


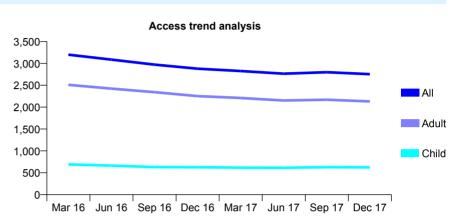
Q66 - Vital Signs At a Glance Contract Report for 331872/0003 - December 2017

Name or company name	MR SC PACE
Contract type name	GDS Contract
Purpose of contract	General
Contract start date	01/11/2012
Contract end date	_

17/18 Contracted general activity (UDA)	10,500
Carry forward general activity (UDA)	0
17/18 Contracted orthodontic activity (UOA)	0
Carry forward orthodontic activity (UOA)	0
Baseline contract value	£281,887.57

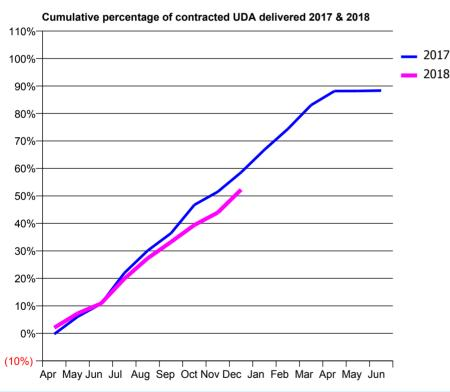
ACCESS*





2017

ACTIVITY



	Adjusted Scheduled Activ	vity (UDA)
Month	2017	2018
April	-27	216
May	575	760
June	1,020	1,141
July	2,085	2,084
August	2,859	2,868
September	3,462	3,492
October	4,441	4,138
November	4,893	4,613
December	5,563	5,490
January	6,346	
February	7,062	_
March	7,891	
April	8,373	
May	8,376	
June	8,391	

Q0/12/11						
	Quantity	Base Number	Contract	AT	Region	England
% of FP17s for the same patient ID Re-attending within 3 months - Children	53	711	7.5%	10.1%	11.5%	12.0%
% of FP17s for the same patient ID Re-attending within 3 months - Adults	456	2,507	18.2%	14.5%	15.8%	15.9%
% of FP17s for the same patient ID Re-attending between 3 & 9 months - Children	440	711	61.9%	59.2%	60.5%	58.0%
% of FP17s for the same patient ID Re-attending between 3 & 9 months - Adults	1,431	2,507	57.1%	50.6%	51.8%	50.5%
% of FP17s for Band 1 Urgent Courses	296	3,065	9.7%	10.3%	9.5%	9.0%
% of FP17s Relating to Free Repair or Replacements	115	3,065	3.8%	0.9%	0.7%	0.8%
% of FP17s Relating to Continuations	30	3,065	1.0%	1.1%	1.0%	1.1%
% of Patients satisfied with the dentistry they have received	8	8	N/A	92.2%	92.1%	91.5%
% of Patients satisfied with the time they had to wait for an appointment	5	8	N/A	86.5%	88.3%	87.9%



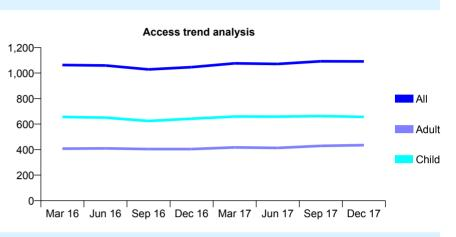
Q66 - Vital Signs At a Glance Contract Report for 335002/0002 - December 2017

Name or company name	MR AZ GITLIN
Contract type name	GDS Contract
Purpose of contract	General
Contract start date	01/04/2006
Contract end date	_

17/18 Contracted general activity (UDA)	2,079
Carry forward general activity (UDA)	-42
17/18 Contracted orthodontic activity (UOA)	0
Carry forward orthodontic activity (UOA)	0
Baseline contract value	£48,059.20

ACCESS*

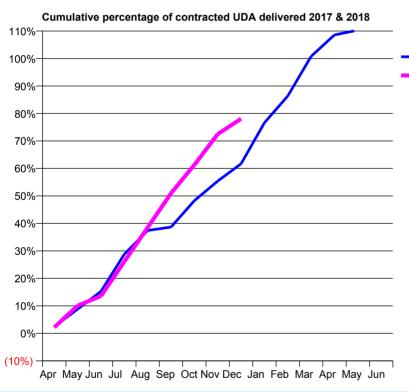




2017

2018

ACTIVITY



	Adjusted Scheduled Activ	rity (UDA)
Month	2017	2018
April	50	45
May	183	210
June	317	282
July	599	543
August	778	801
September	804	1,060
October	1,004	1,274
November	1,152	1,507
December	1,283	1,623
January	1,593	
February	1,795	
March	2,095	
April	2,258	
May	2,293	
June	2,294	
·		·

Q0/12.1.						
	Quantity	Base Number	Contract	AT	Region	England
% of FP17s for the same patient ID Re-attending within 3 months - Children	22	613	3.6%	10.1%	11.5%	12.0%
% of FP17s for the same patient ID Re-attending within 3 months - Adults	27	333	8.1%	14.5%	15.8%	15.9%
% of FP17s for the same patient ID Re-attending between 3 & 9 months - Children	342	613	55.8%	59.2%	60.5%	58.0%
% of FP17s for the same patient ID Re-attending between 3 & 9 months - Adults	148	333	44.4%	50.6%	51.8%	50.5%
% of FP17s for Band 1 Urgent Courses	17	832	2.0%	10.3%	9.5%	9.0%
% of FP17s Relating to Free Repair or Replacements	6	832	0.7%	0.9%	0.7%	0.8%
% of FP17s Relating to Continuations	1	832	0.1%	1.1%	1.0%	1.1%
% of Patients satisfied with the dentistry they have received	0	0	N/A	92.2%	92.1%	91.5%
% of Patients satisfied with the time they had to wait for an appointment	0	0	N/A	86.5%	88.3%	87.9%



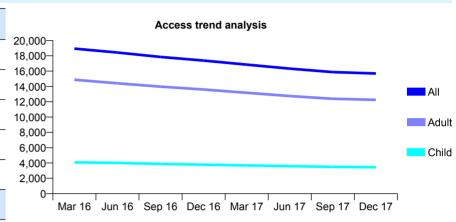
Q66 - Vital Signs At a Glance Contract Report for 335738/0001 - December 2017

Name or company name	MISS SJ YOUNG
Contract type name	GDS Contract
Purpose of contract	General
Contract start date	01/04/2006
Contract end date	

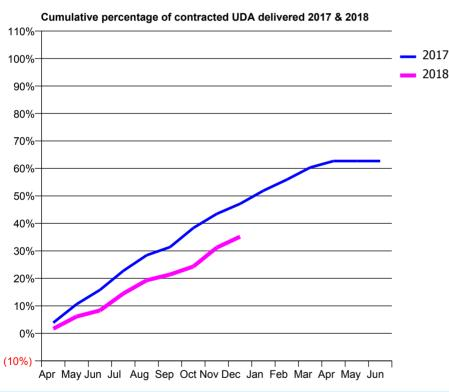
17/18 Contracted general activity (UDA)	57,051
Carry forward general activity (UDA)	0
17/18 Contracted orthodontic activity (UOA)	0
Carry forward orthodontic activity (UOA)	0
Baseline contract value	£1,320,956.15

ACCESS*





ACTIVITY



	Adjusted Scheduled Ac	tivity (UDA)
Month	2017	2018
April	2,409	959
May	6,593	3,498
June	9,816	4,756
July	14,133	8,279
August	17,650	11,014
September	19,494	12,221
October	23,818	13,876
November	26,992	17,797
December	29,262	20,066
January	32,233	
February	34,717	_
March	37,469	
April	38,926	
May	38,926	
June	38,926	

	Quantity	Base Number	Contract	AT	Region	England
% of FP17s for the same patient ID Re-attending within 3 months - Children	176	2,925	6.0%	10.1%	11.5%	12.0%
% of FP17s for the same patient ID Re-attending within 3 months - Adults	1,683	10,153	16.6%	14.5%	15.8%	15.9%
% of FP17s for the same patient ID Re-attending between 3 & 9 months - Children	1,072	2,925	36.6%	59.2%	60.5%	58.0%
% of FP17s for the same patient ID Re-attending between 3 & 9 months - Adults	3,185	10,153	31.4%	50.6%	51.8%	50.5%
% of FP17s for Band 1 Urgent Courses	1,515	10,578	14.3%	10.3%	9.5%	9.0%
% of FP17s Relating to Free Repair or Replacements	99	10,578	0.9%	0.9%	0.7%	0.8%
% of FP17s Relating to Continuations	193	10,578	1.8%	1.1%	1.0%	1.1%
% of Patients satisfied with the dentistry they have received	21	21	100.0%	92.2%	92.1%	91.5%
% of Patients satisfied with the time they had to wait for an appointment	14	21	66.7%	86.5%	88.3%	87.9%

^{*} This is based on patients treated on this contract for their most recent course of treatment.

Figures in italics indicate the base number of FP17s or Patient Questionnaire responses are less than 100. N/A is shown where the base number of responses is less than 10 during the period. % is calculated as Quantity/Base number*100



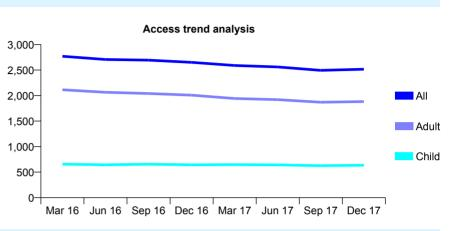
Q66 - Vital Signs At a Glance Contract Report for 337641/0001 - December 2017

Name or company name	MR MI STEWART
Contract type name	GDS Contract
Purpose of contract	General
Contract start date	01/04/2006
Contract end date	

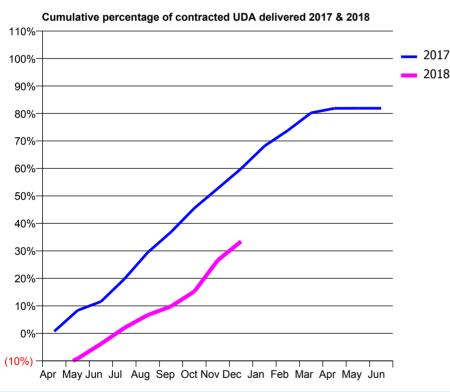
17/18 Contracted general activity (UDA)	5,600
Carry forward general activity (UDA)	950
17/18 Contracted orthodontic activity (UOA)	0
Carry forward orthodontic activity (UOA)	0
Baseline contract value	£142.329.34

ACCESS*





ACTIVITY



	Adjusted Scheduled Act	ivity (UDA)
Month	2017	2018
April	41	-744
May	468	-515
June	648	-216
July	1,107	111
August	1,647	373
September	2,065	550
October	2,552	854
November	2,951	1,489
December	3,356	1,874
January	3,816	
February	4,133	
March	4,494	
April	4,585	
May	4,586	
June	4,586	

40712111						
	Quantity	Base Number	Contract	AT	Region	England
% of FP17s for the same patient ID Re-attending within 3 months - Children	35	599	5.8%	10.1%	11.5%	12.0%
% of FP17s for the same patient ID Re-attending within 3 months - Adults	290	1,912	15.2%	14.5%	15.8%	15.9%
% of FP17s for the same patient ID Re-attending between 3 & 9 months - Children	263	599	43.9%	59.2%	60.5%	58.0%
% of FP17s for the same patient ID Re-attending between 3 & 9 months - Adults	813	1,912	42.5%	50.6%	51.8%	50.5%
% of FP17s for Band 1 Urgent Courses	177	1,591	11.1%	10.3%	9.5%	9.0%
% of FP17s Relating to Free Repair or Replacements	17	1,591	1.1%	0.9%	0.7%	0.8%
% of FP17s Relating to Continuations	25	1,591	1.6%	1.1%	1.0%	1.1%
% of Patients satisfied with the dentistry they have received	5	6	N/A	92.2%	92.1%	91.5%
% of Patients satisfied with the time they had to wait for an appointment	6	6	N/A	86.5%	88.3%	87.9%

^{*} This is based on patients treated on this contract for their most recent course of treatment.
Figures in italics indicate the base number of FP17s or Patient Questionnaire responses are less than 100. N/A is shown where the base number of responses is less than 10 during the period. % is calculated as Quantity/Base number*100



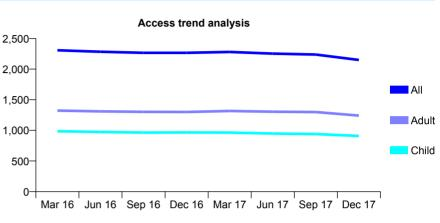
Q66 - Vital Signs At a Glance Contract Report for 340332/0001 - December 2017

Name or company name	MR CJ PRESTON
Contract type name	GDS Contract
Purpose of contract	General
Contract start date	01/05/2006
Contract end date	

17/18 Contracted general activity (UDA)	2,963
Carry forward general activity (UDA)	0
17/18 Contracted orthodontic activity (UOA)	0
Carry forward orthodontic activity (UOA)	0
Baseline contract value	£84,553.35

ACCESS*

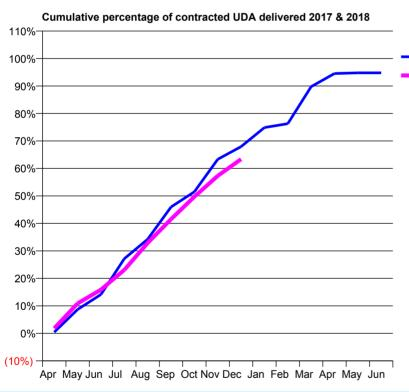




2017

2018

ACTIVITY



Adjusted Scheduled	Activity (UDA)
2017	2018
13	55
258	323
420	471
805	684
1,015	975
1,362	1,231
1,526	1,473
1,876	1,698
2,013	1,878
2,218	
2,260	
2,659	
2,801	
2,808	
2,808	
	2017 13 258 420 805 1,015 1,362 1,526 1,876 2,013 2,218 2,260 2,659 2,801 2,808

Q0/12/11						
	Quantity	Base Number	Contract	AT	Region	England
% of FP17s for the same patient ID Re-attending within 3 months - Children	51	1,050	4.9%	10.1%	11.5%	12.0%
% of FP17s for the same patient ID Re-attending within 3 months - Adults	167	1,278	13.1%	14.5%	15.8%	15.9%
% of FP17s for the same patient ID Re-attending between 3 & 9 months - Children	702	1,050	66.9%	59.2%	60.5%	58.0%
% of FP17s for the same patient ID Re-attending between 3 & 9 months - Adults	760	1,278	59.5%	50.6%	51.8%	50.5%
% of FP17s for Band 1 Urgent Courses	65	1,211	5.4%	10.3%	9.5%	9.0%
% of FP17s Relating to Free Repair or Replacements	4	1,211	0.3%	0.9%	0.7%	0.8%
% of FP17s Relating to Continuations	1	1,211	0.1%	1.1%	1.0%	1.1%
% of Patients satisfied with the dentistry they have received	1	1	N/A	92.2%	92.1%	91.5%
% of Patients satisfied with the time they had to wait for an appointment	1	1	N/A	86.5%	88.3%	87.9%



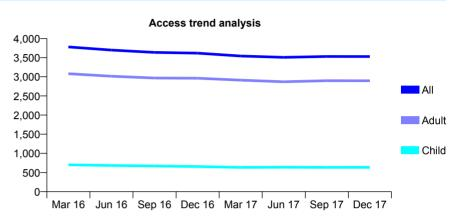
Q66 - Vital Signs At a Glance Contract Report for 354546/0001 - December 2017

Name or company name	MR MA ZARASVAND
Contract type name	GDS Contract
Purpose of contract	General
Contract start date	01/04/2006
Contract end date	

17/18 Contracted general activity (UDA)	9,537
Carry forward general activity (UDA)	-65
17/18 Contracted orthodontic activity (UOA)	0
Carry forward orthodontic activity (UOA)	0
Baseline contract value	£217,062.48

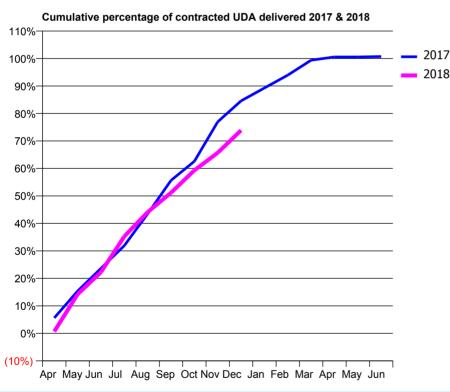
ACCESS*





2017

ACTIVITY



	vity (UDA)
2017	2018
535	65
1,469	1,358
2,255	2,123
3,045	3,364
4,149	4,207
5,308	4,880
5,969	5,658
7,340	6,265
8,067	7,046
8,514	
8,959	
9,479	
9,589	
9,590	
9,602	
	535 1,469 2,255 3,045 4,149 5,308 5,969 7,340 8,067 8,514 8,959 9,479 9,589 9,590

40.12.1						
	Quantity	Base Number	Contract	AT	Region	England
% of FP17s for the same patient ID Re-attending within 3 months - Children		756	0.9%	10.1%	11.5%	12.0%
% of FP17s for the same patient ID Re-attending within 3 months - Adults	162	3,175	5.1%	14.5%	15.8%	15.9%
% of FP17s for the same patient ID Re-attending between 3 & 9 months - Children	467	756	61.8%	59.2%	60.5%	58.0%
% of FP17s for the same patient ID Re-attending between 3 & 9 months - Adults	2,110	3,175	66.5%	50.6%	51.8%	50.5%
% of FP17s for Band 1 Urgent Courses	143	3,827	3.7%	10.3%	9.5%	9.0%
% of FP17s Relating to Free Repair or Replacements	3	3,827	0.1%	0.9%	0.7%	0.8%
% of FP17s Relating to Continuations	0	3,827	0.0%	1.1%	1.0%	1.1%
% of Patients satisfied with the dentistry they have received	12	12	100.0%	92.2%	92.1%	91.5%
% of Patients satisfied with the time they had to wait for an appointment	12	12	100.0%	86.5%	88.3%	87.9%

^{*} This is based on patients treated on this contract for their most recent course of treatment.



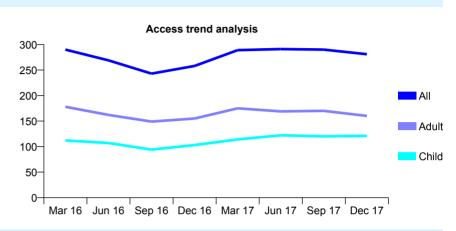
Q66 - Vital Signs At a Glance Contract Report for 367001/0002 - December 2017

Name or company name	MR RJ METCALFE
Contract type name	GDS Contract
Purpose of contract	General
Contract start date	02/06/2008
Contract end date	_

17/18 Contracted general activity (UDA)	535
Carry forward general activity (UDA)	-10
17/18 Contracted orthodontic activity (UOA)	0
Carry forward orthodontic activity (UOA)	0
Baseline contract value	£13,853.34

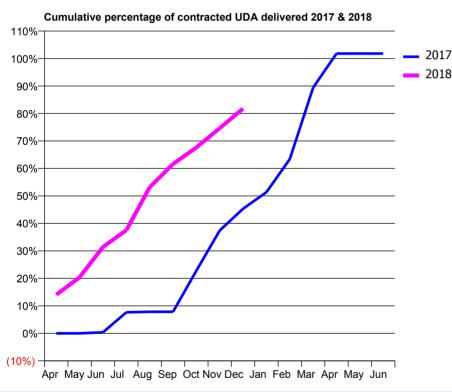
ACCESS*

Patients seen in 24 months	Total	Change since previous quarter
Quarter ending December 2016	258	
Quarter ending March 2017	289	1
Quarter ending June 2017	291	\rightarrow
Quarter ending September 2017	290	\rightarrow
Quarter ending December 2017	281	1
Variance since December 2016	8.9%	1



2017

ACTIVITY



	Adjusted Scheduled Activ	vity (UDA)
Month	2017	2018
April	0	75
May	0	109
June	2	168
July	41	201
August	42	284
September	42	330
October	122	362
November	200	399
December	243	437
January	275	
February	339	_
March	478	
April	545	
May	545	
June	545	

4071211						
	Quantity	Base Number	Contract	AT	Region	England
% of FP17s for the same patient ID Re-attending within 3 months - Children	9	109	8.3%	10.1%	11.5%	12.0%
% of FP17s for the same patient ID Re-attending within 3 months - Adults	30	117	25.6%	14.5%	15.8%	15.9%
% of FP17s for the same patient ID Re-attending between 3 & 9 months - Children	40	109	36.7%	59.2%	60.5%	58.0%
% of FP17s for the same patient ID Re-attending between 3 & 9 months - Adults	36	117	30.8%	50.6%	51.8%	50.5%
% of FP17s for Band 1 Urgent Courses	12	195	6.2%	10.3%	9.5%	9.0%
% of FP17s Relating to Free Repair or Replacements	6	195	3.1%	0.9%	0.7%	0.8%
% of FP17s Relating to Continuations	4	195	2.1%	1.1%	1.0%	1.1%
% of Patients satisfied with the dentistry they have received	2	3	N/A	92.2%	92.1%	91.5%
% of Patients satisfied with the time they had to wait for an appointment	3	3	N/A	86.5%	88.3%	87.9%



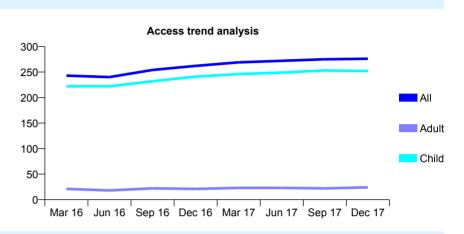
Q66 - Vital Signs At a Glance Contract Report for 560367/0001 - December 2017

Name or company name	Park Crescent Dental Practice
Contract type name	GDS Contract
Purpose of contract	General
Contract start date	01/04/2006
Contract end date	

17/18 Contracted general activity (UDA)	544
Carry forward general activity (UDA)	-11
17/18 Contracted orthodontic activity (UOA)	0
Carry forward orthodontic activity (UOA)	0
Baseline contract value	£10.484.20

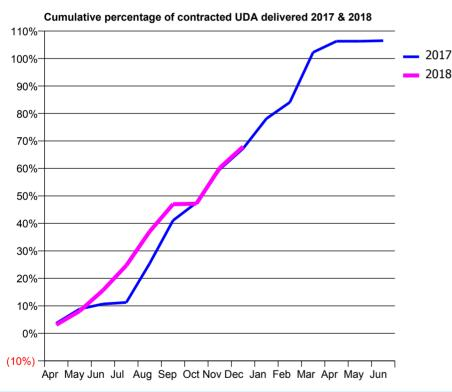
ACCESS*

Patients seen in 24 months		Change since previous quarter
Quarter ending December 2016	262	
Quarter ending March 2017	269	1
Quarter ending June 2017	272	\rightarrow
Quarter ending September 2017	275	\rightarrow
Quarter ending December 2017	276	\rightarrow
Variance since December 2016 5.3%		1



2017

ACTIVITY



	Adjusted Scheduled Activ	vity (UDA)
Month	2017	2018
April	20	17
May	48	44
June	58	85
July	61	134
August	138	202
September	223	256
October	259	257
November	325	328
December	366	370
January	425	
February	457	
March	556	
April	578	
May	578	
June	579	

40712111						
	Quantity	Base Number	Contract	AT	Region	England
% of FP17s for the same patient ID Re-attending within 3 months - Children	24	296	8.1%	10.1%	11.5%	12.0%
% of FP17s for the same patient ID Re-attending within 3 months - Adults	0	0	N/A	14.5%	15.8%	15.9%
% of FP17s for the same patient ID Re-attending between 3 & 9 months - Children	184	296	62.2%	59.2%	60.5%	58.0%
% of FP17s for the same patient ID Re-attending between 3 & 9 months - Adults	0	0	N/A	50.6%	51.8%	50.5%
% of FP17s for Band 1 Urgent Courses	3	279	1.1%	10.3%	9.5%	9.0%
% of FP17s Relating to Free Repair or Replacements	0	279	0.0%	0.9%	0.7%	0.8%
% of FP17s Relating to Continuations	0	279	0.0%	1.1%	1.0%	1.1%
% of Patients satisfied with the dentistry they have received	0	0	N/A	92.2%	92.1%	91.5%
% of Patients satisfied with the time they had to wait for an appointment	0	0	N/A	86.5%	88.3%	87.9%

^{*} This is based on patients treated on this contract for their most recent course of treatment.
Figures in italics indicate the base number of FP17s or Patient Questionnaire responses are less than 100. N/A is shown where the base number of responses is less than 10 during the period. % is calculated as Quantity/Base number*100



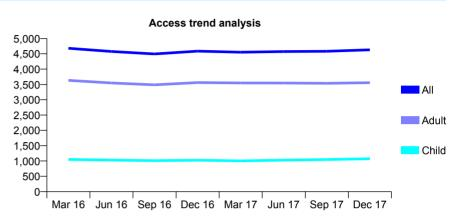
Q66 - Vital Signs At a Glance Contract Report for 565148/0001 - December 2017

Name or company name	MR PM PROSSER
Contract type name	GDS Contract
Purpose of contract	General
Contract start date	01/04/2006
Contract end date	_

17/18 Contracted general activity (UDA)	16,362
Carry forward general activity (UDA)	-156
17/18 Contracted orthodontic activity (UOA)	0
Carry forward orthodontic activity (UOA)	0
Baseline contract value	£425,544.71

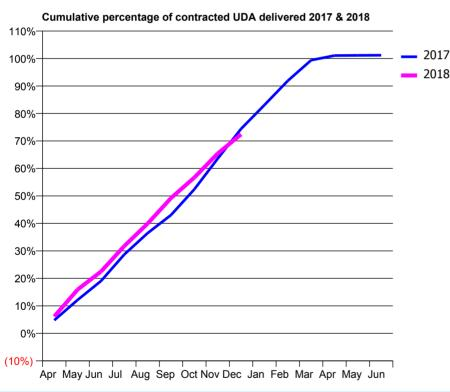
ACCESS*





2017

ACTIVITY



Adjusted Scheduled Act	ivity (UDA)
2017	2018
636	1,008
1,626	2,607
2,545	3,679
3,839	5,201
4,874	6,536
5,755	8,056
7,005	9,279
8,498	10,707
9,943	11,845
11,101	
12,278	
13,280	
13,505	
13,514	
13,518	
	2017 636 1,626 2,545 3,839 4,874 5,755 7,005 8,498 9,943 11,101 12,278 13,280 13,505 13,514

40712111						
	Quantity	Base Number	Contract	AT	Region	England
% of FP17s for the same patient ID Re-attending within 3 months - Children	138	1,370	10.1%	10.1%	11.5%	12.0%
% of FP17s for the same patient ID Re-attending within 3 months - Adults	856	4,525	18.9%	14.5%	15.8%	15.9%
% of FP17s for the same patient ID Re-attending between 3 & 9 months - Children	861	1,370	62.8%	59.2%	60.5%	58.0%
% of FP17s for the same patient ID Re-attending between 3 & 9 months - Adults	2,636	4,525	58.3%	50.6%	51.8%	50.5%
% of FP17s for Band 1 Urgent Courses	410	5,781	7.1%	10.3%	9.5%	9.0%
% of FP17s Relating to Free Repair or Replacements	113	5,781	2.0%	0.9%	0.7%	0.8%
% of FP17s Relating to Continuations	257	5,781	4.4%	1.1%	1.0%	1.1%
% of Patients satisfied with the dentistry they have received	6	6	N/A	92.2%	92.1%	91.5%
% of Patients satisfied with the time they had to wait for an appointment	6	6	N/A	86.5%	88.3%	87.9%

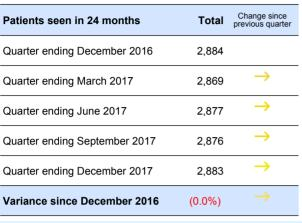


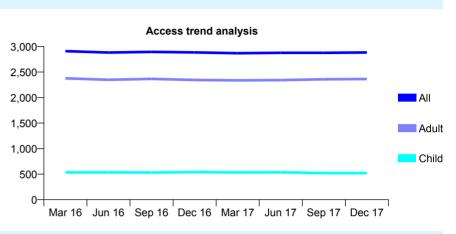
Q66 - Vital Signs At a Glance Contract Report for 566837/0001 - December 2017

Name or company name	MR K MCGAREY
Contract type name	GDS Contract
Purpose of contract	General
Contract start date	01/04/2006
Contract end date	

17/18 Contracted general activity (UDA)	10,175
Carry forward general activity (UDA)	-81
17/18 Contracted orthodontic activity (UOA)	0
Carry forward orthodontic activity (UOA)	0
Baseline contract value	£240,894.43

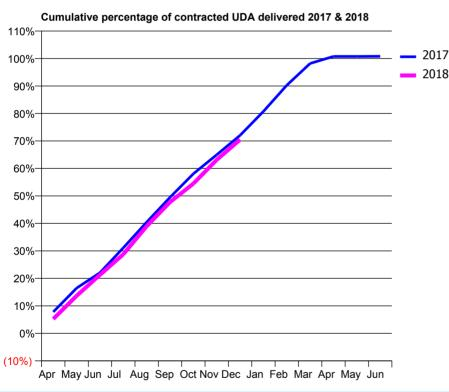
ACCESS*





2017

ACTIVITY



	Adjusted Scheduled Activ	vity (UDA)
Month	2017	2018
April	794	531
May	1,676	1,392
June	2,246	2,167
July	3,166	2,927
August	4,117	3,967
September	5,036	4,858
October	5,908	5,544
November	6,611	6,423
December	7,329	7,172
January	8,216	
February	9,183	
March	9,992	
April	10,250	
May	10,250	
June	10,256	

COALITI						
	Quantity	Base Number	Contract	AT	Region	England
% of FP17s for the same patient ID Re-attending within 3 months - Children	49	591	8.3%	10.1%	11.5%	12.0%
% of FP17s for the same patient ID Re-attending within 3 months - Adults	419	2,667	15.7%	14.5%	15.8%	15.9%
% of FP17s for the same patient ID Re-attending between 3 & 9 months - Children	375	591	63.5%	59.2%	60.5%	58.0%
% of FP17s for the same patient ID Re-attending between 3 & 9 months - Adults	1,531	2,667	57.4%	50.6%	51.8%	50.5%
% of FP17s for Band 1 Urgent Courses	194	3,127	6.2%	10.3%	9.5%	9.0%
% of FP17s Relating to Free Repair or Replacements	63	3,127	2.0%	0.9%	0.7%	0.8%
% of FP17s Relating to Continuations	73	3,127	2.3%	1.1%	1.0%	1.1%
% of Patients satisfied with the dentistry they have received	11	13	84.6%	92.2%	92.1%	91.5%
% of Patients satisfied with the time they had to wait for an appointment	12	13	92.3%	86.5%	88.3%	87.9%



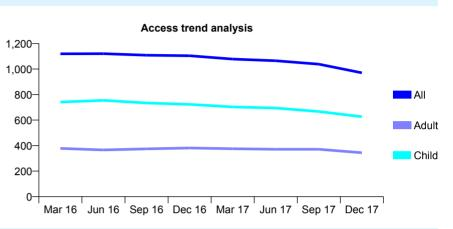
Q66 - Vital Signs At a Glance Contract Report for 575615/0001 - December 2017

Name or company name	Mr S F Hamilton
Contract type name	GDS Contract
Purpose of contract	General
Contract start date	01/04/2006
Contract end date	31/12/2017

17/18 Contracted general activity (UDA)	1,838
Carry forward general activity (UDA)	-49
17/18 Contracted orthodontic activity (UOA)	0
Carry forward orthodontic activity (UOA)	0
Baseline contract value	£40,931.43

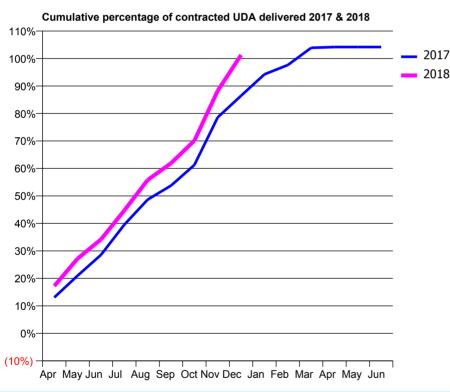
ACCESS*





2017

ACTIVITY



Adjusted Scheduled Act	ivity (UDA)
2017	2018
320	316
514	500
699	628
969	822
1,193	1,026
1,317	1,138
1,501	1,288
1,925	1,622
2,118	1,862
2,309	
2,392	
2,545	
2,552	
2,552	
2,552	
	2017 320 514 699 969 1,193 1,317 1,501 1,925 2,118 2,309 2,392 2,545 2,552 2,552

Q0/12.1.						
	Quantity	Base Number	Contract	AT	Region	England
% of FP17s for the same patient ID Re-attending within 3 months - Children	99	987	10.0%	10.1%	11.5%	12.0%
% of FP17s for the same patient ID Re-attending within 3 months - Adults	33	339	9.7%	14.5%	15.8%	15.9%
% of FP17s for the same patient ID Re-attending between 3 & 9 months - Children	726	987	73.6%	59.2%	60.5%	58.0%
% of FP17s for the same patient ID Re-attending between 3 & 9 months - Adults	234	339	69.0%	50.6%	51.8%	50.5%
% of FP17s for Band 1 Urgent Courses	40	1,321	3.0%	10.3%	9.5%	9.0%
% of FP17s Relating to Free Repair or Replacements	0	1,321	0.0%	0.9%	0.7%	0.8%
% of FP17s Relating to Continuations	0	1,321	0.0%	1.1%	1.0%	1.1%
% of Patients satisfied with the dentistry they have received	0	1	N/A	92.2%	92.1%	91.5%
% of Patients satisfied with the time they had to wait for an appointment	1	1	N/A	86.5%	88.3%	87.9%



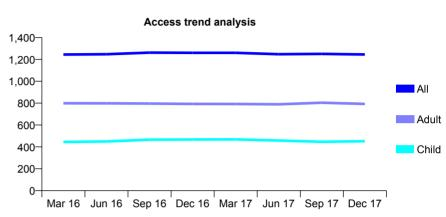
Q66 - Vital Signs At a Glance Contract Report for 632252/0002 - December 2017

Name or company name	MR R MACRAE
Contract type name	GDS Contract
Purpose of contract	General
Contract start date	01/04/2006
Contract end date	

17/18 Contracted general activity (UDA)	1,000
Carry forward general activity (UDA)	-20
17/18 Contracted orthodontic activity (UOA)	0
Carry forward orthodontic activity (UOA)	0
Baseline contract value	£21,649.80

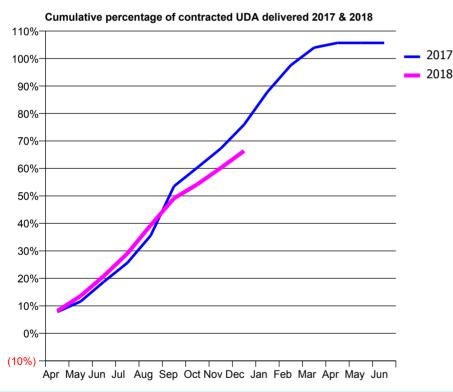
ACCESS*





2017

ACTIVITY



	Adjusted Scheduled Ad	ctivity (UDA)
Month	2017	2018
April	78	81
May	116	136
June	188	209
July	256	290
August	356	393
September	535	491
October	603	543
November	672	602
December	759	664
January	878	
February	975	
March	1,039	
April	1,057	
May	1,057	
June	1,057	

40712111						
	Quantity	Base Number	Contract	AT	Region	England
% of FP17s for the same patient ID Re-attending within 3 months - Children	29	527	5.5%	10.1%	11.5%	12.0%
% of FP17s for the same patient ID Re-attending within 3 months - Adults	130	920	14.1%	14.5%	15.8%	15.9%
% of FP17s for the same patient ID Re-attending between 3 & 9 months - Children	349	527	66.2%	59.2%	60.5%	58.0%
% of FP17s for the same patient ID Re-attending between 3 & 9 months - Adults	613	920	66.6%	50.6%	51.8%	50.5%
% of FP17s for Band 1 Urgent Courses	13	420	3.1%	10.3%	9.5%	9.0%
% of FP17s Relating to Free Repair or Replacements	1	420	0.2%	0.9%	0.7%	0.8%
% of FP17s Relating to Continuations	0	420	0.0%	1.1%	1.0%	1.1%
% of Patients satisfied with the dentistry they have received	1	1	N/A	92.2%	92.1%	91.5%
% of Patients satisfied with the time they had to wait for an appointment	0	1	N/A	86.5%	88.3%	87.9%

^{*} This is based on patients treated on this contract for their most recent course of treatment.
Figures in italics indicate the base number of FP17s or Patient Questionnaire responses are less than 100. N/A is shown where the base number of responses is less than 10 during the period. % is calculated as Quantity/Base number*100



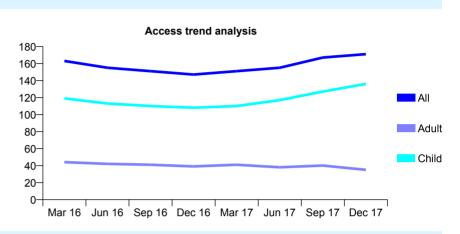
Q66 - Vital Signs At a Glance Contract Report for 636185/0001 - December 2017

Name or company name	Stembridge Elliot - Quay Dental Partnership
Contract type name	GDS Contract
Purpose of contract	General
Contract start date	01/04/2006
Contract end date	

17/18 Contracted general activity (UDA)	774
Carry forward general activity (UDA)	0
17/18 Contracted orthodontic activity (UOA)	0
Carry forward orthodontic activity (UOA)	0
Baseline contract value	£17,744.19

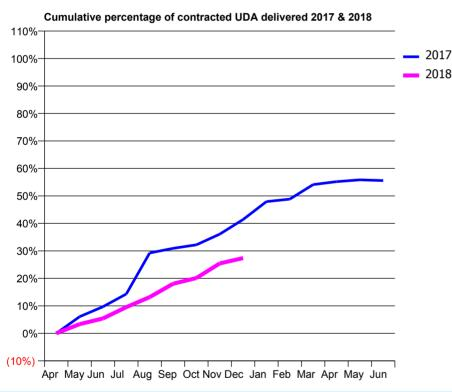
ACCESS*

Patients seen in 24 months	Total	Change since previous quarter
Quarter ending December 2016	147	
Quarter ending March 2017	151	1
Quarter ending June 2017	155	1
Quarter ending September 2017	167	1
Quarter ending December 2017	171	1
Variance since December 2016	16.3%	↑



2017

ACTIVITY



	Adjusted Scheduled Activit	y (UDA)
Month	2017	2018
April	0	0
May	47	26
June	75	42
July	111	74
August	226	102
September	239	140
October	249	156
November	279	197
December	321	212
January	371	
February	378	
March	419	
April	427	
May	432	
June	430	

Q0/12.1.						
	Quantity	Base Number	Contract	AT	Region	England
% of FP17s for the same patient ID Re-attending within 3 months - Children	9	160	5.6%	10.1%	11.5%	12.0%
% of FP17s for the same patient ID Re-attending within 3 months - Adults	0	11	0.0%	14.5%	15.8%	15.9%
% of FP17s for the same patient ID Re-attending between 3 & 9 months - Children	74	160	46.3%	59.2%	60.5%	58.0%
% of FP17s for the same patient ID Re-attending between 3 & 9 months - Adults	8	11	72.7%	50.6%	51.8%	50.5%
% of FP17s for Band 1 Urgent Courses	5	166	3.0%	10.3%	9.5%	9.0%
% of FP17s Relating to Free Repair or Replacements	1	166	0.6%	0.9%	0.7%	0.8%
% of FP17s Relating to Continuations	0	166	0.0%	1.1%	1.0%	1.1%
% of Patients satisfied with the dentistry they have received	0	0	N/A	92.2%	92.1%	91.5%
% of Patients satisfied with the time they had to wait for an appointment	0	0	N/A	86.5%	88.3%	87.9%



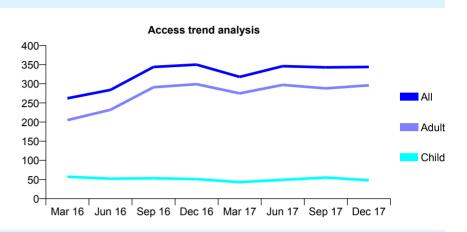
Q66 - Vital Signs At a Glance Contract Report for 641308/0002 - December 2017

Name or company name	MR JN CHOPE
Contract type name	GDS Contract
Purpose of contract	General
Contract start date	01/04/2006
Contract end date	

17/18 Contracted general activity (UDA)	265
Carry forward general activity (UDA)	0
17/18 Contracted orthodontic activity (UOA)	0
Carry forward orthodontic activity (UOA)	0
Baseline contract value	£70,962.77

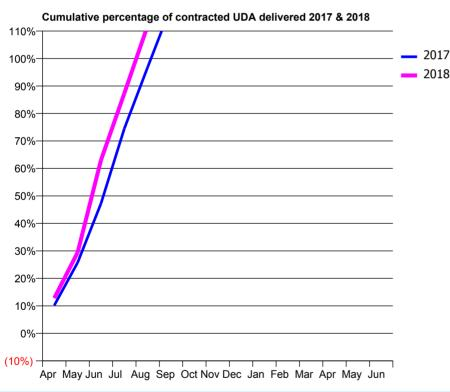
ACCESS*

Patients seen in 24 months	Total	Change since previous quarter
Quarter ending December 2016	350	
Quarter ending March 2017	318	1
Quarter ending June 2017	346	1
Quarter ending September 2017	343	\rightarrow
Quarter ending December 2017	344	\rightarrow
Variance since December 2016	(1.7%)	1



2017

ACTIVITY



Adjusted Scheduled Activity (UDA)			
Month	2017	2018	
April	27	34	
May	68	78	
June	125	167	
July	197	231	
August	257	297	
September	315	368	
October	354	422	
November	390	477	
December	418	510	
January	464		
February	492	_	
March	553		
April	572		
May	574		
June	573		

40712111						
	Quantity	Base Number	Contract	AT	Region	England
% of FP17s for the same patient ID Re-attending within 3 months - Children	11	72	15.3%	10.1%	11.5%	12.0%
% of FP17s for the same patient ID Re-attending within 3 months - Adults	4	206	1.9%	14.5%	15.8%	15.9%
% of FP17s for the same patient ID Re-attending between 3 & 9 months - Children	33	72	45.8%	59.2%	60.5%	58.0%
% of FP17s for the same patient ID Re-attending between 3 & 9 months - Adults	32	206	15.5%	50.6%	51.8%	50.5%
% of FP17s for Band 1 Urgent Courses	7	271	2.6%	10.3%	9.5%	9.0%
% of FP17s Relating to Free Repair or Replacements	1	271	0.4%	0.9%	0.7%	0.8%
% of FP17s Relating to Continuations	3	271	1.1%	1.1%	1.0%	1.1%
% of Patients satisfied with the dentistry they have received	2	3	N/A	92.2%	92.1%	91.5%
% of Patients satisfied with the time they had to wait for an appointment	2	3	N/A	86.5%	88.3%	87.9%



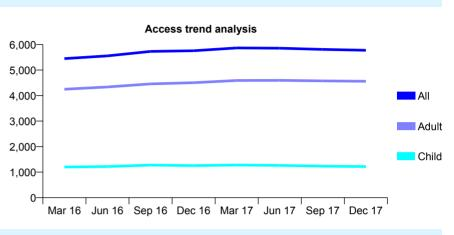
Q66 - Vital Signs At a Glance Contract Report for 641308/0003 - December 2017

Name or company name	MR JN CHOPE
Contract type name	GDS Contract
Purpose of contract	General
Contract start date	01/10/2009
Contract end date	

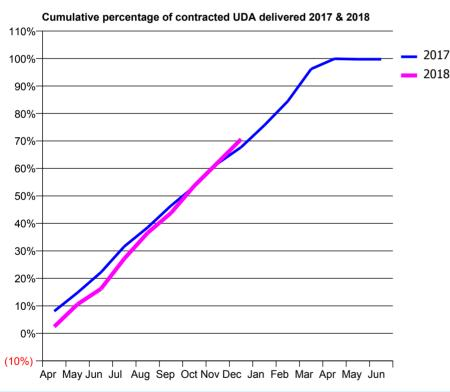
17/18 Contracted general activity (UDA)	19,500
Carry forward general activity (UDA)	-39
17/18 Contracted orthodontic activity (UOA)	0
Carry forward orthodontic activity (UOA)	0
Baseline contract value	£592.237.74

ACCESS*





ACTIVITY



	Adjusted Scheduled Act	ivity (UDA)
Month	2017	2018
April	1,572	474
May	2,892	2,071
June	4,334	3,164
July	6,169	5,301
August	7,515	7,134
September	9,061	8,546
October	10,421	10,473
November	12,054	12,115
December	13,205	13,775
January	14,765	
February	16,469	_
March	18,755	
April	19,480	
May	19,446	
June	19,445	

40712111						
	Quantity	Base Number	Contract	AT	Region	England
% of FP17s for the same patient ID Re-attending within 3 months - Children	180	1,347	13.4%	10.1%	11.5%	12.0%
% of FP17s for the same patient ID Re-attending within 3 months - Adults	917	5,021	18.3%	14.5%	15.8%	15.9%
% of FP17s for the same patient ID Re-attending between 3 & 9 months - Children	787	1,347	58.4%	59.2%	60.5%	58.0%
% of FP17s for the same patient ID Re-attending between 3 & 9 months - Adults	2,887	5,021	57.5%	50.6%	51.8%	50.5%
% of FP17s for Band 1 Urgent Courses	827	6,053	13.7%	10.3%	9.5%	9.0%
% of FP17s Relating to Free Repair or Replacements	62	6,053	1.0%	0.9%	0.7%	0.8%
% of FP17s Relating to Continuations	118	6,053	1.9%	1.1%	1.0%	1.1%
% of Patients satisfied with the dentistry they have received	77	85	90.6%	92.2%	92.1%	91.5%
% of Patients satisfied with the time they had to wait for an appointment	71	85	83.5%	86.5%	88.3%	87.9%

^{*} This is based on patients treated on this contract for their most recent course of treatment.
Figures in italics indicate the base number of FP17s or Patient Questionnaire responses are less than 100. N/A is shown where the base number of responses is less than 10 during the period. % is calculated as Quantity/Base number*100



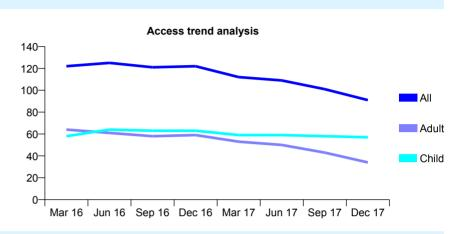
Q66 - Vital Signs At a Glance Contract Report for 642096/0001 - December 2017

Name or company name	MR RA JENKINS
Contract type name	GDS Contract
Purpose of contract	General
Contract start date	01/04/2006
Contract end date	_

17/18 Contracted general activity (UDA)	700
Carry forward general activity (UDA)	0
17/18 Contracted orthodontic activity (UOA)	0
Carry forward orthodontic activity (UOA)	0
Baseline contract value	£16,211.10

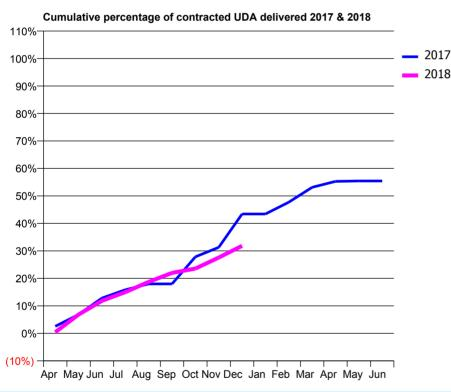
ACCESS*

Patients seen in 24 months	Total	Change since previous quarter
Quarter ending December 2016	122	
Quarter ending March 2017	112	1
Quarter ending June 2017	109	\
Quarter ending September 2017	101	\
Quarter ending December 2017	91	\
Variance since December 2016	(25.4%)	\



2017

ACTIVITY



Adjusted Scheduled Activity (UDA)			
Month	2017	2018	
April	18	3	
May	48	48	
June	90	83	
July	111	105	
August	126	131	
September	126	154	
October	195	165	
November	219	193	
December	304	223	
January	304		
February	334	_	
March	372		
April	387		
May	388		
June	388		

20/12/1						
	Quantity	Base Number	Contract	AT	Region	England
% of FP17s for the same patient ID Re-attending within 3 months - Children	8	74	10.8%	10.1%	11.5%	12.0%
% of FP17s for the same patient ID Re-attending within 3 months - Adults	5	38	13.2%	14.5%	15.8%	15.9%
% of FP17s for the same patient ID Re-attending between 3 & 9 months - Children	53	74	71.6%	59.2%	60.5%	58.0%
% of FP17s for the same patient ID Re-attending between 3 & 9 months - Adults	32	38	84.2%	50.6%	51.8%	50.5%
% of FP17s for Band 1 Urgent Courses	0	102	0.0%	10.3%	9.5%	9.0%
% of FP17s Relating to Free Repair or Replacements	0	102	0.0%	0.9%	0.7%	0.8%
% of FP17s Relating to Continuations	0	102	0.0%	1.1%	1.0%	1.1%
% of Patients satisfied with the dentistry they have received	1	1	N/A	92.2%	92.1%	91.5%
% of Patients satisfied with the time they had to wait for an appointment	1	1	N/A	86.5%	88.3%	87.9%



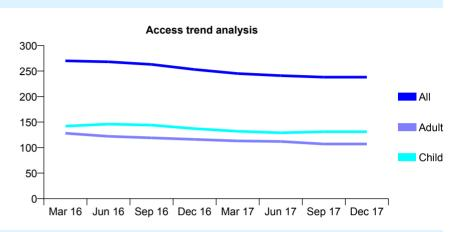
Q66 - Vital Signs At a Glance Contract Report for 648949/0001 - December 2017

Name or company name	MR AC POWELL
Contract type name	GDS Contract
Purpose of contract	General
Contract start date	01/04/2006
Contract end date	

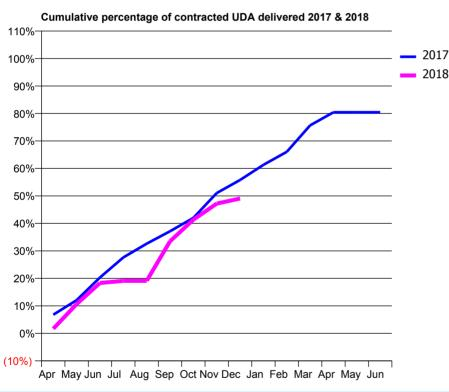
17/18 Contracted general activity (UDA)	650
Carry forward general activity (UDA)	0
17/18 Contracted orthodontic activity (UOA)	0
Carry forward orthodontic activity (UOA)	0
Baseline contract value	£21,705.22

ACCESS*

Patients seen in 24 months	Total	Change since previous quarter
Quarter ending December 2016	253	
Quarter ending March 2017	245	1
Quarter ending June 2017	241	→
Quarter ending September 2017	238	→
Quarter ending December 2017	238	\rightarrow
Variance since December 2016	(5.9%)	\



ACTIVITY



Adjusted Scheduled Activity (UDA)					
2017	2018				
54	11				
97	69				
163	119				
221	124				
261	124				
297	218				
336	269				
408	307				
446	319				
490					
528	_				
605					
643					
643					
643					
	2017 54 97 163 221 261 297 336 408 446 490 528 605 643 643				

QUALITY

40712111						
	Quantity	Base Number	Contract	AT	Region	England
% of FP17s for the same patient ID Re-attending within 3 months - Children	2	119	1.7%	10.1%	11.5%	12.0%
% of FP17s for the same patient ID Re-attending within 3 months - Adults	3	69	4.3%	14.5%	15.8%	15.9%
% of FP17s for the same patient ID Re-attending between 3 & 9 months - Children	75	119	63.0%	59.2%	60.5%	58.0%
% of FP17s for the same patient ID Re-attending between 3 & 9 months - Adults	46	69	66.7%	50.6%	51.8%	50.5%
% of FP17s for Band 1 Urgent Courses	4	180	2.2%	10.3%	9.5%	9.0%
% of FP17s Relating to Free Repair or Replacements	0	180	0.0%	0.9%	0.7%	0.8%
% of FP17s Relating to Continuations	0	180	0.0%	1.1%	1.0%	1.1%
% of Patients satisfied with the dentistry they have received	0	0	N/A	92.2%	92.1%	91.5%
% of Patients satisfied with the time they had to wait for an appointment	0	0	N/A	86.5%	88.3%	87.9%

* This is based on patients treated on this contract for their most recent course of treatment.
Figures in italics indicate the base number of FP17s or Patient Questionnaire responses are less than 100. N/A is shown where the base number of responses is less than 10 during the period. % is calculated as Quantity/Base number*100

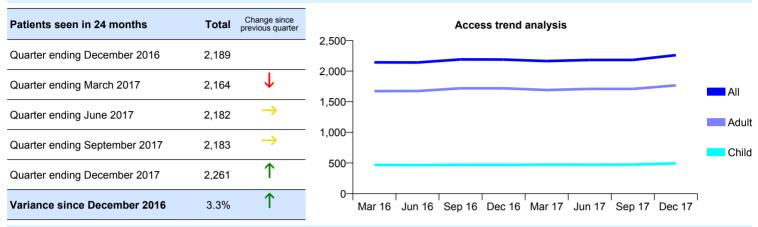


Q66 - Vital Signs At a Glance Contract Report for 673633/0001 - December 2017

Name or company name	MR A AHMADABADI-AGHDAM
Contract type name	GDS Contract
Purpose of contract	General
Contract start date	01/04/2006
Contract end date	

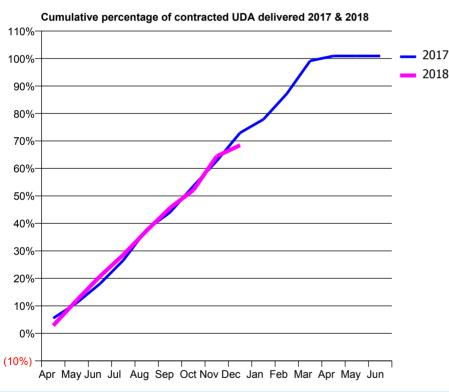
17/18 Contracted general activity (UDA)	7,290
Carry forward general activity (UDA)	-67
17/18 Contracted orthodontic activity (UOA)	0
Carry forward orthodontic activity (UOA)	0
Baseline contract value	£164.331.94

ACCESS*



2017

ACTIVITY



	Adjusted Scheduled Acti	vity (UDA)
Month	2017	2018
April	402	208
May	805	876
June	1,315	1,514
July	1,937	2,086
August	2,757	2,725
September	3,209	3,328
October	3,907	3,798
November	4,572	4,698
December	5,319	4,990
January	5,676	
February	6,356	
March	7,227	
April	7,357	
May	7,357	
June	7,357	

COALITI						
	Quantity	Base Number	Contract	AT	Region	England
% of FP17s for the same patient ID Re-attending within 3 months - Children	40	554	7.2%	10.1%	11.5%	12.0%
% of FP17s for the same patient ID Re-attending within 3 months - Adults	283	1,946	14.5%	14.5%	15.8%	15.9%
% of FP17s for the same patient ID Re-attending between 3 & 9 months - Children	347	554	62.6%	59.2%	60.5%	58.0%
% of FP17s for the same patient ID Re-attending between 3 & 9 months - Adults	1,214	1,946	62.4%	50.6%	51.8%	50.5%
% of FP17s for Band 1 Urgent Courses	236	2,413	9.8%	10.3%	9.5%	9.0%
% of FP17s Relating to Free Repair or Replacements	2	2,413	0.1%	0.9%	0.7%	0.8%
% of FP17s Relating to Continuations	16	2,413	0.7%	1.1%	1.0%	1.1%
% of Patients satisfied with the dentistry they have received	7	7	N/A	92.2%	92.1%	91.5%
% of Patients satisfied with the time they had to wait for an appointment	7	7	N/A	86.5%	88.3%	87.9%

^{*} This is based on patients treated on this contract for their most recent course of treatment.
Figures in italics indicate the base number of FP17s or Patient Questionnaire responses are less than 100. N/A is shown where the base number of responses is less than 10 during the period. % is calculated as Quantity/Base number*100



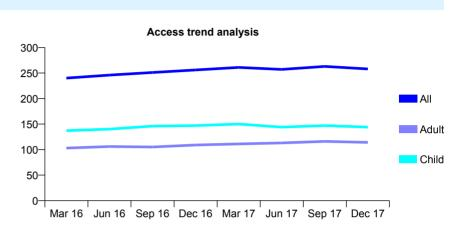
Q66 - Vital Signs At a Glance Contract Report for 679798/0001 - December 2017

Name or company name	MISS CE SHAW
Contract type name	GDS Contract
Purpose of contract	General
Contract start date	02/04/2012
Contract end date	

17/18 Contracted general activity (UDA)	548
Carry forward general activity (UDA)	0
17/18 Contracted orthodontic activity (UOA)	0
Carry forward orthodontic activity (UOA)	0
Baseline contract value	£12,833.28

ACCESS*

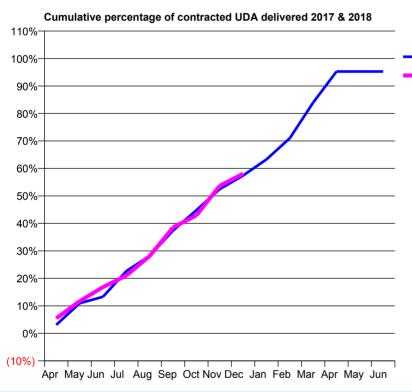
Patients seen in 24 months	Total	Change since previous quarter
Quarter ending December 2016	256	
Quarter ending March 2017	261	\rightarrow
Quarter ending June 2017	257	1
Quarter ending September 2017	263	1
Quarter ending December 2017	258	1
Variance since December 2016	0.8%	\rightarrow



2017

2018

ACTIVITY



	Adjusted Scheduled Activ	ity (UDA)
Month	2017	2018
April	17	30
May	60	64
June	73	92
July	124	115
August	154	154
September	205	211
October	246	235
November	288	294
December	315	318
January	347	
February	389	_
March	460	
April	522	
May	522	
June	522	

Q0/12.1.						
	Quantity	Base Number	Contract	AT	Region	England
% of FP17s for the same patient ID Re-attending within 3 months - Children	3	187	1.6%	10.1%	11.5%	12.0%
% of FP17s for the same patient ID Re-attending within 3 months - Adults	3	78	3.8%	14.5%	15.8%	15.9%
% of FP17s for the same patient ID Re-attending between 3 & 9 months - Children	147	187	78.6%	59.2%	60.5%	58.0%
% of FP17s for the same patient ID Re-attending between 3 & 9 months - Adults	44	78	56.4%	50.6%	51.8%	50.5%
% of FP17s for Band 1 Urgent Courses	1	246	0.4%	10.3%	9.5%	9.0%
% of FP17s Relating to Free Repair or Replacements	0	246	0.0%	0.9%	0.7%	0.8%
% of FP17s Relating to Continuations	0	246	0.0%	1.1%	1.0%	1.1%
% of Patients satisfied with the dentistry they have received	1	1	N/A	92.2%	92.1%	91.5%
% of Patients satisfied with the time they had to wait for an appointment	0	1	N/A	86.5%	88.3%	87.9%



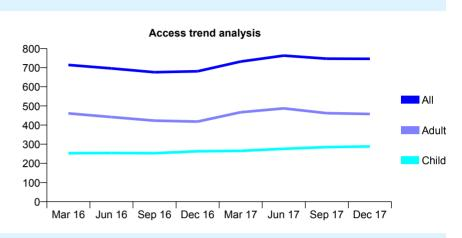
Q66 - Vital Signs At a Glance Contract Report for 680451/0001 - December 2017

Name or company name	MR CB MCCONNELL
Contract type name	GDS Contract
Purpose of contract	General
Contract start date	01/09/2007
Contract end date	

17/18 Contracted general activity (UDA)	3,134
Carry forward general activity (UDA)	105
17/18 Contracted orthodontic activity (UOA)	0
Carry forward orthodontic activity (UOA)	0
Baseline contract value	£70,747.67

ACCESS*

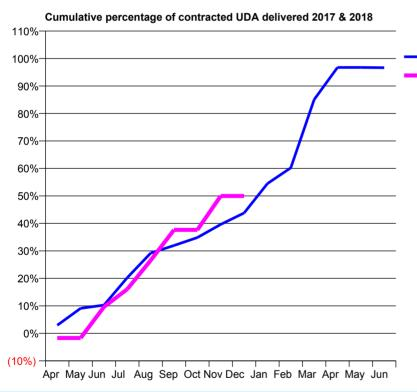
Patients seen in 24 months	Total	Change since previous quarter
Quarter ending December 2016	681	
Quarter ending March 2017	732	1
Quarter ending June 2017	763	1
Quarter ending September 2017	747	1
Quarter ending December 2017	746	\rightarrow
Variance since December 2016	9.5%	↑



2017

2018

ACTIVITY



	Adjusted Scheduled	Activity (UDA)
Month	2017	2018
April	92	-54
May	286	-54
June	322	302
July	636	504
August	915	832
September	1,002	1,180
October	1,093	1,180
November	1,242	1,566
December	1,372	1,566
January	1,707	
February	1,887	
March	2,665	
April	3,032	
May	3,032	
June	3,029	

Q0712111						
	Quantity	Base Number	Contract	AT	Region	England
% of FP17s for the same patient ID Re-attending within 3 months - Children	24	304	7.9%	10.1%	11.5%	12.0%
% of FP17s for the same patient ID Re-attending within 3 months - Adults	94	440	21.4%	14.5%	15.8%	15.9%
% of FP17s for the same patient ID Re-attending between 3 & 9 months - Children	158	304	52.0%	59.2%	60.5%	58.0%
% of FP17s for the same patient ID Re-attending between 3 & 9 months - Adults	196	440	44.5%	50.6%	51.8%	50.5%
% of FP17s for Band 1 Urgent Courses	61	661	9.2%	10.3%	9.5%	9.0%
% of FP17s Relating to Free Repair or Replacements	8	661	1.2%	0.9%	0.7%	0.8%
% of FP17s Relating to Continuations	8	661	1.2%	1.1%	1.0%	1.1%
% of Patients satisfied with the dentistry they have received	1	1	N/A	92.2%	92.1%	91.5%
% of Patients satisfied with the time they had to wait for an appointment	1	1	N/A	86.5%	88.3%	87.9%



Adult

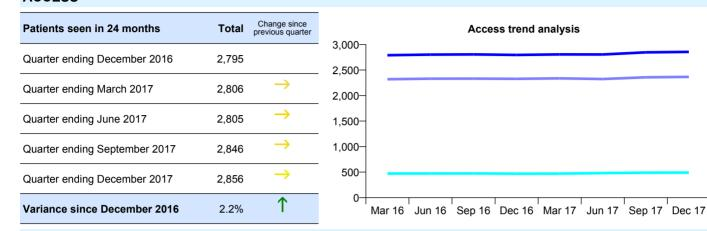
Child

Q66 - Vital Signs At a Glance Contract Report for 686530/0001 - December 2017


Name or company name	MR GS ABDOLL
Contract type name	GDS Contract
Purpose of contract	General
Contract start date	01/04/2006
Contract end date	

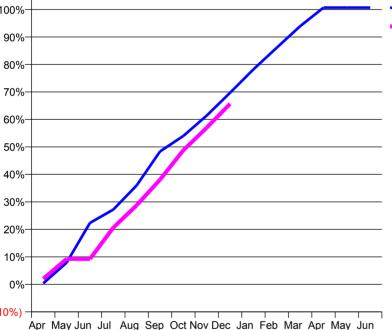
17/18 Contracted general activity (UDA)	7,550
Carry forward general activity (UDA)	-49
17/18 Contracted orthodontic activity (UOA)	0
Carry forward orthodontic activity (UOA)	0
Baseline contract value	£218,170.20

ACCESS*



ACTIVITY





	Adjusted Scheduled Activ	vity (UDA)
Month	2017	2018
April	28	153
May	584	699
June	1,654	699
July	2,015	1,559
August	2,664	2,174
September	3,579	2,875
October	3,997	3,686
November	4,544	4,303
December	5,159	4,958
January	5,789	
February	6,372	_
March	6,951	
April	7,449	
May	7,449	
June	7,449	

Q0/12/1						
	Quantity	Base Number	Contract	AT	Region	England
% of FP17s for the same patient ID Re-attending within 3 months - Children	21	392	5.4%	10.1%	11.5%	12.0%
% of FP17s for the same patient ID Re-attending within 3 months - Adults	402	2,579	15.6%	14.5%	15.8%	15.9%
% of FP17s for the same patient ID Re-attending between 3 & 9 months - Children	57	392	14.5%	59.2%	60.5%	58.0%
% of FP17s for the same patient ID Re-attending between 3 & 9 months - Adults	1,282	2,579	49.7%	50.6%	51.8%	50.5%
% of FP17s for Band 1 Urgent Courses	227	2,681	8.5%	10.3%	9.5%	9.0%
% of FP17s Relating to Free Repair or Replacements	12	2,681	0.4%	0.9%	0.7%	0.8%
% of FP17s Relating to Continuations	15	2,681	0.6%	1.1%	1.0%	1.1%
% of Patients satisfied with the dentistry they have received	2	3	N/A	92.2%	92.1%	91.5%
% of Patients satisfied with the time they had to wait for an appointment	2	3	N/A	86.5%	88.3%	87.9%

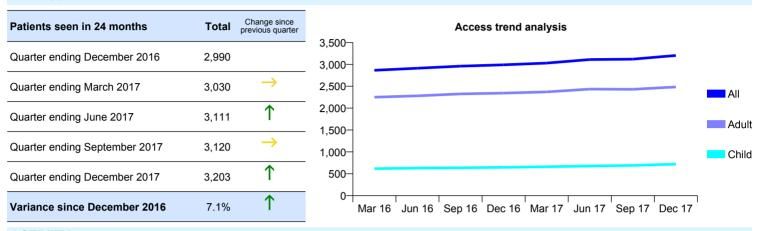


Q66 - Vital Signs At a Glance Contract Report for 686530/0002 - December 2017

Name or company name	MR GS ABDOLL
Contract type name	GDS Contract
Purpose of contract	General
Contract start date	01/04/2009
Contract end date	

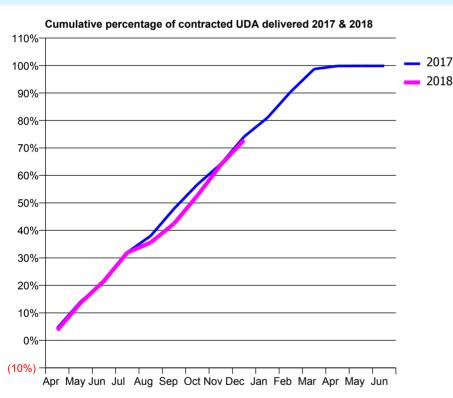
17/18 Contracted general activity (UDA)	7,280
Carry forward general activity (UDA)	12
17/18 Contracted orthodontic activity (UOA)	0
Carry forward orthodontic activity (UOA)	0
Baseline contract value	£197,833.04

ACCESS*



2017

ACTIVITY



Adjusted Scheduled Activity (UDA)				
Month	2017	2018		
April	326	266		
May	1,027	990		
June	1,546	1,574		
July	2,333	2,326		
August	2,768	2,590		
September	3,486	3,093		
October	4,128	3,833		
November	4,668	4,648		
December	5,395	5,305		
January	5,896			
February	6,587			
March	7,186			
April	7,267			
May	7,268			
June	7,268			

40712111						
	Quantity	Base Number	Contract	AT	Region	England
% of FP17s for the same patient ID Re-attending within 3 months - Children	42	787	5.3%	10.1%	11.5%	12.0%
% of FP17s for the same patient ID Re-attending within 3 months - Adults	320	2,320	13.8%	14.5%	15.8%	15.9%
% of FP17s for the same patient ID Re-attending between 3 & 9 months - Children	521	787	66.2%	59.2%	60.5%	58.0%
% of FP17s for the same patient ID Re-attending between 3 & 9 months - Adults	810	2,320	34.9%	50.6%	51.8%	50.5%
% of FP17s for Band 1 Urgent Courses	255	3,054	8.3%	10.3%	9.5%	9.0%
% of FP17s Relating to Free Repair or Replacements	11	3,054	0.4%	0.9%	0.7%	0.8%
% of FP17s Relating to Continuations	41	3,054	1.3%	1.1%	1.0%	1.1%
% of Patients satisfied with the dentistry they have received	6	6	N/A	92.2%	92.1%	91.5%
% of Patients satisfied with the time they had to wait for an appointment	6	6	N/A	86.5%	88.3%	87.9%

^{*} This is based on patients treated on this contract for their most recent course of treatment.
Figures in italics indicate the base number of FP17s or Patient Questionnaire responses are less than 100. N/A is shown where the base number of responses is less than 10 during the period. % is calculated as Quantity/Base number*100



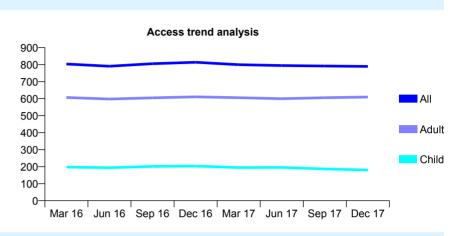
Q66 - Vital Signs At a Glance Contract Report for 688401/0001 - December 2017

Name or company name	MR C SILCOX
Contract type name	GDS Contract
Purpose of contract	General
Contract start date	01/04/2006
Contract end date	_

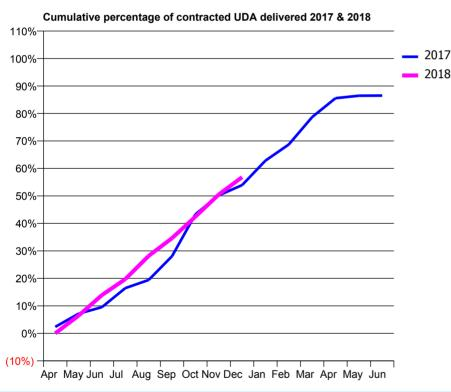
17/18 Contracted general activity (UDA)	2,500
Carry forward general activity (UDA)	0
17/18 Contracted orthodontic activity (UOA)	0
Carry forward orthodontic activity (UOA)	0
Baseline contract value	£58,833.12

ACCESS*

Patients seen in 24 months	Total	Change since previous quarter
Quarter ending December 2016	813	
Quarter ending March 2017	799	1
Quarter ending June 2017	794	\rightarrow
Quarter ending September 2017	791	\rightarrow
Quarter ending December 2017	789	\rightarrow
Variance since December 2016	(3.0%)	1



ACTIVITY



Adjusted Scheduled Activity (UDA)				
Month	2017	2018		
April	59	0		
May	179	162		
June	239	349		
July	412	493		
August	486	705		
September	702	866		
October	1,082	1,061		
November	1,255	1,263		
December	1,348	1,420		
January	1,571			
February	1,718			
March	1,967			
April	2,139			
May	2,161			
June	2,162			

	Quantity	Base Number	Contract	AT	Region	England
% of FP17s for the same patient ID Re-attending within 3 months - Children	24	232	10.3%	10.1%	11.5%	12.0%
% of FP17s for the same patient ID Re-attending within 3 months - Adults	132	764	17.3%	14.5%	15.8%	15.9%
% of FP17s for the same patient ID Re-attending between 3 & 9 months - Children	144	232	62.1%	59.2%	60.5%	58.0%
% of FP17s for the same patient ID Re-attending between 3 & 9 months - Adults	472	764	61.8%	50.6%	51.8%	50.5%
% of FP17s for Band 1 Urgent Courses	37	878	4.2%	10.3%	9.5%	9.0%
% of FP17s Relating to Free Repair or Replacements	6	878	0.7%	0.9%	0.7%	0.8%
% of FP17s Relating to Continuations	7	878	0.8%	1.1%	1.0%	1.1%
% of Patients satisfied with the dentistry they have received	5	5	N/A	92.2%	92.1%	91.5%
% of Patients satisfied with the time they had to wait for an appointment	5	5	N/A	86.5%	88.3%	87.9%

^{*} This is based on patients treated on this contract for their most recent course of treatment.
Figures in italics indicate the base number of FP17s or Patient Questionnaire responses are less than 100. N/A is shown where the base number of responses is less than 10 during the period. % is calculated as Quantity/Base number*100



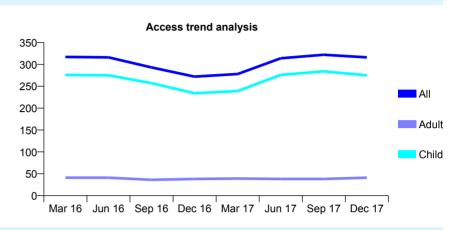
Q66 - Vital Signs At a Glance Contract Report for 689637/0002 - December 2017

Name or company name	Morwenna Dental
Contract type name	GDS Contract
Purpose of contract	General
Contract start date	01/01/2008
Contract end date	

17/18 Contracted general activity (UDA)	1,000
Carry forward general activity (UDA)	0
17/18 Contracted orthodontic activity (UOA)	0
Carry forward orthodontic activity (UOA)	0
Baseline contract value	£20,277.19

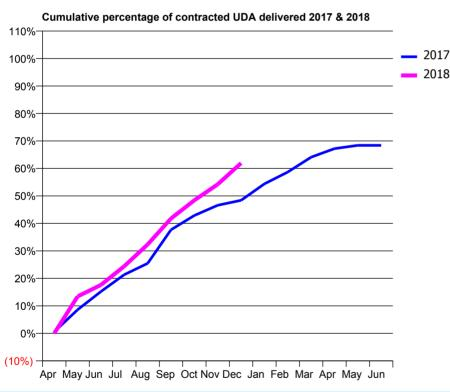
ACCESS*

Patients seen in 24 months	Total	Change since previous quarter
Quarter ending December 2016	272	
Quarter ending March 2017	278	1
Quarter ending June 2017	314	1
Quarter ending September 2017	322	1
Quarter ending December 2017	316	1
Variance since December 2016	16.2%	1



2017

ACTIVITY



	Adjusted Scheduled Activ	ity (UDA)
Month	2017	2018
April	6	0
May	86	134
June	152	176
July	214	244
August	255	324
September	377	418
October	429	484
November	466	542
December	484	619
January	544	
February	587	
March	641	
April	672	
May	684	
June	684	

40712111						
	Quantity	Base Number	Contract	AT	Region	England
% of FP17s for the same patient ID Re-attending within 3 months - Children	15	376	4.0%	10.1%	11.5%	12.0%
% of FP17s for the same patient ID Re-attending within 3 months - Adults	2	18	11.1%	14.5%	15.8%	15.9%
% of FP17s for the same patient ID Re-attending between 3 & 9 months - Children	203	376	54.0%	59.2%	60.5%	58.0%
% of FP17s for the same patient ID Re-attending between 3 & 9 months - Adults	8	18	44.4%	50.6%	51.8%	50.5%
% of FP17s for Band 1 Urgent Courses	7	371	1.9%	10.3%	9.5%	9.0%
% of FP17s Relating to Free Repair or Replacements	0	371	0.0%	0.9%	0.7%	0.8%
% of FP17s Relating to Continuations	8	371	2.2%	1.1%	1.0%	1.1%
% of Patients satisfied with the dentistry they have received	1	1	N/A	92.2%	92.1%	91.5%
% of Patients satisfied with the time they had to wait for an appointment	1	1	N/A	86.5%	88.3%	87.9%

^{*} This is based on patients treated on this contract for their most recent course of treatment.
Figures in italics indicate the base number of FP17s or Patient Questionnaire responses are less than 100. N/A is shown where the base number of responses is less than 10 during the period. % is calculated as Quantity/Base number*100



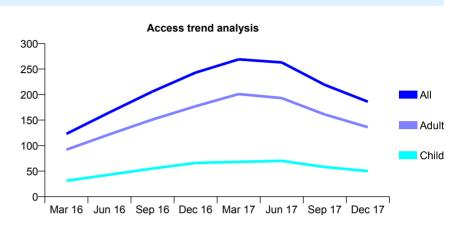
Q66 - Vital Signs At a Glance Contract Report for 712671/0001 - December 2017

Name or company name	MR G NAGY
Contract type name	GDS Contract
Purpose of contract	General
Contract start date	01/11/2015
Contract end date	26/06/2017

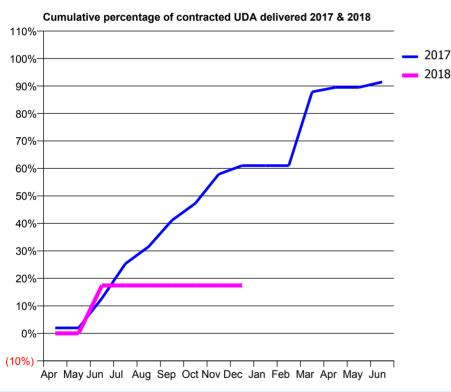
17/18 Contracted general activity (UDA)	219
Carry forward general activity (UDA)	0
17/18 Contracted orthodontic activity (UOA)	0
Carry forward orthodontic activity (UOA)	0
Baseline contract value	£9,400.37

ACCESS*

Patients seen in 24 months	Total	Change since previous quarter
Quarter ending December 2016	243	
Quarter ending March 2017	269	1
Quarter ending June 2017	263	1
Quarter ending September 2017	219	1
Quarter ending December 2017	186	1
Variance since December 2016	(23.5%)	\



ACTIVITY



Adjusted Scheduled Activity	ty (UDA)
2017	2018
18	0
18	0
117	38
232	38
289	38
376	38
433	38
530	38
558	38
558	
558	
804	
819	
819	
837	
	2017 18 18 117 232 289 376 433 530 558 558 558 804 819 819

40712111						
	Quantity	Base Number	Contract	AT	Region	England
% of FP17s for the same patient ID Re-attending within 3 months - Children	0	14	0.0%	10.1%	11.5%	12.0%
% of FP17s for the same patient ID Re-attending within 3 months - Adults	1	24	4.2%	14.5%	15.8%	15.9%
% of FP17s for the same patient ID Re-attending between 3 & 9 months - Children	6	14	42.9%	59.2%	60.5%	58.0%
% of FP17s for the same patient ID Re-attending between 3 & 9 months - Adults	13	24	54.2%	50.6%	51.8%	50.5%
% of FP17s for Band 1 Urgent Courses	1	26	3.8%	10.3%	9.5%	9.0%
% of FP17s Relating to Free Repair or Replacements	0	26	0.0%	0.9%	0.7%	0.8%
% of FP17s Relating to Continuations	0	26	0.0%	1.1%	1.0%	1.1%
% of Patients satisfied with the dentistry they have received	2	4	N/A	92.2%	92.1%	91.5%
% of Patients satisfied with the time they had to wait for an appointment	3	4	N/A	86.5%	88.3%	87.9%

^{*} This is based on patients treated on this contract for their most recent course of treatment.
Figures in italics indicate the base number of FP17s or Patient Questionnaire responses are less than 100. N/A is shown where the base number of responses is less than 10 during the period. % is calculated as Quantity/Base number*100



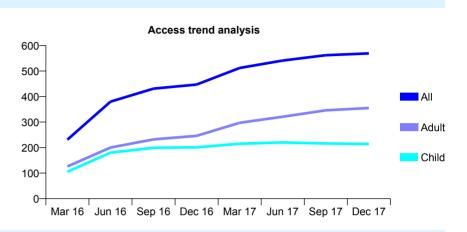
Q66 - Vital Signs At a Glance Contract Report for 723274/0002 - December 2017

Name or company name	Roseland Dental Healthcare
Contract type name	GDS Contract
Purpose of contract	General
Contract start date	01/12/2015
Contract end date	

17/18 Contracted general activity (UDA)	1,560
Carry forward general activity (UDA)	-22
17/18 Contracted orthodontic activity (UOA)	0
Carry forward orthodontic activity (UOA)	0
Baseline contract value	£42,080.78

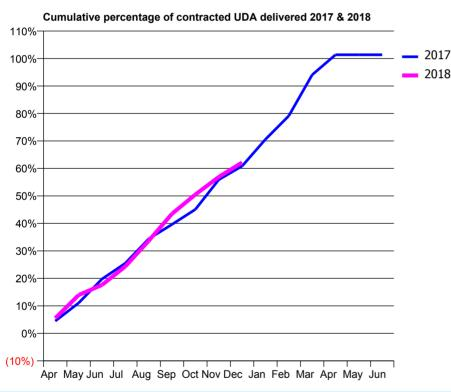
ACCESS*

Patients seen in 24 months	Total	Change since previous quarter
Quarter ending December 2016	447	
Quarter ending March 2017	512	1
Quarter ending June 2017	541	1
Quarter ending September 2017	562	1
Quarter ending December 2017	569	\rightarrow
Variance since December 2016	27.3%	1



2017

ACTIVITY



	Adjusted Scheduled Activi	ty (UDA)
Month	2017	2018
April	70	86
May	172	217
June	308	275
July	398	380
August	536	525
September	618	679
October	704	788
November	872	887
December	949	970
January	1,101	
February	1,234	
March	1,467	
April	1,581	
May	1,581	
June	1,581	

40712111						
	Quantity	Base Number	Contract	AT	Region	England
% of FP17s for the same patient ID Re-attending within 3 months - Children	21	304	6.9%	10.1%	11.5%	12.0%
% of FP17s for the same patient ID Re-attending within 3 months - Adults	24	317	7.6%	14.5%	15.8%	15.9%
% of FP17s for the same patient ID Re-attending between 3 & 9 months - Children	237	304	78.0%	59.2%	60.5%	58.0%
% of FP17s for the same patient ID Re-attending between 3 & 9 months - Adults	206	317	65.0%	50.6%	51.8%	50.5%
% of FP17s for Band 1 Urgent Courses	19	576	3.3%	10.3%	9.5%	9.0%
% of FP17s Relating to Free Repair or Replacements	2	576	0.3%	0.9%	0.7%	0.8%
% of FP17s Relating to Continuations	0	576	0.0%	1.1%	1.0%	1.1%
% of Patients satisfied with the dentistry they have received	0	0	N/A	92.2%	92.1%	91.5%
% of Patients satisfied with the time they had to wait for an appointment	0	0	N/A	86.5%	88.3%	87.9%

^{*} This is based on patients treated on this contract for their most recent course of treatment.
Figures in italics indicate the base number of FP17s or Patient Questionnaire responses are less than 100. N/A is shown where the base number of responses is less than 10 during the period. % is calculated as Quantity/Base number*100



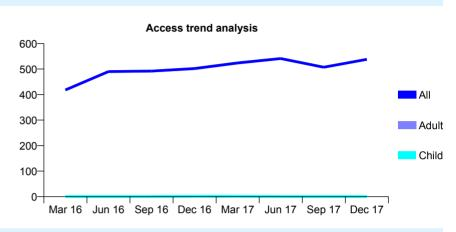
Q66 - Vital Signs At a Glance Contract Report for 723894/0001 - December 2017

Name or company name	MR DG LAMOND
Contract type name	PDS Contract
Purpose of contract	General
Contract start date	01/04/2006
Contract end date	31/03/2019

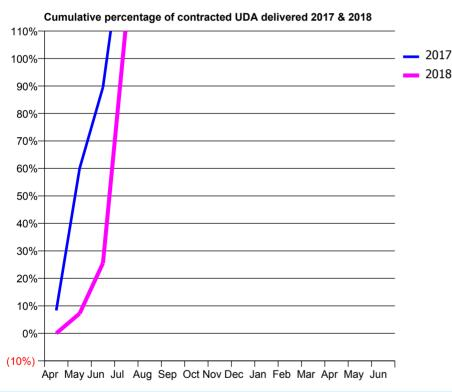
17/18 Contracted general activity (UDA)	180
Carry forward general activity (UDA)	0
17/18 Contracted orthodontic activity (UOA)	0
Carry forward orthodontic activity (UOA)	0
Baseline contract value	£127,724.53

ACCESS*

Patients seen in 24 months	Total	Change since previous quarter
Quarter ending December 2016	502	
Quarter ending March 2017	524	1
Quarter ending June 2017	541	1
Quarter ending September 2017	507	1
Quarter ending December 2017	538	1
Variance since December 2016	7.2%	↑



ACTIVITY



Adjusted Scheduled Activity (UDA)		
Month	2017	2018
April	15	0
May	108	13
June	161	46
July	272	204
August	344	215
September	369	215
October	454	215
November	490	215
December	680	310
January	844	
February	940	
March	1,113	
April	1,127	
May	1,204	
June	1,208	

40712111						
	Quantity	Base Number	Contract	AT	Region	England
% of FP17s for the same patient ID Re-attending within 3 months - Children	0	0	N/A	10.1%	11.5%	12.0%
% of FP17s for the same patient ID Re-attending within 3 months - Adults	20	231	8.7%	14.5%	15.8%	15.9%
% of FP17s for the same patient ID Re-attending between 3 & 9 months - Children	0	0	N/A	59.2%	60.5%	58.0%
% of FP17s for the same patient ID Re-attending between 3 & 9 months - Adults	32	231	13.9%	50.6%	51.8%	50.5%
% of FP17s for Band 1 Urgent Courses	3	174	1.7%	10.3%	9.5%	9.0%
% of FP17s Relating to Free Repair or Replacements	0	174	0.0%	0.9%	0.7%	0.8%
% of FP17s Relating to Continuations	2	174	1.1%	1.1%	1.0%	1.1%
% of Patients satisfied with the dentistry they have received	1	2	N/A	92.2%	92.1%	91.5%
% of Patients satisfied with the time they had to wait for an appointment	1	2	N/A	86.5%	88.3%	87.9%



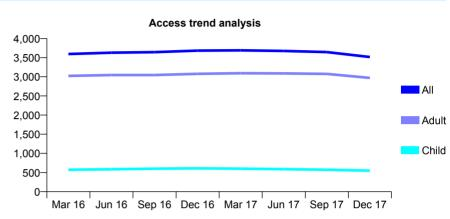
Q66 - Vital Signs At a Glance Contract Report for 725978/0001 - December 2017

Name or company name	MR PJ LE RUEZ
Contract type name	GDS Contract
Purpose of contract	General
Contract start date	01/04/2006
Contract end date	

17/18 Contracted general activity (UDA)	10,100
Carry forward general activity (UDA)	-202
17/18 Contracted orthodontic activity (UOA)	0
Carry forward orthodontic activity (UOA)	0
Baseline contract value	£269,643.63

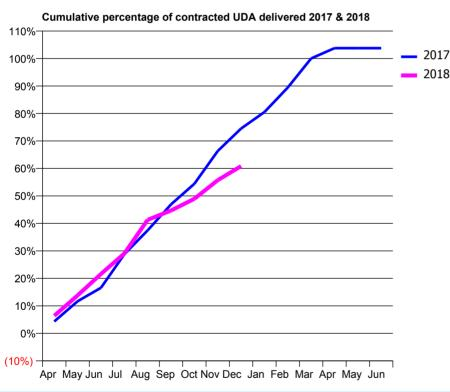
ACCESS*





2017

ACTIVITY



	Adjusted Scheduled Act	ivity (UDA)
Month	2017	2018
April	438	646
May	1,180	1,395
June	1,676	2,182
July	2,905	2,934
August	3,785	4,172
September	4,740	4,513
October	5,495	4,945
November	6,699	5,628
December	7,525	6,145
January	8,131	
February	9,033	
March	10,101	
April	10,479	
May	10,479	
June	10,479	

40712111						
	Quantity	Base Number	Contract	AT	Region	England
% of FP17s for the same patient ID Re-attending within 3 months - Children	30	539	5.6%	10.1%	11.5%	12.0%
% of FP17s for the same patient ID Re-attending within 3 months - Adults	356	2,941	12.1%	14.5%	15.8%	15.9%
% of FP17s for the same patient ID Re-attending between 3 & 9 months - Children	367	539	68.1%	59.2%	60.5%	58.0%
% of FP17s for the same patient ID Re-attending between 3 & 9 months - Adults	1,851	2,941	62.9%	50.6%	51.8%	50.5%
% of FP17s for Band 1 Urgent Courses	233	3,283	7.1%	10.3%	9.5%	9.0%
% of FP17s Relating to Free Repair or Replacements	36	3,283	1.1%	0.9%	0.7%	0.8%
% of FP17s Relating to Continuations	45	3,283	1.4%	1.1%	1.0%	1.1%
% of Patients satisfied with the dentistry they have received	7	7	N/A	92.2%	92.1%	91.5%
% of Patients satisfied with the time they had to wait for an appointment	7	7	N/A	86.5%	88.3%	87.9%

^{*} This is based on patients treated on this contract for their most recent course of treatment.
Figures in italics indicate the base number of FP17s or Patient Questionnaire responses are less than 100. N/A is shown where the base number of responses is less than 10 during the period. % is calculated as Quantity/Base number*100



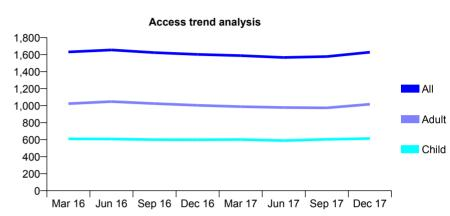
Q66 - Vital Signs At a Glance Contract Report for 736988/0002 - December 2017

Name or company name	MR GR COCKROFT
Contract type name	GDS Contract
Purpose of contract	General
Contract start date	01/04/2006
Contract end date	

17/18 Contracted general activity (UDA)	4,338
Carry forward general activity (UDA)	-14
17/18 Contracted orthodontic activity (UOA)	0
Carry forward orthodontic activity (UOA)	0
Baseline contract value	£108,718.63

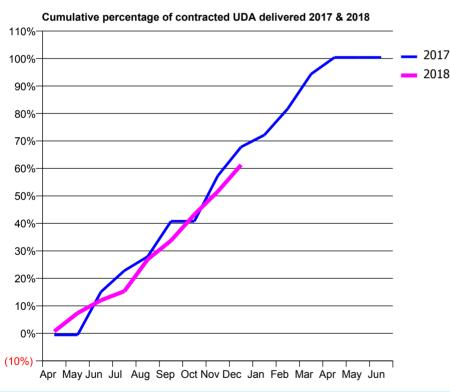
ACCESS*





2017

ACTIVITY



	Adjusted Scheduled Ad	tivity (UDA)
Month	2017	2018
April	-22	31
May	-22	320
June	580	522
July	875	664
August	1,073	1,167
September	1,565	1,465
October	1,565	1,876
November	2,199	2,238
December	2,603	2,659
January	2,770	
February	3,137	
March	3,622	
April	3,852	
May	3,852	
June	3,852	

40712111						
	Quantity	Base Number	Contract	AT	Region	England
% of FP17s for the same patient ID Re-attending within 3 months - Children	27	697	3.9%	10.1%	11.5%	12.0%
% of FP17s for the same patient ID Re-attending within 3 months - Adults	64	987	6.5%	14.5%	15.8%	15.9%
% of FP17s for the same patient ID Re-attending between 3 & 9 months - Children	475	697	68.1%	59.2%	60.5%	58.0%
% of FP17s for the same patient ID Re-attending between 3 & 9 months - Adults	638	987	64.6%	50.6%	51.8%	50.5%
% of FP17s for Band 1 Urgent Courses	4	1,572	0.3%	10.3%	9.5%	9.0%
% of FP17s Relating to Free Repair or Replacements	1	1,572	0.1%	0.9%	0.7%	0.8%
% of FP17s Relating to Continuations	0	1,572	0.0%	1.1%	1.0%	1.1%
% of Patients satisfied with the dentistry they have received	1	1	N/A	92.2%	92.1%	91.5%
% of Patients satisfied with the time they had to wait for an appointment	1	1	N/A	86.5%	88.3%	87.9%

^{*} This is based on patients treated on this contract for their most recent course of treatment.
Figures in italics indicate the base number of FP17s or Patient Questionnaire responses are less than 100. N/A is shown where the base number of responses is less than 10 during the period. % is calculated as Quantity/Base number*100



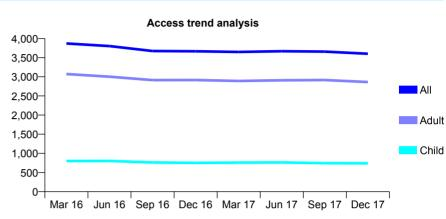
Q66 - Vital Signs At a Glance Contract Report for 738352/0006 - December 2017

Name or company name	MR TR JOHNSON
Contract type name	GDS Contract
Purpose of contract	General
Contract start date	01/08/2008
Contract end date	

17/18 Contracted general activity (UDA)	10,591
Carry forward general activity (UDA)	0
17/18 Contracted orthodontic activity (UOA)	0
Carry forward orthodontic activity (UOA)	0
Baseline contract value	£230,535.19

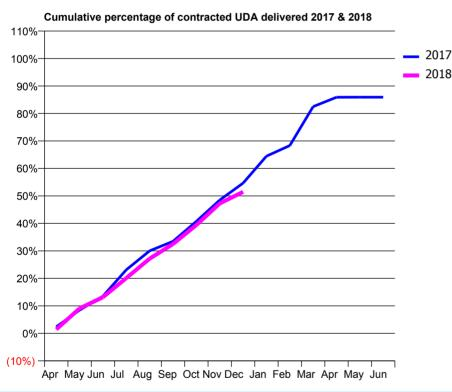
ACCESS*





2017

ACTIVITY



	Adjusted Scheduled Activ	ity (UDA)
Month	2017	2018
April	253	154
May	895	964
June	1,434	1,395
July	2,450	2,133
August	3,182	2,879
September	3,547	3,444
October	4,316	4,176
November	5,137	5,004
December	5,790	5,453
January	6,827	
February	7,236	
March	8,736	
April	9,096	
May	9,098	
June	9,098	

QUALITY

40/12/1						
	Quantity	Base Number	Contract	AT	Region	England
% of FP17s for the same patient ID Re-attending within 3 months - Children	41	822	5.0%	10.1%	11.5%	12.0%
% of FP17s for the same patient ID Re-attending within 3 months - Adults	566	3,357	16.9%	14.5%	15.8%	15.9%
% of FP17s for the same patient ID Re-attending between 3 & 9 months - Children	584	822	71.0%	59.2%	60.5%	58.0%
% of FP17s for the same patient ID Re-attending between 3 & 9 months - Adults	2,209	3,357	65.8%	50.6%	51.8%	50.5%
% of FP17s for Band 1 Urgent Courses	294	3,018	9.7%	10.3%	9.5%	9.0%
% of FP17s Relating to Free Repair or Replacements	0	3,018	0.0%	0.9%	0.7%	0.8%
% of FP17s Relating to Continuations	47	3,018	1.6%	1.1%	1.0%	1.1%
% of Patients satisfied with the dentistry they have received	9	10	90.0%	92.2%	92.1%	91.5%
% of Patients satisfied with the time they had to wait for an appointment	8	10	80.0%	86.5%	88.3%	87.9%

* This is based on patients treated on this contract for their most recent course of treatment.
Figures in italics indicate the base number of FP17s or Patient Questionnaire responses are less than 100. N/A is shown where the base number of responses is less than 10 during the period. % is calculated as Quantity/Base number*100



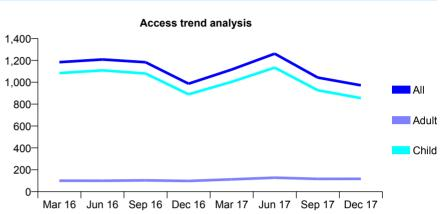
Q66 - Vital Signs At a Glance Contract Report for 738352/0007 - December 2017

Name or company name	MR TR JOHNSON
Contract type name	GDS Contract
Purpose of contract	General
Contract start date	01/05/2014
Contract end date	_

17/18 Contracted general activity (UDA)	2,477
Carry forward general activity (UDA)	-50
17/18 Contracted orthodontic activity (UOA)	0
Carry forward orthodontic activity (UOA)	0
Baseline contract value	£53,784.62

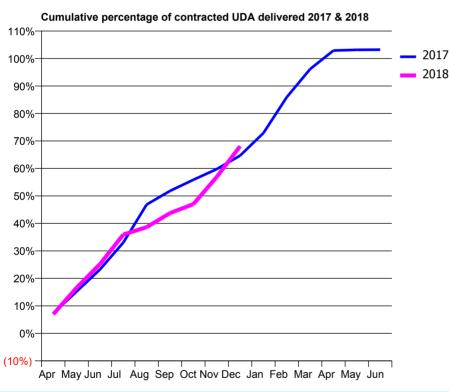
ACCESS*





2017

ACTIVITY



	Adjusted Scheduled Activ	ity (UDA)
Month	2017	2018
April	180	172
May	377	412
June	576	624
July	818	890
August	1,161	957
September	1,284	1,084
October	1,384	1,165
November	1,480	1,409
December	1,601	1,686
January	1,805	
February	2,129	
March	2,382	
April	2,549	
May	2,555	
June	2,556	

40 7 (201)						
	Quantity	Base Number	Contract	AT	Region	England
% of FP17s for the same patient ID Re-attending within 3 months - Children	83	1,227	6.8%	10.1%	11.5%	12.0%
% of FP17s for the same patient ID Re-attending within 3 months - Adults	1	16	6.3%	14.5%	15.8%	15.9%
% of FP17s for the same patient ID Re-attending between 3 & 9 months - Children	674	1,227	54.9%	59.2%	60.5%	58.0%
% of FP17s for the same patient ID Re-attending between 3 & 9 months - Adults	2	16	12.5%	50.6%	51.8%	50.5%
% of FP17s for Band 1 Urgent Courses	21	1,154	1.8%	10.3%	9.5%	9.0%
% of FP17s Relating to Free Repair or Replacements	0	1,154	0.0%	0.9%	0.7%	0.8%
% of FP17s Relating to Continuations	0	1,154	0.0%	1.1%	1.0%	1.1%
% of Patients satisfied with the dentistry they have received	0	0	N/A	92.2%	92.1%	91.5%
% of Patients satisfied with the time they had to wait for an appointment	0	0	N/A	86.5%	88.3%	87.9%

^{*} This is based on patients treated on this contract for their most recent course of treatment.

Figures in italics indicate the base number of FP17s or Patient Questionnaire responses are less than 100. N/A is shown where the base number of responses is less than 10 during the period. % is calculated as Quantity/Base number*100



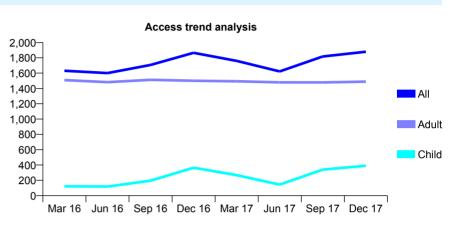
Q66 - Vital Signs At a Glance Contract Report for 738352/0008 - December 2017

Name or company name	MR TR JOHNSON
Contract type name	GDS Contract
Purpose of contract	General
Contract start date	01/05/2014
Contract end date	

17/18 Contracted general activity (UDA)	6,700
Carry forward general activity (UDA)	0
17/18 Contracted orthodontic activity (UOA)	0
Carry forward orthodontic activity (UOA)	0
Baseline contract value	£206,234.28

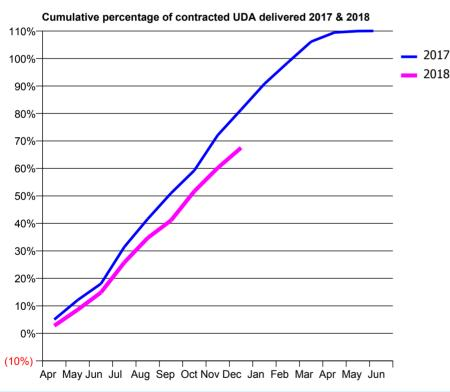
ACCESS*





2017

ACTIVITY



	Adjusted Scheduled Activ	vity (UDA)
Month	2017	2018
April	302	186
May	726	574
June	1,085	998
July	1,886	1,727
August	2,496	2,327
September	3,060	2,753
October	3,558	3,466
November	4,326	4,033
December	4,883	4,524
January	5,447	
February	5,913	
March	6,368	
April	6,567	
May	6,598	
June	6,603	

40712111						
	Quantity	Base Number	Contract	AT	Region	England
% of FP17s for the same patient ID Re-attending within 3 months - Children	25	440	5.7%	10.1%	11.5%	12.0%
% of FP17s for the same patient ID Re-attending within 3 months - Adults	313	1,828	17.1%	14.5%	15.8%	15.9%
% of FP17s for the same patient ID Re-attending between 3 & 9 months - Children	87	440	19.8%	59.2%	60.5%	58.0%
% of FP17s for the same patient ID Re-attending between 3 & 9 months - Adults	1,072	1,828	58.6%	50.6%	51.8%	50.5%
% of FP17s for Band 1 Urgent Courses	132	2,189	6.0%	10.3%	9.5%	9.0%
% of FP17s Relating to Free Repair or Replacements	58	2,189	2.6%	0.9%	0.7%	0.8%
% of FP17s Relating to Continuations	34	2,189	1.6%	1.1%	1.0%	1.1%
% of Patients satisfied with the dentistry they have received	5	6	N/A	92.2%	92.1%	91.5%
% of Patients satisfied with the time they had to wait for an appointment	5	6	N/A	86.5%	88.3%	87.9%

^{*} This is based on patients treated on this contract for their most recent course of treatment.
Figures in italics indicate the base number of FP17s or Patient Questionnaire responses are less than 100. N/A is shown where the base number of responses is less than 10 during the period. % is calculated as Quantity/Base number*100



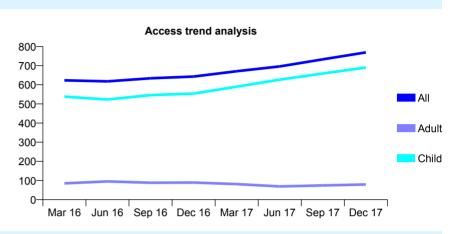
Q66 - Vital Signs At a Glance Contract Report for 738964/0001 - December 2017

Name or company name	MR PA BALDWIN
Contract type name	GDS Contract
Purpose of contract	General and Orthodontic
Contract start date	01/06/2014
Contract end date	

17/18 Contracted general activity (UDA)	1,815
Carry forward general activity (UDA)	0
17/18 Contracted orthodontic activity (UOA)	250
Carry forward orthodontic activity (UOA)	0
Baseline contract value	£62,148.04

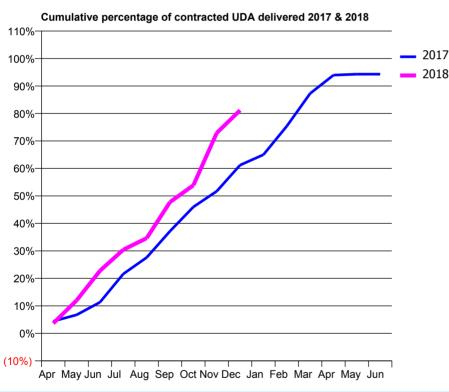
ACCESS*

Patients seen in 24 months	Total	Change since previous quarter
Quarter ending December 2016	643	
Quarter ending March 2017	671	1
Quarter ending June 2017	696	1
Quarter ending September 2017	733	1
Quarter ending December 2017	769	1
Variance since December 2016	19.6%	1



2017

ACTIVITY



	Adjusted Scheduled Activi	ty (UDA)
Month	2017	2018
April	80	66
May	122	218
June	206	413
July	393	552
August	501	629
September	675	867
October	835	978
November	938	1,323
December	1,111	1,473
January	1,180	
February	1,368	
March	1,584	
April	1,705	
May	1,711	
June	1,711	

Q0712111						
	Quantity	Base Number	Contract	AT	Region	England
% of FP17s for the same patient ID Re-attending within 3 months - Children	111	979	11.3%	10.1%	11.5%	12.0%
% of FP17s for the same patient ID Re-attending within 3 months - Adults	2	29	6.9%	14.5%	15.8%	15.9%
% of FP17s for the same patient ID Re-attending between 3 & 9 months - Children	601	979	61.4%	59.2%	60.5%	58.0%
% of FP17s for the same patient ID Re-attending between 3 & 9 months - Adults	22	29	75.9%	50.6%	51.8%	50.5%
% of FP17s for Band 1 Urgent Courses	31	900	3.4%	10.3%	9.5%	9.0%
% of FP17s Relating to Free Repair or Replacements	0	900	0.0%	0.9%	0.7%	0.8%
% of FP17s Relating to Continuations	0	900	0.0%	1.1%	1.0%	1.1%
% of Patients satisfied with the dentistry they have received	2	2	N/A	92.2%	92.1%	91.5%
% of Patients satisfied with the time they had to wait for an appointment	2	2	N/A	86.5%	88.3%	87.9%

^{*} This is based on patients treated on this contract for their most recent course of treatment.
Figures in italics indicate the base number of FP17s or Patient Questionnaire responses are less than 100. N/A is shown where the base number of responses is less than 10 during the period. % is calculated as Quantity/Base number*100



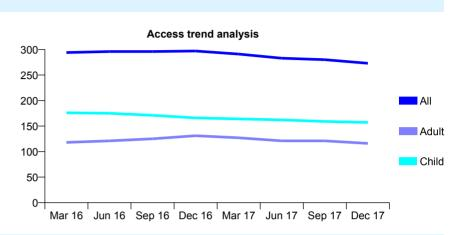
Q66 - Vital Signs At a Glance Contract Report for 745502/0001 - December 2017

Name or company name	The Manor House Dental Practice
Contract type name	GDS Contract
Purpose of contract	General
Contract start date	01/04/2006
Contract end date	

17/18 Contracted general activity (UDA)	749
Carry forward general activity (UDA)	0
17/18 Contracted orthodontic activity (UOA)	0
Carry forward orthodontic activity (UOA)	0
Baseline contract value	£20,230.20

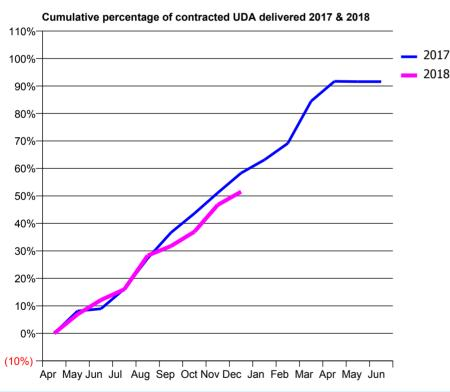
ACCESS*

Patients seen in 24 months	Total	Change since previous quarter
Quarter ending December 2016	297	
Quarter ending March 2017	291	1
Quarter ending June 2017	283	1
Quarter ending September 2017	280	↓
Quarter ending December 2017	273	↓
Variance since December 2016	(8.1%)	↓



2017

ACTIVITY



	Adjusted Scheduled Activ	ity (UDA)
Month	2017	2018
April	0	0
May	61	52
June	67	91
July	121	120
August	204	212
September	275	238
October	327	277
November	383	350
December	437	386
January	473	
February	518	_
March	633	
April	687	
May	686	
June	686	

40712111						
	Quantity	Base Number	Contract	AT	Region	England
% of FP17s for the same patient ID Re-attending within 3 months - Children	7	241	2.9%	10.1%	11.5%	12.0%
% of FP17s for the same patient ID Re-attending within 3 months - Adults	4	104	3.8%	14.5%	15.8%	15.9%
% of FP17s for the same patient ID Re-attending between 3 & 9 months - Children	201	241	83.4%	59.2%	60.5%	58.0%
% of FP17s for the same patient ID Re-attending between 3 & 9 months - Adults	71	104	68.3%	50.6%	51.8%	50.5%
% of FP17s for Band 1 Urgent Courses	0	305	0.0%	10.3%	9.5%	9.0%
% of FP17s Relating to Free Repair or Replacements	0	305	0.0%	0.9%	0.7%	0.8%
% of FP17s Relating to Continuations	0	305	0.0%	1.1%	1.0%	1.1%
% of Patients satisfied with the dentistry they have received	0	0	N/A	92.2%	92.1%	91.5%
% of Patients satisfied with the time they had to wait for an appointment	0	0	N/A	86.5%	88.3%	87.9%



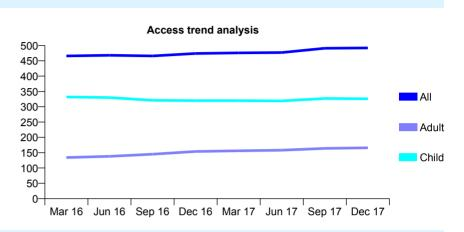
Q66 - Vital Signs At a Glance Contract Report for 745731/0001 - December 2017

Name or company name	MR MW BRAY
Contract type name	GDS Contract
Purpose of contract	General
Contract start date	01/04/2006
Contract end date	

17/18 Contracted general activity (UDA)	962
Carry forward general activity (UDA)	0
17/18 Contracted orthodontic activity (UOA)	0
Carry forward orthodontic activity (UOA)	0
Baseline contract value	£28,310.08

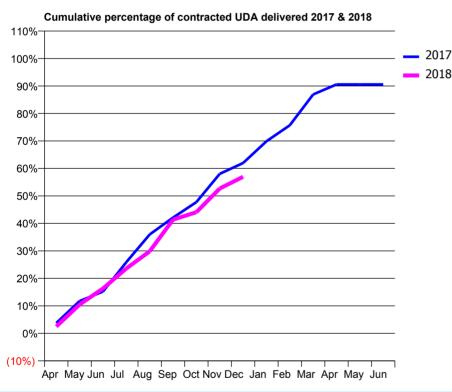
ACCESS*

Patients seen in 24 months	Total	Change since previous quarter
Quarter ending December 2016	474	
Quarter ending March 2017	476	\rightarrow
Quarter ending June 2017	477	\rightarrow
Quarter ending September 2017	491	1
Quarter ending December 2017	492	\rightarrow
Variance since December 2016	3.8%	1



2017

ACTIVITY



	Adjusted Scheduled Activit	y (UDA)
Month	2017	2018
April	36	24
May	113	101
June	146	157
July	249	227
August	346	287
September	405	398
October	459	424
November	558	507
December	596	548
January	672	
February	728	
March	836	
April	871	
May	871	
June	871	

QUALITY

40712111						
	Quantity	Base Number	Contract	AT	Region	England
% of FP17s for the same patient ID Re-attending within 3 months - Children	9	397	2.3%	10.1%	11.5%	12.0%
% of FP17s for the same patient ID Re-attending within 3 months - Adults	7	117	6.0%	14.5%	15.8%	15.9%
% of FP17s for the same patient ID Re-attending between 3 & 9 months - Children	302	397	76.1%	59.2%	60.5%	58.0%
% of FP17s for the same patient ID Re-attending between 3 & 9 months - Adults	68	117	58.1%	50.6%	51.8%	50.5%
% of FP17s for Band 1 Urgent Courses	0	485	0.0%	10.3%	9.5%	9.0%
% of FP17s Relating to Free Repair or Replacements	0	485	0.0%	0.9%	0.7%	0.8%
% of FP17s Relating to Continuations	4	485	0.8%	1.1%	1.0%	1.1%
% of Patients satisfied with the dentistry they have received	0	0	N/A	92.2%	92.1%	91.5%
% of Patients satisfied with the time they had to wait for an appointment	0	0	N/A	86.5%	88.3%	87.9%

* This is based on patients treated on this contract for their most recent course of treatment.
Figures in italics indicate the base number of FP17s or Patient Questionnaire responses are less than 100. N/A is shown where the base number of responses is less than 10 during the period. % is calculated as Quantity/Base number*100



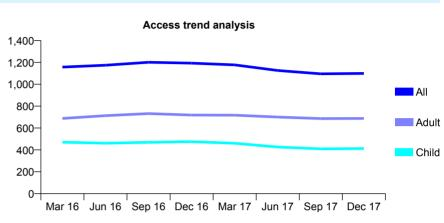
Q66 - Vital Signs At a Glance Contract Report for 749699/0001 - December 2017

Name or company name	MR AF KING
Contract type name	GDS Contract
Purpose of contract	General
Contract start date	01/04/2006
Contract end date	_

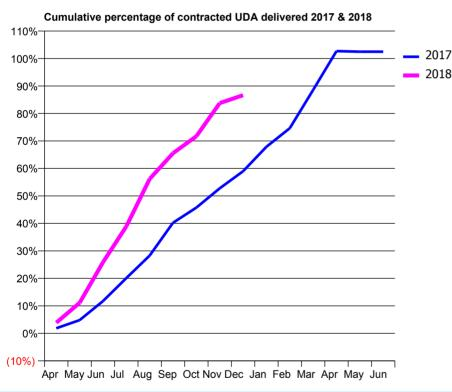
17/18 Contracted general activity (UDA)	1,300
Carry forward general activity (UDA)	-26
17/18 Contracted orthodontic activity (UOA)	0
Carry forward orthodontic activity (UOA)	0
Baseline contract value	£35,283.91

ACCESS*





ACTIVITY



Adjusted Scheduled Act	ivity (UDA)
2017	2018
24	50
63	144
153	336
261	506
368	730
523	852
595	932
686	1,089
767	1,126
883	
970	
1,151	
1,335	
1,332	
1,332	
	2017 24 63 153 261 368 523 595 686 767 883 970 1,151 1,335 1,332

Q0712111						
	Quantity	Base Number	Contract	AT	Region	England
% of FP17s for the same patient ID Re-attending within 3 months - Children	36	480	7.5%	10.1%	11.5%	12.0%
% of FP17s for the same patient ID Re-attending within 3 months - Adults	56	598	9.4%	14.5%	15.8%	15.9%
% of FP17s for the same patient ID Re-attending between 3 & 9 months - Children	281	480	58.5%	59.2%	60.5%	58.0%
% of FP17s for the same patient ID Re-attending between 3 & 9 months - Adults	257	598	43.0%	50.6%	51.8%	50.5%
% of FP17s for Band 1 Urgent Courses	60	596	10.1%	10.3%	9.5%	9.0%
% of FP17s Relating to Free Repair or Replacements	5	596	0.8%	0.9%	0.7%	0.8%
% of FP17s Relating to Continuations	0	596	0.0%	1.1%	1.0%	1.1%
% of Patients satisfied with the dentistry they have received	2	2	N/A	92.2%	92.1%	91.5%
% of Patients satisfied with the time they had to wait for an appointment	1	2	N/A	86.5%	88.3%	87.9%



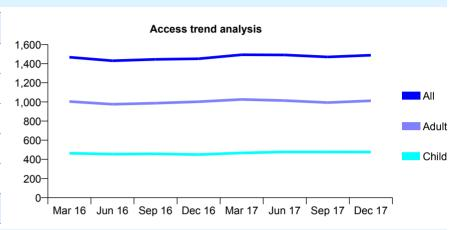
Q66 - Vital Signs At a Glance Contract Report for 752029/0002 - December 2017

Name or company name	MR PD JINKS
Contract type name	GDS Contract
Purpose of contract	General
Contract start date	01/04/2011
Contract end date	

17/18 Contracted general activity (UDA)	4,699
Carry forward general activity (UDA)	0
17/18 Contracted orthodontic activity (UOA)	0
Carry forward orthodontic activity (UOA)	0
Baseline contract value	£130,779.14

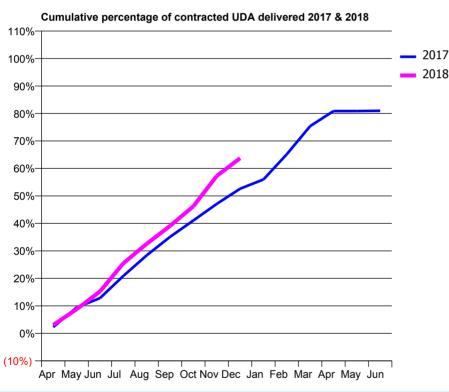
ACCESS*





2017

ACTIVITY



	Adjusted Scheduled Acti	ivity (UDA)
Month	2017	2018
April	129	144
May	529	412
June	720	716
July	1,171	1,197
August	1,593	1,531
September	1,970	1,837
October	2,304	2,173
November	2,642	2,690
December	2,953	2,995
January	3,140	
February	3,656	_
March	4,229	
April	4,537	
May	4,537	
June	4,543	

Q0/12/1						
	Quantity	Base Number	Contract	AT	Region	England
% of FP17s for the same patient ID Re-attending within 3 months - Children	30	471	6.4%	10.1%	11.5%	12.0%
% of FP17s for the same patient ID Re-attending within 3 months - Adults	166	1,041	15.9%	14.5%	15.8%	15.9%
% of FP17s for the same patient ID Re-attending between 3 & 9 months - Children	241	471	51.2%	59.2%	60.5%	58.0%
% of FP17s for the same patient ID Re-attending between 3 & 9 months - Adults	598	1,041	57.4%	50.6%	51.8%	50.5%
% of FP17s for Band 1 Urgent Courses	35	1,400	2.5%	10.3%	9.5%	9.0%
% of FP17s Relating to Free Repair or Replacements	6	1,400	0.4%	0.9%	0.7%	0.8%
% of FP17s Relating to Continuations	64	1,400	4.6%	1.1%	1.0%	1.1%
% of Patients satisfied with the dentistry they have received	4	4	N/A	92.2%	92.1%	91.5%
% of Patients satisfied with the time they had to wait for an appointment	3	4	N/A	86.5%	88.3%	87.9%

^{*} This is based on patients treated on this contract for their most recent course of treatment.
Figures in italics indicate the base number of FP17s or Patient Questionnaire responses are less than 100. N/A is shown where the base number of responses is less than 10 during the period. % is calculated as Quantity/Base number*100



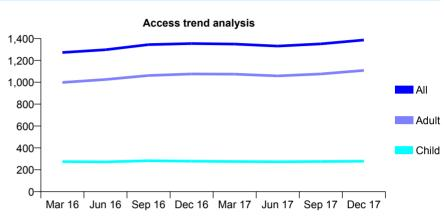
Q66 - Vital Signs At a Glance Contract Report for 753785/0001 - December 2017

Name or company name	MR RJ PRINGLE
Contract type name	GDS Contract
Purpose of contract	General
Contract start date	01/04/2006
Contract end date	

17/18 Contracted general activity (UDA)	3,427
Carry forward general activity (UDA)	-30
17/18 Contracted orthodontic activity (UOA)	0
Carry forward orthodontic activity (UOA)	0
Baseline contract value	£91,690.69

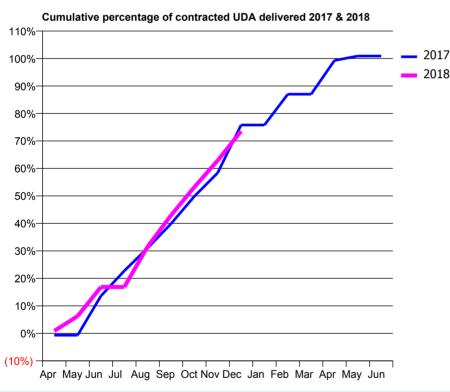
ACCESS*

Patients seen in 24 months		Change since previous quarter
Quarter ending December 2016	1,354	
Quarter ending March 2017	1,349	\rightarrow
Quarter ending June 2017	1,331	1
Quarter ending September 2017	1,351	\rightarrow
Quarter ending December 2017	1,386	1
Variance since December 2016	2.4%	1



2017

ACTIVITY



	Adjusted Scheduled Ac	tivity (UDA)
Month	2017	2018
April	-24	30
May	-24	215
June	467	578
July	780	578
August	1,065	1,083
September	1,367	1,472
October	1,708	1,824
November	2,002	2,156
December	2,598	2,520
January	2,598	
February	2,982	
March	2,982	
April	3,403	
May	3,457	
June	3,457	

40/12/1						
	Quantity	Base Number	Contract	AT	Region	England
% of FP17s for the same patient ID Re-attending within 3 months - Children	12	330	3.6%	10.1%	11.5%	12.0%
% of FP17s for the same patient ID Re-attending within 3 months - Adults	175	1,366	12.8%	14.5%	15.8%	15.9%
% of FP17s for the same patient ID Re-attending between 3 & 9 months - Children	182	330	55.2%	59.2%	60.5%	58.0%
% of FP17s for the same patient ID Re-attending between 3 & 9 months - Adults	636	1,366	46.6%	50.6%	51.8%	50.5%
% of FP17s for Band 1 Urgent Courses	167	1,424	11.7%	10.3%	9.5%	9.0%
% of FP17s Relating to Free Repair or Replacements	3	1,424	0.2%	0.9%	0.7%	0.8%
% of FP17s Relating to Continuations	11	1,424	0.8%	1.1%	1.0%	1.1%
% of Patients satisfied with the dentistry they have received	0	0	N/A	92.2%	92.1%	91.5%
% of Patients satisfied with the time they had to wait for an appointment	0	0	N/A	86.5%	88.3%	87.9%

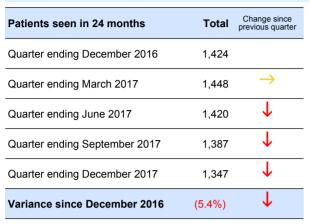


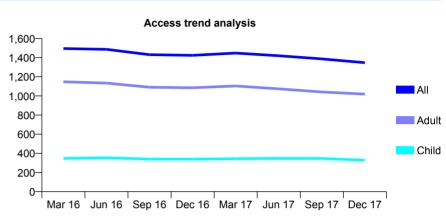
Q66 - Vital Signs At a Glance Contract Report for 753793/0001 - December 2017

Name or company name	MISS KA BABOS
Contract type name	GDS Contract
Purpose of contract	General
Contract start date	01/04/2006
Contract end date	

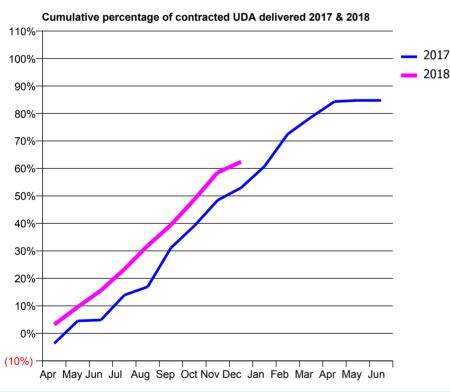
17/18 Contracted general activity (UDA)	4,500
Carry forward general activity (UDA)	0
17/18 Contracted orthodontic activity (UOA)	0
Carry forward orthodontic activity (UOA)	0
Baseline contract value	£135,624.16

ACCESS*





ACTIVITY



	Adjusted Scheduled Activ	vity (UDA)
Month	2017	2018
April	-166	145
May	204	431
June	219	702
July	627	1,049
August	763	1,435
September	1,401	1,777
October	1,760	2,192
November	2,180	2,636
December	2,384	2,808
January	2,733	
February	3,263	_
March	3,539	
April	3,795	
May	3,814	
June	3,814	

401-1-11						
	Quantity	Base Number	Contract	AT	Region	England
% of FP17s for the same patient ID Re-attending within 3 months - Children	18	271	6.6%	10.1%	11.5%	12.0%
% of FP17s for the same patient ID Re-attending within 3 months - Adults	192	887	21.6%	14.5%	15.8%	15.9%
% of FP17s for the same patient ID Re-attending between 3 & 9 months - Children	89	271	32.8%	59.2%	60.5%	58.0%
% of FP17s for the same patient ID Re-attending between 3 & 9 months - Adults	246	887	27.7%	50.6%	51.8%	50.5%
% of FP17s for Band 1 Urgent Courses	205	1,062	19.3%	10.3%	9.5%	9.0%
% of FP17s Relating to Free Repair or Replacements	2	1,062	0.2%	0.9%	0.7%	0.8%
% of FP17s Relating to Continuations	8	1,062	0.8%	1.1%	1.0%	1.1%
% of Patients satisfied with the dentistry they have received	3	3	N/A	92.2%	92.1%	91.5%
% of Patients satisfied with the time they had to wait for an appointment	2	3	N/A	86.5%	88.3%	87.9%

^{*} This is based on patients treated on this contract for their most recent course of treatment.

Figures in italics indicate the base number of FP17s or Patient Questionnaire responses are less than 100. N/A is shown where the base number of responses is less than 10 during the period. % is calculated as Quantity/Base number*100



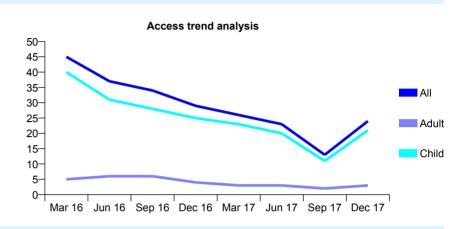
Q66 - Vital Signs At a Glance Contract Report for 762148/0001 - December 2017

Name or company name	MR V MIRZAYAN
Contract type name	GDS Contract
Purpose of contract	General
Contract start date	01/04/2006
Contract end date	

17/18 Contracted general activity (UDA)	92
Carry forward general activity (UDA)	0
17/18 Contracted orthodontic activity (UOA)	0
Carry forward orthodontic activity (UOA)	0
Baseline contract value	£2,776.86

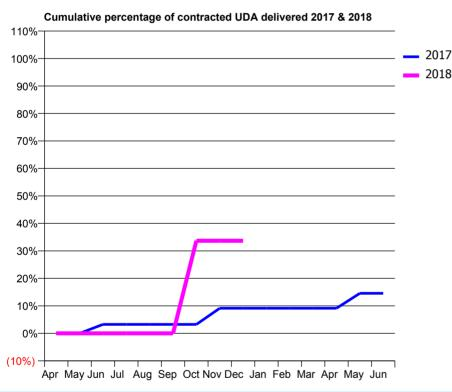
ACCESS*

Patients seen in 24 months	Total	Change since previous quarter
Quarter ending December 2016	29	
Quarter ending March 2017	26	1
Quarter ending June 2017	23	1
Quarter ending September 2017	13	1
Quarter ending December 2017	24	1
Variance since December 2016	(17.2%)	1



2017

ACTIVITY



Month	Adjusted Scheduled Activity (UDA)			
WOULU	2017	2018		
April	0	0		
May	0	0		
June	3	0		
July	3	0		
August	3	0		
September	3	0		
October	3	31		
November	8	31		
December	8	31		
January	8			
February	8			
March	8			
April	8			
May	13			
June	13			

40712111						
	Quantity	Base Number	Contract	AT	Region	England
% of FP17s for the same patient ID Re-attending within 3 months - Children	0	19	0.0%	10.1%	11.5%	12.0%
% of FP17s for the same patient ID Re-attending within 3 months - Adults	0	2	0.0%	14.5%	15.8%	15.9%
% of FP17s for the same patient ID Re-attending between 3 & 9 months - Children	2	19	10.5%	59.2%	60.5%	58.0%
% of FP17s for the same patient ID Re-attending between 3 & 9 months - Adults	0	2	0.0%	50.6%	51.8%	50.5%
% of FP17s for Band 1 Urgent Courses	0	19	0.0%	10.3%	9.5%	9.0%
% of FP17s Relating to Free Repair or Replacements	0	19	0.0%	0.9%	0.7%	0.8%
% of FP17s Relating to Continuations	0	19	0.0%	1.1%	1.0%	1.1%
% of Patients satisfied with the dentistry they have received	0	0	N/A	92.2%	92.1%	91.5%
% of Patients satisfied with the time they had to wait for an appointment	0	0	N/A	86.5%	88.3%	87.9%

^{*} This is based on patients treated on this contract for their most recent course of treatment.
Figures in italics indicate the base number of FP17s or Patient Questionnaire responses are less than 100. N/A is shown where the base number of responses is less than 10 during the period. % is calculated as Quantity/Base number*100

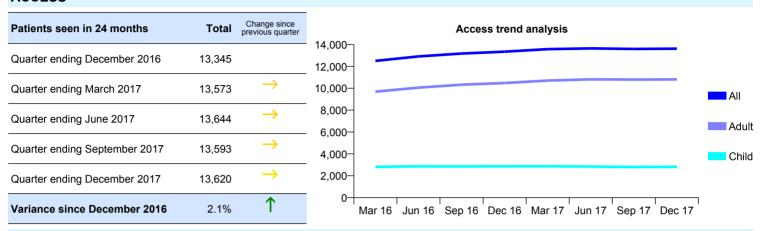


Q66 - Vital Signs At a Glance Contract Report for 762520/0001 - December 2017

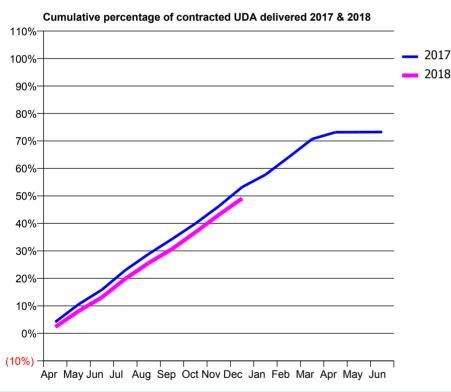
Name or company name	Castle View Dental Practice			
Contract type name	Pilot Contract			
Purpose of contract	General and Orthodontic			
Contract start date	01/09/2013			
Contract end date				

17/18 Contracted general activity (UDA)	31,724
Carry forward general activity (UDA)	0
17/18 Contracted orthodontic activity (UOA)	1,000
Carry forward orthodontic activity (UOA)	0
Baseline contract value	£1,041,455.12

ACCESS*



ACTIVITY



	Adjusted Scheduled Activity (UDA)			
Month	2017	2018		
April	1,316	737		
May	3,349	2,576		
June	5,041	4,172		
July	7,293	6,303		
August	9,166	8,127		
September	10,885	9,735		
October	12,674	11,665		
November	14,662	13,672		
December	16,876	15,572		
January	18,312			
February	20,344			
March	22,430			
April	23,217			
May	23,221			
June	23,241			

40712111						
	Quantity	Base Number	Contract	AT	Region	England
% of FP17s for the same patient ID Re-attending within 3 months - Children	158	2,197	7.2%	10.1%	11.5%	12.0%
% of FP17s for the same patient ID Re-attending within 3 months - Adults	1,415	8,275	17.1%	14.5%	15.8%	15.9%
% of FP17s for the same patient ID Re-attending between 3 & 9 months - Children	606	2,197	27.6%	59.2%	60.5%	58.0%
% of FP17s for the same patient ID Re-attending between 3 & 9 months - Adults	2,138	8,275	25.8%	50.6%	51.8%	50.5%
% of FP17s for Band 1 Urgent Courses	1,264	8,973	14.1%	10.3%	9.5%	9.0%
% of FP17s Relating to Free Repair or Replacements	78	8,973	0.9%	0.9%	0.7%	0.8%
% of FP17s Relating to Continuations	31	8,973	0.3%	1.1%	1.0%	1.1%
% of Patients satisfied with the dentistry they have received	20	22	90.9%	92.2%	92.1%	91.5%
% of Patients satisfied with the time they had to wait for an appointment	21	22	95.5%	86.5%	88.3%	87.9%



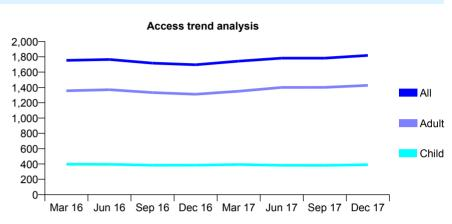
Q66 - Vital Signs At a Glance Contract Report for 763969/0001 - December 2017

Name or company name	MR V AVAKIAN
Contract type name	GDS Contract
Purpose of contract	General
Contract start date	01/04/2006
Contract end date	_

17/18 Contracted general activity (UDA)	6,526
Carry forward general activity (UDA)	212
17/18 Contracted orthodontic activity (UOA)	0
Carry forward orthodontic activity (UOA)	0
Baseline contract value	£162,005.00

ACCESS*

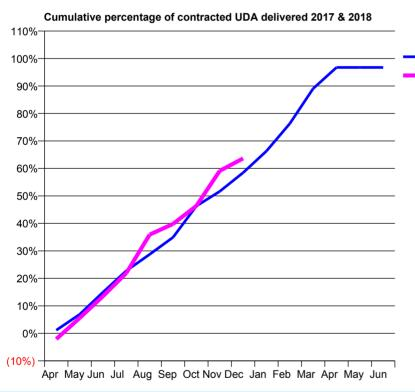
Patients seen in 24 months		Change since previous quarter
Quarter ending December 2016	1,696	
Quarter ending March 2017	1,743	1
Quarter ending June 2017	1,783	1
Quarter ending September 2017	1,783	\rightarrow
Quarter ending December 2017	1,818	\rightarrow
Variance since December 2016	7.2%	1



2017

2018

ACTIVITY



Adjusted Scheduled Activity (UD			
Month	2017	2018	
April	75	-137	
May	450	364	
June	976	882	
July	1,487	1,432	
August	1,876	2,344	
September	2,280	2,597	
October	3,022	3,027	
November	3,370	3,858	
December	3,814	4,153	
January	4,327		
February	4,980		
March	5,811		
April	6,314		
May	6,314		
June	6,314		

Q0/12.1.						
	Quantity	Base Number	Contract	AT	Region	England
% of FP17s for the same patient ID Re-attending within 3 months - Children	38	466	8.2%	10.1%	11.5%	12.0%
% of FP17s for the same patient ID Re-attending within 3 months - Adults	274	1,713	16.0%	14.5%	15.8%	15.9%
% of FP17s for the same patient ID Re-attending between 3 & 9 months - Children	316	466	67.8%	59.2%	60.5%	58.0%
% of FP17s for the same patient ID Re-attending between 3 & 9 months - Adults	1,047	1,713	61.1%	50.6%	51.8%	50.5%
% of FP17s for Band 1 Urgent Courses	150	2,009	7.5%	10.3%	9.5%	9.0%
% of FP17s Relating to Free Repair or Replacements	0	2,009	0.0%	0.9%	0.7%	0.8%
% of FP17s Relating to Continuations	29	2,009	1.4%	1.1%	1.0%	1.1%
% of Patients satisfied with the dentistry they have received	2	2	N/A	92.2%	92.1%	91.5%
% of Patients satisfied with the time they had to wait for an appointment	2	2	N/A	86.5%	88.3%	87.9%

^{*} This is based on patients treated on this contract for their most recent course of treatment.
Figures in italics indicate the base number of FP17s or Patient Questionnaire responses are less than 100. N/A is shown where the base number of responses is less than 10 during the period. % is calculated as Quantity/Base number*100



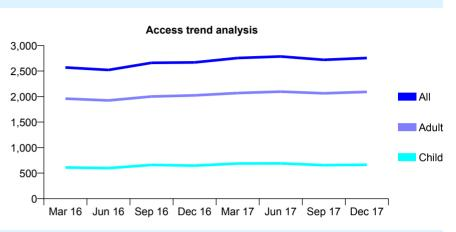
Q66 - Vital Signs At a Glance Contract Report for 789062/0001 - December 2017

Name or company name	MS E ZAJKOWSKA-STEPIEN
Contract type name	GDS Contract
Purpose of contract	General
Contract start date	01/02/2008
Contract end date	_

17/18 Contracted general activity (UDA)	9,567
Carry forward general activity (UDA)	-80
17/18 Contracted orthodontic activity (UOA)	0
Carry forward orthodontic activity (UOA)	0
Baseline contract value	£245,929.33

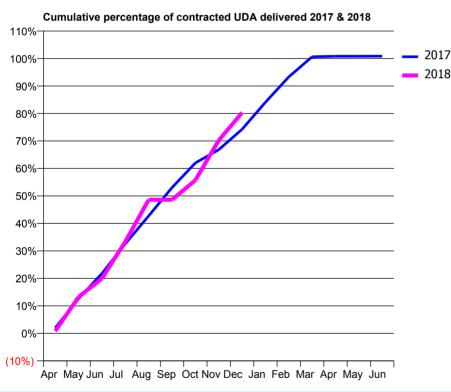
ACCESS*





2017

ACTIVITY



2017	2018
191	80
1,209	1,269
2,086	1,908
3,120	3,195
4,089	4,652
5,075	4,652
5,932	5,331
6,393	6,718
7,102	7,684
8,043	
8,928	
9,626	
9,646	
9,646	
9,647	
	191 1,209 2,086 3,120 4,089 5,075 5,932 6,393 7,102 8,043 8,928 9,626 9,646 9,646

4071211						
	Quantity	Base Number	Contract	AT	Region	England
% of FP17s for the same patient ID Re-attending within 3 months - Children	30	618	4.9%	10.1%	11.5%	12.0%
% of FP17s for the same patient ID Re-attending within 3 months - Adults	242	2,135	11.3%	14.5%	15.8%	15.9%
% of FP17s for the same patient ID Re-attending between 3 & 9 months - Children	348	618	56.3%	59.2%	60.5%	58.0%
% of FP17s for the same patient ID Re-attending between 3 & 9 months - Adults	1,226	2,135	57.4%	50.6%	51.8%	50.5%
% of FP17s for Band 1 Urgent Courses	120	2,740	4.4%	10.3%	9.5%	9.0%
% of FP17s Relating to Free Repair or Replacements	4	2,740	0.1%	0.9%	0.7%	0.8%
% of FP17s Relating to Continuations	26	2,740	0.9%	1.1%	1.0%	1.1%
% of Patients satisfied with the dentistry they have received	3	5	N/A	92.2%	92.1%	91.5%
% of Patients satisfied with the time they had to wait for an appointment	4	5	N/A	86.5%	88.3%	87.9%

^{*} This is based on patients treated on this contract for their most recent course of treatment.
Figures in italics indicate the base number of FP17s or Patient Questionnaire responses are less than 100. N/A is shown where the base number of responses is less than 10 during the period. % is calculated as Quantity/Base number*100

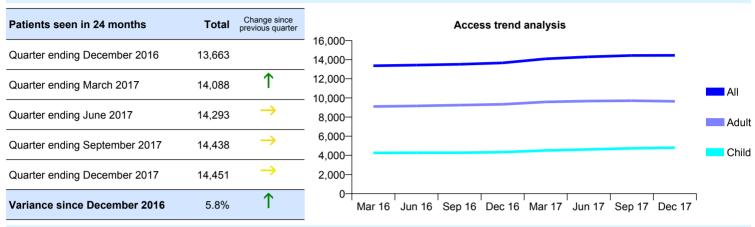


Q66 - Vital Signs At a Glance Contract Report for 801399/0001 - December 2017

Name or company name	MR R SMITH
Contract type name	GDS Contract
Purpose of contract	General
Contract start date	01/04/2006
Contract end date	

17/18 Contracted general activity (UDA)	36,500
Carry forward general activity (UDA)	794
17/18 Contracted orthodontic activity (UOA)	0
Carry forward orthodontic activity (UOA)	0
Baseline contract value	£856,470.51

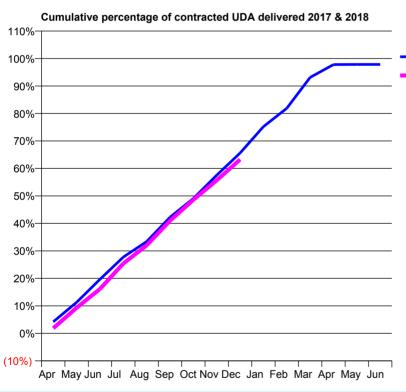
ACCESS*



2017

2018

ACTIVITY



Adjusted Scheduled Ad	tivity (UDA)
2017	2018
1,534	675
4,123	3,392
7,178	5,892
10,127	9,275
12,189	11,686
15,429	14,958
17,916	17,741
21,008	20,322
23,944	23,090
27,454	
29,886	
33,992	
35,688	
35,706	
35,706	
	2017 1,534 4,123 7,178 10,127 12,189 15,429 17,916 21,008 23,944 27,454 29,886 33,992 35,688 35,706

COALITI						
	Quantity	Base Number	Contract	AT	Region	England
% of FP17s for the same patient ID Re-attending within 3 months - Children	217	4,860	4.5%	10.1%	11.5%	12.0%
% of FP17s for the same patient ID Re-attending within 3 months - Adults	1,016	9,576	10.6%	14.5%	15.8%	15.9%
% of FP17s for the same patient ID Re-attending between 3 & 9 months - Children	2,665	4,860	54.8%	59.2%	60.5%	58.0%
% of FP17s for the same patient ID Re-attending between 3 & 9 months - Adults	5,468	9,576	57.1%	50.6%	51.8%	50.5%
% of FP17s for Band 1 Urgent Courses	969	13,535	7.2%	10.3%	9.5%	9.0%
% of FP17s Relating to Free Repair or Replacements	101	13,535	0.7%	0.9%	0.7%	0.8%
% of FP17s Relating to Continuations	90	13,535	0.7%	1.1%	1.0%	1.1%
% of Patients satisfied with the dentistry they have received	33	35	94.3%	92.2%	92.1%	91.5%
% of Patients satisfied with the time they had to wait for an appointment	33	35	94.3%	86.5%	88.3%	87.9%

^{*} This is based on patients treated on this contract for their most recent course of treatment.
Figures in italics indicate the base number of FP17s or Patient Questionnaire responses are less than 100. N/A is shown where the base number of responses is less than 10 during the period. % is calculated as Quantity/Base number*100



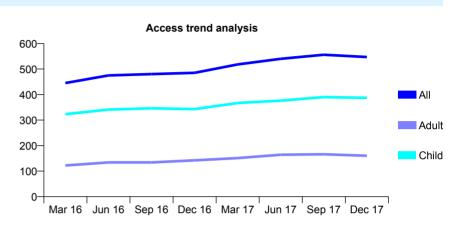
Q66 - Vital Signs At a Glance Contract Report for 801593/0001 - December 2017

Name or company name	MR P IRISH
Contract type name	GDS Contract
Purpose of contract	General
Contract start date	01/04/2006
Contract end date	

17/18 Contracted general activity (UDA)	1,450
Carry forward general activity (UDA)	0
17/18 Contracted orthodontic activity (UOA)	0
Carry forward orthodontic activity (UOA)	0
Baseline contract value	£39,344.35

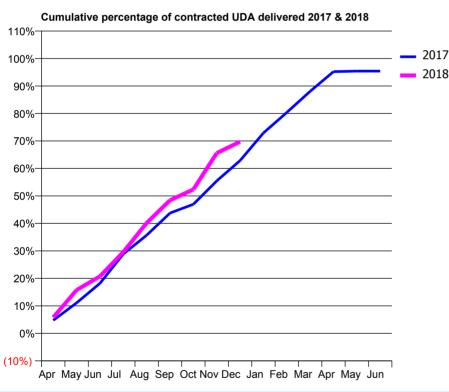
ACCESS*

Patients seen in 24 months	Total	Change since previous quarter
Quarter ending December 2016	485	
Quarter ending March 2017	518	1
Quarter ending June 2017	540	1
Quarter ending September 2017	556	1
Quarter ending December 2017	547	↓
Variance since December 2016	12.8%	1



2017

ACTIVITY



	Adjusted Scheduled A	ctivity (UDA)
Month	2017	2018
April	69	84
May	161	228
June	264	301
July	418	429
August	518	582
September	635	702
October	681	759
November	804	951
December	912	1,011
January	1,057	
February	1,165	_
March	1,277	
April	1,380	
May	1,383	
June	1,383	

40/12/1						
	Quantity	Base Number	Contract	AT	Region	England
% of FP17s for the same patient ID Re-attending within 3 months - Children	74	505	14.7%	10.1%	11.5%	12.0%
% of FP17s for the same patient ID Re-attending within 3 months - Adults	37	153	24.2%	14.5%	15.8%	15.9%
% of FP17s for the same patient ID Re-attending between 3 & 9 months - Children	252	505	49.9%	59.2%	60.5%	58.0%
% of FP17s for the same patient ID Re-attending between 3 & 9 months - Adults	35	153	22.9%	50.6%	51.8%	50.5%
% of FP17s for Band 1 Urgent Courses	86	597	14.4%	10.3%	9.5%	9.0%
% of FP17s Relating to Free Repair or Replacements	0	597	0.0%	0.9%	0.7%	0.8%
% of FP17s Relating to Continuations	0	597	0.0%	1.1%	1.0%	1.1%
% of Patients satisfied with the dentistry they have received	1	1	N/A	92.2%	92.1%	91.5%
% of Patients satisfied with the time they had to wait for an appointment	1	1	N/A	86.5%	88.3%	87.9%



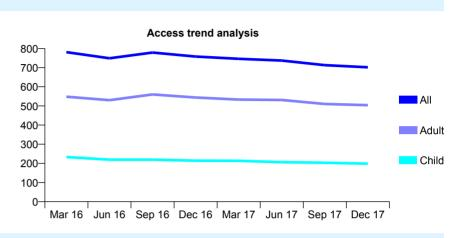
Q66 - Vital Signs At a Glance Contract Report for 809780/0002 - December 2017

Name or company name	MR MJ WINES
Contract type name	GDS Contract
Purpose of contract	General
Contract start date	01/02/2012
Contract end date	_

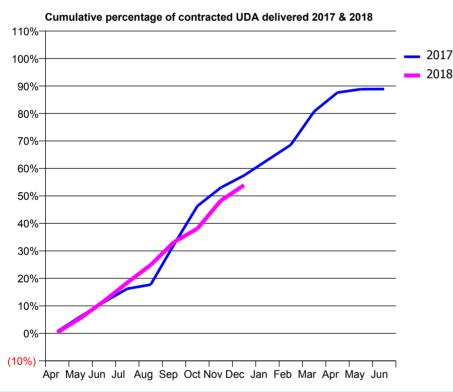
17/18 Contracted general activity (UDA)	1,998
Carry forward general activity (UDA)	0
17/18 Contracted orthodontic activity (UOA)	0
Carry forward orthodontic activity (UOA)	0
Baseline contract value	£46,585.43

ACCESS*

Patients seen in 24 months	Total	Change since previous quarter
Quarter ending December 2016	758	
Quarter ending March 2017	746	↓
Quarter ending June 2017	737	1
Quarter ending September 2017	713	→
Quarter ending December 2017	702	→
Variance since December 2016	(7.4%)	\



ACTIVITY



	Adjusted Scheduled Activ	ity (UDA)
Month	2017	2018
April	14	6
May	123	112
June	227	234
July	325	369
August	354	497
September	646	664
October	925	762
November	1,059	965
December	1,148	1,078
January	1,259	
February	1,371	
March	1,613	
April	1,751	
May	1,775	
June	1,776	

4071211						
	Quantity	Base Number	Contract	AT	Region	England
% of FP17s for the same patient ID Re-attending within 3 months - Children	12	242	5.0%	10.1%	11.5%	12.0%
% of FP17s for the same patient ID Re-attending within 3 months - Adults	84	604	13.9%	14.5%	15.8%	15.9%
% of FP17s for the same patient ID Re-attending between 3 & 9 months - Children	163	242	67.4%	59.2%	60.5%	58.0%
% of FP17s for the same patient ID Re-attending between 3 & 9 months - Adults	346	604	57.3%	50.6%	51.8%	50.5%
% of FP17s for Band 1 Urgent Courses	49	746	6.6%	10.3%	9.5%	9.0%
% of FP17s Relating to Free Repair or Replacements	9	746	1.2%	0.9%	0.7%	0.8%
% of FP17s Relating to Continuations	5	746	0.7%	1.1%	1.0%	1.1%
% of Patients satisfied with the dentistry they have received	2	3	N/A	92.2%	92.1%	91.5%
% of Patients satisfied with the time they had to wait for an appointment	3	3	N/A	86.5%	88.3%	87.9%

^{*} This is based on patients treated on this contract for their most recent course of treatment.
Figures in italics indicate the base number of FP17s or Patient Questionnaire responses are less than 100. N/A is shown where the base number of responses is less than 10 during the period. % is calculated as Quantity/Base number*100



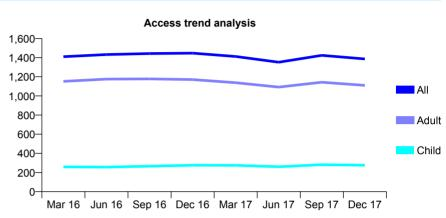
Q66 - Vital Signs At a Glance Contract Report for 810452/0001 - December 2017

Name or company name	MISS AR MACHIN
Contract type name	GDS Contract
Purpose of contract	General
Contract start date	01/04/2006
Contract end date	

17/18 Contracted general activity (UDA)	4,490
Carry forward general activity (UDA)	0
17/18 Contracted orthodontic activity (UOA)	0
Carry forward orthodontic activity (UOA)	0
Baseline contract value	£120,828.78

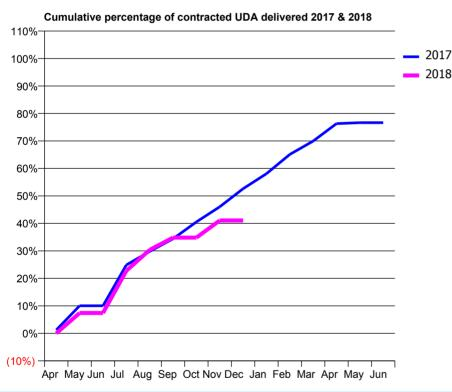
ACCESS*





2017

ACTIVITY



	Adjusted Scheduled Acti	ivity (UDA)
Month	2017	2018
April	55	0
May	450	333
June	450	333
July	1,118	1,021
August	1,338	1,363
September	1,544	1,564
October	1,820	1,564
November	2,068	1,844
December	2,363	1,844
January	2,607	
February	2,923	
March	3,140	
April	3,426	
May	3,441	
June	3,441	

	Quantity	Base Number	Contract	AT	Region	England
% of FP17s for the same patient ID Re-attending within 3 months - Children	20	300	6.7%	10.1%	11.5%	12.0%
% of FP17s for the same patient ID Re-attending within 3 months - Adults	59	791	7.5%	14.5%	15.8%	15.9%
% of FP17s for the same patient ID Re-attending between 3 & 9 months - Children	178	300	59.3%	59.2%	60.5%	58.0%
% of FP17s for the same patient ID Re-attending between 3 & 9 months - Adults	230	791	29.1%	50.6%	51.8%	50.5%
% of FP17s for Band 1 Urgent Courses	28	943	3.0%	10.3%	9.5%	9.0%
% of FP17s Relating to Free Repair or Replacements	0	943	0.0%	0.9%	0.7%	0.8%
% of FP17s Relating to Continuations	7	943	0.7%	1.1%	1.0%	1.1%
% of Patients satisfied with the dentistry they have received	5	5	N/A	92.2%	92.1%	91.5%
% of Patients satisfied with the time they had to wait for an appointment	5	5	N/A	86.5%	88.3%	87.9%

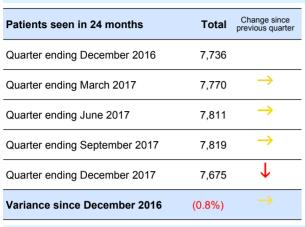


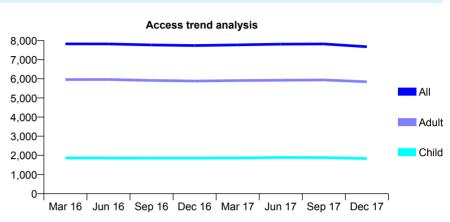
Q66 - Vital Signs At a Glance Contract Report for 810916/0001 - December 2017

Name or company name	Mr M Cusack-Leggett and Mr M Bains and
Contract type name	GDS Contract
Purpose of contract	General
Contract start date	01/04/2006
Contract end date	

17/18 Contracted general activity (UDA)	31,129
Carry forward general activity (UDA)	760
17/18 Contracted orthodontic activity (UOA)	0
Carry forward orthodontic activity (UOA)	0
	0 000 400 50
Baseline contract value	£888,403.58

ACCESS*

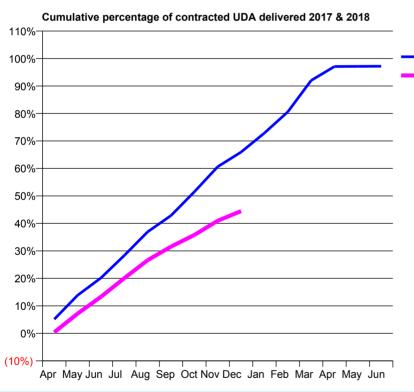




2017

2018

ACTIVITY



	Adjusted Scheduled Act	tivity (UDA)
Month	2017	2018
April	1,393	123
May	3,760	2,243
June	5,472	4,146
July	7,694	6,250
August	10,021	8,292
September	11,628	9,826
October	13,972	11,146
November	16,448	12,758
December	17,892	13,844
January	19,772	
February	21,862	_
March	24,962	
April	26,339	
May	26,349	
June	26,365	

Q0/12.1.						
	Quantity	Base Number	Contract	AT	Region	England
% of FP17s for the same patient ID Re-attending within 3 months - Children	286	2,093	13.7%	10.1%	11.5%	12.0%
% of FP17s for the same patient ID Re-attending within 3 months - Adults	780	5,593	13.9%	14.5%	15.8%	15.9%
% of FP17s for the same patient ID Re-attending between 3 & 9 months - Children	1,190	2,093	56.9%	59.2%	60.5%	58.0%
% of FP17s for the same patient ID Re-attending between 3 & 9 months - Adults	3,304	5,593	59.1%	50.6%	51.8%	50.5%
% of FP17s for Band 1 Urgent Courses	408	7,035	5.8%	10.3%	9.5%	9.0%
% of FP17s Relating to Free Repair or Replacements	55	7,035	0.8%	0.9%	0.7%	0.8%
% of FP17s Relating to Continuations	47	7,035	0.7%	1.1%	1.0%	1.1%
% of Patients satisfied with the dentistry they have received	10	10	100.0%	92.2%	92.1%	91.5%
% of Patients satisfied with the time they had to wait for an appointment	7	10	70.0%	86.5%	88.3%	87.9%

^{*} This is based on patients treated on this contract for their most recent course of treatment.
Figures in italics indicate the base number of FP17s or Patient Questionnaire responses are less than 100. N/A is shown where the base number of responses is less than 10 during the period. % is calculated as Quantity/Base number*100



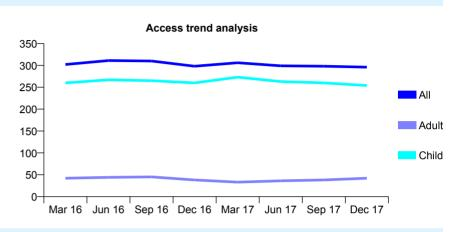
Q66 - Vital Signs At a Glance Contract Report for 814466/0001 - December 2017

Name or company name	MISS KA PEARTON
Contract type name	GDS Contract
Purpose of contract	General
Contract start date	01/04/2006
Contract end date	

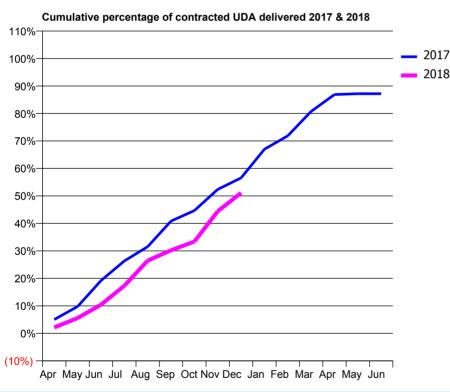
17/18 Contracted general activity (UDA)	700
Carry forward general activity (UDA)	0
17/18 Contracted orthodontic activity (UOA)	0
Carry forward orthodontic activity (UOA)	0
Baseline contract value	£17,341.86

ACCESS*

Patients seen in 24 months	Total	Change since previous quarter
Quarter ending December 2016	298	
Quarter ending March 2017	306	1
Quarter ending June 2017	299	1
Quarter ending September 2017	298	\rightarrow
Quarter ending December 2017	296	\rightarrow
Variance since December 2016	(0.7%)	\rightarrow



ACTIVITY



	Adjusted Scheduled Activit	y (UDA)
Month	2017	2018
April	35	15
May	68	39
June	134	73
July	184	121
August	221	185
September	286	212
October	313	234
November	367	311
December	396	358
January	469	
February	503	_
March	565	
April	608	
May	610	
June	610	

40 7 (201)						
	Quantity	Base Number	Contract	AT	Region	England
% of FP17s for the same patient ID Re-attending within 3 months - Children	13	322	4.0%	10.1%	11.5%	12.0%
% of FP17s for the same patient ID Re-attending within 3 months - Adults	0	0	N/A	14.5%	15.8%	15.9%
% of FP17s for the same patient ID Re-attending between 3 & 9 months - Children	233	322	72.4%	59.2%	60.5%	58.0%
% of FP17s for the same patient ID Re-attending between 3 & 9 months - Adults	0	0	N/A	50.6%	51.8%	50.5%
% of FP17s for Band 1 Urgent Courses	4	291	1.4%	10.3%	9.5%	9.0%
% of FP17s Relating to Free Repair or Replacements	0	291	0.0%	0.9%	0.7%	0.8%
% of FP17s Relating to Continuations	0	291	0.0%	1.1%	1.0%	1.1%
% of Patients satisfied with the dentistry they have received	0	0	N/A	92.2%	92.1%	91.5%
% of Patients satisfied with the time they had to wait for an appointment	0	0	N/A	86.5%	88.3%	87.9%

^{*} This is based on patients treated on this contract for their most recent course of treatment.
Figures in italics indicate the base number of FP17s or Patient Questionnaire responses are less than 100. N/A is shown where the base number of responses is less than 10 during the period. % is calculated as Quantity/Base number*100



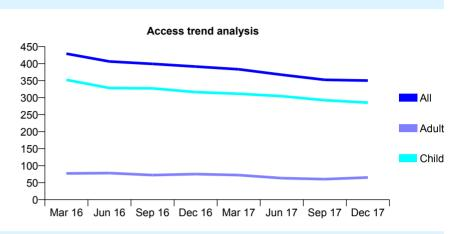
Q66 - Vital Signs At a Glance Contract Report for 817503/0001 - December 2017

Name or company name	MISS JE DOYLE
Contract type name	GDS Contract
Purpose of contract	General
Contract start date	01/04/2006
Contract end date	

17/18 Contracted general activity (UDA)	803
Carry forward general activity (UDA)	16
17/18 Contracted orthodontic activity (UOA)	0
Carry forward orthodontic activity (UOA)	0
Baseline contract value	£18,430.15

ACCESS*

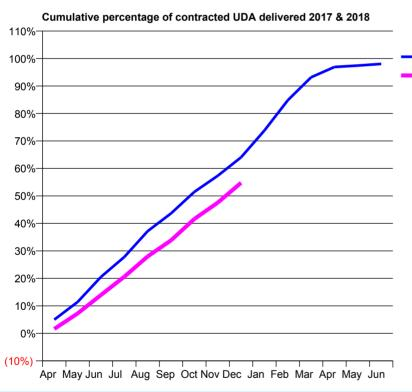
Patients seen in 24 months	Total	Change since previous quarter
Quarter ending December 2016	391	
Quarter ending March 2017	383	1
Quarter ending June 2017	367	→
Quarter ending September 2017	352	→
Quarter ending December 2017	350	\rightarrow
Variance since December 2016	(10.5%)	1



2017

2018

ACTIVITY



Adjusted Scheduled Activity (UDA)				
Month	2017	2018		
April	40	13		
May	92	58		
June	165	112		
July	223	166		
August	299	225		
September	350	272		
October	413	334		
November	460	382		
December	514	440		
January	593			
February	681			
March	748			
April	778			
May	782			
June	787			

COALITI						
	Quantity	Base Number	Contract	AT	Region	England
% of FP17s for the same patient ID Re-attending within 3 months - Children	18	366	4.9%	10.1%	11.5%	12.0%
% of FP17s for the same patient ID Re-attending within 3 months - Adults	1	24	4.2%	14.5%	15.8%	15.9%
% of FP17s for the same patient ID Re-attending between 3 & 9 months - Children	272	366	74.3%	59.2%	60.5%	58.0%
% of FP17s for the same patient ID Re-attending between 3 & 9 months - Adults	13	24	54.2%	50.6%	51.8%	50.5%
% of FP17s for Band 1 Urgent Courses	10	372	2.7%	10.3%	9.5%	9.0%
% of FP17s Relating to Free Repair or Replacements	0	372	0.0%	0.9%	0.7%	0.8%
% of FP17s Relating to Continuations	0	372	0.0%	1.1%	1.0%	1.1%
% of Patients satisfied with the dentistry they have received	0	0	N/A	92.2%	92.1%	91.5%
% of Patients satisfied with the time they had to wait for an appointment	0	0	N/A	86.5%	88.3%	87.9%



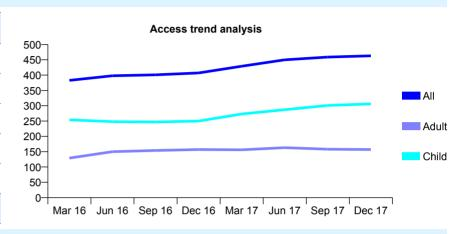
Q66 - Vital Signs At a Glance Contract Report for 817694/0001 - December 2017

Name or company name	The Manor House Dental
Contract type name	GDS Contract
Purpose of contract	General
Contract start date	01/04/2006
Contract end date	

17/18 Contracted general activity (UDA)	800
Carry forward general activity (UDA)	5
17/18 Contracted orthodontic activity (UOA)	0
Carry forward orthodontic activity (UOA)	0
Baseline contract value	£19,123.49

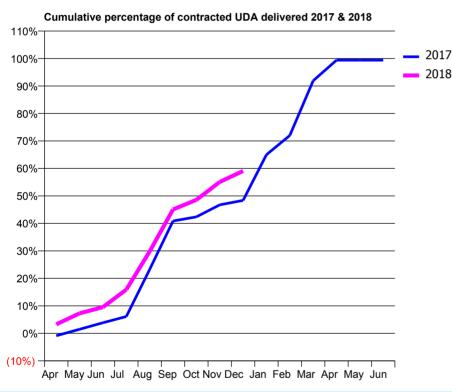
ACCESS*

Patients seen in 24 months	Total	Change since previous quarter
Quarter ending December 2016	407	
Quarter ending March 2017	429	1
Quarter ending June 2017	450	1
Quarter ending September 2017	459	1
Quarter ending December 2017	463	\rightarrow
Variance since December 2016	13.8%	1



2017

ACTIVITY



Adjusted Scheduled Activity (UDA)				
2017	2018			
-7	26			
12	58			
31	76			
49	127			
186	238			
327	361			
339	389			
374	441			
387	473			
520				
576	_			
735				
795				
795				
795				
	2017 -7 12 31 49 186 327 339 374 387 520 576 735 795			

	Quantity	Base Number	Contract	AT	Region	England
% of FP17s for the same patient ID Re-attending within 3 months - Children	14	352	4.0%	10.1%	11.5%	12.0%
% of FP17s for the same patient ID Re-attending within 3 months - Adults	2	77	2.6%	14.5%	15.8%	15.9%
% of FP17s for the same patient ID Re-attending between 3 & 9 months - Children	255	352	72.4%	59.2%	60.5%	58.0%
% of FP17s for the same patient ID Re-attending between 3 & 9 months - Adults	30	77	39.0%	50.6%	51.8%	50.5%
% of FP17s for Band 1 Urgent Courses	3	395	0.8%	10.3%	9.5%	9.0%
% of FP17s Relating to Free Repair or Replacements	0	395	0.0%	0.9%	0.7%	0.8%
% of FP17s Relating to Continuations	1	395	0.3%	1.1%	1.0%	1.1%
% of Patients satisfied with the dentistry they have received	0	0	N/A	92.2%	92.1%	91.5%
% of Patients satisfied with the time they had to wait for an appointment	0	0	N/A	86.5%	88.3%	87.9%

^{*} This is based on patients treated on this contract for their most recent course of treatment.
Figures in italics indicate the base number of FP17s or Patient Questionnaire responses are less than 100. N/A is shown where the base number of responses is less than 10 during the period. % is calculated as Quantity/Base number*100

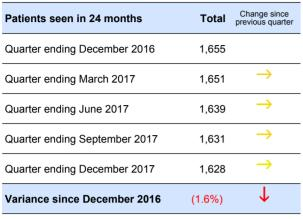


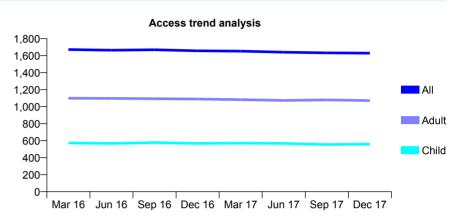
Q66 - Vital Signs At a Glance Contract Report for 824119/0001 - December 2017

Name or company name	MR NA HARRIS
Contract type name	GDS Contract
Purpose of contract	General
Contract start date	01/04/2006
Contract end date	_

17/18 Contracted general activity (UDA)	4,500
Carry forward general activity (UDA)	0
17/18 Contracted orthodontic activity (UOA)	0
Carry forward orthodontic activity (UOA)	0
Baseline contract value	£99,823.61

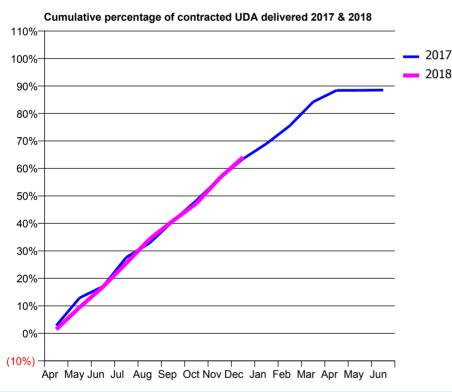
ACCESS*





2017

ACTIVITY



	Adjusted Scheduled Act	ivity (UDA)
Month	2017	2018
April	143	65
May	652	427
June	860	762
July	1,393	1,150
August	1,656	1,544
September	2,060	1,844
October	2,435	2,127
November	2,842	2,543
December	3,199	2,884
January	3,476	
February	3,806	_
March	4,243	
April	4,454	
May	4,455	
June	4,459	

Q0/12.1.						
	Quantity	Base Number	Contract	AT	Region	England
% of FP17s for the same patient ID Re-attending within 3 months - Children	49	646	7.6%	10.1%	11.5%	12.0%
% of FP17s for the same patient ID Re-attending within 3 months - Adults	164	1,321	12.4%	14.5%	15.8%	15.9%
% of FP17s for the same patient ID Re-attending between 3 & 9 months - Children	422	646	65.3%	59.2%	60.5%	58.0%
% of FP17s for the same patient ID Re-attending between 3 & 9 months - Adults	947	1,321	71.7%	50.6%	51.8%	50.5%
% of FP17s for Band 1 Urgent Courses	131	1,827	7.2%	10.3%	9.5%	9.0%
% of FP17s Relating to Free Repair or Replacements	4	1,827	0.2%	0.9%	0.7%	0.8%
% of FP17s Relating to Continuations	0	1,827	0.0%	1.1%	1.0%	1.1%
% of Patients satisfied with the dentistry they have received	2	3	N/A	92.2%	92.1%	91.5%
% of Patients satisfied with the time they had to wait for an appointment	3	3	N/A	86.5%	88.3%	87.9%

^{*} This is based on patients treated on this contract for their most recent course of treatment.
Figures in italics indicate the base number of FP17s or Patient Questionnaire responses are less than 100. N/A is shown where the base number of responses is less than 10 during the period. % is calculated as Quantity/Base number*100

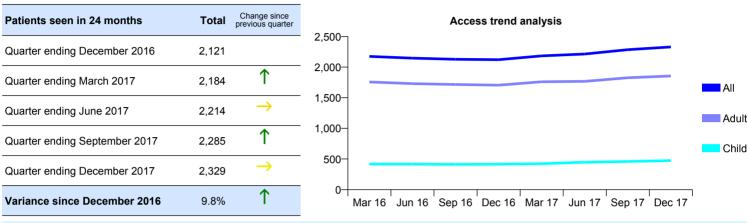


Q66 - Vital Signs At a Glance Contract Report for 830860/0001 - December 2017

Name or company name	Simon Channing and Sally Button
Contract type name	GDS Contract
Purpose of contract	General
Contract start date	01/08/2009
Contract end date	

17/18 Contracted general activity (UDA)	7,000
Carry forward general activity (UDA)	-15
17/18 Contracted orthodontic activity (UOA)	0
Carry forward orthodontic activity (UOA)	0
Baseline contract value	£210,215.20

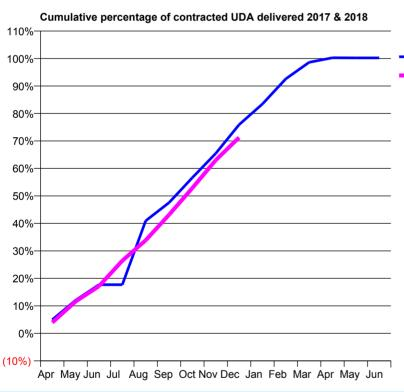
ACCESS*



2017

2018

ACTIVITY



	Adjusted Scheduled Act	ivity (UDA)
Month	2017	2018
April	348	276
May	844	812
June	1,239	1,203
July	1,239	1,850
August	2,866	2,370
September	3,328	3,020
October	3,965	3,702
November	4,582	4,411
December	5,314	4,988
January	5,840	
February	6,481	
March	6,903	
April	7,018	
May	7,015	
June	7,015	

40 /12/17						
	Quantity	Base Number	Contract	AT	Region	England
% of FP17s for the same patient ID Re-attending within 3 months - Children	28	569	4.9%	10.1%	11.5%	12.0%
% of FP17s for the same patient ID Re-attending within 3 months - Adults	366	2,143	17.1%	14.5%	15.8%	15.9%
% of FP17s for the same patient ID Re-attending between 3 & 9 months - Children	372	569	65.4%	59.2%	60.5%	58.0%
% of FP17s for the same patient ID Re-attending between 3 & 9 months - Adults	1,143	2,143	53.3%	50.6%	51.8%	50.5%
% of FP17s for Band 1 Urgent Courses	310	2,658	11.7%	10.3%	9.5%	9.0%
% of FP17s Relating to Free Repair or Replacements	23	2,658	0.9%	0.9%	0.7%	0.8%
% of FP17s Relating to Continuations	41	2,658	1.5%	1.1%	1.0%	1.1%
% of Patients satisfied with the dentistry they have received	5	5	N/A	92.2%	92.1%	91.5%
% of Patients satisfied with the time they had to wait for an appointment	4	5	N/A	86.5%	88.3%	87.9%

^{*} This is based on patients treated on this contract for their most recent course of treatment.
Figures in italics indicate the base number of FP17s or Patient Questionnaire responses are less than 100. N/A is shown where the base number of responses is less than 10 during the period. % is calculated as Quantity/Base number*100



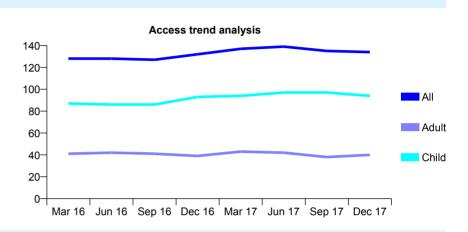
Q66 - Vital Signs At a Glance Contract Report for 831689/0001 - December 2017

Name or company name	MR JN TERRY
Contract type name	GDS Contract
Purpose of contract	General
Contract start date	01/04/2006
Contract end date	

17/18 Contracted general activity (UDA)	300
Carry forward general activity (UDA)	-6
17/18 Contracted orthodontic activity (UOA)	0
Carry forward orthodontic activity (UOA)	0
Baseline contract value	£7,088.71

ACCESS*

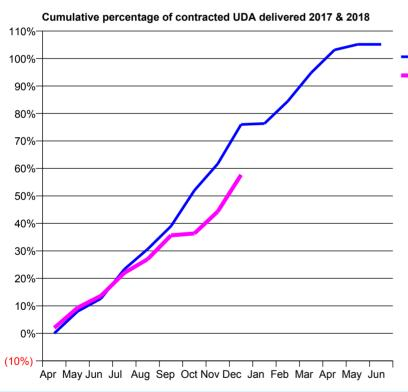
Patients seen in 24 months	Total	Change since previous quarter
Quarter ending December 2016	132	
Quarter ending March 2017	137	1
Quarter ending June 2017	139	\rightarrow
Quarter ending September 2017	135	1
Quarter ending December 2017	134	\rightarrow
Variance since December 2016	1.5%	\rightarrow



2017

2018

ACTIVITY



	Adjusted Scheduled Activi	ity (UDA)
Month	2017	2018
April	0	6
May	24	28
June	38	41
July	70	66
August	92	81
September	117	107
October	156	109
November	185	133
December	228	173
January	229	
February	253	
March	284	
April	309	
May	315	
June	315	

40.12.1						
	Quantity	Base Number	Contract	AT	Region	England
% of FP17s for the same patient ID Re-attending within 3 months - Children	29	140	20.7%	10.1%	11.5%	12.0%
% of FP17s for the same patient ID Re-attending within 3 months - Adults	6	26	23.1%	14.5%	15.8%	15.9%
% of FP17s for the same patient ID Re-attending between 3 & 9 months - Children	77	140	55.0%	59.2%	60.5%	58.0%
% of FP17s for the same patient ID Re-attending between 3 & 9 months - Adults	13	26	50.0%	50.6%	51.8%	50.5%
% of FP17s for Band 1 Urgent Courses	0	141	0.0%	10.3%	9.5%	9.0%
% of FP17s Relating to Free Repair or Replacements	0	141	0.0%	0.9%	0.7%	0.8%
% of FP17s Relating to Continuations	0	141	0.0%	1.1%	1.0%	1.1%
% of Patients satisfied with the dentistry they have received	0	0	N/A	92.2%	92.1%	91.5%
% of Patients satisfied with the time they had to wait for an appointment	0	0	N/A	86.5%	88.3%	87.9%

^{*} This is based on patients treated on this contract for their most recent course of treatment.
Figures in italics indicate the base number of FP17s or Patient Questionnaire responses are less than 100. N/A is shown where the base number of responses is less than 10 during the period. % is calculated as Quantity/Base number*100



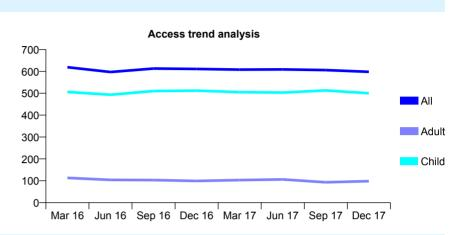
Q66 - Vital Signs At a Glance Contract Report for 833207/0001 - December 2017

Name or company name	MR MR ADAMS
Contract type name	GDS Contract
Purpose of contract	General
Contract start date	01/04/2006
Contract end date	

17/18 Contracted general activity (UDA)	1,110
Carry forward general activity (UDA)	-19
17/18 Contracted orthodontic activity (UOA)	0
Carry forward orthodontic activity (UOA)	0
Baseline contract value	£27,812.87

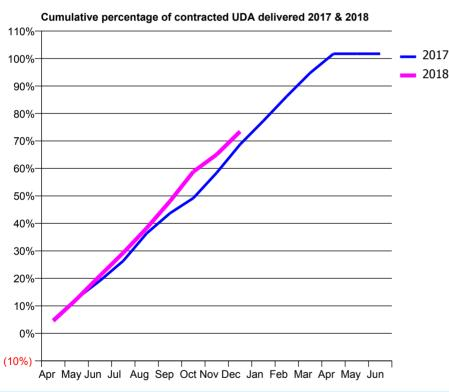
ACCESS*

Patients seen in 24 months	Total	Change since previous quarter
Quarter ending December 2016	611	
Quarter ending March 2017	608	\rightarrow
Quarter ending June 2017	609	\rightarrow
Quarter ending September 2017	606	\rightarrow
Quarter ending December 2017	598	1
Variance since December 2016	(2.1%)	Ţ



2017

ACTIVITY



Adjusted Scheduled Activity (UDA)			
Month	2017	2018	
April	55	50	
May	141	138	
June	213	233	
July	293	326	
August	404	425	
September	485	534	
October	546	653	
November	649	722	
December	763	815	
January	858		
February	957		
March	1,052		
April	1,129		
May	1,129		
June	1,129		

Q0/12.1.						
	Quantity	Base Number	Contract	AT	Region	England
% of FP17s for the same patient ID Re-attending within 3 months - Children	44	571	7.7%	10.1%	11.5%	12.0%
% of FP17s for the same patient ID Re-attending within 3 months - Adults	4	42	9.5%	14.5%	15.8%	15.9%
% of FP17s for the same patient ID Re-attending between 3 & 9 months - Children	337	571	59.0%	59.2%	60.5%	58.0%
% of FP17s for the same patient ID Re-attending between 3 & 9 months - Adults	28	42	66.7%	50.6%	51.8%	50.5%
% of FP17s for Band 1 Urgent Courses	16	574	2.8%	10.3%	9.5%	9.0%
% of FP17s Relating to Free Repair or Replacements	0	574	0.0%	0.9%	0.7%	0.8%
% of FP17s Relating to Continuations	5	574	0.9%	1.1%	1.0%	1.1%
% of Patients satisfied with the dentistry they have received	0	0	N/A	92.2%	92.1%	91.5%
% of Patients satisfied with the time they had to wait for an appointment	0	0	N/A	86.5%	88.3%	87.9%

^{*} This is based on patients treated on this contract for their most recent course of treatment.
Figures in italics indicate the base number of FP17s or Patient Questionnaire responses are less than 100. N/A is shown where the base number of responses is less than 10 during the period. % is calculated as Quantity/Base number*100



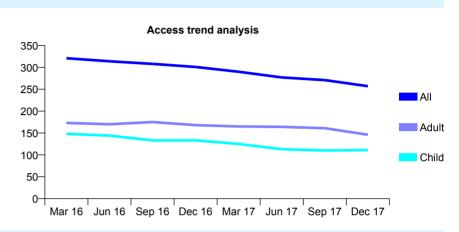
Q66 - Vital Signs At a Glance Contract Report for 843350/0001 - December 2017

Name or company name	MR R ORDI
Contract type name	GDS Contract
Purpose of contract	General
Contract start date	01/04/2006
Contract end date	

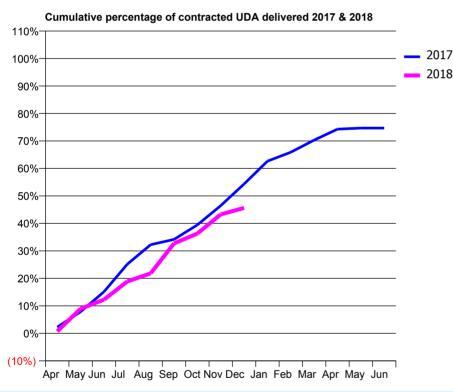
17/18 Contracted general activity (UDA)	1,500
Carry forward general activity (UDA)	0
17/18 Contracted orthodontic activity (UOA)	0
Carry forward orthodontic activity (UOA)	0
Baseline contract value	£36,288.29

ACCESS*

Patients seen in 24 months	Total	Change since previous quarter
Quarter ending December 2016	301	
Quarter ending March 2017	290	1
Quarter ending June 2017	277	→
Quarter ending September 2017	271	→
Quarter ending December 2017	257	→
Variance since December 2016	(14.6%)	\



ACTIVITY



Adjusted Scheduled Activity (UDA)				
Month	2017	2018		
April	34	11		
May	118	135		
June	227	184		
July	378	283		
August	484	327		
September	513	491		
October	592	545		
November	697	649		
December	815	685		
January	940			
February	988	_		
March	1,055			
April	1,114			
May	1,120			
June	1,120			

40.12.1						
	Quantity	Base Number	Contract	AT	Region	England
% of FP17s for the same patient ID Re-attending within 3 months - Children	11	121	9.1%	10.1%	11.5%	12.0%
% of FP17s for the same patient ID Re-attending within 3 months - Adults	16	152	10.5%	14.5%	15.8%	15.9%
% of FP17s for the same patient ID Re-attending between 3 & 9 months - Children	76	121	62.8%	59.2%	60.5%	58.0%
% of FP17s for the same patient ID Re-attending between 3 & 9 months - Adults	97	152	63.8%	50.6%	51.8%	50.5%
% of FP17s for Band 1 Urgent Courses	33	252	13.1%	10.3%	9.5%	9.0%
% of FP17s Relating to Free Repair or Replacements	0	252	0.0%	0.9%	0.7%	0.8%
% of FP17s Relating to Continuations	1	252	0.4%	1.1%	1.0%	1.1%
% of Patients satisfied with the dentistry they have received	0	0	N/A	92.2%	92.1%	91.5%
% of Patients satisfied with the time they had to wait for an appointment	0	0	N/A	86.5%	88.3%	87.9%



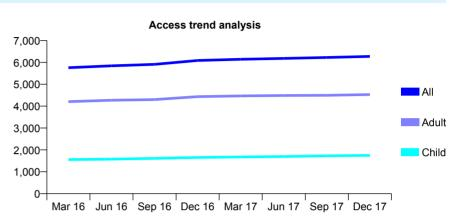
Q66 - Vital Signs At a Glance Contract Report for 852813/0001 - December 2017

Name or company name	MR R KRIEL
Contract type name	GDS Contract
Purpose of contract	General
Contract start date	01/07/2006
Contract end date	

17/18 Contracted general activity (UDA)	17,818
Carry forward general activity (UDA)	42
17/18 Contracted orthodontic activity (UOA)	0
Carry forward orthodontic activity (UOA)	0
Baseline contract value	£468,069.28

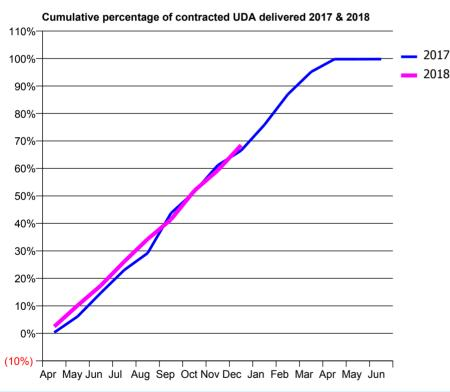
ACCESS*





2017

ACTIVITY



Adjusted Scheduled Activity (UDA)			
Month	2017	2018	
April	57	443	
May	1,096	1,809	
June	2,634	3,110	
July	4,108	4,660	
August	5,203	6,111	
September	7,800	7,382	
October	9,169	9,250	
November	10,892	10,561	
December	11,851	12,200	
January	13,518		
February	15,491		
March	16,953		
April	17,772		
May	17,774		
June	17,776		

4071211						
	Quantity	Base Number	Contract	AT	Region	England
% of FP17s for the same patient ID Re-attending within 3 months - Children	202	2,254	9.0%	10.1%	11.5%	12.0%
% of FP17s for the same patient ID Re-attending within 3 months - Adults	454	4,744	9.6%	14.5%	15.8%	15.9%
% of FP17s for the same patient ID Re-attending between 3 & 9 months - Children	1,558	2,254	69.1%	59.2%	60.5%	58.0%
% of FP17s for the same patient ID Re-attending between 3 & 9 months - Adults	2,765	4,744	58.3%	50.6%	51.8%	50.5%
% of FP17s for Band 1 Urgent Courses	220	6,584	3.3%	10.3%	9.5%	9.0%
% of FP17s Relating to Free Repair or Replacements	51	6,584	0.8%	0.9%	0.7%	0.8%
% of FP17s Relating to Continuations	19	6,584	0.3%	1.1%	1.0%	1.1%
% of Patients satisfied with the dentistry they have received	12	14	85.7%	92.2%	92.1%	91.5%
% of Patients satisfied with the time they had to wait for an appointment	10	14	71.4%	86.5%	88.3%	87.9%

^{*} This is based on patients treated on this contract for their most recent course of treatment.
Figures in italics indicate the base number of FP17s or Patient Questionnaire responses are less than 100. N/A is shown where the base number of responses is less than 10 during the period. % is calculated as Quantity/Base number*100



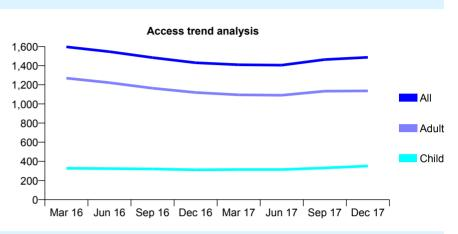
Q66 - Vital Signs At a Glance Contract Report for 861227/0001 - December 2017

Name or company name	MR GG ERICS
Contract type name	GDS Contract
Purpose of contract	General
Contract start date	15/12/2013
Contract end date	

17/18 Contracted general activity (UDA)	9,600
Carry forward general activity (UDA)	-160
17/18 Contracted orthodontic activity (UOA)	0
Carry forward orthodontic activity (UOA)	0
Baseline contract value	£248,659.59

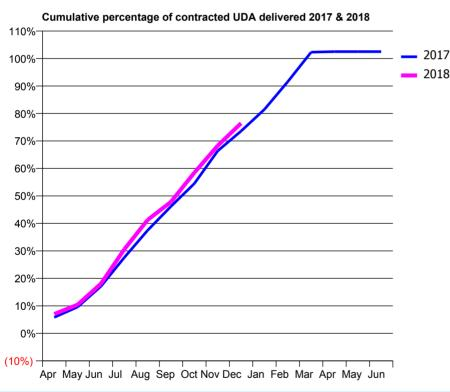
ACCESS*





2017

ACTIVITY



Adjusted Scheduled Activity (UDA)				
2017	2018			
467	675			
767	1,000			
1,370	1,736			
2,209	2,937			
3,000	3,963			
3,698	4,595			
4,361	5,612			
5,311	6,557			
5,888	7,340			
6,518				
7,327	_			
8,184				
8,199				
8,199				
8,199				
	2017 467 767 1,370 2,209 3,000 3,698 4,361 5,311 5,888 6,518 7,327 8,184 8,199 8,199			

40712111						
	Quantity	Base Number	Contract	AT	Region	England
% of FP17s for the same patient ID Re-attending within 3 months - Children	35	336	10.4%	10.1%	11.5%	12.0%
% of FP17s for the same patient ID Re-attending within 3 months - Adults	187	1,122	16.7%	14.5%	15.8%	15.9%
% of FP17s for the same patient ID Re-attending between 3 & 9 months - Children	127	336	37.8%	59.2%	60.5%	58.0%
% of FP17s for the same patient ID Re-attending between 3 & 9 months - Adults	468	1,122	41.7%	50.6%	51.8%	50.5%
% of FP17s for Band 1 Urgent Courses	15	1,454	1.0%	10.3%	9.5%	9.0%
% of FP17s Relating to Free Repair or Replacements	26	1,454	1.8%	0.9%	0.7%	0.8%
% of FP17s Relating to Continuations	17	1,454	1.2%	1.1%	1.0%	1.1%
% of Patients satisfied with the dentistry they have received	10	10	100.0%	92.2%	92.1%	91.5%
% of Patients satisfied with the time they had to wait for an appointment	10	10	100.0%	86.5%	88.3%	87.9%

^{*} This is based on patients treated on this contract for their most recent course of treatment.
Figures in italics indicate the base number of FP17s or Patient Questionnaire responses are less than 100. N/A is shown where the base number of responses is less than 10 during the period. % is calculated as Quantity/Base number*100



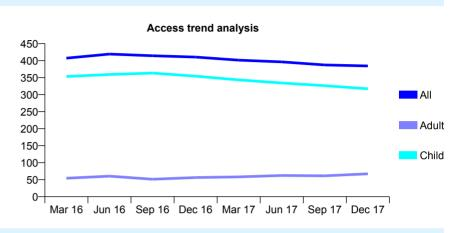
Q66 - Vital Signs At a Glance Contract Report for 865354/0001 - December 2017

Name or company name	MS MJ LASKOWSKA
Contract type name	GDS Contract
Purpose of contract	General
Contract start date	01/04/2006
Contract end date	

17/18 Contracted general activity (UDA)	700
Carry forward general activity (UDA)	-14
17/18 Contracted orthodontic activity (UOA)	0
Carry forward orthodontic activity (UOA)	0
Baseline contract value	£18,696.40

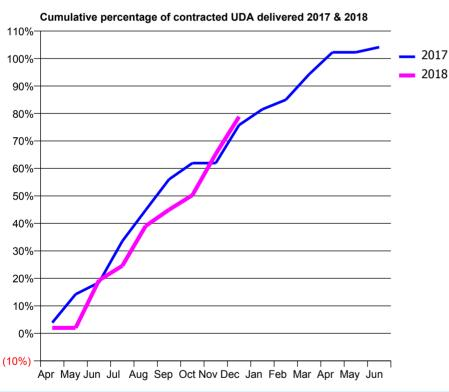
ACCESS*

Patients seen in 24 months	Total	Change since previous quarter
Quarter ending December 2016	410	
Quarter ending March 2017	401	→
Quarter ending June 2017	396	→
Quarter ending September 2017	387	↓
Quarter ending December 2017	384	\rightarrow
Variance since December 2016	(6.3%)	1



2017

ACTIVITY



	Adjusted Scheduled Activity	(UDA)
Month	2017	2018
April	27	14
May	100	14
June	130	135
July	235	172
August	314	274
September	392	315
October	434	352
November	434	457
December	531	552
January	571	
February	595	
March	660	
April	716	
May	716	
June	729	

44.						
	Quantity	Base Number	Contract	AT	Region	England
% of FP17s for the same patient ID Re-attending within 3 months - Children	5	417	1.2%	10.1%	11.5%	12.0%
% of FP17s for the same patient ID Re-attending within 3 months - Adults	2	28	7.1%	14.5%	15.8%	15.9%
% of FP17s for the same patient ID Re-attending between 3 & 9 months - Children	322	417	77.2%	59.2%	60.5%	58.0%
% of FP17s for the same patient ID Re-attending between 3 & 9 months - Adults	22	28	78.6%	50.6%	51.8%	50.5%
% of FP17s for Band 1 Urgent Courses	4	372	1.1%	10.3%	9.5%	9.0%
% of FP17s Relating to Free Repair or Replacements	0	372	0.0%	0.9%	0.7%	0.8%
% of FP17s Relating to Continuations	0	372	0.0%	1.1%	1.0%	1.1%
% of Patients satisfied with the dentistry they have received	1	1	N/A	92.2%	92.1%	91.5%
% of Patients satisfied with the time they had to wait for an appointment	1	1	N/A	86.5%	88.3%	87.9%



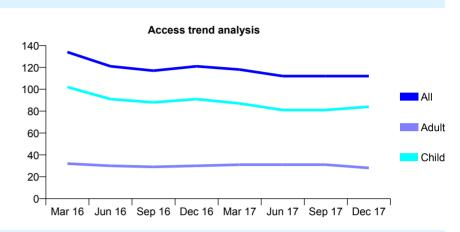
Q66 - Vital Signs At a Glance Contract Report for 906328/0001 - December 2017

Name or company name	MR DA JONES
Contract type name	GDS Contract
Purpose of contract	General
Contract start date	01/04/2006
Contract end date	

17/18 Contracted general activity (UDA)	200
Carry forward general activity (UDA)	0
17/18 Contracted orthodontic activity (UOA)	0
Carry forward orthodontic activity (UOA)	0
Baseline contract value	£4,962.66

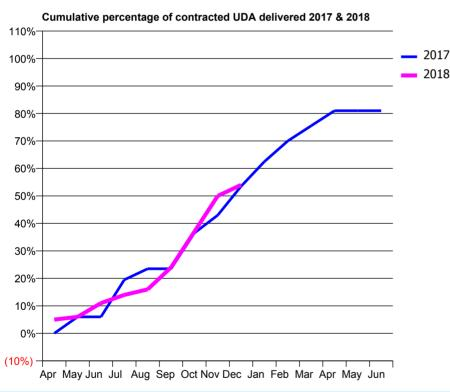
ACCESS*

Patients seen in 24 months	Total	Change since previous quarter
Quarter ending December 2016	121	
Quarter ending March 2017	118	1
Quarter ending June 2017	112	1
Quarter ending September 2017	112	\rightarrow
Quarter ending December 2017	112	\rightarrow
Variance since December 2016	(7.4%)	1



2017

ACTIVITY



Adjusted Scheduled Activity (UDA)			
Month	2017	2018	
April	0	10	
May	12	12	
June	12	22	
July	39	28	
August	47	32	
September	47	48	
October	73	74	
November	86	100	
December	107	108	
January	125		
February	140	_	
March	151		
April	162		
May	162		
June	162		

Q0712111						
	Quantity	Base Number	Contract	AT	Region	England
% of FP17s for the same patient ID Re-attending within 3 months - Children	2	90	2.2%	10.1%	11.5%	12.0%
% of FP17s for the same patient ID Re-attending within 3 months - Adults	0	3	0.0%	14.5%	15.8%	15.9%
% of FP17s for the same patient ID Re-attending between 3 & 9 months - Children	52	90	57.8%	59.2%	60.5%	58.0%
% of FP17s for the same patient ID Re-attending between 3 & 9 months - Adults	2	3	66.7%	50.6%	51.8%	50.5%
% of FP17s for Band 1 Urgent Courses	0	84	0.0%	10.3%	9.5%	9.0%
% of FP17s Relating to Free Repair or Replacements	0	84	0.0%	0.9%	0.7%	0.8%
% of FP17s Relating to Continuations	1	84	1.2%	1.1%	1.0%	1.1%
% of Patients satisfied with the dentistry they have received	0	0	N/A	92.2%	92.1%	91.5%
% of Patients satisfied with the time they had to wait for an appointment	0	0	N/A	86.5%	88.3%	87.9%



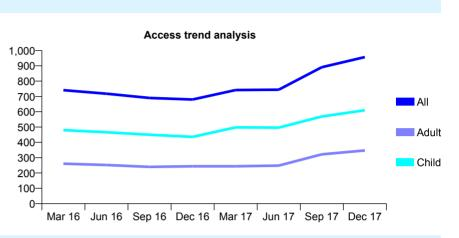
Q66 - Vital Signs At a Glance Contract Report for 907278/0001 - December 2017

Name or company name	Whitehall Dental Practice
Contract type name	GDS Contract
Purpose of contract	General
Contract start date	01/04/2006
Contract end date	_

17/18 Contracted general activity (UDA)	3,100
Carry forward general activity (UDA)	13
17/18 Contracted orthodontic activity (UOA)	0
Carry forward orthodontic activity (UOA)	0
Baseline contract value	£80,753.97

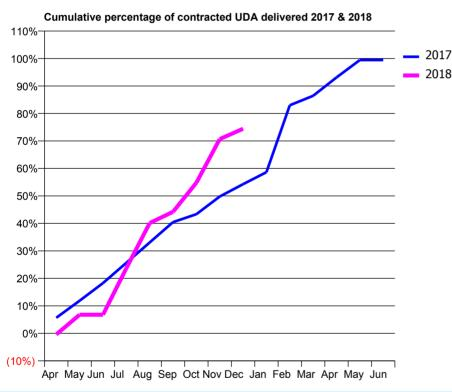
ACCESS*

Patients seen in 24 months	Total	Change since previous quarter
Quarter ending December 2016	680	
Quarter ending March 2017	742	1
Quarter ending June 2017	744	\rightarrow
Quarter ending September 2017	891	1
Quarter ending December 2017	957	1
Variance since December 2016	40.7%	1



2017

ACTIVITY



	Adjusted Scheduled Ac	tivity (UDA)
Month	2017	2018
April	125	-13
May	261	211
June	402	211
July	565	734
August	728	1,244
September	890	1,371
October	954	1,699
November	1,095	2,191
December	1,194	2,308
January	1,290	
February	1,826	
March	1,902	
April	2,048	
May	2,187	
June	2,187	

40712111						
	Quantity	Base Number	Contract	AT	Region	England
% of FP17s for the same patient ID Re-attending within 3 months - Children	43	772	5.6%	10.1%	11.5%	12.0%
% of FP17s for the same patient ID Re-attending within 3 months - Adults	107	406	26.4%	14.5%	15.8%	15.9%
% of FP17s for the same patient ID Re-attending between 3 & 9 months - Children	458	772	59.3%	59.2%	60.5%	58.0%
% of FP17s for the same patient ID Re-attending between 3 & 9 months - Adults	137	406	33.7%	50.6%	51.8%	50.5%
% of FP17s for Band 1 Urgent Courses	77	1,060	7.3%	10.3%	9.5%	9.0%
% of FP17s Relating to Free Repair or Replacements	1	1,060	0.1%	0.9%	0.7%	0.8%
% of FP17s Relating to Continuations	28	1,060	2.6%	1.1%	1.0%	1.1%
% of Patients satisfied with the dentistry they have received	1	1	N/A	92.2%	92.1%	91.5%
% of Patients satisfied with the time they had to wait for an appointment	1	1	N/A	86.5%	88.3%	87.9%

^{*} This is based on patients treated on this contract for their most recent course of treatment.
Figures in italics indicate the base number of FP17s or Patient Questionnaire responses are less than 100. N/A is shown where the base number of responses is less than 10 during the period. % is calculated as Quantity/Base number*100



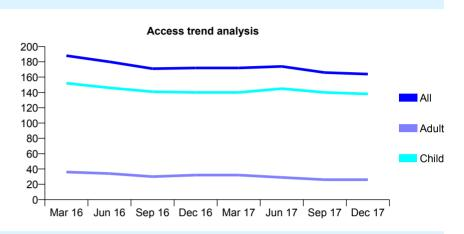
Q66 - Vital Signs At a Glance Contract Report for 912336/0001 - December 2017

Name or company name	MRS ML ROBERTS
Contract type name	GDS Contract
Purpose of contract	General
Contract start date	01/04/2006
Contract end date	

17/18 Contracted general activity (UDA)	280
Carry forward general activity (UDA)	0
17/18 Contracted orthodontic activity (UOA)	0
Carry forward orthodontic activity (UOA)	0
Baseline contract value	£6,940.98

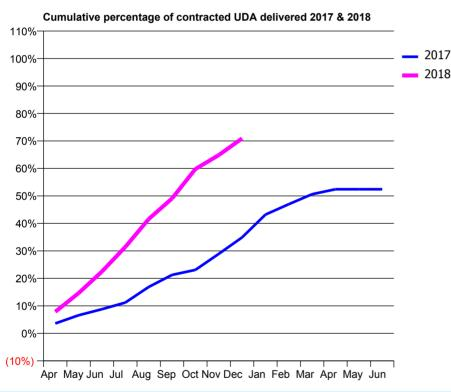
ACCESS*

Patients seen in 24 months	Total	Change since previous quarter
Quarter ending December 2016	172	
Quarter ending March 2017	172	\rightarrow
Quarter ending June 2017	174	\rightarrow
Quarter ending September 2017	166	→
Quarter ending December 2017	164	→
Variance since December 2016	(4.7%)	1



2017

ACTIVITY



Adjusted Scheduled Activity (UDA)			
Month	2017	2018	
April	18	22	
May	33	41	
June	44	63	
July	56	88	
August	84	116	
September	106	137	
October	115	167	
November	145	182	
December	175	199	
January	216		
February	235		
March	253		
April	262		
May	262		
June	262		

40712111						
	Quantity	Base Number	Contract	AT	Region	England
% of FP17s for the same patient ID Re-attending within 3 months - Children	10	148	6.8%	10.1%	11.5%	12.0%
% of FP17s for the same patient ID Re-attending within 3 months - Adults	2	11	18.2%	14.5%	15.8%	15.9%
% of FP17s for the same patient ID Re-attending between 3 & 9 months - Children	89	148	60.1%	59.2%	60.5%	58.0%
% of FP17s for the same patient ID Re-attending between 3 & 9 months - Adults	6	11	54.5%	50.6%	51.8%	50.5%
% of FP17s for Band 1 Urgent Courses	3	154	1.9%	10.3%	9.5%	9.0%
% of FP17s Relating to Free Repair or Replacements	0	154	0.0%	0.9%	0.7%	0.8%
% of FP17s Relating to Continuations	0	154	0.0%	1.1%	1.0%	1.1%
% of Patients satisfied with the dentistry they have received	0	0	N/A	92.2%	92.1%	91.5%
% of Patients satisfied with the time they had to wait for an appointment	0	0	N/A	86.5%	88.3%	87.9%

^{*} This is based on patients treated on this contract for their most recent course of treatment.
Figures in italics indicate the base number of FP17s or Patient Questionnaire responses are less than 100. N/A is shown where the base number of responses is less than 10 during the period. % is calculated as Quantity/Base number*100



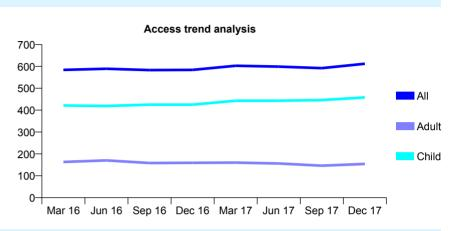
Q66 - Vital Signs At a Glance Contract Report for 913340/0001 - December 2017

Name or company name	Park Chambers Dental Practice
Contract type name	GDS Contract
Purpose of contract	General
Contract start date	01/04/2006
Contract end date	

17/18 Contracted general activity (UDA)	1,105
Carry forward general activity (UDA)	-22
17/18 Contracted orthodontic activity (UOA)	0
Carry forward orthodontic activity (UOA)	0
Baseline contract value	£34,828.76

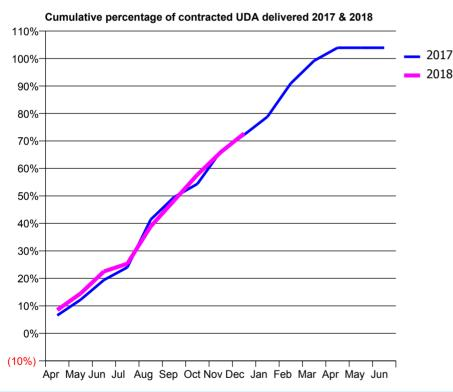
ACCESS*

Patients seen in 24 months	Total	Change since previous quarter
Quarter ending December 2016	584	
Quarter ending March 2017	603	1
Quarter ending June 2017	599	\rightarrow
Quarter ending September 2017	592	1
Quarter ending December 2017	612	1
Variance since December 2016	4.8%	1



2017

ACTIVITY



	Adjusted Scheduled	Activity (UDA)
Month	2017	2018
April	72	94
May	135	160
June	215	249
July	265	280
August	457	430
September	547	534
October	601	638
November	732	728
December	798	803
January	871	
February	1,005	
March	1,096	
April	1,148	
May	1,148	
June	1,148	

Q0/12.1.						
	Quantity	Base Number	Contract	AT	Region	England
% of FP17s for the same patient ID Re-attending within 3 months - Children	22	504	4.4%	10.1%	11.5%	12.0%
% of FP17s for the same patient ID Re-attending within 3 months - Adults	1	97	1.0%	14.5%	15.8%	15.9%
% of FP17s for the same patient ID Re-attending between 3 & 9 months - Children	309	504	61.3%	59.2%	60.5%	58.0%
% of FP17s for the same patient ID Re-attending between 3 & 9 months - Adults	52	97	53.6%	50.6%	51.8%	50.5%
% of FP17s for Band 1 Urgent Courses	12	570	2.1%	10.3%	9.5%	9.0%
% of FP17s Relating to Free Repair or Replacements	0	570	0.0%	0.9%	0.7%	0.8%
% of FP17s Relating to Continuations	1	570	0.2%	1.1%	1.0%	1.1%
% of Patients satisfied with the dentistry they have received	1	1	N/A	92.2%	92.1%	91.5%
% of Patients satisfied with the time they had to wait for an appointment	1	1	N/A	86.5%	88.3%	87.9%

^{*} This is based on patients treated on this contract for their most recent course of treatment.
Figures in italics indicate the base number of FP17s or Patient Questionnaire responses are less than 100. N/A is shown where the base number of responses is less than 10 during the period. % is calculated as Quantity/Base number*100



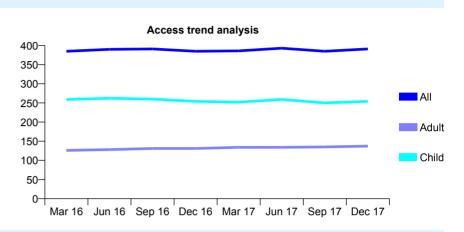
Q66 - Vital Signs At a Glance Contract Report for 920444/0001 - December 2017

Name or company name	MR DG O'HALLORAN
Contract type name	GDS Contract
Purpose of contract	General
Contract start date	01/04/2006
Contract end date	

17/18 Contracted general activity (UDA)	900
Carry forward general activity (UDA)	11
17/18 Contracted orthodontic activity (UOA)	0
Carry forward orthodontic activity (UOA)	0
Baseline contract value	£26.208.55

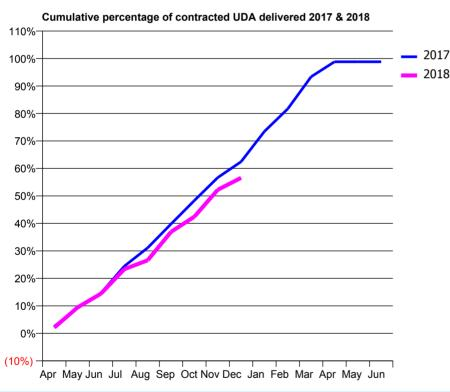
ACCESS*

Patients seen in 24 months	Total	Change since previous quarter
Quarter ending December 2016	385	
Quarter ending March 2017	386	\rightarrow
Quarter ending June 2017	393	\rightarrow
Quarter ending September 2017	385	1
Quarter ending December 2017	391	\rightarrow
Variance since December 2016	1.6%	\rightarrow



2017

ACTIVITY



	Adjusted Scheduled Activi	ty (UDA)
Month	2017	2018
April	23	19
May	84	85
June	132	130
July	220	210
August	280	239
September	358	332
October	435	382
November	510	470
December	562	509
January	661	
February	735	
March	840	
April	889	
May	889	
June	889	

Q0/12.1.						
	Quantity	Base Number	Contract	AT	Region	England
% of FP17s for the same patient ID Re-attending within 3 months - Children	15	325	4.6%	10.1%	11.5%	12.0%
% of FP17s for the same patient ID Re-attending within 3 months - Adults	6	96	6.3%	14.5%	15.8%	15.9%
% of FP17s for the same patient ID Re-attending between 3 & 9 months - Children	265	325	81.5%	59.2%	60.5%	58.0%
% of FP17s for the same patient ID Re-attending between 3 & 9 months - Adults	43	96	44.8%	50.6%	51.8%	50.5%
% of FP17s for Band 1 Urgent Courses	1	404	0.2%	10.3%	9.5%	9.0%
% of FP17s Relating to Free Repair or Replacements	0	404	0.0%	0.9%	0.7%	0.8%
% of FP17s Relating to Continuations	0	404	0.0%	1.1%	1.0%	1.1%
% of Patients satisfied with the dentistry they have received	1	1	N/A	92.2%	92.1%	91.5%
% of Patients satisfied with the time they had to wait for an appointment	1	1	N/A	86.5%	88.3%	87.9%

^{*} This is based on patients treated on this contract for their most recent course of treatment.
Figures in italics indicate the base number of FP17s or Patient Questionnaire responses are less than 100. N/A is shown where the base number of responses is less than 10 during the period. % is calculated as Quantity/Base number*100



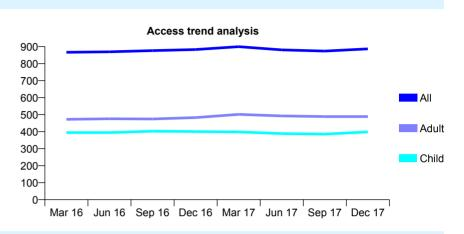
Q66 - Vital Signs At a Glance Contract Report for 925179/0001 - December 2017

Name or company name	MR MJ GOATMAN
Contract type name	GDS Contract
Purpose of contract	General
Contract start date	01/04/2006
Contract end date	_

17/18 Contracted general activity (UDA)	2,216
Carry forward general activity (UDA)	-13
17/18 Contracted orthodontic activity (UOA)	0
Carry forward orthodontic activity (UOA)	0
Baseline contract value	£49,204.60

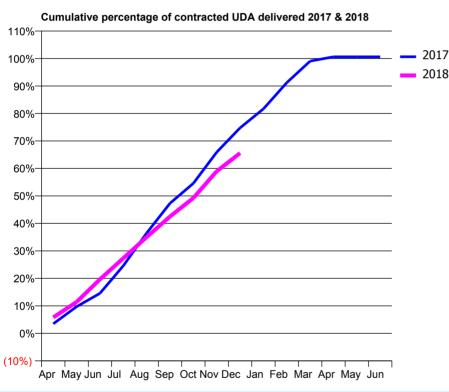
ACCESS*

Patients seen in 24 months	Total	Change since previous quarter
Quarter ending December 2016	882	
Quarter ending March 2017	899	\rightarrow
Quarter ending June 2017	880	1
Quarter ending September 2017	873	\rightarrow
Quarter ending December 2017	886	\rightarrow
Variance since December 2016	0.5%	\rightarrow



2017

ACTIVITY



	Adjusted Scheduled Ac	tivity (UDA)
Month	2017	2018
April	77	129
May	216	253
June	323	436
July	545	606
August	809	776
September	1,049	942
October	1,210	1,092
November	1,461	1,307
December	1,657	1,453
January	1,810	
February	2,021	_
March	2,195	
April	2,229	
May	2,229	
June	2,229	

Q0/12/1						
	Quantity	Base Number	Contract	AT	Region	England
% of FP17s for the same patient ID Re-attending within 3 months - Children	20	416	4.8%	10.1%	11.5%	12.0%
% of FP17s for the same patient ID Re-attending within 3 months - Adults	81	441	18.4%	14.5%	15.8%	15.9%
% of FP17s for the same patient ID Re-attending between 3 & 9 months - Children	268	416	64.4%	59.2%	60.5%	58.0%
% of FP17s for the same patient ID Re-attending between 3 & 9 months - Adults	252	441	57.1%	50.6%	51.8%	50.5%
% of FP17s for Band 1 Urgent Courses	32	844	3.8%	10.3%	9.5%	9.0%
% of FP17s Relating to Free Repair or Replacements	0	844	0.0%	0.9%	0.7%	0.8%
% of FP17s Relating to Continuations	0	844	0.0%	1.1%	1.0%	1.1%
% of Patients satisfied with the dentistry they have received	2	2	N/A	92.2%	92.1%	91.5%
% of Patients satisfied with the time they had to wait for an appointment	2	2	N/A	86.5%	88.3%	87.9%

^{*} This is based on patients treated on this contract for their most recent course of treatment.
Figures in italics indicate the base number of FP17s or Patient Questionnaire responses are less than 100. N/A is shown where the base number of responses is less than 10 during the period. % is calculated as Quantity/Base number*100



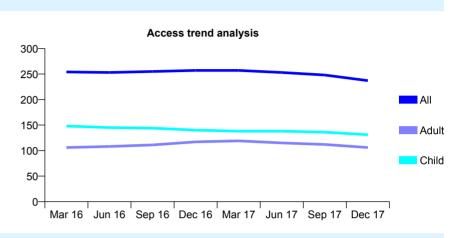
Q66 - Vital Signs At a Glance Contract Report for 926949/0001 - December 2017

Name or company name	MRS P SELLEY
Contract type name	GDS Contract
Purpose of contract	General
Contract start date	01/04/2006
Contract end date	

17/18 Contracted general activity (UDA)	900
Carry forward general activity (UDA)	-8
17/18 Contracted orthodontic activity (UOA)	0
Carry forward orthodontic activity (UOA)	0
Baseline contract value	£29,322.13

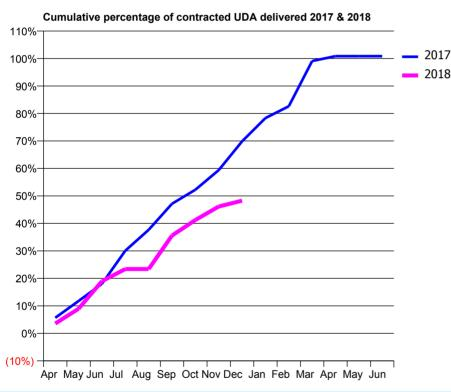
ACCESS*

Patients seen in 24 months	Total	Change since previous quarter
Quarter ending December 2016	257	
Quarter ending March 2017	257	\rightarrow
Quarter ending June 2017	253	1
Quarter ending September 2017	248	1
Quarter ending December 2017	237	1
Variance since December 2016	(7.8%)	1



2017

ACTIVITY



	Adjusted Scheduled Activ	ity (UDA)
Month	2017	2018
April	51	32
May	106	81
June	162	171
July	271	211
August	339	211
September	424	320
October	470	371
November	535	415
December	629	435
January	705	
February	744	
March	892	
April	908	
May	908	
June	908	

40712111						
	Quantity	Base Number	Contract	AT	Region	England
% of FP17s for the same patient ID Re-attending within 3 months - Children	4	130	3.1%	10.1%	11.5%	12.0%
% of FP17s for the same patient ID Re-attending within 3 months - Adults	12	80	15.0%	14.5%	15.8%	15.9%
% of FP17s for the same patient ID Re-attending between 3 & 9 months - Children	67	130	51.5%	59.2%	60.5%	58.0%
% of FP17s for the same patient ID Re-attending between 3 & 9 months - Adults	52	80	65.0%	50.6%	51.8%	50.5%
% of FP17s for Band 1 Urgent Courses	13	202	6.4%	10.3%	9.5%	9.0%
% of FP17s Relating to Free Repair or Replacements	0	202	0.0%	0.9%	0.7%	0.8%
% of FP17s Relating to Continuations	0	202	0.0%	1.1%	1.0%	1.1%
% of Patients satisfied with the dentistry they have received	0	0	N/A	92.2%	92.1%	91.5%
% of Patients satisfied with the time they had to wait for an appointment	0	0	N/A	86.5%	88.3%	87.9%

^{*} This is based on patients treated on this contract for their most recent course of treatment.
Figures in italics indicate the base number of FP17s or Patient Questionnaire responses are less than 100. N/A is shown where the base number of responses is less than 10 during the period. % is calculated as Quantity/Base number*100



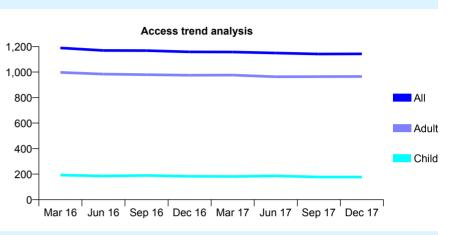
Q66 - Vital Signs At a Glance Contract Report for 933023/0001 - December 2017

Name or company name	MR M AZIZI
Contract type name	GDS Contract
Purpose of contract	General
Contract start date	01/04/2006
Contract end date	

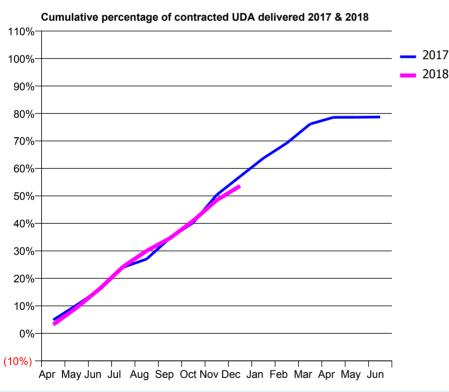
17/18 Contracted general activity (UDA)	4,600
Carry forward general activity (UDA)	0
17/18 Contracted orthodontic activity (UOA)	0
Carry forward orthodontic activity (UOA)	0
Baseline contract value	£106,829.42

ACCESS*





ACTIVITY



	Adjusted Scheduled Activ	ity (UDA)
Month	2017	2018
April	225	147
May	474	429
June	735	751
July	1,107	1,119
August	1,244	1,382
September	1,596	1,593
October	1,855	1,888
November	2,318	2,228
December	2,626	2,467
January	2,932	
February	3,184	
March	3,504	
April	3,615	
May	3,616	
June	3,620	

Q0712111						
	Quantity	Base Number	Contract	AT	Region	England
% of FP17s for the same patient ID Re-attending within 3 months - Children	8	216	3.7%	10.1%	11.5%	12.0%
% of FP17s for the same patient ID Re-attending within 3 months - Adults	168	1,200	14.0%	14.5%	15.8%	15.9%
% of FP17s for the same patient ID Re-attending between 3 & 9 months - Children	152	216	70.4%	59.2%	60.5%	58.0%
% of FP17s for the same patient ID Re-attending between 3 & 9 months - Adults	822	1,200	68.5%	50.6%	51.8%	50.5%
% of FP17s for Band 1 Urgent Courses	50	1,350	3.7%	10.3%	9.5%	9.0%
% of FP17s Relating to Free Repair or Replacements	0	1,350	0.0%	0.9%	0.7%	0.8%
% of FP17s Relating to Continuations	36	1,350	2.7%	1.1%	1.0%	1.1%
% of Patients satisfied with the dentistry they have received	1	1	N/A	92.2%	92.1%	91.5%
% of Patients satisfied with the time they had to wait for an appointment	1	1	N/A	86.5%	88.3%	87.9%

^{*} This is based on patients treated on this contract for their most recent course of treatment.
Figures in italics indicate the base number of FP17s or Patient Questionnaire responses are less than 100. N/A is shown where the base number of responses is less than 10 during the period. % is calculated as Quantity/Base number*100



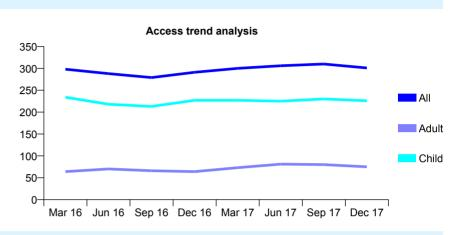
Q66 - Vital Signs At a Glance Contract Report for 953008/0001 - December 2017

Name or company name	MR RC EVANS
Contract type name	GDS Contract
Purpose of contract	General
Contract start date	01/09/2009
Contract end date	

17/18 Contracted general activity (UDA)	600
Carry forward general activity (UDA)	0
17/18 Contracted orthodontic activity (UOA)	0
Carry forward orthodontic activity (UOA)	0
Baseline contract value	£15,807.92

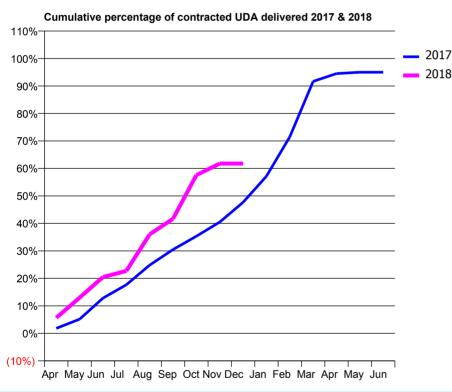
ACCESS*

Patients seen in 24 months	Total	Change since previous quarter
Quarter ending December 2016	291	
Quarter ending March 2017	300	1
Quarter ending June 2017	306	↑
Quarter ending September 2017	310	\rightarrow
Quarter ending December 2017	301	1
Variance since December 2016	3.4%	1



2017

ACTIVITY



	Adjusted Scheduled Activ	ity (UDA)
Month	2017	2018
April	11	34
May	31	78
June	77	123
July	106	136
August	149	216
September	183	250
October	212	345
November	243	371
December	286	371
January	343	
February	429	
March	550	
April	567	
May	570	
June	570	

40712111						
	Quantity	Base Number	Contract	AT	Region	England
% of FP17s for the same patient ID Re-attending within 3 months - Children	15	194	7.7%	10.1%	11.5%	12.0%
% of FP17s for the same patient ID Re-attending within 3 months - Adults	6	43	14.0%	14.5%	15.8%	15.9%
% of FP17s for the same patient ID Re-attending between 3 & 9 months - Children	104	194	53.6%	59.2%	60.5%	58.0%
% of FP17s for the same patient ID Re-attending between 3 & 9 months - Adults	12	43	27.9%	50.6%	51.8%	50.5%
% of FP17s for Band 1 Urgent Courses	3	222	1.4%	10.3%	9.5%	9.0%
% of FP17s Relating to Free Repair or Replacements	0	222	0.0%	0.9%	0.7%	0.8%
% of FP17s Relating to Continuations	3	222	1.4%	1.1%	1.0%	1.1%
% of Patients satisfied with the dentistry they have received	0	0	N/A	92.2%	92.1%	91.5%
% of Patients satisfied with the time they had to wait for an appointment	0	0	N/A	86.5%	88.3%	87.9%



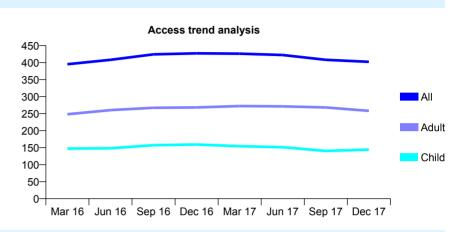
Q66 - Vital Signs At a Glance Contract Report for 985600/0001 - December 2017

Name or company name	MR A ZAHEDI SHALFOROUSH
Contract type name	GDS Contract
Purpose of contract	General
Contract start date	01/04/2006
Contract end date	

17/18 Contracted general activity (UDA)	1,957
Carry forward general activity (UDA)	47
17/18 Contracted orthodontic activity (UOA)	0
Carry forward orthodontic activity (UOA)	0
Baseline contract value	£50,706.06

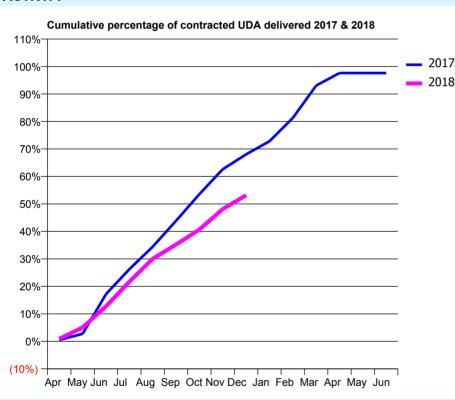
ACCESS*

Patients seen in 24 months	Total	Change since previous quarter
Quarter ending December 2016	427	
Quarter ending March 2017	426	\rightarrow
Quarter ending June 2017	422	\rightarrow
Quarter ending September 2017	408	1
Quarter ending December 2017	402	1
Variance since December 2016	(5.9%)	Ţ



2017

ACTIVITY



	Adjusted Scheduled Activity (UDA		
Month	2017	2018	
April	10	19	
May	54	99	
June	336	249	
July	514	424	
August	674	588	
September	858	689	
October	1,048	796	
November	1,226	942	
December	1,331	1,040	
January	1,425		
February	1,590		
March	1,821		
April	1,910		
May	1,910		
June	1,910		

40712111						
	Quantity	Base Number	Contract	AT	Region	England
% of FP17s for the same patient ID Re-attending within 3 months - Children	31	223	13.9%	10.1%	11.5%	12.0%
% of FP17s for the same patient ID Re-attending within 3 months - Adults	44	283	15.5%	14.5%	15.8%	15.9%
% of FP17s for the same patient ID Re-attending between 3 & 9 months - Children	165	223	74.0%	59.2%	60.5%	58.0%
% of FP17s for the same patient ID Re-attending between 3 & 9 months - Adults	210	283	74.2%	50.6%	51.8%	50.5%
% of FP17s for Band 1 Urgent Courses	32	479	6.7%	10.3%	9.5%	9.0%
% of FP17s Relating to Free Repair or Replacements	0	479	0.0%	0.9%	0.7%	0.8%
% of FP17s Relating to Continuations	2	479	0.4%	1.1%	1.0%	1.1%
% of Patients satisfied with the dentistry they have received	4	4	N/A	92.2%	92.1%	91.5%
% of Patients satisfied with the time they had to wait for an appointment	4	4	N/A	86.5%	88.3%	87.9%

^{*} This is based on patients treated on this contract for their most recent course of treatment.
Figures in italics indicate the base number of FP17s or Patient Questionnaire responses are less than 100. N/A is shown where the base number of responses is less than 10 during the period. % is calculated as Quantity/Base number*100



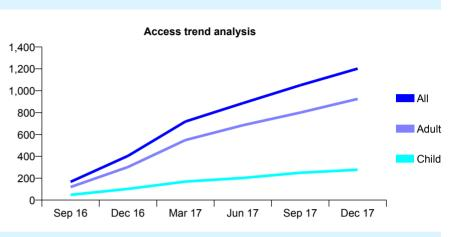
Q67 - Vital Signs At a Glance Contract Report for 100166/0000 - December 2017

Name or company name	Church Hill dental Practice
Contract type name	PDS Contract
Purpose of contract	General
Contract start date	03/03/2016
Contract end date	31/03/2018

17/18 Contracted general activity (UDA)	4,800
Carry forward general activity (UDA)	0
17/18 Contracted orthodontic activity (UOA)	0
Carry forward orthodontic activity (UOA)	0
Baseline contract value	£110,724.72

ACCESS*

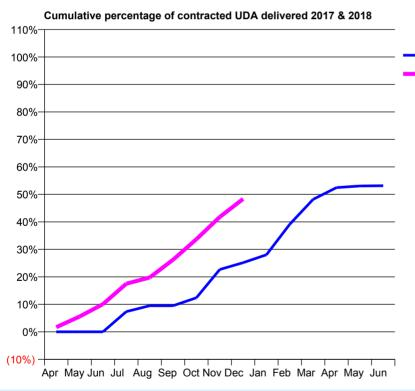




2017

2018

ACTIVITY



	Adjusted Schedul	ed Activity (UDA)
Month	2017	2018
April	0	81
May	0	268
June	0	484
July	354	840
August	456	949
September	456	1,259
October	594	1,617
November	1,088	2,005
December	1,207	2,320
January	1,345	
February	1,880	
March	2,313	
April	2,518	
May	2,547	
June	2,551	

40.00						
	Quantity	Base Number	Contract	AT	Region	England
% of FP17s for the same patient ID Re-attending within 3 months - Children	17	265	6.4%	11.7%	11.5%	12.0%
% of FP17s for the same patient ID Re-attending within 3 months - Adults	107	953	11.2%	16.5%	15.8%	15.9%
% of FP17s for the same patient ID Re-attending between 3 & 9 months - Children	71	265	26.8%	55.4%	60.5%	58.0%
% of FP17s for the same patient ID Re-attending between 3 & 9 months - Adults	268	953	28.1%	48.6%	51.8%	50.5%
% of FP17s for Band 1 Urgent Courses	189	1,088	17.4%	10.6%	9.5%	9.0%
% of FP17s Relating to Free Repair or Replacements	18	1,088	1.7%	0.6%	0.7%	0.8%
% of FP17s Relating to Continuations	5	1,088	0.5%	0.8%	1.0%	1.1%
% of Patients satisfied with the dentistry they have received	3	3	N/A	90.9%	92.1%	91.5%
% of Patients satisfied with the time they had to wait for an appointment	3	3	N/A	87.9%	88.3%	87.9%

^{*} This is based on patients treated on this contract for their most recent course of treatment.
Figures in italics indicate the base number of FP17s or Patient Questionnaire responses are less than 100. N/A is shown where the base number of responses is less than 10 during the period. % is calculated as Quantity/Base number*100



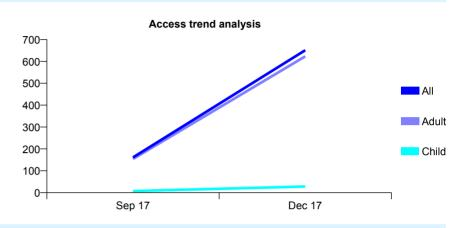
Q67 - Vital Signs At a Glance Contract Report for 100325/0000 - December 2017

Name or company name	MR D RYAN
Contract type name	PDS Contract
Purpose of contract	General
Contract start date	01/04/2017
Contract end date	31/03/2026

17/18 Contracted general activity (UDA)	2,430
Carry forward general activity (UDA)	0
17/18 Contracted orthodontic activity (UOA)	0
Carry forward orthodontic activity (UOA)	0
Baseline contract value	£147,024.63

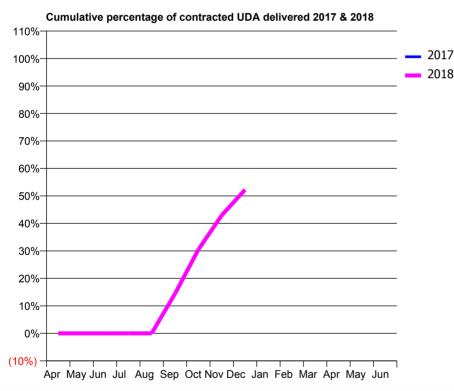
ACCESS*

Patients seen in 24 months	Total	Change since previous quarter
Quarter ending December 2016	0	
Quarter ending March 2017	0	
Quarter ending June 2017	0	
Quarter ending September 2017	161	1
Quarter ending December 2017	651	1
Variance since December 2016	N/A	



2018

ACTIVITY



	Adjusted Scheduled Activ	vity (UDA)
Month	2017	2018
April	0	0
May	0	0
June	0	0
July	0	0
August	0	0
September	0	351
October	0	741
November	0	1,044
December	0	1,270
January	0	
February	0	
March	0	
April	0	
May	0	
June	0	

	Quantity	Base Number	Contract	AT	Region	England
% of FP17s for the same patient ID Re-attending within 3 months - Children	0	41	0.0%	11.7%	11.5%	12.0%
% of FP17s for the same patient ID Re-attending within 3 months - Adults	1	764	0.1%	16.5%	15.8%	15.9%
% of FP17s for the same patient ID Re-attending between 3 & 9 months - Children	0	41	0.0%	55.4%	60.5%	58.0%
% of FP17s for the same patient ID Re-attending between 3 & 9 months - Adults	0	764	0.0%	48.6%	51.8%	50.5%
% of FP17s for Band 1 Urgent Courses	0	805	0.0%	10.6%	9.5%	9.0%
% of FP17s Relating to Free Repair or Replacements	0	805	0.0%	0.6%	0.7%	0.8%
% of FP17s Relating to Continuations	0	805	0.0%	0.8%	1.0%	1.1%
% of Patients satisfied with the dentistry they have received	0	0	N/A	90.9%	92.1%	91.5%
% of Patients satisfied with the time they had to wait for an appointment	0	0	N/A	87.9%	88.3%	87.9%

^{*} This is based on patients treated on this contract for their most recent course of treatment.
Figures in italics indicate the base number of FP17s or Patient Questionnaire responses are less than 100. N/A is shown where the base number of responses is less than 10 during the period. % is calculated as Quantity/Base number*100



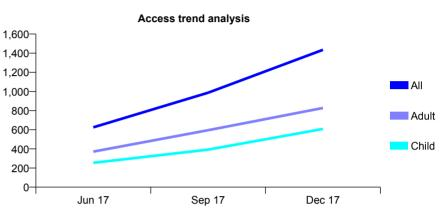
Q67 - Vital Signs At a Glance Contract Report for 100359/0000 - December 2017

Name or company name	Medway Dental Care Ltd
Contract type name	GDS Contract
Purpose of contract	General
Contract start date	01/04/2017
Contract end date	

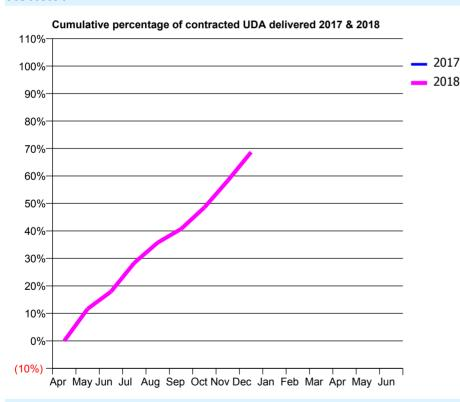
17/18 Contracted general activity (UDA)	6,695
Carry forward general activity (UDA)	0
17/18 Contracted orthodontic activity (UOA)	0
Carry forward orthodontic activity (UOA)	0
Baseline contract value	£166,792.30

ACCESS*





ACTIVITY



% of Patients satisfied with the time they had to wait for an appointment

	Adjusted Scheduled Acti	vity (UDA)
Month	2017	2018
April	0	0
May	0	781
June	0	1,200
July	0	1,902
August	0	2,395
September	0	2,725
October	0	3,250
November	0	3,902
December	0	4,597
January	0	
February	0	
March	0	
April	0	
May	0	
June	0	

N/A

87.9%

88.3%

87.9%

QUALITY Quantity **Base Number** Contract AT Region **England** % of FP17s for the same patient ID Re-attending within 3 months - Children 2.1% 11.7% 11.5% 12.0% 15 709 15.9% % of FP17s for the same patient ID Re-attending within 3 months - Adults 67 961 7.0% 16.5% 15.8% % of FP17s for the same patient ID Re-attending between 3 $\&\,9$ months - Children 39 709 5.5% 55.4% 60.5% 58.0% % of FP17s for the same patient ID Re-attending between 3 & 9 months - Adults 43 961 4.5% 48.6% 51.8% 50.5% % of FP17s for Band 1 Urgent Courses 4 1,670 0.2% 10.6% 9.5% 9.0% % of FP17s Relating to Free Repair or Replacements 0.8% 0 1,670 0.0% 0.6% 0.7% % of FP17s Relating to Continuations 38 1.670 2.3% 0.8% 1.0% 1.1% % of Patients satisfied with the dentistry they have received 0 N/A 90.9% 92.1% 91.5% 0

0

^{*} This is based on patients treated on this contract for their most recent course of treatment.

Figures in italics indicate the base number of FP17s or Patient Questionnaire responses are less than 100. N/A is shown where the base number of responses is less than 10 during the period. % is calculated as Quantity/Base number*100



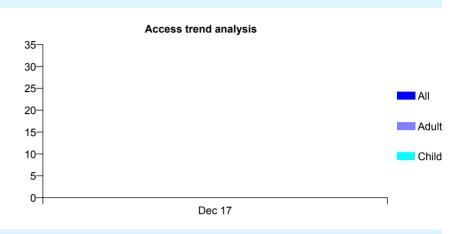
Q67 - Vital Signs At a Glance Contract Report for 100513/0000 - December 2017

Name or company name	MR UJ PATEL
Contract type name	PDS Contract
Purpose of contract	General
Contract start date	01/10/2017
Contract end date	31/03/2018

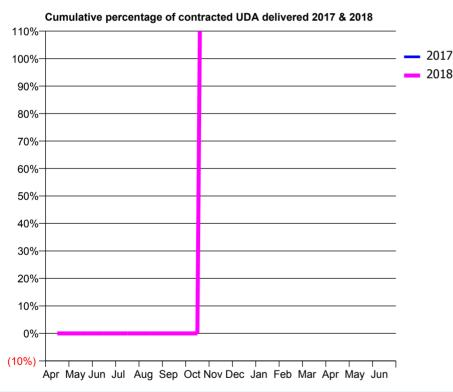
17/18 Contracted general activity (UDA)	6
Carry forward general activity (UDA)	
17/18 Contracted orthodontic activity (UOA)	0
Carry forward orthodontic activity (UOA)	0
Baseline contract value	£0.00

ACCESS*

Patients seen in 24 months	Total	Change since previous quarter
Quarter ending December 2016	0	
Quarter ending March 2017	0	
Quarter ending June 2017	0	
Quarter ending September 2017	0	
Quarter ending December 2017	30	1
Variance since December 2016	N/A	



ACTIVITY



	Adjusted Scheduled Activ	ity (UDA)
Month	2017	2018
April	0	0
May	0	0
June	0	0
July	0	0
August	0	0
September	0	0
October	0	0
November	0	61
December	0	101
January	0	
February	0	
March	0	
April	0	
May	0	
June	0	

COLLIT						
	Quantity	Base Number	Contract	AT	Region	England
% of FP17s for the same patient ID Re-attending within 3 months - Children	0	1	0.0%	11.7%	11.5%	12.0%
% of FP17s for the same patient ID Re-attending within 3 months - Adults	0	34	0.0%	16.5%	15.8%	15.9%
% of FP17s for the same patient ID Re-attending between 3 & 9 months - Children	0	1	0.0%	55.4%	60.5%	58.0%
% of FP17s for the same patient ID Re-attending between 3 & 9 months - Adults	0	34	0.0%	48.6%	51.8%	50.5%
% of FP17s for Band 1 Urgent Courses	0	35	0.0%	10.6%	9.5%	9.0%
% of FP17s Relating to Free Repair or Replacements	0	35	0.0%	0.6%	0.7%	0.8%
% of FP17s Relating to Continuations	0	35	0.0%	0.8%	1.0%	1.1%
% of Patients satisfied with the dentistry they have received	0	0	N/A	90.9%	92.1%	91.5%
% of Patients satisfied with the time they had to wait for an appointment	0	0	N/A	87.9%	88.3%	87.9%

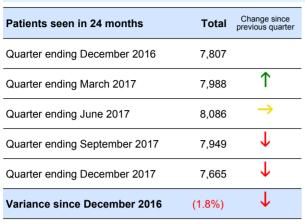


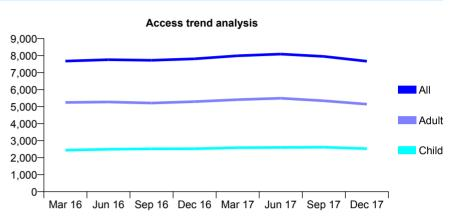
Q67 - Vital Signs At a Glance Contract Report for 101281/0032 - December 2017

Name or company name	OASIS DENTAL CARE LTD
Contract type name	GDS Contract
Purpose of contract	General
Contract start date	01/04/2006
Contract end date	

17/18 Contracted general activity (UDA)	19,413
Carry forward general activity (UDA)	89
17/18 Contracted orthodontic activity (UOA)	0
Carry forward orthodontic activity (UOA)	0
Baseline contract value	£452,056.90

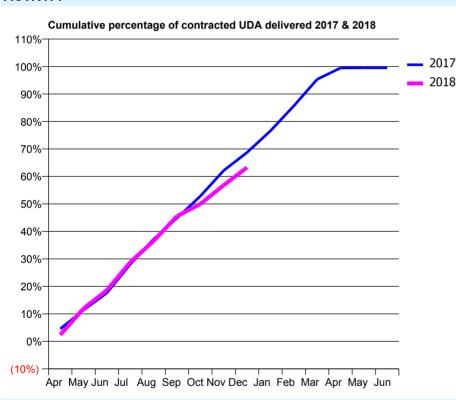
ACCESS*





2017

ACTIVITY



	Adjusted Scheduled Act	ivity (UDA)
Month	2017	2018
April	883	458
May	2,212	2,318
June	3,429	3,612
July	5,443	5,588
August	7,221	7,095
September	8,710	8,838
October	10,260	9,701
November	12,068	11,028
December	13,344	12,284
January	14,865	
February	16,627	_
March	18,505	
April	19,306	
May	19,323	
June	19,323	

40712111						
	Quantity	Base Number	Contract	AT	Region	England
% of FP17s for the same patient ID Re-attending within 3 months - Children	211	2,562	8.2%	11.7%	11.5%	12.0%
% of FP17s for the same patient ID Re-attending within 3 months - Adults	885	4,782	18.5%	16.5%	15.8%	15.9%
% of FP17s for the same patient ID Re-attending between 3 & 9 months - Children	1,553	2,562	60.6%	55.4%	60.5%	58.0%
% of FP17s for the same patient ID Re-attending between 3 & 9 months - Adults	2,384	4,782	49.9%	48.6%	51.8%	50.5%
% of FP17s for Band 1 Urgent Courses	630	6,897	9.1%	10.6%	9.5%	9.0%
% of FP17s Relating to Free Repair or Replacements	48	6,897	0.7%	0.6%	0.7%	0.8%
% of FP17s Relating to Continuations	205	6,897	3.0%	0.8%	1.0%	1.1%
% of Patients satisfied with the dentistry they have received	4	5	N/A	90.9%	92.1%	91.5%
% of Patients satisfied with the time they had to wait for an appointment	4	5	N/A	87.9%	88.3%	87.9%

^{*} This is based on patients treated on this contract for their most recent course of treatment.
Figures in italics indicate the base number of FP17s or Patient Questionnaire responses are less than 100. N/A is shown where the base number of responses is less than 10 during the period. % is calculated as Quantity/Base number*100

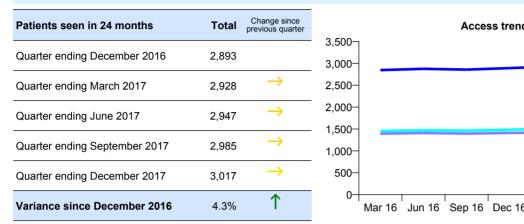


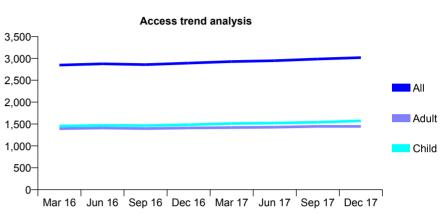
Q67 - Vital Signs At a Glance Contract Report for 101281/0035 - December 2017

Name or company name	OASIS DENTAL CARE LTD
Contract type name	GDS Contract
Purpose of contract	General and Orthodontic
Contract start date	01/04/2006
Contract end date	

17/18 Contracted general activity (UDA)	7,549
Carry forward general activity (UDA)	-151
17/18 Contracted orthodontic activity (UOA)	2,029
Carry forward orthodontic activity (UOA)	22
Baseline contract value	£370,978.68

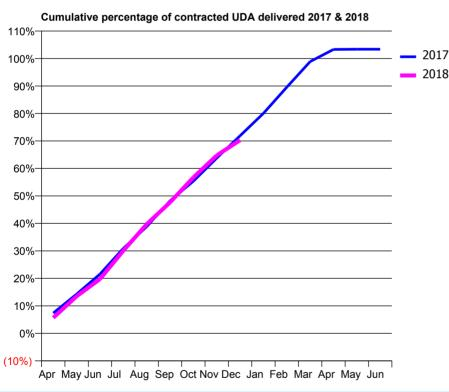
ACCESS*





2017

ACTIVITY



	Adjusted Scheduled Acti	vity (UDA)
Month	2017	2018
April	558	427
May	1,078	1,019
June	1,628	1,491
July	2,333	2,271
August	2,930	2,998
September	3,640	3,597
October	4,180	4,283
November	4,813	4,887
December	5,427	5,306
January	6,043	
February	6,760	_
March	7,464	
April	7,798	
May	7,803	
June	7,804	

40712111						
	Quantity	Base Number	Contract	AT	Region	England
% of FP17s for the same patient ID Re-attending within 3 months - Children	194	1,888	10.3%	11.7%	11.5%	12.0%
% of FP17s for the same patient ID Re-attending within 3 months - Adults	268	1,578	17.0%	16.5%	15.8%	15.9%
% of FP17s for the same patient ID Re-attending between 3 & 9 months - Children	982	1,888	52.0%	55.4%	60.5%	58.0%
% of FP17s for the same patient ID Re-attending between 3 & 9 months - Adults	936	1,578	59.3%	48.6%	51.8%	50.5%
% of FP17s for Band 1 Urgent Courses	192	3,122	6.1%	10.6%	9.5%	9.0%
% of FP17s Relating to Free Repair or Replacements	9	3,122	0.3%	0.6%	0.7%	0.8%
% of FP17s Relating to Continuations	9	3,122	0.3%	0.8%	1.0%	1.1%
% of Patients satisfied with the dentistry they have received	8	9	N/A	90.9%	92.1%	91.5%
% of Patients satisfied with the time they had to wait for an appointment	9	9	N/A	87.9%	88.3%	87.9%

^{*} This is based on patients treated on this contract for their most recent course of treatment.
Figures in italics indicate the base number of FP17s or Patient Questionnaire responses are less than 100. N/A is shown where the base number of responses is less than 10 during the period. % is calculated as Quantity/Base number*100

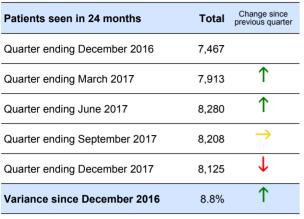


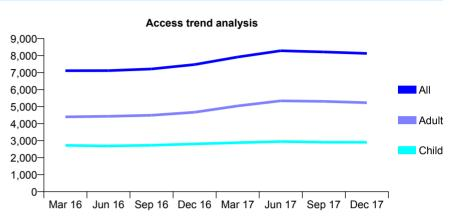
Q67 - Vital Signs At a Glance Contract Report for 101281/0105 - December 2017

Name or company name	OASIS DENTAL CARE LTD
Contract type name	GDS Contract
Purpose of contract	General and Orthodontic
Contract start date	01/04/2006
Contract end date	

17/18 Contracted general activity (UDA)	19,191
Carry forward general activity (UDA)	610
17/18 Contracted orthodontic activity (UOA)	1,035
Carry forward orthodontic activity (UOA)	0
Baseline contract value	£504,981.11

ACCESS*

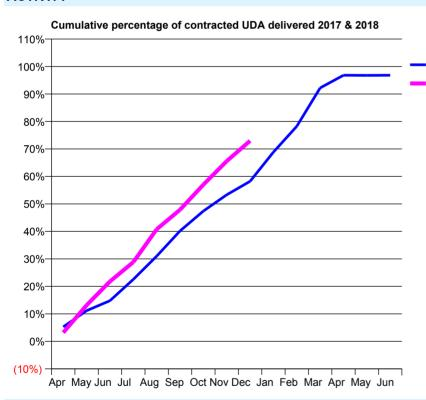




2017

2018

ACTIVITY



	Adjusted Scheduled Activity (UDA)				
Month	2017	2018			
April	1,014	614			
May	2,144	2,527			
June	2,840	4,186			
July	4,331	5,533			
August	5,950	7,824			
September	7,708	9,192			
October	9,097	10,943			
November	10,232	12,583			
December	11,175	14,001			
January	13,216				
February	15,016	_			
March	17,693				
April	18,580				
May	18,569				
June	18,581				

401-111						
	Quantity	Base Number	Contract	AT	Region	England
% of FP17s for the same patient ID Re-attending within 3 months - Children	313	3,500	8.9%	11.7%	11.5%	12.0%
% of FP17s for the same patient ID Re-attending within 3 months - Adults	689	5,578	12.4%	16.5%	15.8%	15.9%
% of FP17s for the same patient ID Re-attending between 3 & 9 months - Children	2,333	3,500	66.7%	55.4%	60.5%	58.0%
% of FP17s for the same patient ID Re-attending between 3 & 9 months - Adults	3,404	5,578	61.0%	48.6%	51.8%	50.5%
% of FP17s for Band 1 Urgent Courses	479	8,424	5.7%	10.6%	9.5%	9.0%
% of FP17s Relating to Free Repair or Replacements	3	8,424	0.0%	0.6%	0.7%	0.8%
% of FP17s Relating to Continuations	102	8,424	1.2%	0.8%	1.0%	1.1%
% of Patients satisfied with the dentistry they have received	9	9	N/A	90.9%	92.1%	91.5%
% of Patients satisfied with the time they had to wait for an appointment	9	9	N/A	87.9%	88.3%	87.9%

^{*} This is based on patients treated on this contract for their most recent course of treatment.

Figures in italics indicate the base number of FP17s or Patient Questionnaire responses are less than 100. N/A is shown where the base number of responses is less than 10 during the period. % is calculated as Quantity/Base number*100



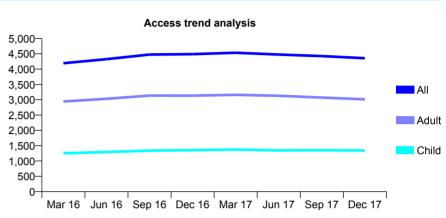
Q67 - Vital Signs At a Glance Contract Report for 101338/0105 - December 2017

Name or company name	Whitecross Dental Care Limited
Contract type name	GDS Contract
Purpose of contract	General
Contract start date	16/11/2009
Contract end date	

17/18 Contracted general activity (UDA)	12,000
Carry forward general activity (UDA)	0
17/18 Contracted orthodontic activity (UOA)	0
Carry forward orthodontic activity (UOA)	0
Baseline contract value	£365,230.20

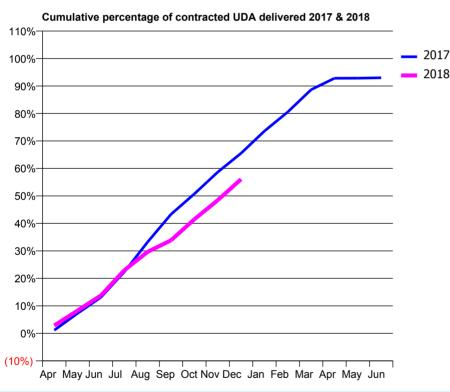
ACCESS*





2017

ACTIVITY



Adjusted Scheduled Activity (UDA)				
Month	2017	2018		
April	139	343		
May	874	998		
June	1,577	1,656		
July	2,682	2,757		
August	3,992	3,561		
September	5,200	4,062		
October	6,090	4,981		
November	7,041	5,814		
December	7,863	6,730		
January	8,830			
February	9,667	_		
March	10,640			
April	11,138			
May	11,141			
June	11,158			

Q0712111						
	Quantity	Base Number	Contract	AT	Region	England
% of FP17s for the same patient ID Re-attending within 3 months - Children	62	1,282	4.8%	11.7%	11.5%	12.0%
% of FP17s for the same patient ID Re-attending within 3 months - Adults	162	2,370	6.8%	16.5%	15.8%	15.9%
% of FP17s for the same patient ID Re-attending between 3 & 9 months - Children	830	1,282	64.7%	55.4%	60.5%	58.0%
% of FP17s for the same patient ID Re-attending between 3 & 9 months - Adults	1,233	2,370	52.0%	48.6%	51.8%	50.5%
% of FP17s for Band 1 Urgent Courses	311	3,401	9.1%	10.6%	9.5%	9.0%
% of FP17s Relating to Free Repair or Replacements	18	3,401	0.5%	0.6%	0.7%	0.8%
% of FP17s Relating to Continuations	41	3,401	1.2%	0.8%	1.0%	1.1%
% of Patients satisfied with the dentistry they have received	11	12	91.7%	90.9%	92.1%	91.5%
% of Patients satisfied with the time they had to wait for an appointment	10	12	83.3%	87.9%	88.3%	87.9%

^{*} This is based on patients treated on this contract for their most recent course of treatment.
Figures in italics indicate the base number of FP17s or Patient Questionnaire responses are less than 100. N/A is shown where the base number of responses is less than 10 during the period. % is calculated as Quantity/Base number*100



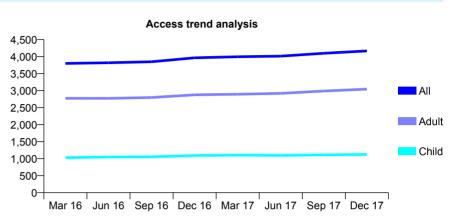
Q67 - Vital Signs At a Glance Contract Report for 101338/0116 - December 2017

Name or company name	Whitecross Dental Care Limited
Contract type name	GDS Contract
Purpose of contract	General
Contract start date	03/03/2010
Contract end date	

17/18 Contracted general activity (UDA)	14,000
Carry forward general activity (UDA)	-214
17/18 Contracted orthodontic activity (UOA)	0
Carry forward orthodontic activity (UOA)	0
Baseline contract value	£369,034.70

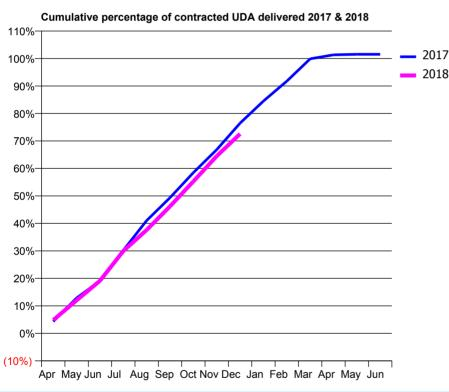
ACCESS*





2017

ACTIVITY



	Adjusted Scheduled Act	tivity (UDA)
Month	2017	2018
April	601	679
May	1,804	1,684
June	2,675	2,678
July	4,230	4,195
August	5,745	5,269
September	6,913	6,470
October	8,185	7,742
November	9,358	9,027
December	10,707	10,159
January	11,832	
February	12,845	_
March	13,981	
April	14,187	
May	14,213	
June	14,213	-

40712111						
	Quantity	Base Number	Contract	AT	Region	England
% of FP17s for the same patient ID Re-attending within 3 months - Children	80	1,180	6.8%	11.7%	11.5%	12.0%
% of FP17s for the same patient ID Re-attending within 3 months - Adults	330	3,088	10.7%	16.5%	15.8%	15.9%
% of FP17s for the same patient ID Re-attending between 3 & 9 months - Children	670	1,180	56.8%	55.4%	60.5%	58.0%
% of FP17s for the same patient ID Re-attending between 3 & 9 months - Adults	1,607	3,088	52.0%	48.6%	51.8%	50.5%
% of FP17s for Band 1 Urgent Courses	360	4,146	8.7%	10.6%	9.5%	9.0%
% of FP17s Relating to Free Repair or Replacements	12	4,146	0.3%	0.6%	0.7%	0.8%
% of FP17s Relating to Continuations	89	4,146	2.1%	0.8%	1.0%	1.1%
% of Patients satisfied with the dentistry they have received	8	9	N/A	90.9%	92.1%	91.5%
% of Patients satisfied with the time they had to wait for an appointment	7	9	N/A	87.9%	88.3%	87.9%

^{*} This is based on patients treated on this contract for their most recent course of treatment.
Figures in italics indicate the base number of FP17s or Patient Questionnaire responses are less than 100. N/A is shown where the base number of responses is less than 10 during the period. % is calculated as Quantity/Base number*100

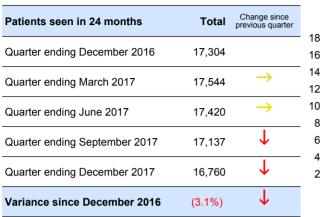


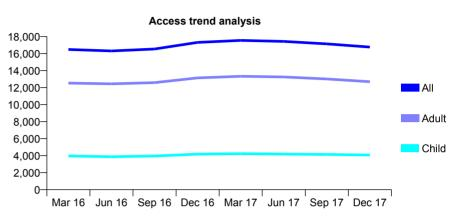
Q67 - Vital Signs At a Glance Contract Report for 101370/0009 - December 2017

Name or company name	Petrie Tucker and Partners Ltd
Contract type name	GDS Contract
Purpose of contract	General
Contract start date	01/04/2006
Contract end date	

17/18 Contracted general activity (UDA)	63,012
Carry forward general activity (UDA)	0
17/18 Contracted orthodontic activity (UOA)	0
Carry forward orthodontic activity (UOA)	0
Baseline contract value	£1,786,994.63

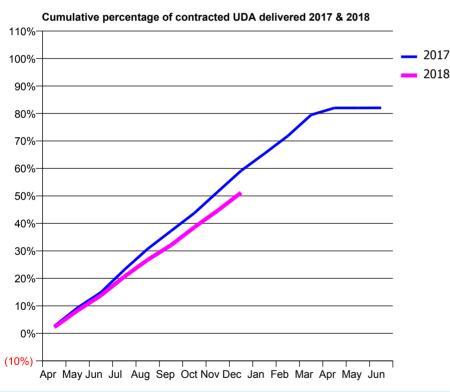
ACCESS*





2017

ACTIVITY



	Adjusted Scheduled Act	ivity (UDA)
Month	2017	2018
April	1,653	1,415
May	5,890	5,242
June	9,418	8,686
July	14,579	13,012
August	19,365	16,865
September	23,475	20,221
October	27,583	24,333
November	32,450	28,156
December	37,290	32,257
January	41,208	
February	45,256	
March	50,081	
April	51,670	
May	51,670	
June	51,686	

Q0/12.1.						
	Quantity	Base Number	Contract	AT	Region	England
% of FP17s for the same patient ID Re-attending within 3 months - Children	276	3,970	7.0%	11.7%	11.5%	12.0%
% of FP17s for the same patient ID Re-attending within 3 months - Adults	1,660	12,338	13.5%	16.5%	15.8%	15.9%
% of FP17s for the same patient ID Re-attending between 3 & 9 months - Children	2,121	3,970	53.4%	55.4%	60.5%	58.0%
% of FP17s for the same patient ID Re-attending between 3 & 9 months - Adults	5,675	12,338	46.0%	48.6%	51.8%	50.5%
% of FP17s for Band 1 Urgent Courses	1,634	15,614	10.5%	10.6%	9.5%	9.0%
% of FP17s Relating to Free Repair or Replacements	110	15,614	0.7%	0.6%	0.7%	0.8%
% of FP17s Relating to Continuations	222	15,614	1.4%	0.8%	1.0%	1.1%
% of Patients satisfied with the dentistry they have received	20	24	83.3%	90.9%	92.1%	91.5%
% of Patients satisfied with the time they had to wait for an appointment	19	24	79.2%	87.9%	88.3%	87.9%

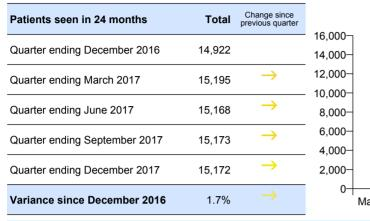


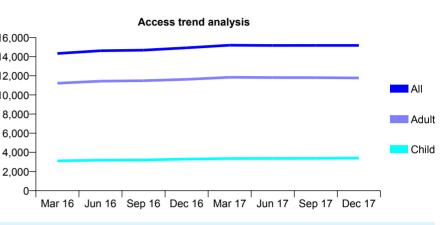
Q67 - Vital Signs At a Glance Contract Report for 101370/0097 - December 2017

Name or company name	Petrie Tucker and Partners Ltd
Contract type name	GDS Contract
Purpose of contract	General
Contract start date	01/04/2007
Contract end date	

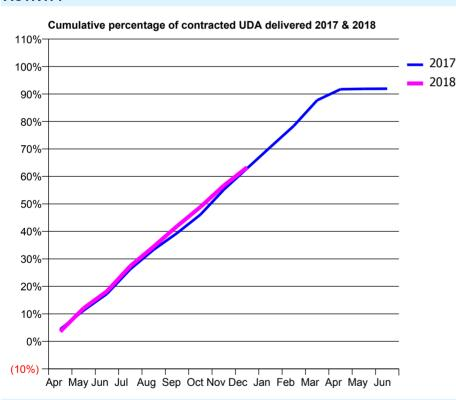
17/18 Contracted general activity (UDA)	41,328
Carry forward general activity (UDA)	0
17/18 Contracted orthodontic activity (UOA)	0
Carry forward orthodontic activity (UOA)	0
Baseline contract value	£901,542.48

ACCESS*





ACTIVITY



	Adjusted Scheduled Ad	tivity (UDA)
Month	2017	2018
April	1,821	1,483
May	4,644	4,989
June	7,146	7,535
July	10,854	11,329
August	13,782	14,254
September	16,272	17,316
October	19,053	20,200
November	22,796	23,411
December	26,010	26,169
January	29,224	
February	32,400	_
March	36,246	
April	37,909	
May	37,969	
June	37,985	

Q0/12/11						
	Quantity	Base Number	Contract	AT	Region	England
% of FP17s for the same patient ID Re-attending within 3 months - Children	144	3,010	4.8%	11.7%	11.5%	12.0%
% of FP17s for the same patient ID Re-attending within 3 months - Adults	1,243	10,250	12.1%	16.5%	15.8%	15.9%
% of FP17s for the same patient ID Re-attending between 3 & 9 months - Children	1,192	3,010	39.6%	55.4%	60.5%	58.0%
% of FP17s for the same patient ID Re-attending between 3 & 9 months - Adults	3,628	10,250	35.4%	48.6%	51.8%	50.5%
% of FP17s for Band 1 Urgent Courses	1,054	12,538	8.4%	10.6%	9.5%	9.0%
% of FP17s Relating to Free Repair or Replacements	86	12,538	0.7%	0.6%	0.7%	0.8%
% of FP17s Relating to Continuations	193	12,538	1.5%	0.8%	1.0%	1.1%
% of Patients satisfied with the dentistry they have received	18	20	90.0%	90.9%	92.1%	91.5%
% of Patients satisfied with the time they had to wait for an appointment	18	20	90.0%	87.9%	88.3%	87.9%



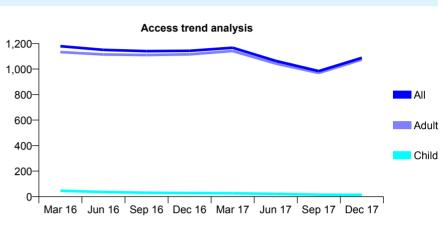
Q67 - Vital Signs At a Glance Contract Report for 101370/0133 - December 2017

Name or company name	Petrie Tucker & Partners Ltd
Contract type name	PDS Contract
Purpose of contract	General
Contract start date	01/04/2012
Contract end date	31/03/2018

17/18 Contracted general activity (UDA)	4,650
Carry forward general activity (UDA)	28
17/18 Contracted orthodontic activity (UOA)	0
Carry forward orthodontic activity (UOA)	0
Baseline contract value	£324,266.16

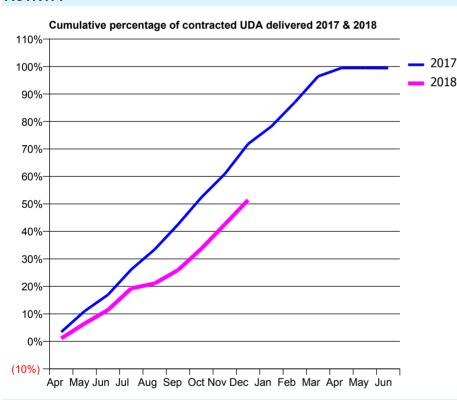
ACCESS*





2017

ACTIVITY



	Adjusted Scheduled Activ	ity (UDA)
Month	2017	2018
April	159	50
May	512	302
June	788	531
July	1,217	896
August	1,555	980
September	1,977	1,206
October	2,436	1,568
November	2,831	1,977
December	3,339	2,391
January	3,638	
February	4,044	_
March	4,484	
April	4,625	
May	4,625	
June	4,622	

Q0/12.1.						
	Quantity	Base Number	Contract	AT	Region	England
% of FP17s for the same patient ID Re-attending within 3 months - Children	0	26	0.0%	11.7%	11.5%	12.0%
% of FP17s for the same patient ID Re-attending within 3 months - Adults	12	714	1.7%	16.5%	15.8%	15.9%
% of FP17s for the same patient ID Re-attending between 3 & 9 months - Children	0	26	0.0%	55.4%	60.5%	58.0%
% of FP17s for the same patient ID Re-attending between 3 & 9 months - Adults	4	714	0.6%	48.6%	51.8%	50.5%
% of FP17s for Band 1 Urgent Courses	0	695	0.0%	10.6%	9.5%	9.0%
% of FP17s Relating to Free Repair or Replacements	1	695	0.1%	0.6%	0.7%	0.8%
% of FP17s Relating to Continuations	16	695	2.3%	0.8%	1.0%	1.1%
% of Patients satisfied with the dentistry they have received	1	1	N/A	90.9%	92.1%	91.5%
% of Patients satisfied with the time they had to wait for an appointment	1	1	N/A	87.9%	88.3%	87.9%

^{*} This is based on patients treated on this contract for their most recent course of treatment.
Figures in italics indicate the base number of FP17s or Patient Questionnaire responses are less than 100. N/A is shown where the base number of responses is less than 10 during the period. % is calculated as Quantity/Base number*100



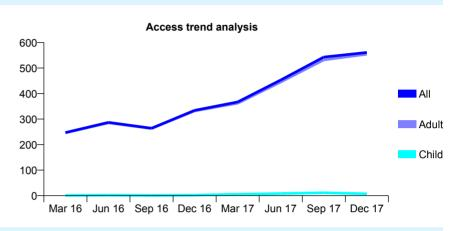
Q67 - Vital Signs At a Glance Contract Report for 101370/0135 - December 2017

Name or company name	Petrie Tucker & Partners Ltd
Contract type name	PDS Contract
Purpose of contract	General
Contract start date	01/04/2012
Contract end date	31/03/2018

17/18 Contracted general activity (UDA)	1,550
Carry forward general activity (UDA)	-31
17/18 Contracted orthodontic activity (UOA)	0
Carry forward orthodontic activity (UOA)	0
Baseline contract value	£78,018.92

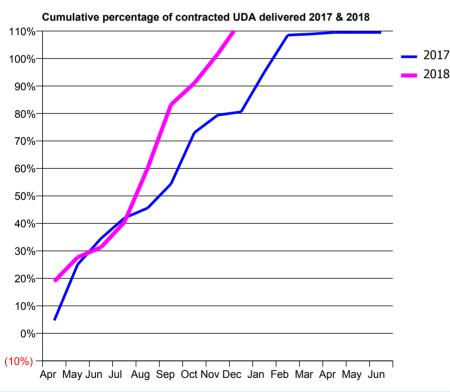
ACCESS*

Patients seen in 24 months	Total	Change since previous quarter
Quarter ending December 2016	334	
Quarter ending March 2017	367	1
Quarter ending June 2017	453	1
Quarter ending September 2017	543	1
Quarter ending December 2017	561	1
Variance since December 2016	68.0%	1



2017

ACTIVITY



Adjusted Scheduled Activity (UDA)			
Month	2017	2018	
April	73	293	
May	388	429	
June	535	485	
July	650	626	
August	707	932	
September	843	1,290	
October	1,132	1,411	
November	1,231	1,575	
December	1,249	1,763	
January	1,474		
February	1,682		
March	1,688		
April	1,697		
May	1,697		
June	1,697		

4071211						
	Quantity	Base Number	Contract	AT	Region	England
% of FP17s for the same patient ID Re-attending within 3 months - Children	0	9	0.0%	11.7%	11.5%	12.0%
% of FP17s for the same patient ID Re-attending within 3 months - Adults	1	585	0.2%	16.5%	15.8%	15.9%
% of FP17s for the same patient ID Re-attending between 3 & 9 months - Children	0	9	0.0%	55.4%	60.5%	58.0%
% of FP17s for the same patient ID Re-attending between 3 & 9 months - Adults	0	585	0.0%	48.6%	51.8%	50.5%
% of FP17s for Band 1 Urgent Courses	0	591	0.0%	10.6%	9.5%	9.0%
% of FP17s Relating to Free Repair or Replacements	0	591	0.0%	0.6%	0.7%	0.8%
% of FP17s Relating to Continuations	0	591	0.0%	0.8%	1.0%	1.1%
% of Patients satisfied with the dentistry they have received	0	0	N/A	90.9%	92.1%	91.5%
% of Patients satisfied with the time they had to wait for an appointment	0	0	N/A	87.9%	88.3%	87.9%

^{*} This is based on patients treated on this contract for their most recent course of treatment.
Figures in italics indicate the base number of FP17s or Patient Questionnaire responses are less than 100. N/A is shown where the base number of responses is less than 10 during the period. % is calculated as Quantity/Base number*100



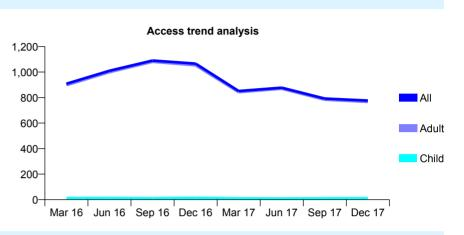
Q67 - Vital Signs At a Glance Contract Report for 101370/0138 - December 2017

Name or company name	Petrie Tucker and Partners Ltd
Contract type name	PDS Contract
Purpose of contract	General
Contract start date	01/04/2014
Contract end date	31/03/2018

17/18 Contracted general activity (UDA)	3,100
Carry forward general activity (UDA)	0
17/18 Contracted orthodontic activity (UOA)	0
Carry forward orthodontic activity (UOA)	0
Baseline contract value	£235,682.17

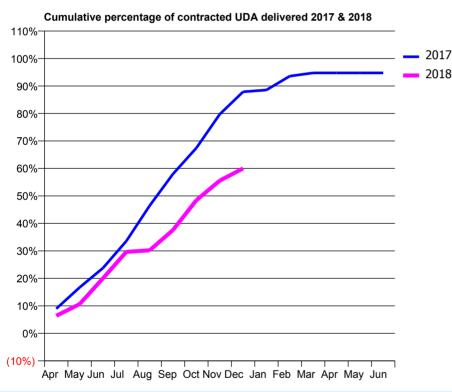
ACCESS*

Patients seen in 24 months	Total	Change since previous quarter
Quarter ending December 2016	1,066	
Quarter ending March 2017	851	→
Quarter ending June 2017	877	1
Quarter ending September 2017	792	→
Quarter ending December 2017	776	→
Variance since December 2016	(27.2%)	1



2017

ACTIVITY



	Adjusted Scheduled Acti	vity (UDA)
Month	2017	2018
April	278	198
May	518	330
June	737	621
July	1,041	919
August	1,440	937
September	1,798	1,166
October	2,091	1,502
November	2,471	1,722
December	2,724	1,860
January	2,745	
February	2,901	_
March	2,937	
April	2,937	
May	2,937	
June	2,937	

Q0/12.1.						
	Quantity	Base Number	Contract	AT	Region	England
% of FP17s for the same patient ID Re-attending within 3 months - Children	0	12	0.0%	11.7%	11.5%	12.0%
% of FP17s for the same patient ID Re-attending within 3 months - Adults	4	614	0.7%	16.5%	15.8%	15.9%
% of FP17s for the same patient ID Re-attending between 3 & 9 months - Children	0	12	0.0%	55.4%	60.5%	58.0%
% of FP17s for the same patient ID Re-attending between 3 & 9 months - Adults	0	614	0.0%	48.6%	51.8%	50.5%
% of FP17s for Band 1 Urgent Courses	0	626	0.0%	10.6%	9.5%	9.0%
% of FP17s Relating to Free Repair or Replacements	0	626	0.0%	0.6%	0.7%	0.8%
% of FP17s Relating to Continuations	2	626	0.3%	0.8%	1.0%	1.1%
% of Patients satisfied with the dentistry they have received	0	0	N/A	90.9%	92.1%	91.5%
% of Patients satisfied with the time they had to wait for an appointment	0	0	N/A	87.9%	88.3%	87.9%

^{*} This is based on patients treated on this contract for their most recent course of treatment.
Figures in italics indicate the base number of FP17s or Patient Questionnaire responses are less than 100. N/A is shown where the base number of responses is less than 10 during the period. % is calculated as Quantity/Base number*100



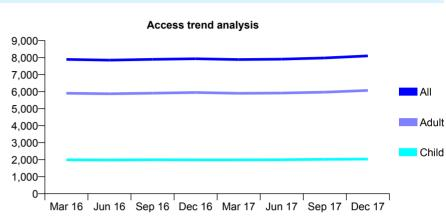
Q67 - Vital Signs At a Glance Contract Report for 101435/0142 - December 2017

Name or company name	IDH Limited
Contract type name	GDS Contract
Purpose of contract	General
Contract start date	01/06/2011
Contract end date	_

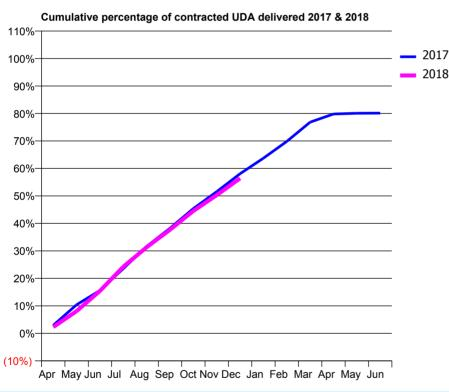
17/18 Contracted general activity (UDA)	26,899
Carry forward general activity (UDA)	0
17/18 Contracted orthodontic activity (UOA)	0
Carry forward orthodontic activity (UOA)	0
Baseline contract value	£650,449.88

ACCESS*





ACTIVITY



	Adjusted Scheduled Acti	vity (UDA)
Month	2017	2018
April	793	619
May	2,802	2,177
June	4,197	4,152
July	6,332	6,521
August	8,517	8,432
September	10,290	10,144
October	12,219	11,980
November	13,867	13,527
December	15,621	15,176
January	17,145	
February	18,780	
March	20,671	
April	21,466	
May	21,538	
June	21,551	

401-1-11						
	Quantity	Base Number	Contract	AT	Region	England
% of FP17s for the same patient ID Re-attending within 3 months - Children	100	1,986	5.0%	11.7%	11.5%	12.0%
% of FP17s for the same patient ID Re-attending within 3 months - Adults	555	5,724	9.7%	16.5%	15.8%	15.9%
% of FP17s for the same patient ID Re-attending between 3 & 9 months - Children	1,088	1,986	54.8%	55.4%	60.5%	58.0%
% of FP17s for the same patient ID Re-attending between 3 & 9 months - Adults	2,872	5,724	50.2%	48.6%	51.8%	50.5%
% of FP17s for Band 1 Urgent Courses	487	7,241	6.7%	10.6%	9.5%	9.0%
% of FP17s Relating to Free Repair or Replacements	55	7,241	0.8%	0.6%	0.7%	0.8%
% of FP17s Relating to Continuations	114	7,241	1.6%	0.8%	1.0%	1.1%
% of Patients satisfied with the dentistry they have received	11	12	91.7%	90.9%	92.1%	91.5%
% of Patients satisfied with the time they had to wait for an appointment	11	12	91.7%	87.9%	88.3%	87.9%

^{*} This is based on patients treated on this contract for their most recent course of treatment.

Figures in italics indicate the base number of FP17s or Patient Questionnaire responses are less than 100. N/A is shown where the base number of responses is less than 10 during the period. % is calculated as Quantity/Base number*100



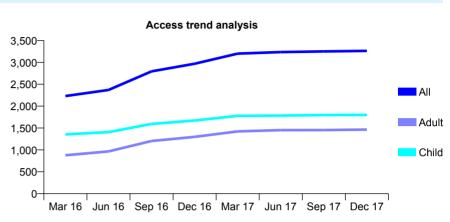
Q67 - Vital Signs At a Glance Contract Report for 102040/0001 - December 2017

Name or company name	Dr Fayaz Jetha
Contract type name	GDS Contract
Purpose of contract	General
Contract start date	20/04/2015
Contract end date	

17/18 Contracted general activity (UDA)	8,926
Carry forward general activity (UDA)	-127
17/18 Contracted orthodontic activity (UOA)	0
Carry forward orthodontic activity (UOA)	0
Baseline contract value	£220,247.96

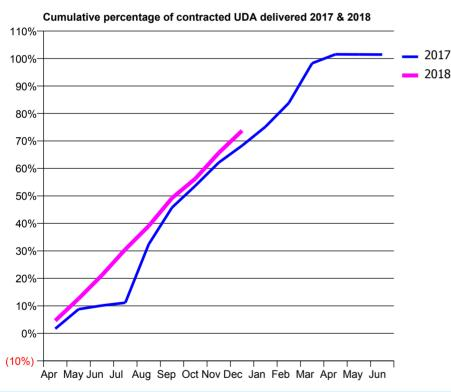
ACCESS*





2017

ACTIVITY



	Adjusted Scheduled Activ	ity (UDA)
Month	2017	2018
April	152	413
May	785	1,128
June	904	1,889
July	994	2,729
August	2,890	3,487
September	4,086	4,393
October	4,794	5,027
November	5,547	5,861
December	6,096	6,582
January	6,709	
February	7,481	
March	8,771	
April	9,063	
May	9,057	
June	9,053	

40712111						
	Quantity	Base Number	Contract	AT	Region	England
% of FP17s for the same patient ID Re-attending within 3 months - Children	93	1,802	5.2%	11.7%	11.5%	12.0%
% of FP17s for the same patient ID Re-attending within 3 months - Adults	165	1,207	13.7%	16.5%	15.8%	15.9%
% of FP17s for the same patient ID Re-attending between 3 & 9 months - Children	958	1,802	53.2%	55.4%	60.5%	58.0%
% of FP17s for the same patient ID Re-attending between 3 & 9 months - Adults	466	1,207	38.6%	48.6%	51.8%	50.5%
% of FP17s for Band 1 Urgent Courses	273	2,881	9.5%	10.6%	9.5%	9.0%
% of FP17s Relating to Free Repair or Replacements	1	2,881	0.0%	0.6%	0.7%	0.8%
% of FP17s Relating to Continuations	5	2,881	0.2%	0.8%	1.0%	1.1%
% of Patients satisfied with the dentistry they have received	1	1	N/A	90.9%	92.1%	91.5%
% of Patients satisfied with the time they had to wait for an appointment	1	1	N/A	87.9%	88.3%	87.9%



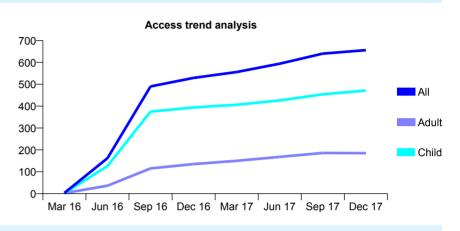
Q67 - Vital Signs At a Glance Contract Report for 103705/0001 - December 2017

Name or company name	Fourways Dental Surgery
Contract type name	GDS Contract
Purpose of contract	General
Contract start date	20/12/2015
Contract end date	

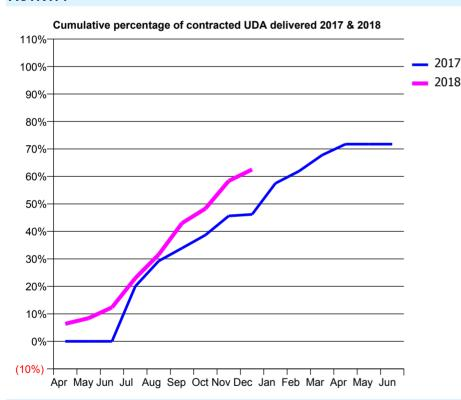
17/18 Contracted general activity (UDA)	1,460
Carry forward general activity (UDA)	0
17/18 Contracted orthodontic activity (UOA)	0
Carry forward orthodontic activity (UOA)	0
Baseline contract value	£36,103.89

ACCESS*

Patients seen in 24 months	Total	Change since previous quarter
Quarter ending December 2016	529	
Quarter ending March 2017	556	1
Quarter ending June 2017	594	1
Quarter ending September 2017	640	1
Quarter ending December 2017	656	1
Variance since December 2016	24.0%	1



ACTIVITY



	Adjusted Scheduled Activ	ity (UDA)
Month	2017	2018
April	0	93
May	0	123
June	0	180
July	292	336
August	427	461
September	495	628
October	565	705
November	666	852
December	674	913
January	840	
February	903	
March	989	
April	1,047	
May	1,047	
June	1,047	

4071211						
	Quantity	Base Number	Contract	AT	Region	England
% of FP17s for the same patient ID Re-attending within 3 months - Children	26	545	4.8%	11.7%	11.5%	12.0%
% of FP17s for the same patient ID Re-attending within 3 months - Adults	16	137	11.7%	16.5%	15.8%	15.9%
% of FP17s for the same patient ID Re-attending between 3 & 9 months - Children	285	545	52.3%	55.4%	60.5%	58.0%
% of FP17s for the same patient ID Re-attending between 3 & 9 months - Adults	59	137	43.1%	48.6%	51.8%	50.5%
% of FP17s for Band 1 Urgent Courses	29	630	4.6%	10.6%	9.5%	9.0%
% of FP17s Relating to Free Repair or Replacements	1	630	0.2%	0.6%	0.7%	0.8%
% of FP17s Relating to Continuations	0	630	0.0%	0.8%	1.0%	1.1%
% of Patients satisfied with the dentistry they have received	0	0	N/A	90.9%	92.1%	91.5%
% of Patients satisfied with the time they had to wait for an appointment	0	0	N/A	87.9%	88.3%	87.9%

^{*} This is based on patients treated on this contract for their most recent course of treatment.
Figures in italics indicate the base number of FP17s or Patient Questionnaire responses are less than 100. N/A is shown where the base number of responses is less than 10 during the period. % is calculated as Quantity/Base number*100



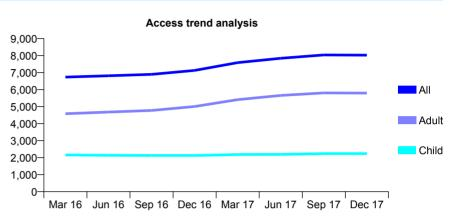
Q67 - Vital Signs At a Glance Contract Report for 104981/0001 - December 2017

Name or company name	Pennypot Dental Practice Ltd
Contract type name	GDS Contract
Purpose of contract	General
Contract start date	11/04/2011
Contract end date	

17/18 Contracted general activity (UDA)	22,682
Carry forward general activity (UDA)	365
17/18 Contracted orthodontic activity (UOA)	0
Carry forward orthodontic activity (UOA)	0
Baseline contract value	£594,568.33

ACCESS*

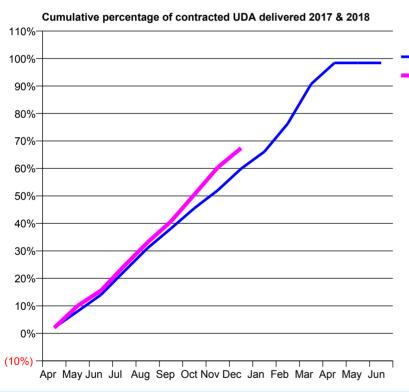




2017

2018

ACTIVITY



	Adjusted Scheduled Ac	tivity (UDA)
Month	2017	2018
April	476	461
May	1,818	2,274
June	3,183	3,535
July	5,127	5,579
August	7,042	7,514
September	8,659	9,246
October	10,326	11,455
November	11,805	13,693
December	13,586	15,290
January	14,997	
February	17,311	
March	20,570	
April	22,317	
May	22,317	
June	22,317	

QUALITY

40/12/1						
	Quantity	Base Number	Contract	AT	Region	England
% of FP17s for the same patient ID Re-attending within 3 months - Children	222	2,726	8.1%	11.7%	11.5%	12.0%
% of FP17s for the same patient ID Re-attending within 3 months - Adults	959	6,082	15.8%	16.5%	15.8%	15.9%
% of FP17s for the same patient ID Re-attending between 3 & 9 months - Children	1,683	2,726	61.7%	55.4%	60.5%	58.0%
% of FP17s for the same patient ID Re-attending between 3 & 9 months - Adults	3,129	6,082	51.4%	48.6%	51.8%	50.5%
% of FP17s for Band 1 Urgent Courses	1,101	8,244	13.4%	10.6%	9.5%	9.0%
% of FP17s Relating to Free Repair or Replacements	40	8,244	0.5%	0.6%	0.7%	0.8%
% of FP17s Relating to Continuations	45	8,244	0.5%	0.8%	1.0%	1.1%
% of Patients satisfied with the dentistry they have received	19	21	90.5%	90.9%	92.1%	91.5%
% of Patients satisfied with the time they had to wait for an appointment	20	21	95.2%	87.9%	88.3%	87.9%

* This is based on patients treated on this contract for their most recent course of treatment.
Figures in italics indicate the base number of FP17s or Patient Questionnaire responses are less than 100. N/A is shown where the base number of responses is less than 10 during the period. % is calculated as Quantity/Base number*100



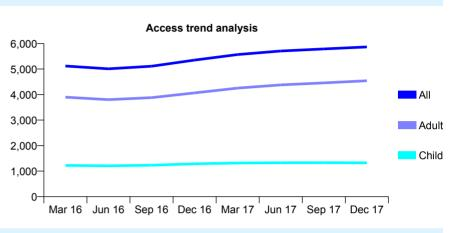
Q67 - Vital Signs At a Glance Contract Report for 104981/0002 - December 2017

Name or company name	Pennypot Dental Practice Ltd
Contract type name	GDS Contract
Purpose of contract	General
Contract start date	11/04/2011
Contract end date	

17/18 Contracted general activity (UDA)	15,124
Carry forward general activity (UDA)	83
17/18 Contracted orthodontic activity (UOA)	0
Carry forward orthodontic activity (UOA)	0
Baseline contract value	£396,378.88

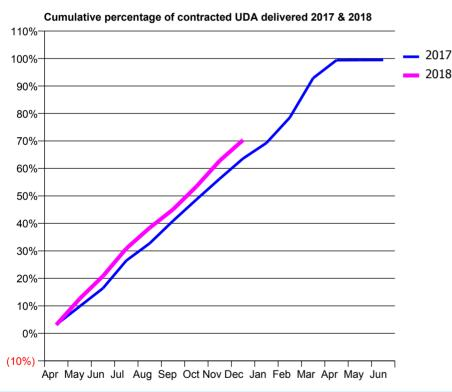
ACCESS*





2017

ACTIVITY



	Adjusted Scheduled Ac	tivity (UDA)
Month	2017	2018
April	479	469
May	1,480	1,902
June	2,482	3,149
July	4,005	4,671
August	4,953	5,809
September	6,188	6,816
October	7,360	8,081
November	8,509	9,499
December	9,623	10,638
January	10,476	
February	11,874	_
March	14,045	
April	15,033	
May	15,040	
June	15,041	

COALITI						
	Quantity	Base Number	Contract	AT	Region	England
% of FP17s for the same patient ID Re-attending within 3 months - Children	82	1,553	5.3%	11.7%	11.5%	12.0%
% of FP17s for the same patient ID Re-attending within 3 months - Adults	642	5,227	12.3%	16.5%	15.8%	15.9%
% of FP17s for the same patient ID Re-attending between 3 & 9 months - Children	1,086	1,553	69.9%	55.4%	60.5%	58.0%
% of FP17s for the same patient ID Re-attending between 3 & 9 months - Adults	2,869	5,227	54.9%	48.6%	51.8%	50.5%
% of FP17s for Band 1 Urgent Courses	707	6,155	11.5%	10.6%	9.5%	9.0%
% of FP17s Relating to Free Repair or Replacements	34	6,155	0.6%	0.6%	0.7%	0.8%
% of FP17s Relating to Continuations	30	6,155	0.5%	0.8%	1.0%	1.1%
% of Patients satisfied with the dentistry they have received	9	10	90.0%	90.9%	92.1%	91.5%
% of Patients satisfied with the time they had to wait for an appointment	9	10	90.0%	87.9%	88.3%	87.9%

^{*} This is based on patients treated on this contract for their most recent course of treatment.
Figures in italics indicate the base number of FP17s or Patient Questionnaire responses are less than 100. N/A is shown where the base number of responses is less than 10 during the period. % is calculated as Quantity/Base number*100



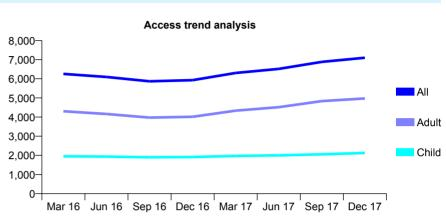
Q67 - Vital Signs At a Glance Contract Report for 104981/0003 - December 2017

Name or company name	Pennypot Dental Practice Ltd
Contract type name	GDS Contract
Purpose of contract	General
Contract start date	11/04/2011
Contract end date	

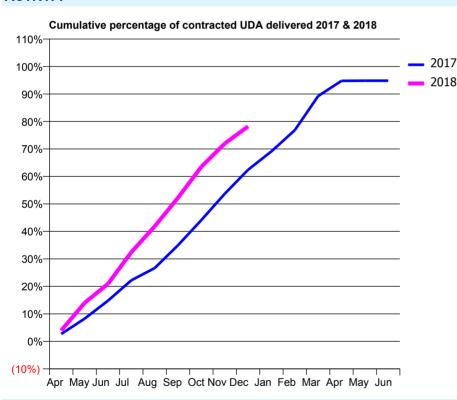
17/18 Contracted general activity (UDA)	16,000
Carry forward general activity (UDA)	0
17/18 Contracted orthodontic activity (UOA)	0
Carry forward orthodontic activity (UOA)	0
Baseline contract value	£409,057.83

ACCESS*





ACTIVITY



Adjusted Scheduled Activity (UD			
Month	2017	2018	
April	431	630	
May	1,320	2,242	
June	2,368	3,350	
July	3,556	5,191	
August	4,265	6,690	
September	5,597	8,360	
October	7,062	10,163	
November	8,589	11,515	
December	9,989	12,512	
January	11,060		
February	12,292		
March	14,280		
April	15,164		
May	15,170		
June	15,173		

	Quantity	Base Number	Contract	AT	Region	England
% of FP17s for the same patient ID Re-attending within 3 months - Children	142	2,509	5.7%	11.7%	11.5%	12.0%
% of FP17s for the same patient ID Re-attending within 3 months - Adults	655	5,744	11.4%	16.5%	15.8%	15.9%
% of FP17s for the same patient ID Re-attending between 3 & 9 months - Children	1,561	2,509	62.2%	55.4%	60.5%	58.0%
% of FP17s for the same patient ID Re-attending between 3 & 9 months - Adults	3,170	5,744	55.2%	48.6%	51.8%	50.5%
% of FP17s for Band 1 Urgent Courses	881	7,787	11.3%	10.6%	9.5%	9.0%
% of FP17s Relating to Free Repair or Replacements	7	7,787	0.1%	0.6%	0.7%	0.8%
% of FP17s Relating to Continuations	9	7,787	0.1%	0.8%	1.0%	1.1%
% of Patients satisfied with the dentistry they have received	14	14	100.0%	90.9%	92.1%	91.5%
% of Patients satisfied with the time they had to wait for an appointment	12	14	85.7%	87.9%	88.3%	87.9%



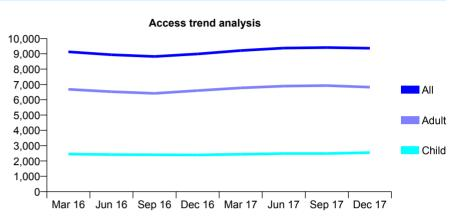
Q67 - Vital Signs At a Glance Contract Report for 104981/0004 - December 2017

Name or company name	Pennypot Dental Practice Ltd
Contract type name	GDS Contract
Purpose of contract	General
Contract start date	11/04/2011
Contract end date	

17/18 Contracted general activity (UDA)	24,000
Carry forward general activity (UDA)	-33
17/18 Contracted orthodontic activity (UOA)	0
Carry forward orthodontic activity (UOA)	0
Baseline contract value	£613,586.76

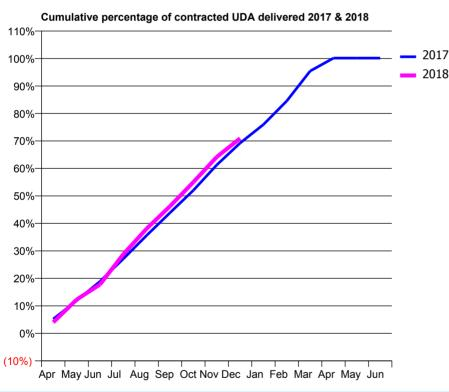
ACCESS*





2017

ACTIVITY



	Adjusted Scheduled Act	ivity (UDA)
Month	2017	2018
April	1,247	961
May	2,858	2,953
June	4,536	4,267
July	6,510	6,908
August	8,553	9,145
September	10,534	11,103
October	12,491	13,207
November	14,701	15,404
December	16,616	17,025
January	18,231	
February	20,294	
March	22,906	
April	24,032	
May	24,033	
June	24,033	

40712111						
	Quantity	Base Number	Contract	AT	Region	England
% of FP17s for the same patient ID Re-attending within 3 months - Children		3,111	5.4%	11.7%	11.5%	12.0%
% of FP17s for the same patient ID Re-attending within 3 months - Adults	746	7,666	9.7%	16.5%	15.8%	15.9%
% of FP17s for the same patient ID Re-attending between 3 & 9 months - Children	2,138	3,111	68.7%	55.4%	60.5%	58.0%
% of FP17s for the same patient ID Re-attending between 3 & 9 months - Adults	4,636	7,666	60.5%	48.6%	51.8%	50.5%
% of FP17s for Band 1 Urgent Courses	854	10,166	8.4%	10.6%	9.5%	9.0%
% of FP17s Relating to Free Repair or Replacements	27	10,166	0.3%	0.6%	0.7%	0.8%
% of FP17s Relating to Continuations	26	10,166	0.3%	0.8%	1.0%	1.1%
% of Patients satisfied with the dentistry they have received	22	24	91.7%	90.9%	92.1%	91.5%
% of Patients satisfied with the time they had to wait for an appointment	21	24	87.5%	87.9%	88.3%	87.9%

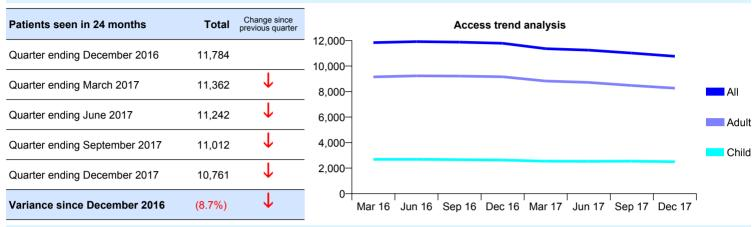


Q67 - Vital Signs At a Glance Contract Report for 105414/0003 - December 2017

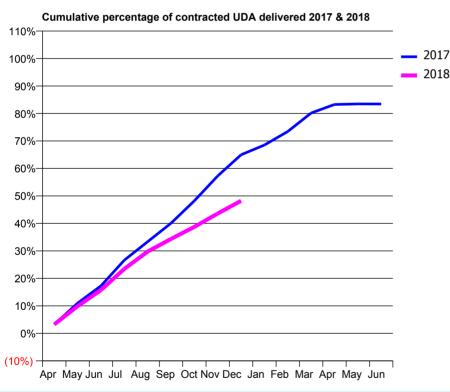
Name or company name	First Choice Dental Limited
Contract type name	GDS Contract
Purpose of contract	General
Contract start date	01/04/2006
Contract end date	_

17/18 Contracted general activity (UDA)	36,958
Carry forward general activity (UDA)	0
17/18 Contracted orthodontic activity (UOA)	0
Carry forward orthodontic activity (UOA)	0
Baseline contract value	£831,065.80

ACCESS*



ACTIVITY



	Adjusted Scheduled A	ctivity (UDA)
Month	2017	2018
April	1,192	1,205
May	4,071	3,658
June	6,388	5,826
July	9,839	8,666
August	12,328	10,998
September	14,809	12,698
October	17,823	14,314
November	21,169	16,113
December	24,010	17,824
January	25,322	
February	27,143	
March	29,630	
April	30,779	
May	30,844	
June	30,835	

40712111						
	Quantity	Base Number	Contract	AT	Region	England
% of FP17s for the same patient ID Re-attending within 3 months - Children	102	2,282	4.5%	11.7%	11.5%	12.0%
% of FP17s for the same patient ID Re-attending within 3 months - Adults	733	6,649	11.0%	16.5%	15.8%	15.9%
% of FP17s for the same patient ID Re-attending between 3 & 9 months - Children	1,159	2,282	50.8%	55.4%	60.5%	58.0%
% of FP17s for the same patient ID Re-attending between 3 & 9 months - Adults	2,929	6,649	44.1%	48.6%	51.8%	50.5%
% of FP17s for Band 1 Urgent Courses	767	8,478	9.0%	10.6%	9.5%	9.0%
% of FP17s Relating to Free Repair or Replacements	16	8,478	0.2%	0.6%	0.7%	0.8%
% of FP17s Relating to Continuations	102	8,478	1.2%	0.8%	1.0%	1.1%
% of Patients satisfied with the dentistry they have received	9	11	81.8%	90.9%	92.1%	91.5%
% of Patients satisfied with the time they had to wait for an appointment	7	11	63.6%	87.9%	88.3%	87.9%



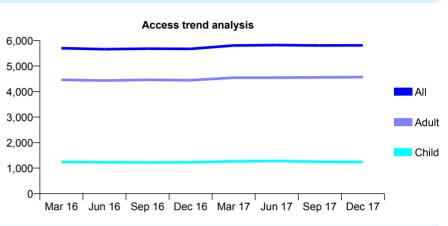
Q67 - Vital Signs At a Glance Contract Report for 105872/0001 - December 2017

Name or company name	Eastgate Dental Practice Ltd
Contract type name	GDS Contract
Purpose of contract	General
Contract start date	01/04/2011
Contract end date	

17/18 Contracted general activity (UDA)	14,281
Carry forward general activity (UDA)	49
17/18 Contracted orthodontic activity (UOA)	0
Carry forward orthodontic activity (UOA)	0
Baseline contract value	£368,462.95

ACCESS*

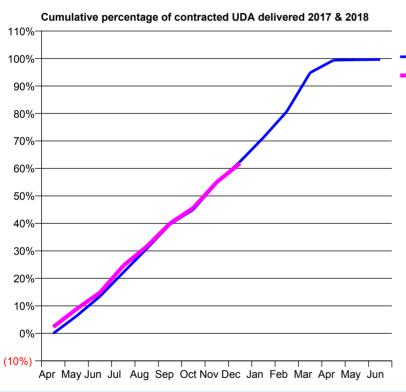




2017

2018

ACTIVITY



	Adjusted Scheduled Act	ivity (UDA)
Month	2017	2018
April	-9	336
May	905	1,266
June	1,920	2,122
July	3,167	3,517
August	4,396	4,511
September	5,667	5,713
October	6,435	6,523
November	7,818	7,859
December	8,926	8,833
January	10,173	
February	11,528	_
March	13,540	
April	14,194	
May	14,213	
June	14,231	

Q0/12.1.						
	Quantity	Base Number	Contract	AT	Region	England
% of FP17s for the same patient ID Re-attending within 3 months - Children	61	882	6.9%	11.7%	11.5%	12.0%
% of FP17s for the same patient ID Re-attending within 3 months - Adults	635	3,458	18.4%	16.5%	15.8%	15.9%
% of FP17s for the same patient ID Re-attending between 3 & 9 months - Children	320	882	36.3%	55.4%	60.5%	58.0%
% of FP17s for the same patient ID Re-attending between 3 & 9 months - Adults	1,128	3,458	32.6%	48.6%	51.8%	50.5%
% of FP17s for Band 1 Urgent Courses	629	3,701	17.0%	10.6%	9.5%	9.0%
% of FP17s Relating to Free Repair or Replacements	22	3,701	0.6%	0.6%	0.7%	0.8%
% of FP17s Relating to Continuations	41	3,701	1.1%	0.8%	1.0%	1.1%
% of Patients satisfied with the dentistry they have received	13	14	92.9%	90.9%	92.1%	91.5%
% of Patients satisfied with the time they had to wait for an appointment	13	14	92.9%	87.9%	88.3%	87.9%



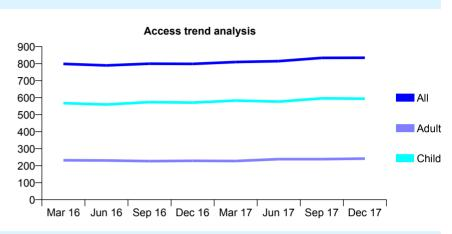
Q67 - Vital Signs At a Glance Contract Report for 107417/0001 - December 2017

Name or company name	Andrew House Dental Practice
Contract type name	GDS Contract
Purpose of contract	General
Contract start date	01/11/2010
Contract end date	

17/18 Contracted general activity (UDA)	2,448
Carry forward general activity (UDA)	-14
17/18 Contracted orthodontic activity (UOA)	0
Carry forward orthodontic activity (UOA)	0
Baseline contract value	£60.536.74

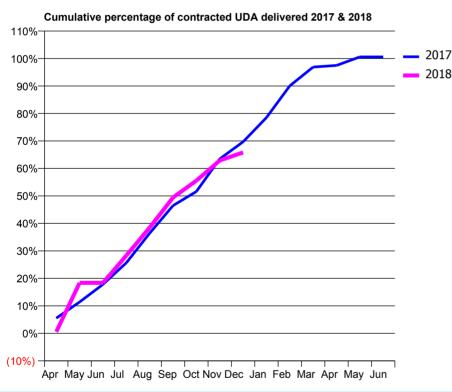
ACCESS*

Patients seen in 24 months	Total	Change since previous quarter
Quarter ending December 2016	798	
Quarter ending March 2017	809	\rightarrow
Quarter ending June 2017	814	\rightarrow
Quarter ending September 2017	833	1
Quarter ending December 2017	834	\rightarrow
Variance since December 2016	4.5%	1



2017

ACTIVITY



	Adjusted Scheduled Act	ivity (UDA)
Month	2017	2018
April	135	14
May	279	450
June	436	450
July	628	693
August	892	942
September	1,138	1,210
October	1,263	1,360
November	1,554	1,539
December	1,706	1,611
January	1,921	
February	2,204	_
March	2,372	
April	2,386	
May	2,462	
June	2,462	

Q0/12.1.						
	Quantity	Base Number	Contract	AT	Region	England
% of FP17s for the same patient ID Re-attending within 3 months - Children	33	671	4.9%	11.7%	11.5%	12.0%
% of FP17s for the same patient ID Re-attending within 3 months - Adults	42	195	21.5%	16.5%	15.8%	15.9%
% of FP17s for the same patient ID Re-attending between 3 & 9 months - Children	482	671	71.8%	55.4%	60.5%	58.0%
% of FP17s for the same patient ID Re-attending between 3 & 9 months - Adults	113	195	57.9%	48.6%	51.8%	50.5%
% of FP17s for Band 1 Urgent Courses	37	806	4.6%	10.6%	9.5%	9.0%
% of FP17s Relating to Free Repair or Replacements	0	806	0.0%	0.6%	0.7%	0.8%
% of FP17s Relating to Continuations	0	806	0.0%	0.8%	1.0%	1.1%
% of Patients satisfied with the dentistry they have received	2	2	N/A	90.9%	92.1%	91.5%
% of Patients satisfied with the time they had to wait for an appointment	2	2	N/A	87.9%	88.3%	87.9%



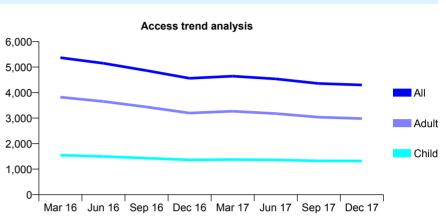
Q67 - Vital Signs At a Glance Contract Report for 108030/0001 - December 2017

Name or company name	Longford Dental Centre
Contract type name	GDS Contract
Purpose of contract	General
Contract start date	01/09/2009
Contract end date	

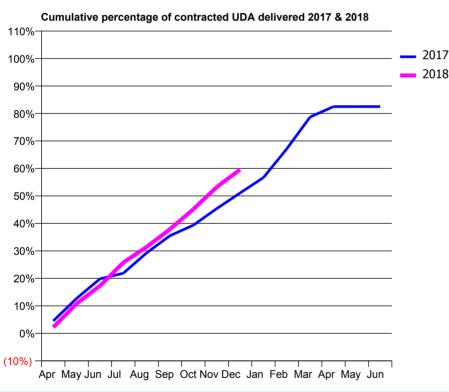
17/18 Contracted general activity (UDA)	14,535
Carry forward general activity (UDA)	0
17/18 Contracted orthodontic activity (UOA)	0
Carry forward orthodontic activity (UOA)	0
Baseline contract value	£391,492.20

ACCESS*





ACTIVITY



	Adjusted Scheduled Act	ivity (UDA)
Month	2017	2018
April	658	324
May	1,849	1,573
June	2,883	2,513
July	3,180	3,742
August	4,259	4,572
September	5,164	5,511
October	5,724	6,567
November	6,597	7,738
December	7,424	8,662
January	8,237	
February	9,759	
March	11,442	
April	11,990	
May	11,990	
June	11,990	

40712111						
	Quantity	Base Number	Contract	AT	Region	England
% of FP17s for the same patient ID Re-attending within 3 months - Children	51	1,278	4.0%	11.7%	11.5%	12.0%
% of FP17s for the same patient ID Re-attending within 3 months - Adults	360	2,730	13.2%	16.5%	15.8%	15.9%
% of FP17s for the same patient ID Re-attending between 3 & 9 months - Children	560	1,278	43.8%	55.4%	60.5%	58.0%
% of FP17s for the same patient ID Re-attending between 3 & 9 months - Adults	985	2,730	36.1%	48.6%	51.8%	50.5%
% of FP17s for Band 1 Urgent Courses	391	3,788	10.3%	10.6%	9.5%	9.0%
% of FP17s Relating to Free Repair or Replacements	37	3,788	1.0%	0.6%	0.7%	0.8%
% of FP17s Relating to Continuations	45	3,788	1.2%	0.8%	1.0%	1.1%
% of Patients satisfied with the dentistry they have received	2	3	N/A	90.9%	92.1%	91.5%
% of Patients satisfied with the time they had to wait for an appointment	2	3	N/A	87.9%	88.3%	87.9%



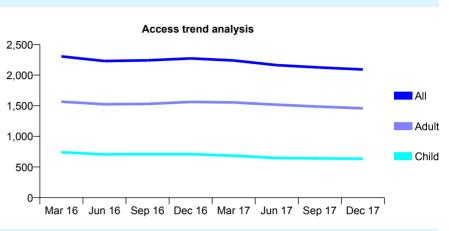
Q67 - Vital Signs At a Glance Contract Report for 108030/0002 - December 2017

Name or company name	Longford Dental Centre
Contract type name	GDS Contract
Purpose of contract	General
Contract start date	01/09/2009
Contract end date	_

17/18 Contracted general activity (UDA)	7.019
	,
Carry forward general activity (UDA)	133
17/18 Contracted orthodontic activity (UOA)	0
Carry forward orthodontic activity (UOA)	0
Baseline contract value	£195,581.68

ACCESS*

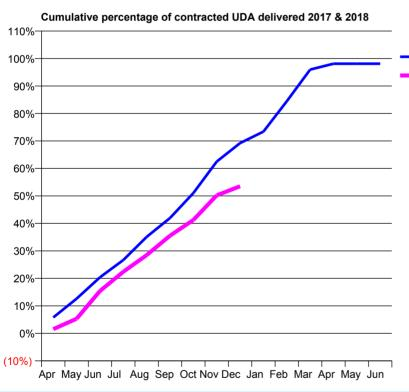




2017

2018

ACTIVITY



	Adjusted Scheduled Activ	vity (UDA)
Month	2017	2018
April	406	109
May	887	374
June	1,432	1,082
July	1,873	1,572
August	2,464	1,999
September	2,947	2,495
October	3,583	2,897
November	4,386	3,525
December	4,858	3,757
January	5,152	
February	5,926	_
March	6,736	
April	6,886	
May	6,886	
June	6,886	

40/12/1						
	Quantity	Base Number	Contract	AT	Region	England
% of FP17s for the same patient ID Re-attending within 3 months - Children	32	544	5.9%	11.7%	11.5%	12.0%
% of FP17s for the same patient ID Re-attending within 3 months - Adults	112	1,020	11.0%	16.5%	15.8%	15.9%
% of FP17s for the same patient ID Re-attending between 3 & 9 months - Children	266	544	48.9%	55.4%	60.5%	58.0%
% of FP17s for the same patient ID Re-attending between 3 & 9 months - Adults	410	1,020	40.2%	48.6%	51.8%	50.5%
% of FP17s for Band 1 Urgent Courses	173	1,516	11.4%	10.6%	9.5%	9.0%
% of FP17s Relating to Free Repair or Replacements	12	1,516	0.8%	0.6%	0.7%	0.8%
% of FP17s Relating to Continuations	40	1,516	2.6%	0.8%	1.0%	1.1%
% of Patients satisfied with the dentistry they have received	1	1	N/A	90.9%	92.1%	91.5%
% of Patients satisfied with the time they had to wait for an appointment	1	1	N/A	87.9%	88.3%	87.9%



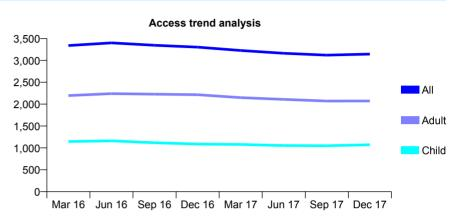
Q67 - Vital Signs At a Glance Contract Report for 111317/0001 - December 2017

Name or company name	OH Dental Ltd
Contract type name	GDS Contract
Purpose of contract	General
Contract start date	01/04/2013
Contract end date	

17/18 Contracted general activity (UDA)	7,360
Carry forward general activity (UDA)	0
17/18 Contracted orthodontic activity (UOA)	0
Carry forward orthodontic activity (UOA)	0
Baseline contract value	£183,533.57

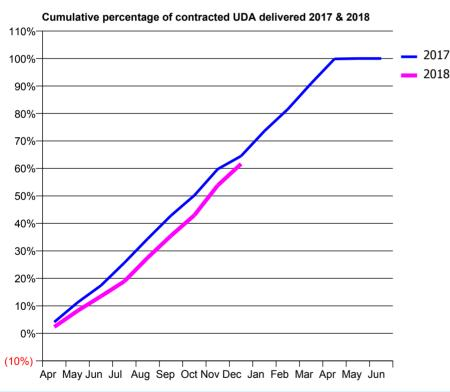
ACCESS*





2017

ACTIVITY



Adjusted Scheduled Activity (UDA)		
Month	2017	2018
April	316	172
May	863	604
June	1,336	994
July	1,969	1,392
August	2,641	2,026
September	3,289	2,616
October	3,850	3,165
November	4,583	3,963
December	4,949	4,538
January	5,648	
February	6,255	
March	6,976	
April	7,659	
May	7,671	
June	7,671	

COALITI						
	Quantity	Base Number	Contract	AT	Region	England
% of FP17s for the same patient ID Re-attending within 3 months - Children	70	1,233	5.7%	11.7%	11.5%	12.0%
% of FP17s for the same patient ID Re-attending within 3 months - Adults	314	2,247	14.0%	16.5%	15.8%	15.9%
% of FP17s for the same patient ID Re-attending between 3 & 9 months - Children	755	1,233	61.2%	55.4%	60.5%	58.0%
% of FP17s for the same patient ID Re-attending between 3 & 9 months - Adults	1,373	2,247	61.1%	48.6%	51.8%	50.5%
% of FP17s for Band 1 Urgent Courses	110	2,339	4.7%	10.6%	9.5%	9.0%
% of FP17s Relating to Free Repair or Replacements	33	2,339	1.4%	0.6%	0.7%	0.8%
% of FP17s Relating to Continuations	23	2,339	1.0%	0.8%	1.0%	1.1%
% of Patients satisfied with the dentistry they have received	3	3	N/A	90.9%	92.1%	91.5%
% of Patients satisfied with the time they had to wait for an appointment	3	3	N/A	87.9%	88.3%	87.9%

^{*} This is based on patients treated on this contract for their most recent course of treatment.
Figures in italics indicate the base number of FP17s or Patient Questionnaire responses are less than 100. N/A is shown where the base number of responses is less than 10 during the period. % is calculated as Quantity/Base number*100



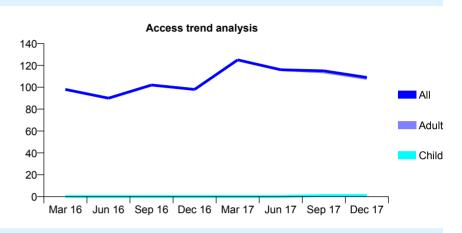
Q67 - Vital Signs At a Glance Contract Report for 111317/0002 - December 2017

Name or company name	OH Dental Ltd
Contract type name	GDS Contract
Purpose of contract	General
Contract start date	01/04/2013
Contract end date	_

17/18 Contracted general activity (UDA)	240
Carry forward general activity (UDA)	1
17/18 Contracted orthodontic activity (UOA)	0
Carry forward orthodontic activity (UOA)	0
Baseline contract value	£13,239.90

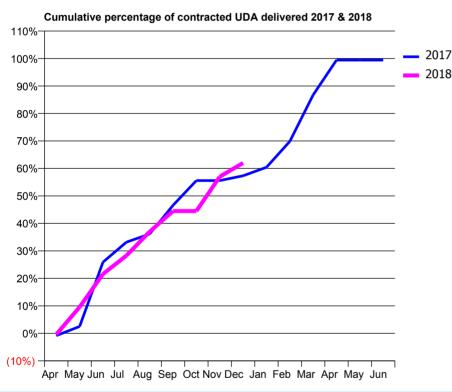
ACCESS*

Patients seen in 24 months	Total	Change since previous quarter
Quarter ending December 2016	98	
Quarter ending March 2017	125	1
Quarter ending June 2017	116	→
Quarter ending September 2017	115	\rightarrow
Quarter ending December 2017	109	→
Variance since December 2016	11.2%	1



2017

ACTIVITY



Adjusted Scheduled Activity (UDA)			
Month	2017	2018	
April	-2	-1	
May	6	23	
June	62	52	
July	80	68	
August	87	89	
September	112	107	
October	133	107	
November	133	137	
December	138	149	
January	145		
February	168		
March	208		
April	239		
May	239		
June	239		

COALITI						
	Quantity	Base Number	Contract	AT	Region	England
% of FP17s for the same patient ID Re-attending within 3 months - Children	0	1	0.0%	11.7%	11.5%	12.0%
% of FP17s for the same patient ID Re-attending within 3 months - Adults	5	60	8.3%	16.5%	15.8%	15.9%
% of FP17s for the same patient ID Re-attending between 3 & 9 months - Children	0	1	0.0%	55.4%	60.5%	58.0%
% of FP17s for the same patient ID Re-attending between 3 & 9 months - Adults	6	60	10.0%	48.6%	51.8%	50.5%
% of FP17s for Band 1 Urgent Courses	20	33	60.6%	10.6%	9.5%	9.0%
% of FP17s Relating to Free Repair or Replacements	0	33	0.0%	0.6%	0.7%	0.8%
% of FP17s Relating to Continuations	0	33	0.0%	0.8%	1.0%	1.1%
% of Patients satisfied with the dentistry they have received	0	0	N/A	90.9%	92.1%	91.5%
% of Patients satisfied with the time they had to wait for an appointment	0	0	N/A	87.9%	88.3%	87.9%



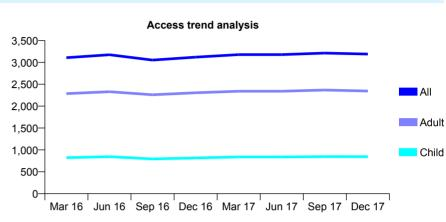
Q67 - Vital Signs At a Glance Contract Report for 117072/0001 - December 2017

Name or company name	Holborough Dental Care Ltd
Contract type name	GDS Contract
Purpose of contract	General
Contract start date	01/06/2008
Contract end date	

17/18 Contracted general activity (UDA)	8,605
Carry forward general activity (UDA)	0
17/18 Contracted orthodontic activity (UOA)	0
Carry forward orthodontic activity (UOA)	0
Baseline contract value	£240,242.88

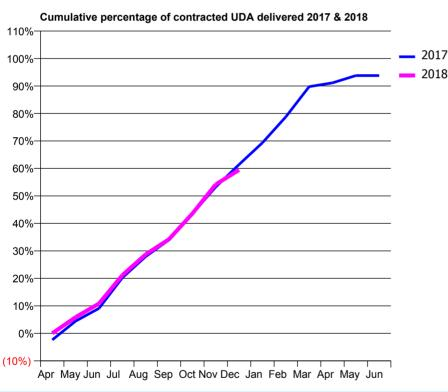
ACCESS*





2017

ACTIVITY



	Adjusted Scheduled Activ	ity (UDA)
Month	2017	2018
April	-206	0
May	384	506
June	783	933
July	1,741	1,819
August	2,405	2,470
September	2,927	2,947
October	3,746	3,748
November	4,582	4,664
December	5,285	5,115
January	5,967	
February	6,777	
March	7,722	
April	7,843	
May	8,070	
June	8,069	

Q0/12/11						
	Quantity	Base Number	Contract	AT	Region	England
% of FP17s for the same patient ID Re-attending within 3 months - Children	26	633	4.1%	11.7%	11.5%	12.0%
% of FP17s for the same patient ID Re-attending within 3 months - Adults	188	1,655	11.4%	16.5%	15.8%	15.9%
% of FP17s for the same patient ID Re-attending between 3 & 9 months - Children	255	633	40.3%	55.4%	60.5%	58.0%
% of FP17s for the same patient ID Re-attending between 3 & 9 months - Adults	613	1,655	37.0%	48.6%	51.8%	50.5%
% of FP17s for Band 1 Urgent Courses	156	2,148	7.3%	10.6%	9.5%	9.0%
% of FP17s Relating to Free Repair or Replacements	14	2,148	0.7%	0.6%	0.7%	0.8%
% of FP17s Relating to Continuations	43	2,148	2.0%	0.8%	1.0%	1.1%
% of Patients satisfied with the dentistry they have received	4	4	N/A	90.9%	92.1%	91.5%
% of Patients satisfied with the time they had to wait for an appointment	3	4	N/A	87.9%	88.3%	87.9%



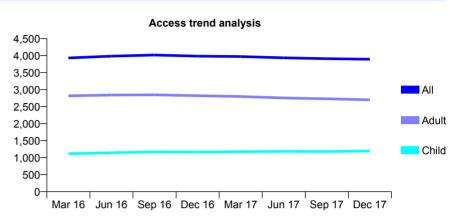
Q67 - Vital Signs At a Glance Contract Report for 118044/0001 - December 2017

Name or company name	Maidstone Dental Centre
Contract type name	GDS Contract
Purpose of contract	General
Contract start date	30/08/2013
Contract end date	

17/18 Contracted general activity (UDA)	13,000
Carry forward general activity (UDA)	-92
17/18 Contracted orthodontic activity (UOA)	0
Carry forward orthodontic activity (UOA)	0
Baseline contract value	£320,805.00

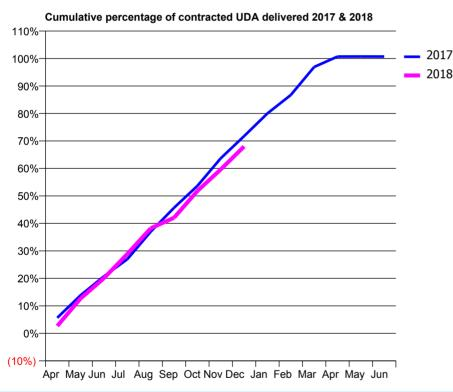
ACCESS*





2017

ACTIVITY



Adjusted Scheduled Activity (UDA)		
Month	2017	2018
April	738	349
May	1,802	1,651
June	2,698	2,611
July	3,505	3,754
August	4,807	4,969
September	5,937	5,470
October	6,974	6,733
November	8,279	7,752
December	9,326	8,839
January	10,402	
February	11,272	
March	12,600	
April	13,091	
May	13,094	
June	13,091	

Q0/12.1.						
	Quantity	Base Number	Contract	AT	Region	England
% of FP17s for the same patient ID Re-attending within 3 months - Children	28	1,332	2.1%	11.7%	11.5%	12.0%
% of FP17s for the same patient ID Re-attending within 3 months - Adults	61	2,322	2.6%	16.5%	15.8%	15.9%
% of FP17s for the same patient ID Re-attending between 3 & 9 months - Children	809	1,332	60.7%	55.4%	60.5%	58.0%
% of FP17s for the same patient ID Re-attending between 3 & 9 months - Adults	1,005	2,322	43.3%	48.6%	51.8%	50.5%
% of FP17s for Band 1 Urgent Courses	76	3,476	2.2%	10.6%	9.5%	9.0%
% of FP17s Relating to Free Repair or Replacements	3	3,476	0.1%	0.6%	0.7%	0.8%
% of FP17s Relating to Continuations	0	3,476	0.0%	0.8%	1.0%	1.1%
% of Patients satisfied with the dentistry they have received	14	16	87.5%	90.9%	92.1%	91.5%
% of Patients satisfied with the time they had to wait for an appointment	14	16	87.5%	87.9%	88.3%	87.9%



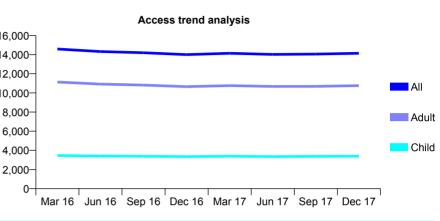
Q67 - Vital Signs At a Glance Contract Report for 118214/0001 - December 2017

Name or company name	Hillton Dentistry Gillingham Ltd
Contract type name	GDS Contract
Purpose of contract	General
Contract start date	01/04/2011
Contract end date	

17/18 Contracted general activity (UDA)	45,365
Carry forward general activity (UDA)	0
17/18 Contracted orthodontic activity (UOA)	0
Carry forward orthodontic activity (UOA)	0
Baseline contract value	£1,134,376.37

ACCESS*

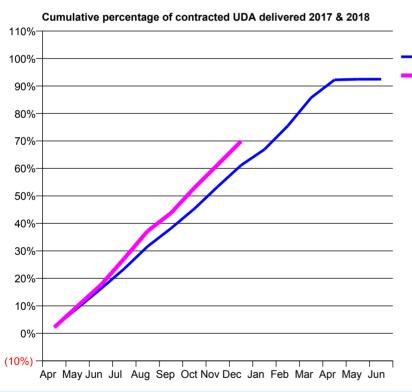




2017

2018

ACTIVITY



Adjusted Scheduled Activity (UDA)			
Month	2017	2018	
April	1,011	981	
May	4,185	4,521	
June	7,374	8,014	
July	10,675	12,369	
August	14,366	16,895	
September	17,329	19,863	
October	20,567	24,015	
November	24,223	27,847	
December	27,747	31,697	
January	30,354		
February	34,240		
March	38,894		
April	41,835		
May	41,939		
June	41,954		

Q0/12.1.						
	Quantity	Base Number	Contract	AT	Region	England
% of FP17s for the same patient ID Re-attending within 3 months - Children	161	3,994	4.0%	11.7%	11.5%	12.0%
% of FP17s for the same patient ID Re-attending within 3 months - Adults	1,233	11,982	10.3%	16.5%	15.8%	15.9%
% of FP17s for the same patient ID Re-attending between 3 & 9 months - Children	2,691	3,994	67.4%	55.4%	60.5%	58.0%
% of FP17s for the same patient ID Re-attending between 3 & 9 months - Adults	7,535	11,982	62.9%	48.6%	51.8%	50.5%
% of FP17s for Band 1 Urgent Courses	790	14,630	5.4%	10.6%	9.5%	9.0%
% of FP17s Relating to Free Repair or Replacements	130	14,630	0.9%	0.6%	0.7%	0.8%
% of FP17s Relating to Continuations	265	14,630	1.8%	0.8%	1.0%	1.1%
% of Patients satisfied with the dentistry they have received	18	18	100.0%	90.9%	92.1%	91.5%
% of Patients satisfied with the time they had to wait for an appointment	16	18	88.9%	87.9%	88.3%	87.9%

^{*} This is based on patients treated on this contract for their most recent course of treatment.
Figures in italics indicate the base number of FP17s or Patient Questionnaire responses are less than 100. N/A is shown where the base number of responses is less than 10 during the period. % is calculated as Quantity/Base number*100



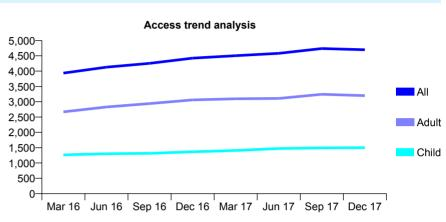
Q67 - Vital Signs At a Glance Contract Report for 119571/0001 - December 2017

Name or company name	Thorndike Centre
Contract type name	GDS Contract
Purpose of contract	General
Contract start date	01/09/2012
Contract end date	

17/18 Contracted general activity (UDA)	8,799
Carry forward general activity (UDA)	-176
17/18 Contracted orthodontic activity (UOA)	0
Carry forward orthodontic activity (UOA)	0
Baseline contract value	£219.990.99

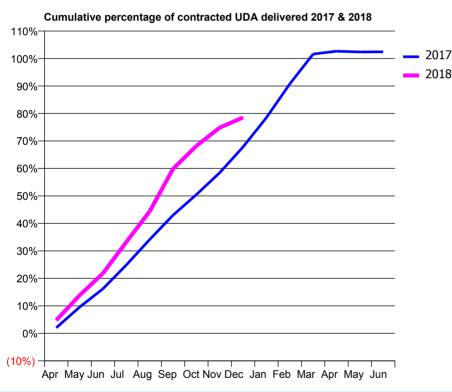
ACCESS*





2017

ACTIVITY



Adjusted Scheduled Acti	vity (UDA)
2017	2018
179	419
840	1,219
1,428	1,924
2,189	2,924
3,003	3,905
3,784	5,263
4,442	6,001
5,142	6,587
5,970	6,911
6,907	
7,984	
8,942	
9,031	
9,007	
9,012	
	2017 179 840 1,428 2,189 3,003 3,784 4,442 5,142 5,970 6,907 7,984 8,942 9,031 9,007

Q0/12.1.						
	Quantity	Base Number	Contract	AT	Region	England
% of FP17s for the same patient ID Re-attending within 3 months - Children	110	1,594	6.9%	11.7%	11.5%	12.0%
% of FP17s for the same patient ID Re-attending within 3 months - Adults	184	2,317	7.9%	16.5%	15.8%	15.9%
% of FP17s for the same patient ID Re-attending between 3 & 9 months - Children	873	1,594	54.8%	55.4%	60.5%	58.0%
% of FP17s for the same patient ID Re-attending between 3 & 9 months - Adults	1,036	2,317	44.7%	48.6%	51.8%	50.5%
% of FP17s for Band 1 Urgent Courses	266	3,241	8.2%	10.6%	9.5%	9.0%
% of FP17s Relating to Free Repair or Replacements	2	3,241	0.1%	0.6%	0.7%	0.8%
% of FP17s Relating to Continuations	0	3,241	0.0%	0.8%	1.0%	1.1%
% of Patients satisfied with the dentistry they have received	2	2	N/A	90.9%	92.1%	91.5%
% of Patients satisfied with the time they had to wait for an appointment	2	2	N/A	87.9%	88.3%	87.9%

^{*} This is based on patients treated on this contract for their most recent course of treatment.
Figures in italics indicate the base number of FP17s or Patient Questionnaire responses are less than 100. N/A is shown where the base number of responses is less than 10 during the period. % is calculated as Quantity/Base number*100



Adult

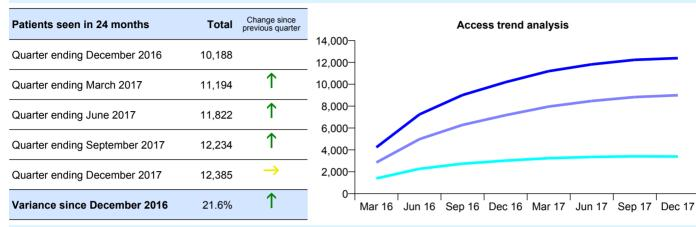
Child

Q67 - Vital Signs At a Glance Contract Report for 121673/0001 - December 2017

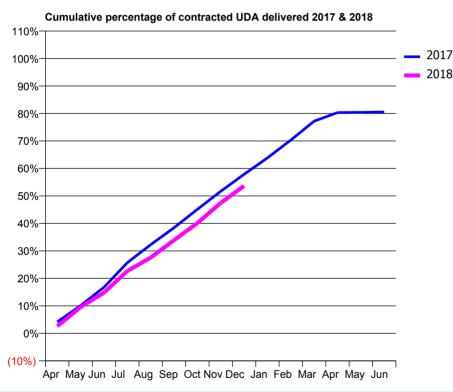
Name or company name	The Newland Avenue and Castle Street Pra
Contract type name	GDS Contract
Purpose of contract	General
Contract start date	01/12/2015
Contract end date	

17/18 Contracted general activity (UDA)	38,000
Carry forward general activity (UDA)	0
17/18 Contracted orthodontic activity (UOA)	0
Carry forward orthodontic activity (UOA)	0
Baseline contract value	£867,405.09

ACCESS*



ACTIVITY



	Adjusted Scheduled Ac	tivity (UDA)
Month	2017	2018
April	1,804	995
May	4,349	3,628
June	7,215	5,617
July	11,051	8,616
August	13,868	10,469
September	16,521	12,877
October	19,405	15,250
November	22,216	18,031
December	24,880	20,387
January	27,445	
February	30,233	
March	33,202	
April	34,529	
May	34,576	
June	34,632	

Q0/12.1.						
	Quantity	Base Number	Contract	AT	Region	England
% of FP17s for the same patient ID Re-attending within 3 months - Children	158	2,732	5.8%	11.7%	11.5%	12.0%
% of FP17s for the same patient ID Re-attending within 3 months - Adults	703	6,773	10.4%	16.5%	15.8%	15.9%
% of FP17s for the same patient ID Re-attending between 3 & 9 months - Children	1,231	2,732	45.1%	55.4%	60.5%	58.0%
% of FP17s for the same patient ID Re-attending between 3 & 9 months - Adults	2,572	6,773	38.0%	48.6%	51.8%	50.5%
% of FP17s for Band 1 Urgent Courses	913	8,922	10.2%	10.6%	9.5%	9.0%
% of FP17s Relating to Free Repair or Replacements	69	8,922	0.8%	0.6%	0.7%	0.8%
% of FP17s Relating to Continuations	81	8,922	0.9%	0.8%	1.0%	1.1%
% of Patients satisfied with the dentistry they have received	21	27	77.8%	90.9%	92.1%	91.5%
% of Patients satisfied with the time they had to wait for an appointment	20	27	74.1%	87.9%	88.3%	87.9%

^{*} This is based on patients treated on this contract for their most recent course of treatment.
Figures in italics indicate the base number of FP17s or Patient Questionnaire responses are less than 100. N/A is shown where the base number of responses is less than 10 during the period. % is calculated as Quantity/Base number*100



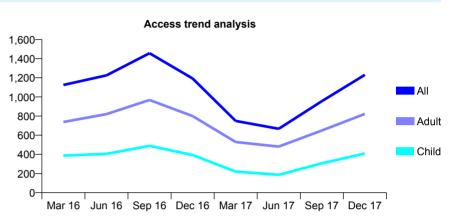
Q67 - Vital Signs At a Glance Contract Report for 125873/0001 - December 2017

Name or company name	Apex Dental Care Sturry Partnership
Contract type name	GDS Contract
Purpose of contract	General
Contract start date	01/01/2014
Contract end date	

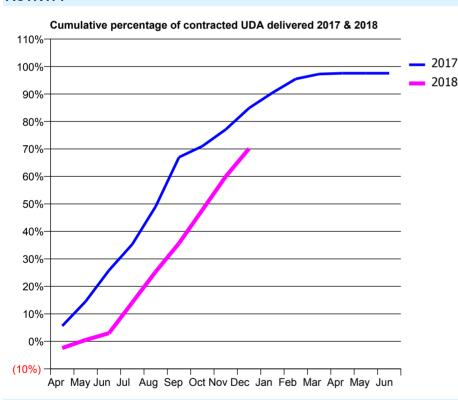
17/18 Contracted general activity (UDA)	3,392
Carry forward general activity (UDA)	83
17/18 Contracted orthodontic activity (UOA)	0
Carry forward orthodontic activity (UOA)	0
Baseline contract value	£111,304.81

ACCESS*

Patients seen in 24 months	Total	Change since previous quarter
Quarter ending December 2016	1,193	
Quarter ending March 2017	749	1
Quarter ending June 2017	667	1
Quarter ending September 2017	955	↑
Quarter ending December 2017	1,231	1
Variance since December 2016	3.2%	1



ACTIVITY



	Adjusted Scheduled Activ	ity (UDA)
Month	2017	2018
April	190	-83
May	493	18
June	876	101
July	1,199	480
August	1,665	860
September	2,272	1,211
October	2,409	1,622
November	2,615	2,034
December	2,879	2,379
January	3,067	
February	3,239	
March	3,299	
April	3,309	
May	3,309	
June	3,309	

	Quantity	Base Number	Contract	AT	Region	England
% of FP17s for the same patient ID Re-attending within 3 months - Children	26	436	6.0%	11.7%	11.5%	12.0%
% of FP17s for the same patient ID Re-attending within 3 months - Adults	96	896	10.7%	16.5%	15.8%	15.9%
% of FP17s for the same patient ID Re-attending between 3 & 9 months - Children	63	436	14.4%	55.4%	60.5%	58.0%
% of FP17s for the same patient ID Re-attending between 3 & 9 months - Adults	155	896	17.3%	48.6%	51.8%	50.5%
% of FP17s for Band 1 Urgent Courses	182	1,325	13.7%	10.6%	9.5%	9.0%
% of FP17s Relating to Free Repair or Replacements	21	1,325	1.6%	0.6%	0.7%	0.8%
% of FP17s Relating to Continuations	1	1,325	0.1%	0.8%	1.0%	1.1%
% of Patients satisfied with the dentistry they have received	0	0	N/A	90.9%	92.1%	91.5%
% of Patients satisfied with the time they had to wait for an appointment	0	0	N/A	87.9%	88.3%	87.9%

^{*} This is based on patients treated on this contract for their most recent course of treatment.
Figures in italics indicate the base number of FP17s or Patient Questionnaire responses are less than 100. N/A is shown where the base number of responses is less than 10 during the period. % is calculated as Quantity/Base number*100



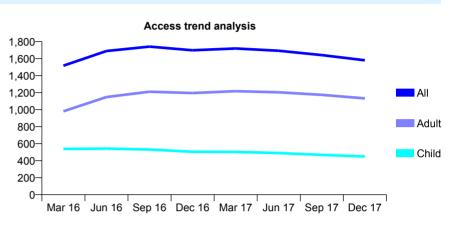
Q67 - Vital Signs At a Glance Contract Report for 125873/0002 - December 2017

Name or company name	Apex Dental Care Sturry Partnership
Contract type name	GDS Contract
Purpose of contract	General
Contract start date	01/01/2014
Contract end date	

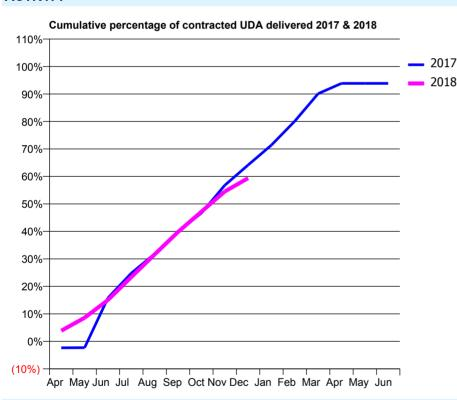
17/18 Contracted general activity (UDA)	5,046
Carry forward general activity (UDA)	0
17/18 Contracted orthodontic activity (UOA)	0
Carry forward orthodontic activity (UOA)	0
Baseline contract value	£155,912.32

ACCESS*





ACTIVITY



	Adjusted Scheduled Activi	ty (UDA)
Month	2017	2018
April	-120	196
May	-117	435
June	797	759
July	1,252	1,181
August	1,608	1,596
September	2,017	2,008
October	2,354	2,380
November	2,865	2,751
December	3,236	2,996
January	3,603	
February	4,043	
March	4,548	
April	4,735	
May	4,736	
June	4,736	

40712111						
	Quantity	Base Number	Contract	AT	Region	England
% of FP17s for the same patient ID Re-attending within 3 months - Children		508	5.1%	11.7%	11.5%	12.0%
% of FP17s for the same patient ID Re-attending within 3 months - Adults	189	1,296	14.6%	16.5%	15.8%	15.9%
% of FP17s for the same patient ID Re-attending between 3 & 9 months - Children	332	508	65.4%	55.4%	60.5%	58.0%
% of FP17s for the same patient ID Re-attending between 3 & 9 months - Adults	836	1,296	64.5%	48.6%	51.8%	50.5%
% of FP17s for Band 1 Urgent Courses	135	1,725	7.8%	10.6%	9.5%	9.0%
% of FP17s Relating to Free Repair or Replacements	11	1,725	0.6%	0.6%	0.7%	0.8%
% of FP17s Relating to Continuations	0	1,725	0.0%	0.8%	1.0%	1.1%
% of Patients satisfied with the dentistry they have received	5	5	N/A	90.9%	92.1%	91.5%
% of Patients satisfied with the time they had to wait for an appointment	5	5	N/A	87.9%	88.3%	87.9%

^{*} This is based on patients treated on this contract for their most recent course of treatment.
Figures in italics indicate the base number of FP17s or Patient Questionnaire responses are less than 100. N/A is shown where the base number of responses is less than 10 during the period. % is calculated as Quantity/Base number*100



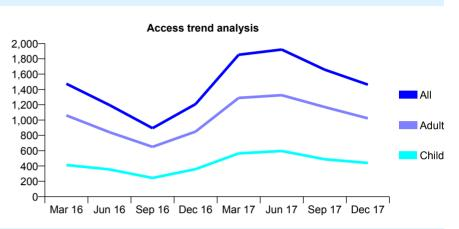
Q67 - Vital Signs At a Glance Contract Report for 125873/0003 - December 2017

Name or company name	Apex Dental Care Sturry Partnership
Contract type name	GDS Contract
Purpose of contract	General
Contract start date	01/01/2014
Contract end date	

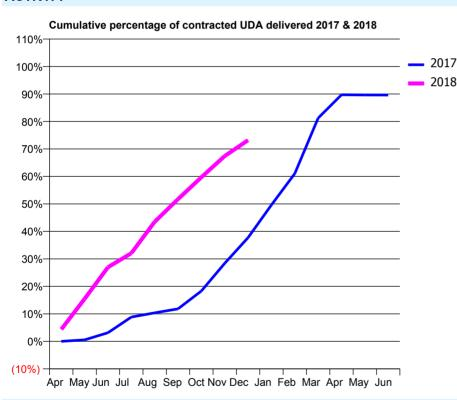
17/18 Contracted general activity (UDA)	3,998
Carry forward general activity (UDA)	0
17/18 Contracted orthodontic activity (UOA)	0
Carry forward orthodontic activity (UOA)	0
Baseline contract value	£92,570.27

ACCESS*

Patients seen in 24 months	Total	Change since previous quarter
Quarter ending December 2016	1,208	
Quarter ending March 2017	1,853	1
Quarter ending June 2017	1,921	1
Quarter ending September 2017	1,658	1
Quarter ending December 2017	1,463	1
Variance since December 2016	21.1%	1



ACTIVITY



	Adjusted Scheduled Activ	vity (UDA)
Month	2017	2018
April	0	174
May	22	619
June	126	1,079
July	353	1,282
August	414	1,739
September	473	2,069
October	733	2,388
November	1,135	2,695
December	1,509	2,926
January	1,985	
February	2,441	
March	3,248	
April	3,586	
May	3,583	
June	3,582	

Q07.2.1 .						
	Quantity	Base Number	Contract	AT	Region	England
% of FP17s for the same patient ID Re-attending within 3 months - Children	22	546	4.0%	11.7%	11.5%	12.0%
% of FP17s for the same patient ID Re-attending within 3 months - Adults	113	1,138	9.9%	16.5%	15.8%	15.9%
% of FP17s for the same patient ID Re-attending between 3 & 9 months - Children	256	546	46.9%	55.4%	60.5%	58.0%
% of FP17s for the same patient ID Re-attending between 3 & 9 months - Adults	486	1,138	42.7%	48.6%	51.8%	50.5%
% of FP17s for Band 1 Urgent Courses	117	1,534	7.6%	10.6%	9.5%	9.0%
% of FP17s Relating to Free Repair or Replacements	26	1,534	1.7%	0.6%	0.7%	0.8%
% of FP17s Relating to Continuations	7	1,534	0.5%	0.8%	1.0%	1.1%
% of Patients satisfied with the dentistry they have received	1	1	N/A	90.9%	92.1%	91.5%
% of Patients satisfied with the time they had to wait for an appointment	1	1	N/A	87.9%	88.3%	87.9%

^{*} This is based on patients treated on this contract for their most recent course of treatment.
Figures in italics indicate the base number of FP17s or Patient Questionnaire responses are less than 100. N/A is shown where the base number of responses is less than 10 during the period. % is calculated as Quantity/Base number*100



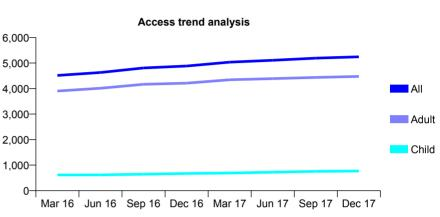
Q67 - Vital Signs At a Glance Contract Report for 127094/0001 - December 2017

Name or company name	Bute House Dental Surgery
Contract type name	GDS Contract
Purpose of contract	General
Contract start date	01/08/2014
Contract end date	

17/18 Contracted general activity (UDA)	15,312
Carry forward general activity (UDA)	153
17/18 Contracted orthodontic activity (UOA)	0
Carry forward orthodontic activity (UOA)	0
Baseline contract value	£344,199.21

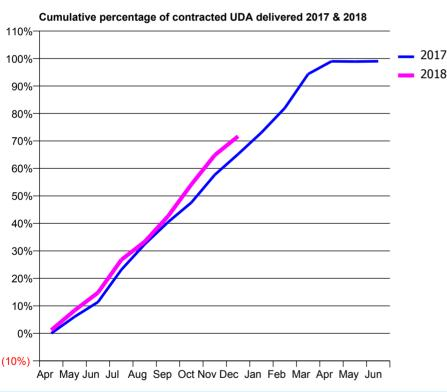
ACCESS*





2017

ACTIVITY



Adjusted Scheduled Act	tivity (UDA)
2017	2018
-2	183
925	1,278
1,745	2,267
3,541	4,096
4,963	5,109
6,197	6,528
7,289	8,297
8,832	9,928
9,983	10,978
11,188	
12,548	
14,444	
15,154	
15,138	
15,158	
	2017 -2 925 1,745 3,541 4,963 6,197 7,289 8,832 9,983 11,188 12,548 14,444 15,154 15,138

40712111						
	Quantity	Base Number	Contract	AT	Region	England
% of FP17s for the same patient ID Re-attending within 3 months - Children	40	881	4.5%	11.7%	11.5%	12.0%
% of FP17s for the same patient ID Re-attending within 3 months - Adults	802	5,321	15.1%	16.5%	15.8%	15.9%
% of FP17s for the same patient ID Re-attending between 3 & 9 months - Children	502	881	57.0%	55.4%	60.5%	58.0%
% of FP17s for the same patient ID Re-attending between 3 & 9 months - Adults	3,232	5,321	60.7%	48.6%	51.8%	50.5%
% of FP17s for Band 1 Urgent Courses	365	5,454	6.7%	10.6%	9.5%	9.0%
% of FP17s Relating to Free Repair or Replacements	44	5,454	0.8%	0.6%	0.7%	0.8%
% of FP17s Relating to Continuations	23	5,454	0.4%	0.8%	1.0%	1.1%
% of Patients satisfied with the dentistry they have received	15	15	100.0%	90.9%	92.1%	91.5%
% of Patients satisfied with the time they had to wait for an appointment	13	15	86.7%	87.9%	88.3%	87.9%

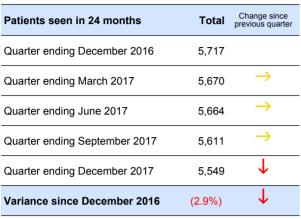


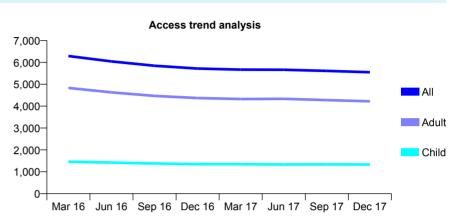
Q67 - Vital Signs At a Glance Contract Report for 138851/0001 - December 2017

Name or company name	Longford Dental Centre
Contract type name	GDS Contract
Purpose of contract	General
Contract start date	01/07/2009
Contract end date	

17/18 Contracted general activity (UDA)	15,628
Carry forward general activity (UDA)	0
17/18 Contracted orthodontic activity (UOA)	0
Carry forward orthodontic activity (UOA)	0
Baseline contract value	£432,930.70

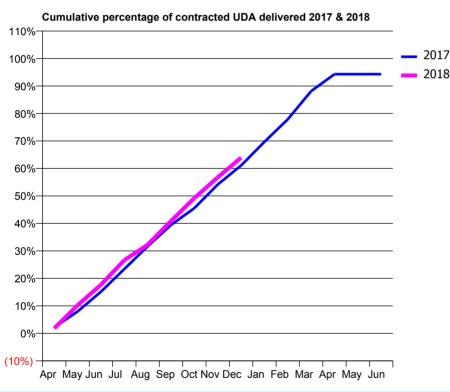
ACCESS*





2017

ACTIVITY



	Adjusted Scheduled Acti	ivity (UDA)
Month	2017	2018
April	345	288
May	1,247	1,603
June	2,370	2,766
July	3,659	4,166
August	4,946	5,043
September	6,163	6,391
October	7,119	7,694
November	8,463	8,873
December	9,545	9,986
January	10,891	
February	12,173	
March	13,772	
April	14,736	
May	14,736	
June	14,736	

40712111						
	Quantity	Base Number	Contract	AT	Region	England
% of FP17s for the same patient ID Re-attending within 3 months - Children	62	1,076	5.8%	11.7%	11.5%	12.0%
% of FP17s for the same patient ID Re-attending within 3 months - Adults	549	3,290	16.7%	16.5%	15.8%	15.9%
% of FP17s for the same patient ID Re-attending between 3 & 9 months - Children	387	1,076	36.0%	55.4%	60.5%	58.0%
% of FP17s for the same patient ID Re-attending between 3 & 9 months - Adults	822	3,290	25.0%	48.6%	51.8%	50.5%
% of FP17s for Band 1 Urgent Courses	419	4,057	10.3%	10.6%	9.5%	9.0%
% of FP17s Relating to Free Repair or Replacements	81	4,057	2.0%	0.6%	0.7%	0.8%
% of FP17s Relating to Continuations	76	4,057	1.9%	0.8%	1.0%	1.1%
% of Patients satisfied with the dentistry they have received	5	6	N/A	90.9%	92.1%	91.5%
% of Patients satisfied with the time they had to wait for an appointment	5	6	N/A	87.9%	88.3%	87.9%



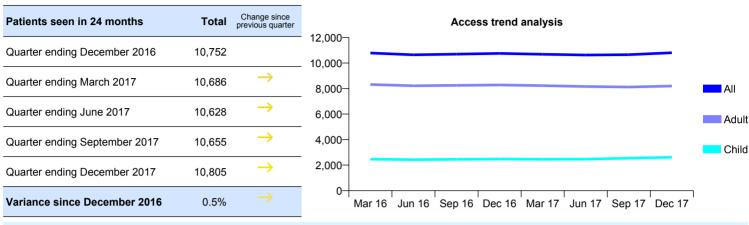
Child

Q67 - Vital Signs At a Glance Contract Report for 141836/0001 - December 2017

Name or company name	Senacre Lodge Dental Practice
Contract type name	GDS Contract
Purpose of contract	General
Contract start date	01/03/2013
Contract end date	

17/18 Contracted general activity (UDA)	27,844
Carry forward general activity (UDA)	0
17/18 Contracted orthodontic activity (UOA)	0
Carry forward orthodontic activity (UOA)	0
Baseline contract value	£688,557.86

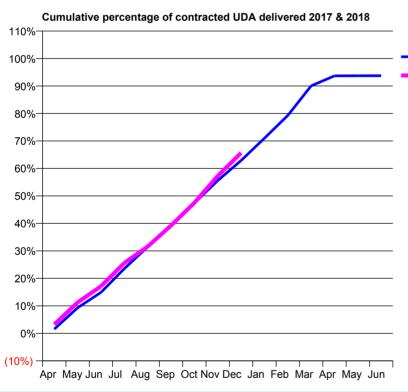
ACCESS*



2017

2018

ACTIVITY



	Adjusted Scheduled A	ctivity (UDA)
Month	2017	2018
April	432	906
May	2,592	3,138
June	4,153	4,771
July	6,555	7,129
August	8,759	8,793
September	10,883	10,922
October	13,190	13,223
November	15,480	15,950
December	17,513	18,287
January	19,764	
February	22,070	_
March	25,073	
April	26,084	
May	26,094	
June	26,096	

4071211						
	Quantity	Base Number	Contract	AT	Region	England
% of FP17s for the same patient ID Re-attending within 3 months - Children	185	3,109	6.0%	11.7%	11.5%	12.0%
% of FP17s for the same patient ID Re-attending within 3 months - Adults	1,292	9,251	14.0%	16.5%	15.8%	15.9%
% of FP17s for the same patient ID Re-attending between 3 & 9 months - Children	2,019	3,109	64.9%	55.4%	60.5%	58.0%
% of FP17s for the same patient ID Re-attending between 3 & 9 months - Adults	5,099	9,251	55.1%	48.6%	51.8%	50.5%
% of FP17s for Band 1 Urgent Courses	1,102	11,137	9.9%	10.6%	9.5%	9.0%
% of FP17s Relating to Free Repair or Replacements	88	11,137	0.8%	0.6%	0.7%	0.8%
% of FP17s Relating to Continuations	60	11,137	0.5%	0.8%	1.0%	1.1%
% of Patients satisfied with the dentistry they have received	15	15	100.0%	90.9%	92.1%	91.5%
% of Patients satisfied with the time they had to wait for an appointment	15	15	100.0%	87.9%	88.3%	87.9%

^{*} This is based on patients treated on this contract for their most recent course of treatment.
Figures in italics indicate the base number of FP17s or Patient Questionnaire responses are less than 100. N/A is shown where the base number of responses is less than 10 during the period. % is calculated as Quantity/Base number*100



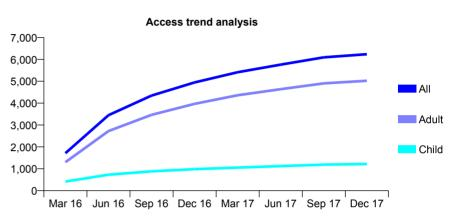
Q67 - Vital Signs At a Glance Contract Report for 141984/0002 - December 2017

Name or company name	Bank House Dental Practice Partnership
Contract type name	GDS Contract
Purpose of contract	General
Contract start date	01/12/2015
Contract end date	

17/18 Contracted general activity (UDA)	17,369
Carry forward general activity (UDA)	68
17/18 Contracted orthodontic activity (UOA)	0
Carry forward orthodontic activity (UOA)	0
Baseline contract value	£538,050.19

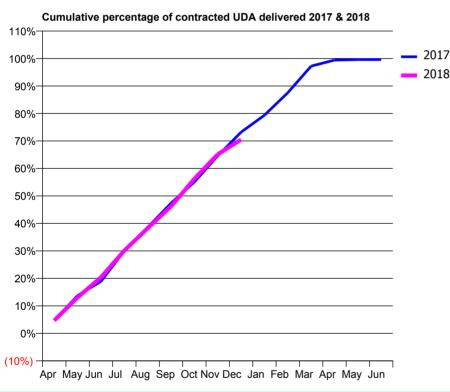
ACCESS*

Patients seen in 24 months	Total	Change since previous quarter
Quarter ending December 2016	4,946	
Quarter ending March 2017	5,411	↑
Quarter ending June 2017	5,761	1
Quarter ending September 2017	6,093	1
Quarter ending December 2017	6,237	1
Variance since December 2016	26.1%	↑



2017

ACTIVITY



	Adjusted Scheduled Act	ivity (UDA)
Month	2017	2018
April	817	810
May	2,387	2,276
June	3,282	3,544
July	5,212	5,230
August	6,706	6,644
September	8,224	8,021
October	9,566	9,766
November	11,217	11,317
December	12,713	12,244
January	13,787	
February	15,207	
March	16,887	
April	17,265	
May	17,300	
June	17,301	

40712111						
	Quantity	Base Number	Contract	AT	Region	England
% of FP17s for the same patient ID Re-attending within 3 months - Children	76	1,317	5.8%	11.7%	11.5%	12.0%
% of FP17s for the same patient ID Re-attending within 3 months - Adults	627	5,313	11.8%	16.5%	15.8%	15.9%
% of FP17s for the same patient ID Re-attending between 3 & 9 months - Children	781	1,317	59.3%	55.4%	60.5%	58.0%
% of FP17s for the same patient ID Re-attending between 3 & 9 months - Adults	2,810	5,313	52.9%	48.6%	51.8%	50.5%
% of FP17s for Band 1 Urgent Courses	599	6,412	9.3%	10.6%	9.5%	9.0%
% of FP17s Relating to Free Repair or Replacements	15	6,412	0.2%	0.6%	0.7%	0.8%
% of FP17s Relating to Continuations	82	6,412	1.3%	0.8%	1.0%	1.1%
% of Patients satisfied with the dentistry they have received	9	11	81.8%	90.9%	92.1%	91.5%
% of Patients satisfied with the time they had to wait for an appointment	8	11	72.7%	87.9%	88.3%	87.9%

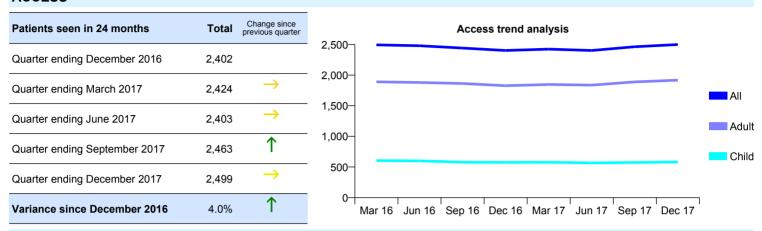


Q67 - Vital Signs At a Glance Contract Report for 143715/0001 - December 2017

Name or company name	Dr G Biant Ltd
Contract type name	GDS Contract
Purpose of contract	General
Contract start date	01/11/2010
Contract end date	

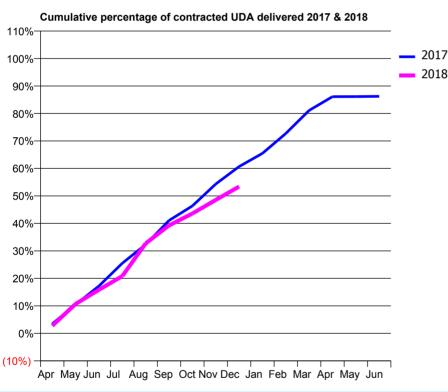
17/18 Contracted general activity (UDA)	7,515
Carry forward general activity (UDA)	0
17/18 Contracted orthodontic activity (UOA)	0
Carry forward orthodontic activity (UOA)	0
Baseline contract value	£216,471.62

ACCESS*



2017

ACTIVITY



	Adjusted Scheduled Acti	ivity (UDA)
Month	2017	2018
April	261	206
May	789	805
June	1,296	1,192
July	1,917	1,566
August	2,429	2,459
September	3,087	2,950
October	3,484	3,277
November	4,082	3,648
December	4,561	4,012
January	4,921	
February	5,464	_
March	6,096	
April	6,471	
May	6,473	
June	6,481	

4071211						
	Quantity	Base Number	Contract	AT	Region	England
% of FP17s for the same patient ID Re-attending within 3 months - Children	44	579	7.6%	11.7%	11.5%	12.0%
% of FP17s for the same patient ID Re-attending within 3 months - Adults	227	1,826	12.4%	16.5%	15.8%	15.9%
% of FP17s for the same patient ID Re-attending between 3 & 9 months - Children	323	579	55.8%	55.4%	60.5%	58.0%
% of FP17s for the same patient ID Re-attending between 3 & 9 months - Adults	958	1,826	52.5%	48.6%	51.8%	50.5%
% of FP17s for Band 1 Urgent Courses	182	2,072	8.8%	10.6%	9.5%	9.0%
% of FP17s Relating to Free Repair or Replacements	4	2,072	0.2%	0.6%	0.7%	0.8%
% of FP17s Relating to Continuations	3	2,072	0.1%	0.8%	1.0%	1.1%
% of Patients satisfied with the dentistry they have received	4	5	N/A	90.9%	92.1%	91.5%
% of Patients satisfied with the time they had to wait for an appointment	4	5	N/A	87.9%	88.3%	87.9%

^{*} This is based on patients treated on this contract for their most recent course of treatment.
Figures in italics indicate the base number of FP17s or Patient Questionnaire responses are less than 100. N/A is shown where the base number of responses is less than 10 during the period. % is calculated as Quantity/Base number*100



Adult

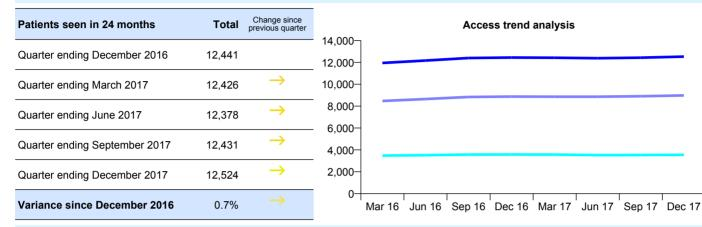
Child

Q67 - Vital Signs At a Glance Contract Report for 145580/0001 - December 2017

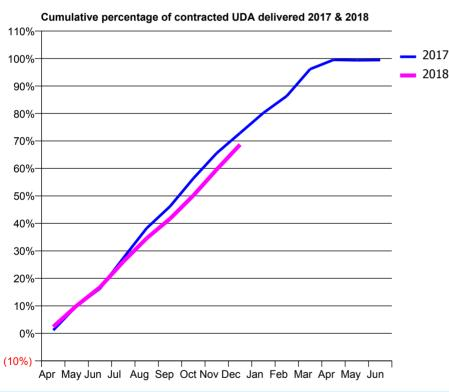
Name or company name	Oradent Kent Ltd
Contract type name	GDS Contract
Purpose of contract	General
Contract start date	01/04/2008
Contract end date	

17/18 Contracted general activity (UDA)	34,556
Carry forward general activity (UDA)	193
17/18 Contracted orthodontic activity (UOA)	0
Carry forward orthodontic activity (UOA)	0
Baseline contract value	£783,215.62

ACCESS*



ACTIVITY



	Adjusted Scheduled A	ctivity (UDA)
Month	2017	2018
April	397	834
May	3,449	3,478
June	5,625	5,798
July	9,473	9,019
August	13,223	11,950
September	15,958	14,407
October	19,485	17,340
November	22,665	20,608
December	25,186	23,727
January	27,722	
February	29,838	
March	33,217	
April	34,386	
May	34,332	
June	34,363	

QUALITY

Q0/12.1.						
	Quantity	Base Number	Contract	AT	Region	England
% of FP17s for the same patient ID Re-attending within 3 months - Children	379	4,155	9.1%	11.7%	11.5%	12.0%
% of FP17s for the same patient ID Re-attending within 3 months - Adults	1,052	8,672	12.1%	16.5%	15.8%	15.9%
% of FP17s for the same patient ID Re-attending between 3 & 9 months - Children	2,556	4,155	61.5%	55.4%	60.5%	58.0%
% of FP17s for the same patient ID Re-attending between 3 & 9 months - Adults	4,585	8,672	52.9%	48.6%	51.8%	50.5%
% of FP17s for Band 1 Urgent Courses	916	12,239	7.5%	10.6%	9.5%	9.0%
% of FP17s Relating to Free Repair or Replacements	81	12,239	0.7%	0.6%	0.7%	0.8%
% of FP17s Relating to Continuations	24	12,239	0.2%	0.8%	1.0%	1.1%
% of Patients satisfied with the dentistry they have received	20	21	95.2%	90.9%	92.1%	91.5%
% of Patients satisfied with the time they had to wait for an appointment	19	21	90.5%	87.9%	88.3%	87.9%

2017

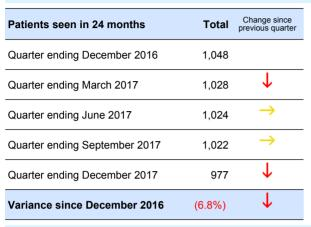


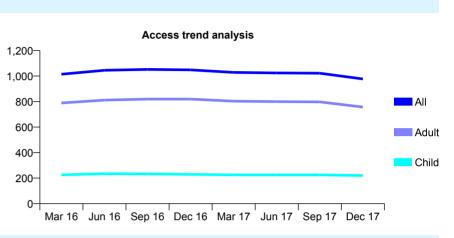
Q67 - Vital Signs At a Glance Contract Report for 145580/0002 - December 2017

Name or company name	Oradent Kent Ltd
Contract type name	GDS Contract
Purpose of contract	General
Contract start date	01/04/2008
Contract end date	

17/18 Contracted general activity (UDA)	3,354
Carry forward general activity (UDA)	46
17/18 Contracted orthodontic activity (UOA)	0
Carry forward orthodontic activity (UOA)	0
Baseline contract value	£80,946.49

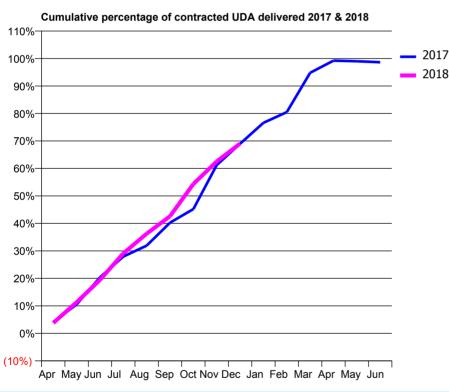
ACCESS*





2017

ACTIVITY



Adjusted Scheduled Activity (UDA)				
Month	2017	2018		
April	139	126		
May	353	380		
June	683	652		
July	937	977		
August	1,071	1,216		
September	1,350	1,430		
October	1,516	1,823		
November	2,054	2,098		
December	2,314	2,316		
January	2,569			
February	2,699	_		
March	3,180			
April	3,328			
May	3,320			
June	3,308			

Q0/12/11						
	Quantity	Base Number	Contract	AT	Region	England
% of FP17s for the same patient ID Re-attending within 3 months - Children	11	198	5.6%	11.7%	11.5%	12.0%
% of FP17s for the same patient ID Re-attending within 3 months - Adults	50	645	7.8%	16.5%	15.8%	15.9%
% of FP17s for the same patient ID Re-attending between 3 & 9 months - Children	51	198	25.8%	55.4%	60.5%	58.0%
% of FP17s for the same patient ID Re-attending between 3 & 9 months - Adults	189	645	29.3%	48.6%	51.8%	50.5%
% of FP17s for Band 1 Urgent Courses	43	791	5.4%	10.6%	9.5%	9.0%
% of FP17s Relating to Free Repair or Replacements	0	791	0.0%	0.6%	0.7%	0.8%
% of FP17s Relating to Continuations	2	791	0.3%	0.8%	1.0%	1.1%
% of Patients satisfied with the dentistry they have received	5	5	N/A	90.9%	92.1%	91.5%
% of Patients satisfied with the time they had to wait for an appointment	5	5	N/A	87.9%	88.3%	87.9%



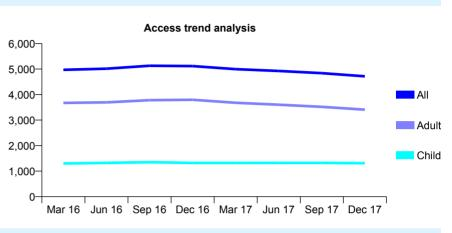
Q67 - Vital Signs At a Glance Contract Report for 146633/0001 - December 2017

Name or company name	South England Dental Practice Partnership
Contract type name	GDS Contract
Purpose of contract	General
Contract start date	01/09/2013
Contract end date	

17/18 Contracted general activity (UDA)	12,500
Carry forward general activity (UDA)	-93
17/18 Contracted orthodontic activity (UOA)	0
Carry forward orthodontic activity (UOA)	0
Baseline contract value	£360,668.32

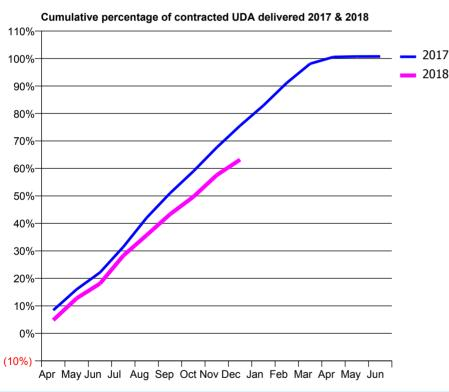
ACCESS*





2017

ACTIVITY



Adjusted Scheduled Activity (UDA)				
Month	2017	2018		
April	1,051	601		
May	2,002	1,593		
June	2,767	2,265		
July	3,932	3,537		
August	5,259	4,466		
September	6,375	5,416		
October	7,370	6,210		
November	8,453	7,196		
December	9,445	7,901		
January	10,362			
February	11,393			
March	12,262			
April	12,569			
May	12,589			
June	12,592			

COALITI						
	Quantity	Base Number	Contract	AT	Region	England
% of FP17s for the same patient ID Re-attending within 3 months - Children	56	1,060	5.3%	11.7%	11.5%	12.0%
% of FP17s for the same patient ID Re-attending within 3 months - Adults	285	2,641	10.8%	16.5%	15.8%	15.9%
% of FP17s for the same patient ID Re-attending between 3 & 9 months - Children	423	1,060	39.9%	55.4%	60.5%	58.0%
% of FP17s for the same patient ID Re-attending between 3 & 9 months - Adults	916	2,641	34.7%	48.6%	51.8%	50.5%
% of FP17s for Band 1 Urgent Courses	408	3,544	11.5%	10.6%	9.5%	9.0%
% of FP17s Relating to Free Repair or Replacements	14	3,544	0.4%	0.6%	0.7%	0.8%
% of FP17s Relating to Continuations	35	3,544	1.0%	0.8%	1.0%	1.1%
% of Patients satisfied with the dentistry they have received	11	12	91.7%	90.9%	92.1%	91.5%
% of Patients satisfied with the time they had to wait for an appointment	11	12	91.7%	87.9%	88.3%	87.9%

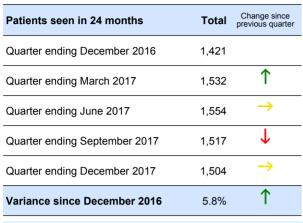


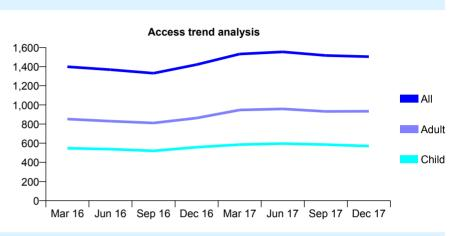
Q67 - Vital Signs At a Glance Contract Report for 146749/0001 - December 2017

Name or company name	Patiali Limited
Contract type name	GDS Contract
Purpose of contract	General
Contract start date	01/05/2011
Contract end date	

17/18 Contracted general activity (UDA)	4,395
Carry forward general activity (UDA)	4
17/18 Contracted orthodontic activity (UOA)	0
Carry forward orthodontic activity (UOA)	0
Baseline contract value	£110,216.39

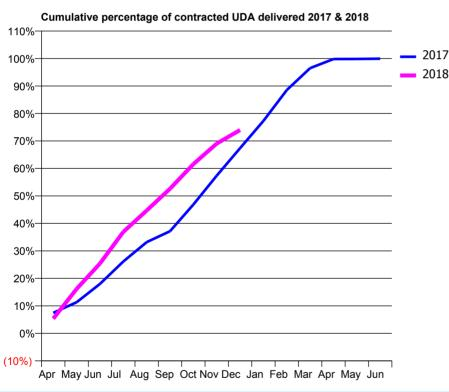
ACCESS*





2017

ACTIVITY



Adjusted Scheduled Act	ivity (UDA)
2017	2018
328	235
498	711
790	1,117
1,150	1,622
1,458	1,964
1,634	2,313
2,060	2,707
2,522	3,035
2,962	3,251
3,397	
3,891	
4,241	
4,386	
4,387	
4,391	
	2017 328 498 790 1,150 1,458 1,634 2,060 2,522 2,962 3,397 3,891 4,241 4,386 4,387

Q07.2.1 .						
	Quantity	Base Number	Contract	AT	Region	England
% of FP17s for the same patient ID Re-attending within 3 months - Children	64	601	10.6%	11.7%	11.5%	12.0%
% of FP17s for the same patient ID Re-attending within 3 months - Adults	185	991	18.7%	16.5%	15.8%	15.9%
% of FP17s for the same patient ID Re-attending between 3 & 9 months - Children	345	601	57.4%	55.4%	60.5%	58.0%
% of FP17s for the same patient ID Re-attending between 3 & 9 months - Adults	482	991	48.6%	48.6%	51.8%	50.5%
% of FP17s for Band 1 Urgent Courses	181	1,517	11.9%	10.6%	9.5%	9.0%
% of FP17s Relating to Free Repair or Replacements	13	1,517	0.9%	0.6%	0.7%	0.8%
% of FP17s Relating to Continuations	1	1,517	0.1%	0.8%	1.0%	1.1%
% of Patients satisfied with the dentistry they have received	3	3	N/A	90.9%	92.1%	91.5%
% of Patients satisfied with the time they had to wait for an appointment	2	3	N/A	87.9%	88.3%	87.9%

^{*} This is based on patients treated on this contract for their most recent course of treatment.
Figures in italics indicate the base number of FP17s or Patient Questionnaire responses are less than 100. N/A is shown where the base number of responses is less than 10 during the period. % is calculated as Quantity/Base number*100

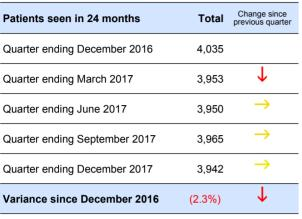


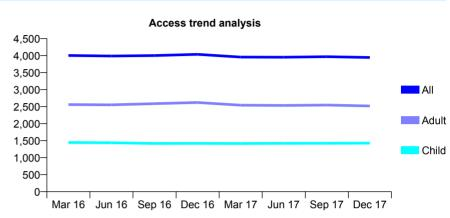
Q67 - Vital Signs At a Glance Contract Report for 146749/0002 - December 2017

Name or company name	Patiali Limited
Contract type name	GDS Contract
Purpose of contract	General
Contract start date	01/05/2011
Contract end date	

17/18 Contracted general activity (UDA)	9,536
Carry forward general activity (UDA)	-5
17/18 Contracted orthodontic activity (UOA)	0
Carry forward orthodontic activity (UOA)	0
Baseline contract value	£249.828.38

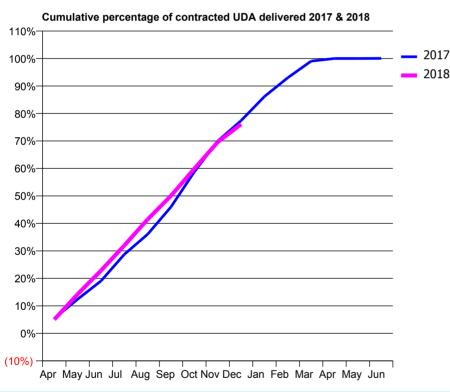
ACCESS*





2017

ACTIVITY



Adjusted Scheduled Acti	vity (UDA)
2017	2018
518	480
1,184	1,360
1,819	2,176
2,741	3,052
3,440	3,955
4,388	4,775
5,606	5,717
6,673	6,636
7,380	7,255
8,215	
8,869	
9,445	
9,534	
9,534	
9,540	
	2017 518 1,184 1,819 2,741 3,440 4,388 5,606 6,673 7,380 8,215 8,869 9,445 9,534 9,534

40 7 (201)						
	Quantity	Base Number	Contract	AT	Region	England
% of FP17s for the same patient ID Re-attending within 3 months - Children	155	1,633	9.5%	11.7%	11.5%	12.0%
% of FP17s for the same patient ID Re-attending within 3 months - Adults	437	2,668	16.4%	16.5%	15.8%	15.9%
% of FP17s for the same patient ID Re-attending between 3 & 9 months - Children	989	1,633	60.6%	55.4%	60.5%	58.0%
% of FP17s for the same patient ID Re-attending between 3 & 9 months - Adults	1,357	2,668	50.9%	48.6%	51.8%	50.5%
% of FP17s for Band 1 Urgent Courses	387	3,566	10.9%	10.6%	9.5%	9.0%
% of FP17s Relating to Free Repair or Replacements	35	3,566	1.0%	0.6%	0.7%	0.8%
% of FP17s Relating to Continuations	4	3,566	0.1%	0.8%	1.0%	1.1%
% of Patients satisfied with the dentistry they have received	4	6	N/A	90.9%	92.1%	91.5%
% of Patients satisfied with the time they had to wait for an appointment	6	6	N/A	87.9%	88.3%	87.9%

^{*} This is based on patients treated on this contract for their most recent course of treatment.

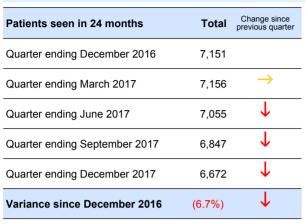


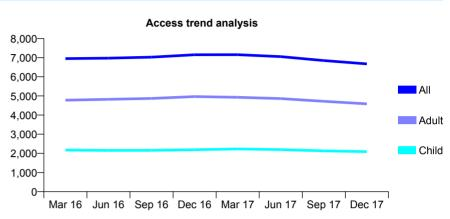
Q67 - Vital Signs At a Glance Contract Report for 148628/0001 - December 2017

Name or company name	Gravesend Dental Surgery
Contract type name	GDS Contract
Purpose of contract	General
Contract start date	15/02/2014
Contract end date	

17/18 Contracted general activity (UDA)	18,214
Carry forward general activity (UDA)	-360
17/18 Contracted orthodontic activity (UOA)	0
Carry forward orthodontic activity (UOA)	0
Baseline contract value	£514,513.15

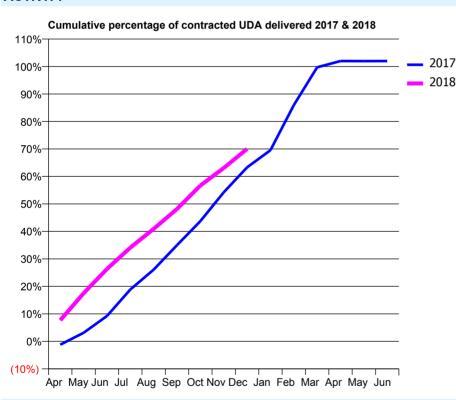
ACCESS*





2017

ACTIVITY



	Adjusted Scheduled Acti	vity (UDA)
Month	2017	2018
April	-223	1,399
May	566	3,188
June	1,683	4,798
July	3,435	6,212
August	4,754	7,452
September	6,376	8,774
October	7,965	10,326
November	9,877	11,487
December	11,529	12,756
January	12,665	
February	15,653	
March	18,159	
April	18,574	
May	18,573	
June	18,574	

QUALITY

Q0/12/11						
	Quantity	Base Number	Contract	AT	Region	England
% of FP17s for the same patient ID Re-attending within 3 months - Children	142	2,106	6.7%	11.7%	11.5%	12.0%
% of FP17s for the same patient ID Re-attending within 3 months - Adults	347	3,740	9.3%	16.5%	15.8%	15.9%
% of FP17s for the same patient ID Re-attending between 3 & 9 months - Children	1,090	2,106	51.8%	55.4%	60.5%	58.0%
% of FP17s for the same patient ID Re-attending between 3 & 9 months - Adults	1,923	3,740	51.4%	48.6%	51.8%	50.5%
% of FP17s for Band 1 Urgent Courses	448	5,613	8.0%	10.6%	9.5%	9.0%
% of FP17s Relating to Free Repair or Replacements	18	5,613	0.3%	0.6%	0.7%	0.8%
% of FP17s Relating to Continuations	12	5,613	0.2%	0.8%	1.0%	1.1%
% of Patients satisfied with the dentistry they have received	8	11	72.7%	90.9%	92.1%	91.5%
% of Patients satisfied with the time they had to wait for an appointment	8	11	72.7%	87.9%	88.3%	87.9%

* This is based on patients treated on this contract for their most recent course of treatment.
Figures in italics indicate the base number of FP17s or Patient Questionnaire responses are less than 100. N/A is shown where the base number of responses is less than 10 during the period. % is calculated as Quantity/Base number*100



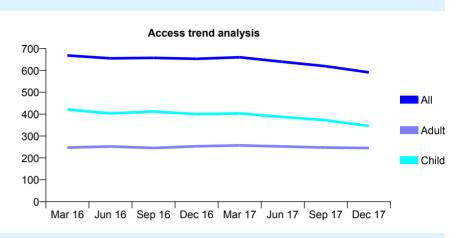
Q67 - Vital Signs At a Glance Contract Report for 149446/0001 - December 2017

Name or company name	Calverley Dental Practice
Contract type name	GDS Contract
Purpose of contract	General
Contract start date	01/08/2012
Contract end date	

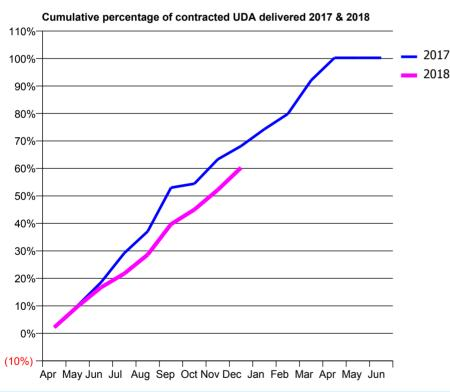
17/18 Contracted general activity (UDA)	1,200
Carry forward general activity (UDA)	-3
17/18 Contracted orthodontic activity (UOA)	0
Carry forward orthodontic activity (UOA)	0
Baseline contract value	£29,675.10

ACCESS*

Patients seen in 24 months	Total	Change since previous quarter
Quarter ending December 2016	653	
Quarter ending March 2017	660	\rightarrow
Quarter ending June 2017	639	1
Quarter ending September 2017	619	1
Quarter ending December 2017	591	1
Variance since December 2016	(9.5%)	\



ACTIVITY



	Adjusted Scheduled	Activity (UDA)
Month	2017	2018
April	26	26
May	121	117
June	222	201
July	350	261
August	445	344
September	636	477
October	653	540
November	760	626
December	818	724
January	891	
February	958	
March	1,105	
April	1,203	
May	1,203	
June	1,203	

Q0712111						
	Quantity	Base Number	Contract	AT	Region	England
% of FP17s for the same patient ID Re-attending within 3 months - Children	9	260	3.5%	11.7%	11.5%	12.0%
% of FP17s for the same patient ID Re-attending within 3 months - Adults	18	166	10.8%	16.5%	15.8%	15.9%
% of FP17s for the same patient ID Re-attending between 3 & 9 months - Children	70	260	26.9%	55.4%	60.5%	58.0%
% of FP17s for the same patient ID Re-attending between 3 & 9 months - Adults	54	166	32.5%	48.6%	51.8%	50.5%
% of FP17s for Band 1 Urgent Courses	13	400	3.3%	10.6%	9.5%	9.0%
% of FP17s Relating to Free Repair or Replacements	2	400	0.5%	0.6%	0.7%	0.8%
% of FP17s Relating to Continuations	2	400	0.5%	0.8%	1.0%	1.1%
% of Patients satisfied with the dentistry they have received	2	2	N/A	90.9%	92.1%	91.5%
% of Patients satisfied with the time they had to wait for an appointment	2	2	N/A	87.9%	88.3%	87.9%

^{*} This is based on patients treated on this contract for their most recent course of treatment.
Figures in italics indicate the base number of FP17s or Patient Questionnaire responses are less than 100. N/A is shown where the base number of responses is less than 10 during the period. % is calculated as Quantity/Base number*100

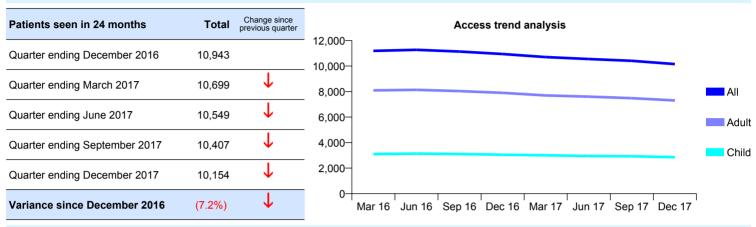


Q67 - Vital Signs At a Glance Contract Report for 152226/0001 - December 2017

Name or company name	Dentapol(Kent)Ltd
Contract type name	GDS Contract
Purpose of contract	General
Contract start date	02/02/2010
Contract end date	_

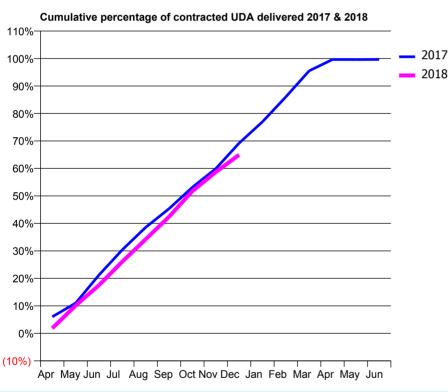
17/18 Contracted general activity (UDA)	32,000
Carry forward general activity (UDA)	112
17/18 Contracted orthodontic activity (UOA)	0
Carry forward orthodontic activity (UOA)	0
Baseline contract value	£704,915.19

ACCESS*



2017

ACTIVITY



	Adjusted Scheduled Ac	tivity (UDA)
Month	2017	2018
April	1,929	595
May	3,522	3,238
June	6,793	5,605
July	9,734	8,355
August	12,345	10,953
September	14,508	13,573
October	17,007	16,561
November	19,171	18,770
December	22,145	20,787
January	24,626	
February	27,524	
March	30,564	
April	31,884	
May	31,870	
June	31,888	

COALITI						
	Quantity	Base Number	Contract	AT	Region	England
% of FP17s for the same patient ID Re-attending within 3 months - Children	224	2,727	8.2%	11.7%	11.5%	12.0%
% of FP17s for the same patient ID Re-attending within 3 months - Adults	1,207	7,044	17.1%	16.5%	15.8%	15.9%
% of FP17s for the same patient ID Re-attending between 3 & 9 months - Children	1,502	2,727	55.1%	55.4%	60.5%	58.0%
% of FP17s for the same patient ID Re-attending between 3 & 9 months - Adults	3,285	7,044	46.6%	48.6%	51.8%	50.5%
% of FP17s for Band 1 Urgent Courses	1,579	9,202	17.2%	10.6%	9.5%	9.0%
% of FP17s Relating to Free Repair or Replacements	132	9,202	1.4%	0.6%	0.7%	0.8%
% of FP17s Relating to Continuations	73	9,202	0.8%	0.8%	1.0%	1.1%
% of Patients satisfied with the dentistry they have received	16	18	88.9%	90.9%	92.1%	91.5%
% of Patients satisfied with the time they had to wait for an appointment	16	18	88.9%	87.9%	88.3%	87.9%

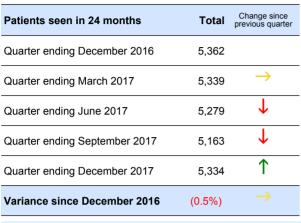


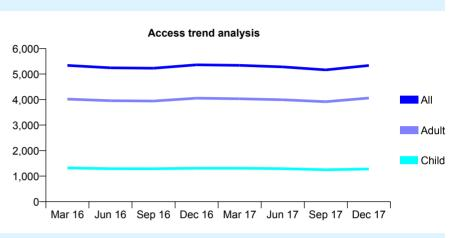
Q67 - Vital Signs At a Glance Contract Report for 152226/0002 - December 2017

Name or company name	Dentapol(Kent)Ltd
Contract type name	GDS Contract
Purpose of contract	General
Contract start date	04/01/2010
Contract end date	

17/18 Contracted general activity (UDA)	16,000
Carry forward general activity (UDA)	-107
17/18 Contracted orthodontic activity (UOA)	0
Carry forward orthodontic activity (UOA)	0
Baseline contract value	£358,490.84

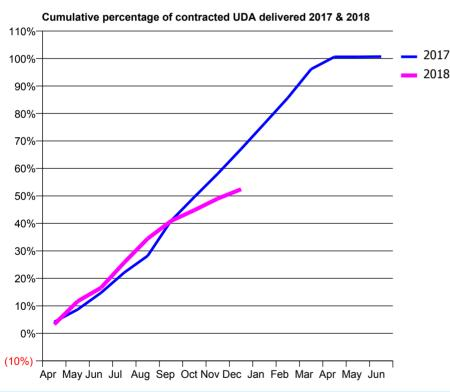
ACCESS*





2017

ACTIVITY



	Adjusted Scheduled Acti	ivity (UDA)
Month	2017	2018
April	666	527
May	1,388	1,865
June	2,357	2,653
July	3,542	4,130
August	4,514	5,514
September	6,552	6,540
October	7,939	7,174
November	9,294	7,845
December	10,728	8,390
January	12,211	
February	13,707	
March	15,382	
April	16,094	
May	16,096	
June	16,107	

Q0/12/11						
	Quantity	Base Number	Contract	AT	Region	England
% of FP17s for the same patient ID Re-attending within 3 months - Children	43	1,087	4.0%	11.7%	11.5%	12.0%
% of FP17s for the same patient ID Re-attending within 3 months - Adults	364	3,436	10.6%	16.5%	15.8%	15.9%
% of FP17s for the same patient ID Re-attending between 3 & 9 months - Children	785	1,087	72.2%	55.4%	60.5%	58.0%
% of FP17s for the same patient ID Re-attending between 3 & 9 months - Adults	2,028	3,436	59.0%	48.6%	51.8%	50.5%
% of FP17s for Band 1 Urgent Courses	462	4,218	11.0%	10.6%	9.5%	9.0%
% of FP17s Relating to Free Repair or Replacements	34	4,218	0.8%	0.6%	0.7%	0.8%
% of FP17s Relating to Continuations	16	4,218	0.4%	0.8%	1.0%	1.1%
% of Patients satisfied with the dentistry they have received	3	4	N/A	90.9%	92.1%	91.5%
% of Patients satisfied with the time they had to wait for an appointment	3	4	N/A	87.9%	88.3%	87.9%

^{*} This is based on patients treated on this contract for their most recent course of treatment.
Figures in italics indicate the base number of FP17s or Patient Questionnaire responses are less than 100. N/A is shown where the base number of responses is less than 10 during the period. % is calculated as Quantity/Base number*100



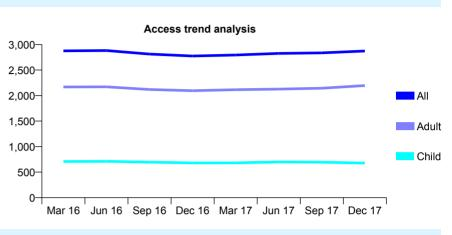
Q67 - Vital Signs At a Glance Contract Report for 153036/0001 - December 2017

Name or company name	Lydd Dental Care
Contract type name	GDS Contract
Purpose of contract	General
Contract start date	17/03/2014
Contract end date	

17/18 Contracted general activity (UDA)	10,202
Carry forward general activity (UDA)	-64
17/18 Contracted orthodontic activity (UOA)	0
Carry forward orthodontic activity (UOA)	0
Baseline contract value	£229,332.84

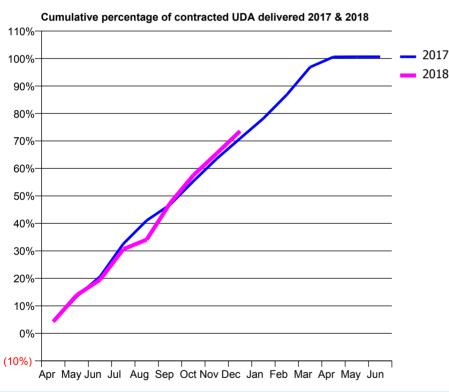
ACCESS*





2017

ACTIVITY



	Adjusted Scheduled Activ	vity (UDA)
Month	2017	2018
April	431	437
May	1,366	1,418
June	2,102	1,987
July	3,324	3,124
August	4,190	3,481
September	4,774	4,828
October	5,647	5,868
November	6,482	6,679
December	7,236	7,507
January	7,980	
February	8,857	_
March	9,881	
April	10,260	
May	10,265	
June	10,266	

Q0/12.1.						
	Quantity	Base Number	Contract	AT	Region	England
% of FP17s for the same patient ID Re-attending within 3 months - Children	61	827	7.4%	11.7%	11.5%	12.0%
% of FP17s for the same patient ID Re-attending within 3 months - Adults	332	2,609	12.7%	16.5%	15.8%	15.9%
% of FP17s for the same patient ID Re-attending between 3 & 9 months - Children	568	827	68.7%	55.4%	60.5%	58.0%
% of FP17s for the same patient ID Re-attending between 3 & 9 months - Adults	1,650	2,609	63.2%	48.6%	51.8%	50.5%
% of FP17s for Band 1 Urgent Courses	252	3,216	7.8%	10.6%	9.5%	9.0%
% of FP17s Relating to Free Repair or Replacements	27	3,216	0.8%	0.6%	0.7%	0.8%
% of FP17s Relating to Continuations	13	3,216	0.4%	0.8%	1.0%	1.1%
% of Patients satisfied with the dentistry they have received	7	7	N/A	90.9%	92.1%	91.5%
% of Patients satisfied with the time they had to wait for an appointment	7	7	N/A	87.9%	88.3%	87.9%

^{*} This is based on patients treated on this contract for their most recent course of treatment.
Figures in italics indicate the base number of FP17s or Patient Questionnaire responses are less than 100. N/A is shown where the base number of responses is less than 10 during the period. % is calculated as Quantity/Base number*100



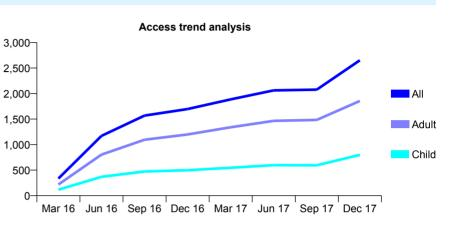
Q67 - Vital Signs At a Glance Contract Report for 153702/0001 - December 2017

Name or company name	MR R TRIVEDI
Contract type name	GDS Contract
Purpose of contract	General
Contract start date	31/01/2016
Contract end date	

17/18 Contracted general activity (UDA)	8,247
Carry forward general activity (UDA)	0
17/18 Contracted orthodontic activity (UOA)	0
Carry forward orthodontic activity (UOA)	0
Baseline contract value	£274,697.95

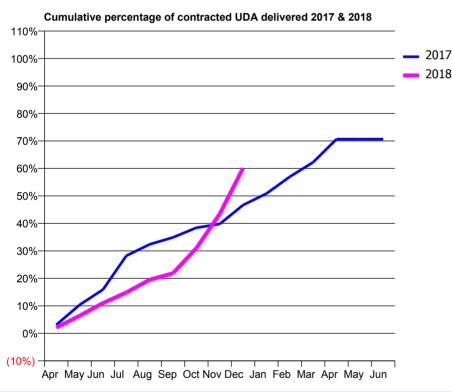
ACCESS*





2017

ACTIVITY



	Adjusted Scheduled Activ	ity (UDA)
Month	2017	2018
April	254	171
May	855	528
June	1,313	908
July	2,328	1,226
August	2,671	1,608
September	2,878	1,802
October	3,168	2,557
November	3,282	3,583
December	3,850	4,957
January	4,194	
February	4,697	_
March	5,135	
April	5,827	
May	5,827	
June	5,827	

Q0/12.1.						
	Quantity	Base Number	Contract	AT	Region	England
% of FP17s for the same patient ID Re-attending within 3 months - Children	51	912	5.6%	11.7%	11.5%	12.0%
% of FP17s for the same patient ID Re-attending within 3 months - Adults	270	2,042	13.2%	16.5%	15.8%	15.9%
% of FP17s for the same patient ID Re-attending between 3 & 9 months - Children	304	912	33.3%	55.4%	60.5%	58.0%
% of FP17s for the same patient ID Re-attending between 3 & 9 months - Adults	724	2,042	35.5%	48.6%	51.8%	50.5%
% of FP17s for Band 1 Urgent Courses	327	2,554	12.8%	10.6%	9.5%	9.0%
% of FP17s Relating to Free Repair or Replacements	9	2,554	0.4%	0.6%	0.7%	0.8%
% of FP17s Relating to Continuations	37	2,554	1.4%	0.8%	1.0%	1.1%
% of Patients satisfied with the dentistry they have received	4	5	N/A	90.9%	92.1%	91.5%
% of Patients satisfied with the time they had to wait for an appointment	1	5	N/A	87.9%	88.3%	87.9%

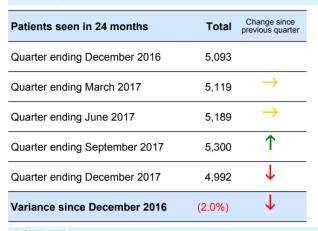


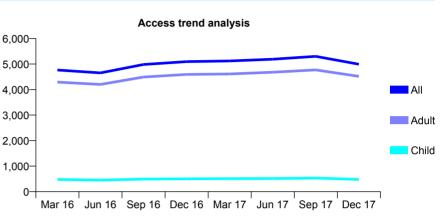
Q67 - Vital Signs At a Glance Contract Report for 154954/0004 - December 2017

Name or company name	Simon Collins
Contract type name	PDS Contract
Purpose of contract	General
Contract start date	01/12/2012
Contract end date	31/03/2019

17/18 Contracted general activity (UDA)	9,437
Carry forward general activity (UDA)	289
17/18 Contracted orthodontic activity (UOA)	0
Carry forward orthodontic activity (UOA)	0
Baseline contract value	£342,600.33

ACCESS*

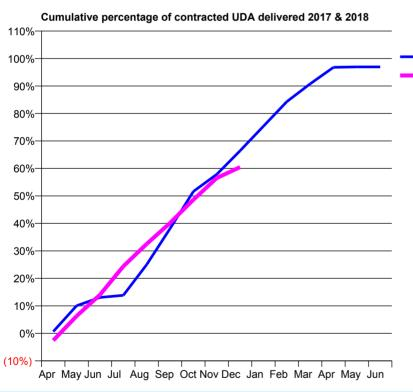




2017

2018

ACTIVITY



	Adjusted Scheduled Activ	ity (UDA)
Month	2017	2018
April	64	-245
May	950	594
June	1,234	1,325
July	1,307	2,302
August	2,361	3,070
September	3,596	3,790
October	4,872	4,588
November	5,459	5,331
December	6,268	5,708
January	7,113	
February	7,954	
March	8,566	
April	9,135	
May	9,148	
June	9,148	

Q0/12/11						
	Quantity	Base Number	Contract	AT	Region	England
% of FP17s for the same patient ID Re-attending within 3 months - Children	37	838	4.4%	11.7%	11.5%	12.0%
% of FP17s for the same patient ID Re-attending within 3 months - Adults	280	4,663	6.0%	16.5%	15.8%	15.9%
% of FP17s for the same patient ID Re-attending between 3 & 9 months - Children	10	838	1.2%	55.4%	60.5%	58.0%
% of FP17s for the same patient ID Re-attending between 3 & 9 months - Adults	115	4,663	2.5%	48.6%	51.8%	50.5%
% of FP17s for Band 1 Urgent Courses	4,958	5,015	98.9%	10.6%	9.5%	9.0%
% of FP17s Relating to Free Repair or Replacements	1	5,015	0.0%	0.6%	0.7%	0.8%
% of FP17s Relating to Continuations	0	5,015	0.0%	0.8%	1.0%	1.1%
% of Patients satisfied with the dentistry they have received	0	0	N/A	90.9%	92.1%	91.5%
% of Patients satisfied with the time they had to wait for an appointment	0	0	N/A	87.9%	88.3%	87.9%



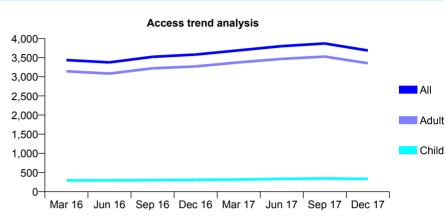
Q67 - Vital Signs At a Glance Contract Report for 154954/0005 - December 2017

Name or company name	Simon Collins
Contract type name	PDS Contract
Purpose of contract	General
Contract start date	01/12/2012
Contract end date	31/03/2019

17/18 Contracted general activity (UDA)	7,133
Carry forward general activity (UDA)	0
17/18 Contracted orthodontic activity (UOA)	0
Carry forward orthodontic activity (UOA)	0
Baseline contract value	£258,956.03

ACCESS*

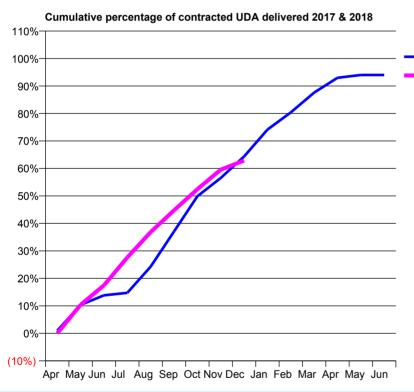




2017

2018

ACTIVITY



Adjusted Scheduled Act	tivity (UDA)
2017	2018
70	0
739	741
988	1,247
1,052	1,971
1,732	2,629
2,644	3,193
3,557	3,741
4,033	4,249
4,589	4,484
5,288	
5,733	
6,248	
6,632	
6,705	
6,705	
	2017 70 739 988 1,052 1,732 2,644 3,557 4,033 4,589 5,288 5,733 6,248 6,632 6,705

40712111						
	Quantity	Base Number	Contract	AT	Region	England
% of FP17s for the same patient ID Re-attending within 3 months - Children	24	542	4.4%	11.7%	11.5%	12.0%
% of FP17s for the same patient ID Re-attending within 3 months - Adults	385	3,584	10.7%	16.5%	15.8%	15.9%
% of FP17s for the same patient ID Re-attending between 3 & 9 months - Children	7	542	1.3%	55.4%	60.5%	58.0%
% of FP17s for the same patient ID Re-attending between 3 & 9 months - Adults	71	3,584	2.0%	48.6%	51.8%	50.5%
% of FP17s for Band 1 Urgent Courses	3,722	3,742	99.5%	10.6%	9.5%	9.0%
% of FP17s Relating to Free Repair or Replacements	0	3,742	0.0%	0.6%	0.7%	0.8%
% of FP17s Relating to Continuations	0	3,742	0.0%	0.8%	1.0%	1.1%
% of Patients satisfied with the dentistry they have received	2	3	N/A	90.9%	92.1%	91.5%
% of Patients satisfied with the time they had to wait for an appointment	3	3	N/A	87.9%	88.3%	87.9%

^{*} This is based on patients treated on this contract for their most recent course of treatment.
Figures in italics indicate the base number of FP17s or Patient Questionnaire responses are less than 100. N/A is shown where the base number of responses is less than 10 during the period. % is calculated as Quantity/Base number*100



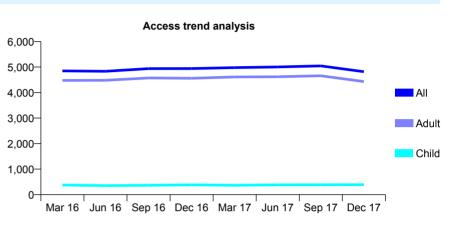
Q67 - Vital Signs At a Glance Contract Report for 154954/0006 - December 2017

Name or company name	Simon Collins
Contract type name	PDS Contract
Purpose of contract	General
Contract start date	01/12/2012
Contract end date	31/03/2019

17/18 Contracted general activity (UDA)	10,139
Carry forward general activity (UDA)	0
17/18 Contracted orthodontic activity (UOA)	0
Carry forward orthodontic activity (UOA)	0
Baseline contract value	£368,085.70

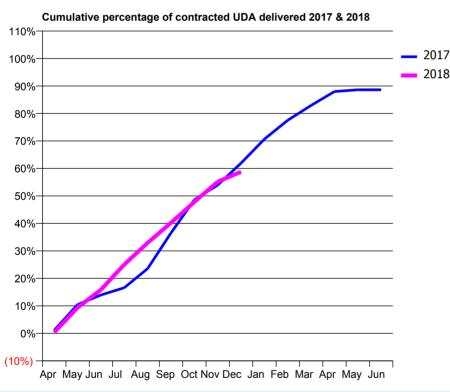
ACCESS*





2017

ACTIVITY



	Adjusted Scheduled Activity (UDA)		
Month	2017	2018	
April	118	35	
May	1,061	952	
June	1,417	1,611	
July	1,685	2,539	
August	2,390	3,340	
September	3,705	4,081	
October	4,927	4,848	
November	5,472	5,593	
December	6,279	5,961	
January	7,166		
February	7,863	_	
March	8,408		
April	8,920		
May	8,984		
June	8,984		

Q0/12/11						
	Quantity	Base Number	Contract	AT	Region	England
% of FP17s for the same patient ID Re-attending within 3 months - Children	23	681	3.4%	11.7%	11.5%	12.0%
% of FP17s for the same patient ID Re-attending within 3 months - Adults	213	4,790	4.4%	16.5%	15.8%	15.9%
% of FP17s for the same patient ID Re-attending between 3 & 9 months - Children	9	681	1.3%	55.4%	60.5%	58.0%
% of FP17s for the same patient ID Re-attending between 3 & 9 months - Adults	108	4,790	2.3%	48.6%	51.8%	50.5%
% of FP17s for Band 1 Urgent Courses	4,918	4,987	98.6%	10.6%	9.5%	9.0%
% of FP17s Relating to Free Repair or Replacements	2	4,987	0.0%	0.6%	0.7%	0.8%
% of FP17s Relating to Continuations	0	4,987	0.0%	0.8%	1.0%	1.1%
% of Patients satisfied with the dentistry they have received	2	2	N/A	90.9%	92.1%	91.5%
% of Patients satisfied with the time they had to wait for an appointment	2	2	N/A	87.9%	88.3%	87.9%

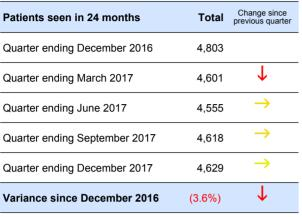


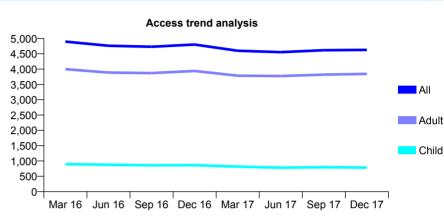
Q67 - Vital Signs At a Glance Contract Report for 156485/0001 - December 2017

Name or company name	Anele De Novo Dental Practice
Contract type name	GDS Contract
Purpose of contract	General
Contract start date	26/11/2013
Contract end date	

17/18 Contracted general activity (UDA)	13,786
Carry forward general activity (UDA)	0
17/18 Contracted orthodontic activity (UOA)	0
Carry forward orthodontic activity (UOA)	0
Baseline contract value	£381,569.62

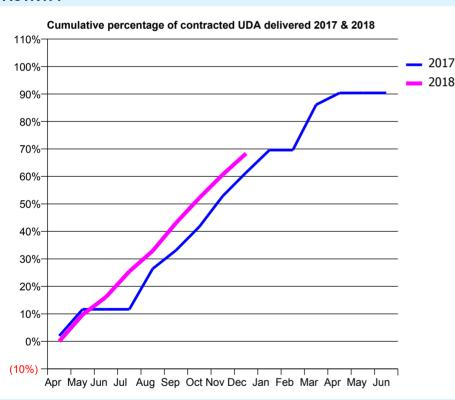
ACCESS*





2017

ACTIVITY



	Adjusted Scheduled Activity (UDA)		
Month	2017	2018	
April	276	0	
May	1,608	1,339	
June	1,608	2,224	
July	1,608	3,507	
August	3,641	4,538	
September	4,567	5,939	
October	5,753	7,198	
November	7,287	8,366	
December	8,466	9,423	
January	9,592		
February	9,592		
March	11,867		
April	12,458		
May	12,461		
June	12,461		

Q0/12/11						
	Quantity	Base Number	Contract	AT	Region	England
% of FP17s for the same patient ID Re-attending within 3 months - Children	53	791	6.7%	11.7%	11.5%	12.0%
% of FP17s for the same patient ID Re-attending within 3 months - Adults	608	4,368	13.9%	16.5%	15.8%	15.9%
% of FP17s for the same patient ID Re-attending between 3 & 9 months - Children	424	791	53.6%	55.4%	60.5%	58.0%
% of FP17s for the same patient ID Re-attending between 3 & 9 months - Adults	2,560	4,368	58.6%	48.6%	51.8%	50.5%
% of FP17s for Band 1 Urgent Courses	327	4,840	6.8%	10.6%	9.5%	9.0%
% of FP17s Relating to Free Repair or Replacements	57	4,840	1.2%	0.6%	0.7%	0.8%
% of FP17s Relating to Continuations	68	4,840	1.4%	0.8%	1.0%	1.1%
% of Patients satisfied with the dentistry they have received	11	13	84.6%	90.9%	92.1%	91.5%
% of Patients satisfied with the time they had to wait for an appointment	11	13	84.6%	87.9%	88.3%	87.9%

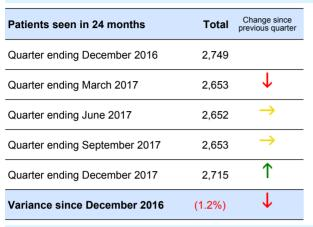


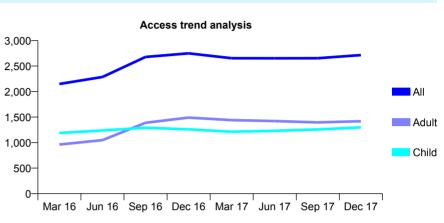
Q67 - Vital Signs At a Glance Contract Report for 157112/0001 - December 2017

Name or company name	Snodland Dental Care
Contract type name	GDS Contract
Purpose of contract	General
Contract start date	12/03/2014
Contract end date	

17/18 Contracted general activity (UDA)	6,044
Carry forward general activity (UDA)	36
17/18 Contracted orthodontic activity (UOA)	0
Carry forward orthodontic activity (UOA)	0
Baseline contract value	£170,152.89

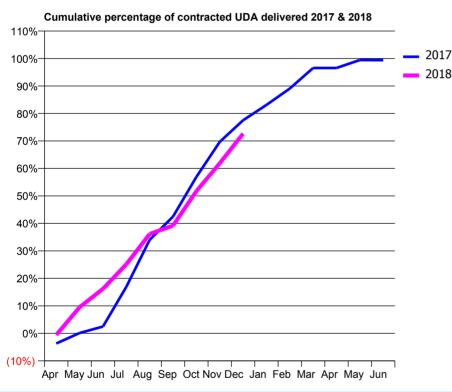
ACCESS*





2017

ACTIVITY



	Adjusted Scheduled Act	ivity (UDA)
Month	2017	2018
April	-224	-36
May	9	576
June	150	979
July	1,023	1,519
August	2,056	2,186
September	2,567	2,368
October	3,440	3,128
November	4,210	3,739
December	4,686	4,390
January	5,023	
February	5,384	_
March	5,835	
April	5,835	
May	6,009	
June	6,007	

	Quantity	Base Number	Contract	AT	Region	England
% of FP17s for the same patient ID Re-attending within 3 months - Children	37	1,025	3.6%	11.7%	11.5%	12.0%
% of FP17s for the same patient ID Re-attending within 3 months - Adults	109	776	14.0%	16.5%	15.8%	15.9%
% of FP17s for the same patient ID Re-attending between 3 & 9 months - Children	352	1,025	34.3%	55.4%	60.5%	58.0%
% of FP17s for the same patient ID Re-attending between 3 & 9 months - Adults	267	776	34.4%	48.6%	51.8%	50.5%
% of FP17s for Band 1 Urgent Courses	96	1,718	5.6%	10.6%	9.5%	9.0%
% of FP17s Relating to Free Repair or Replacements	0	1,718	0.0%	0.6%	0.7%	0.8%
% of FP17s Relating to Continuations	13	1,718	0.8%	0.8%	1.0%	1.1%
% of Patients satisfied with the dentistry they have received	2	2	N/A	90.9%	92.1%	91.5%
% of Patients satisfied with the time they had to wait for an appointment	2	2	N/A	87.9%	88.3%	87.9%



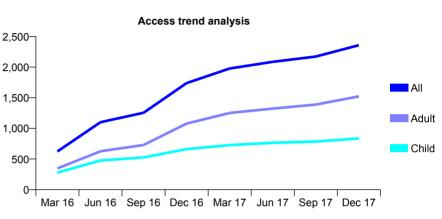
Q67 - Vital Signs At a Glance Contract Report for 157295/0001 - December 2017

Name or company name	Dental Beauty Partnership
Contract type name	GDS Contract
Purpose of contract	General
Contract start date	05/11/2015
Contract end date	

17/18 Contracted general activity (UDA)	8,704
Carry forward general activity (UDA)	-3
17/18 Contracted orthodontic activity (UOA)	0
Carry forward orthodontic activity (UOA)	0
Baseline contract value	£275,117.08

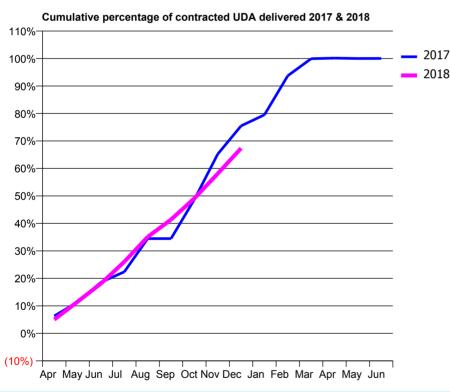
ACCESS*





2017

ACTIVITY



	Adjusted Scheduled Acti	vity (UDA)
Month	2017	2018
April	550	436
May	991	1,004
June	1,619	1,578
July	1,949	2,268
August	3,001	3,055
September	3,001	3,601
October	4,241	4,277
November	5,677	5,058
December	6,570	5,862
January	6,921	
February	8,159	
March	8,696	
April	8,715	
May	8,703	
June	8,706	

Q0/12/11						
	Quantity	Base Number	Contract	AT	Region	England
% of FP17s for the same patient ID Re-attending within 3 months - Children	83	665	12.5%	11.7%	11.5%	12.0%
% of FP17s for the same patient ID Re-attending within 3 months - Adults	253	1,096	23.1%	16.5%	15.8%	15.9%
% of FP17s for the same patient ID Re-attending between 3 & 9 months - Children	190	665	28.6%	55.4%	60.5%	58.0%
% of FP17s for the same patient ID Re-attending between 3 & 9 months - Adults	249	1,096	22.7%	48.6%	51.8%	50.5%
% of FP17s for Band 1 Urgent Courses	335	1,594	21.0%	10.6%	9.5%	9.0%
% of FP17s Relating to Free Repair or Replacements	0	1,594	0.0%	0.6%	0.7%	0.8%
% of FP17s Relating to Continuations	8	1,594	0.5%	0.8%	1.0%	1.1%
% of Patients satisfied with the dentistry they have received	3	4	N/A	90.9%	92.1%	91.5%
% of Patients satisfied with the time they had to wait for an appointment	2	4	N/A	87.9%	88.3%	87.9%



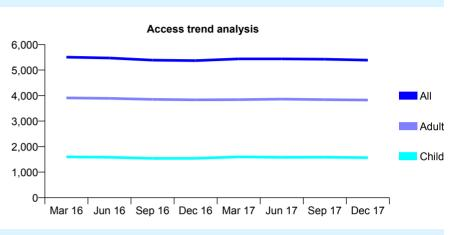
Q67 - Vital Signs At a Glance Contract Report for 159867/0001 - December 2017

Name or company name	Mr Ransley Morenas
Contract type name	GDS Contract
Purpose of contract	General
Contract start date	01/07/2012
Contract end date	

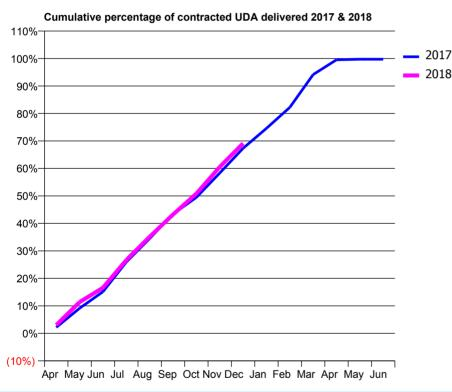
17/18 Contracted general activity (UDA)	14,090
Carry forward general activity (UDA)	39
17/18 Contracted orthodontic activity (UOA)	0
Carry forward orthodontic activity (UOA)	0
Baseline contract value	£381,943.54

ACCESS*





ACTIVITY



	Adjusted Scheduled Acti	vity (UDA)
Month	2017	2018
April	309	427
May	1,286	1,607
June	2,134	2,341
July	3,657	3,760
August	4,860	4,952
September	6,114	6,092
October	6,970	7,165
November	8,219	8,532
December	9,486	9,741
January	10,510	
February	11,582	
March	13,264	
April	14,025	
May	14,051	
June	14,051	

40712111						
	Quantity	Base Number	Contract	AT	Region	England
% of FP17s for the same patient ID Re-attending within 3 months - Children	122	1,900	6.4%	11.7%	11.5%	12.0%
% of FP17s for the same patient ID Re-attending within 3 months - Adults	660	4,172	15.8%	16.5%	15.8%	15.9%
% of FP17s for the same patient ID Re-attending between 3 & 9 months - Children	1,218	1,900	64.1%	55.4%	60.5%	58.0%
% of FP17s for the same patient ID Re-attending between 3 & 9 months - Adults	2,239	4,172	53.7%	48.6%	51.8%	50.5%
% of FP17s for Band 1 Urgent Courses	462	5,345	8.6%	10.6%	9.5%	9.0%
% of FP17s Relating to Free Repair or Replacements	56	5,345	1.0%	0.6%	0.7%	0.8%
% of FP17s Relating to Continuations	98	5,345	1.8%	0.8%	1.0%	1.1%
% of Patients satisfied with the dentistry they have received	7	7	N/A	90.9%	92.1%	91.5%
% of Patients satisfied with the time they had to wait for an appointment	7	7	N/A	87.9%	88.3%	87.9%

^{*} This is based on patients treated on this contract for their most recent course of treatment.
Figures in italics indicate the base number of FP17s or Patient Questionnaire responses are less than 100. N/A is shown where the base number of responses is less than 10 during the period. % is calculated as Quantity/Base number*100

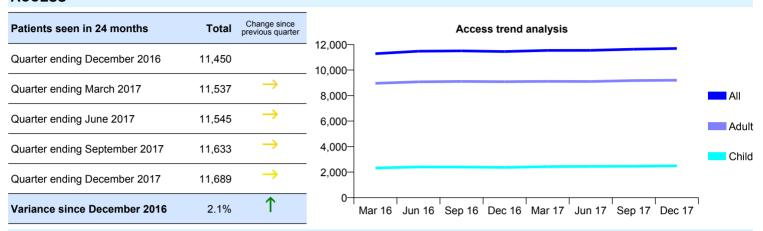


Q67 - Vital Signs At a Glance Contract Report for 164763/0001 - December 2017

Name or company name	Mazdak Eyrumlu and Azad Eyrumlu
Contract type name	GDS Contract
Purpose of contract	General
Contract start date	01/04/2013
Contract end date	

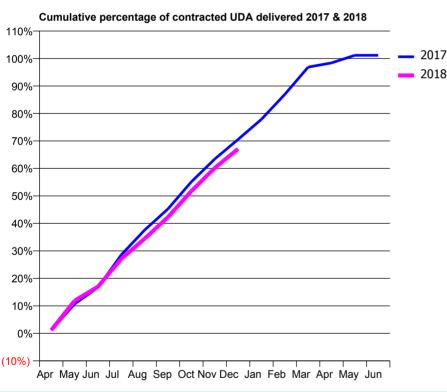
17/18 Contracted general activity (UDA)	34,341
Carry forward general activity (UDA)	-400
17/18 Contracted orthodontic activity (UOA)	0
Carry forward orthodontic activity (UOA)	0
Baseline contract value	£808,092.54

ACCESS*



2017

ACTIVITY



	Adjusted Scheduled Ac	tivity (UDA)
Month	2017	2018
April	388	400
May	3,669	4,082
June	5,734	5,830
July	9,818	9,311
August	12,909	11,830
September	15,558	14,532
October	18,937	17,768
November	21,779	20,665
December	24,230	23,050
January	26,743	
February	29,855	
March	33,266	
April	33,788	
May	34,741	
June	34,740	

40712111						
	Quantity	Base Number	Contract	AT	Region	England
% of FP17s for the same patient ID Re-attending within 3 months - Children	128	2,740	4.7%	11.7%	11.5%	12.0%
% of FP17s for the same patient ID Re-attending within 3 months - Adults	1,335	10,163	13.1%	16.5%	15.8%	15.9%
% of FP17s for the same patient ID Re-attending between 3 & 9 months - Children	1,844	2,740	67.3%	55.4%	60.5%	58.0%
% of FP17s for the same patient ID Re-attending between 3 & 9 months - Adults	6,255	10,163	61.5%	48.6%	51.8%	50.5%
% of FP17s for Band 1 Urgent Courses	1,171	12,152	9.6%	10.6%	9.5%	9.0%
% of FP17s Relating to Free Repair or Replacements	51	12,152	0.4%	0.6%	0.7%	0.8%
% of FP17s Relating to Continuations	140	12,152	1.2%	0.8%	1.0%	1.1%
% of Patients satisfied with the dentistry they have received	16	17	94.1%	90.9%	92.1%	91.5%
% of Patients satisfied with the time they had to wait for an appointment	16	17	94.1%	87.9%	88.3%	87.9%



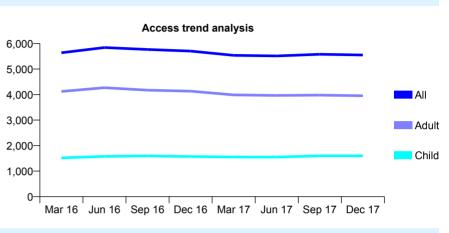
Q67 - Vital Signs At a Glance Contract Report for 164763/0002 - December 2017

Name or company name	Mazdak Eyrumlu and Azad Eyrumlu
Contract type name	GDS Contract
Purpose of contract	General
Contract start date	05/05/2014
Contract end date	

17/18 Contracted general activity (UDA)	19,780
Carry forward general activity (UDA)	-332
17/18 Contracted orthodontic activity (UOA)	0
Carry forward orthodontic activity (UOA)	0
Baseline contract value	£489,142.18

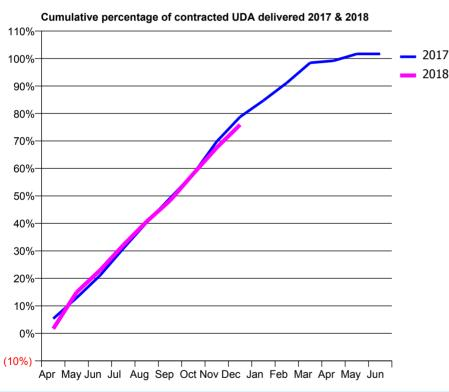
ACCESS*





2017

ACTIVITY



Adjusted Scheduled Activity (UDA)			
Month	2017	2018	
April	1,060	332	
May	2,556	2,959	
June	4,158	4,536	
July	6,110	6,355	
August	7,978	8,048	
September	9,727	9,554	
October	11,478	11,491	
November	13,805	13,367	
December	15,580	15,011	
January	16,756		
February	18,028		
March	19,472		
April	19,614		
May	20,112		
June	20,112		

40/12/1						
	Quantity	Base Number	Contract	AT	Region	England
% of FP17s for the same patient ID Re-attending within 3 months - Children	118	1,553	7.6%	11.7%	11.5%	12.0%
% of FP17s for the same patient ID Re-attending within 3 months - Adults	274	2,773	9.9%	16.5%	15.8%	15.9%
% of FP17s for the same patient ID Re-attending between 3 & 9 months - Children	672	1,553	43.3%	55.4%	60.5%	58.0%
% of FP17s for the same patient ID Re-attending between 3 & 9 months - Adults	889	2,773	32.1%	48.6%	51.8%	50.5%
% of FP17s for Band 1 Urgent Courses	175	4,163	4.2%	10.6%	9.5%	9.0%
% of FP17s Relating to Free Repair or Replacements	11	4,163	0.3%	0.6%	0.7%	0.8%
% of FP17s Relating to Continuations	114	4,163	2.7%	0.8%	1.0%	1.1%
% of Patients satisfied with the dentistry they have received	9	10	90.0%	90.9%	92.1%	91.5%
% of Patients satisfied with the time they had to wait for an appointment	9	10	90.0%	87.9%	88.3%	87.9%



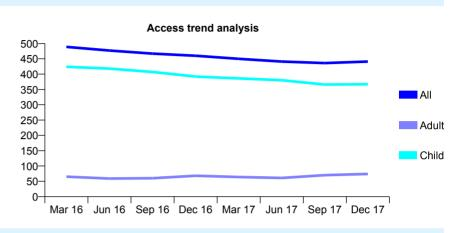
Q67 - Vital Signs At a Glance Contract Report for 165018/0001 - December 2017

Name or company name	Hillton Dentistry
Contract type name	GDS Contract
Purpose of contract	General
Contract start date	09/04/2014
Contract end date	

17/18 Contracted general activity (UDA)	1,000
Carry forward general activity (UDA)	0
17/18 Contracted orthodontic activity (UOA)	0
Carry forward orthodontic activity (UOA)	0
Baseline contract value	£22,479.52

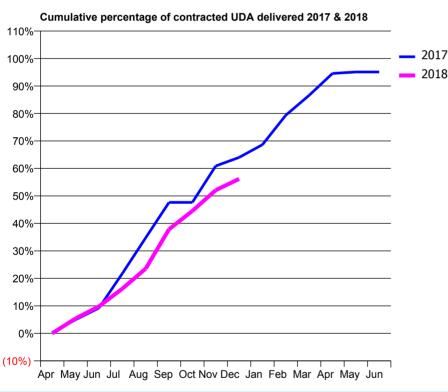
ACCESS*

Patients seen in 24 months	Total	Change since previous quarter
Quarter ending December 2016	460	
Quarter ending March 2017	450	→
Quarter ending June 2017	441	→
Quarter ending September 2017	436	↓
Quarter ending December 2017	441	\rightarrow
Variance since December 2016	(4.1%)	1



2017

ACTIVITY



	Adjusted Scheduled Activi	ity (UDA)
Month	2017	2018
April	3	0
May	50	54
June	92	98
July	218	162
August	348	236
September	477	379
October	477	445
November	609	521
December	640	562
January	686	
February	794	_
March	866	
April	946	
May	951	
June	951	

40 7 (201)						
	Quantity	Base Number	Contract	AT	Region	England
% of FP17s for the same patient ID Re-attending within 3 months - Children	36	480	7.5%	11.7%	11.5%	12.0%
% of FP17s for the same patient ID Re-attending within 3 months - Adults	1	25	4.0%	16.5%	15.8%	15.9%
% of FP17s for the same patient ID Re-attending between 3 & 9 months - Children	320	480	66.7%	55.4%	60.5%	58.0%
% of FP17s for the same patient ID Re-attending between 3 & 9 months - Adults	18	25	72.0%	48.6%	51.8%	50.5%
% of FP17s for Band 1 Urgent Courses	9	446	2.0%	10.6%	9.5%	9.0%
% of FP17s Relating to Free Repair or Replacements	0	446	0.0%	0.6%	0.7%	0.8%
% of FP17s Relating to Continuations	9	446	2.0%	0.8%	1.0%	1.1%
% of Patients satisfied with the dentistry they have received	2	2	N/A	90.9%	92.1%	91.5%
% of Patients satisfied with the time they had to wait for an appointment	1	2	N/A	87.9%	88.3%	87.9%

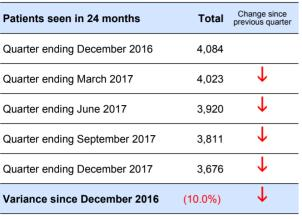


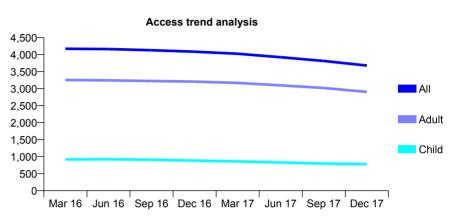
Q67 - Vital Signs At a Glance Contract Report for 165018/0002 - December 2017

Name or company name	Hillton Dentistry
Contract type name	GDS Contract
Purpose of contract	General
Contract start date	09/04/2014
Contract end date	

17/18 Contracted general activity (UDA)	9,750
Carry forward general activity (UDA)	-195
17/18 Contracted orthodontic activity (UOA)	0
Carry forward orthodontic activity (UOA)	0
Baseline contract value	£219,170.74

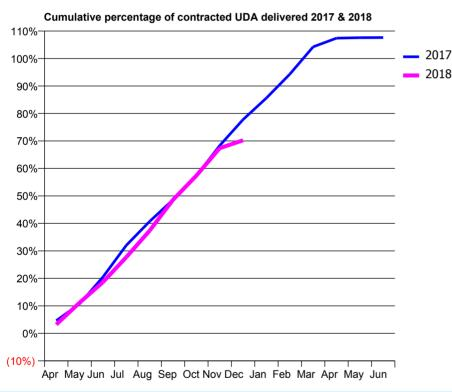
ACCESS*





2017

ACTIVITY



Adjusted Scheduled Acti	vity (UDA)
2017	2018
451	313
1,048	1,088
2,000	1,818
3,123	2,704
3,970	3,644
4,741	4,738
5,589	5,594
6,661	6,570
7,584	6,848
8,350	
9,194	_
10,164	
10,472	
10,487	
10,493	
	2017 451 1,048 2,000 3,123 3,970 4,741 5,589 6,661 7,584 8,350 9,194 10,164 10,472 10,487

40712111						
	Quantity	Base Number	Contract	AT	Region	England
% of FP17s for the same patient ID Re-attending within 3 months - Children	57	889	6.4%	11.7%	11.5%	12.0%
% of FP17s for the same patient ID Re-attending within 3 months - Adults	411	3,072	13.4%	16.5%	15.8%	15.9%
% of FP17s for the same patient ID Re-attending between 3 & 9 months - Children	613	889	69.0%	55.4%	60.5%	58.0%
% of FP17s for the same patient ID Re-attending between 3 & 9 months - Adults	1,974	3,072	64.3%	48.6%	51.8%	50.5%
% of FP17s for Band 1 Urgent Courses	178	3,813	4.7%	10.6%	9.5%	9.0%
% of FP17s Relating to Free Repair or Replacements	26	3,813	0.7%	0.6%	0.7%	0.8%
% of FP17s Relating to Continuations	91	3,813	2.4%	0.8%	1.0%	1.1%
% of Patients satisfied with the dentistry they have received	6	6	N/A	90.9%	92.1%	91.5%
% of Patients satisfied with the time they had to wait for an appointment	5	6	N/A	87.9%	88.3%	87.9%

^{*} This is based on patients treated on this contract for their most recent course of treatment.
Figures in italics indicate the base number of FP17s or Patient Questionnaire responses are less than 100. N/A is shown where the base number of responses is less than 10 during the period. % is calculated as Quantity/Base number*100



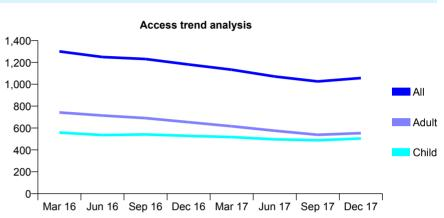
Q67 - Vital Signs At a Glance Contract Report for 165018/0003 - December 2017

Name or company name	Hillton Dentistry
Contract type name	GDS Contract
Purpose of contract	General
Contract start date	09/04/2014
Contract end date	_

17/18 Contracted general activity (UDA)	2,899
Carry forward general activity (UDA)	0
17/18 Contracted orthodontic activity (UOA)	0
Carry forward orthodontic activity (UOA)	0
Baseline contract value	£69,713.17

ACCESS*

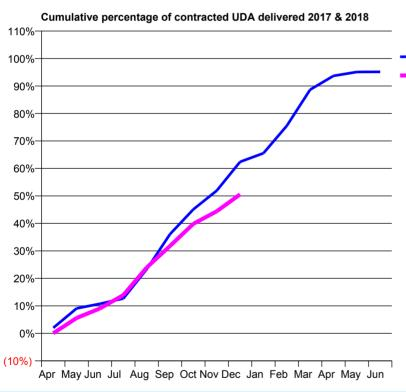




2017

2018

ACTIVITY



	Adjusted Scheduled Acti	ivity (UDA)
Month	2017	2018
April	58	1
May	264	162
June	312	263
July	368	403
August	676	694
September	1,047	922
October	1,308	1,156
November	1,505	1,288
December	1,809	1,466
January	1,900	
February	2,189	
March	2,570	
April	2,716	
May	2,757	
June	2,758	

Q0/12.1.						
	Quantity	Base Number	Contract	AT	Region	England
% of FP17s for the same patient ID Re-attending within 3 months - Children	17	414	4.1%	11.7%	11.5%	12.0%
% of FP17s for the same patient ID Re-attending within 3 months - Adults	44	438	10.0%	16.5%	15.8%	15.9%
% of FP17s for the same patient ID Re-attending between 3 & 9 months - Children	199	414	48.1%	55.4%	60.5%	58.0%
% of FP17s for the same patient ID Re-attending between 3 & 9 months - Adults	206	438	47.0%	48.6%	51.8%	50.5%
% of FP17s for Band 1 Urgent Courses	45	770	5.8%	10.6%	9.5%	9.0%
% of FP17s Relating to Free Repair or Replacements	2	770	0.3%	0.6%	0.7%	0.8%
% of FP17s Relating to Continuations	2	770	0.3%	0.8%	1.0%	1.1%
% of Patients satisfied with the dentistry they have received	3	4	N/A	90.9%	92.1%	91.5%
% of Patients satisfied with the time they had to wait for an appointment	3	4	N/A	87.9%	88.3%	87.9%

^{*} This is based on patients treated on this contract for their most recent course of treatment.
Figures in italics indicate the base number of FP17s or Patient Questionnaire responses are less than 100. N/A is shown where the base number of responses is less than 10 during the period. % is calculated as Quantity/Base number*100

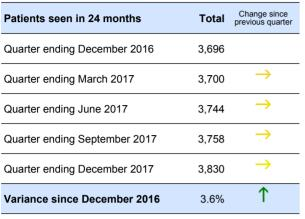


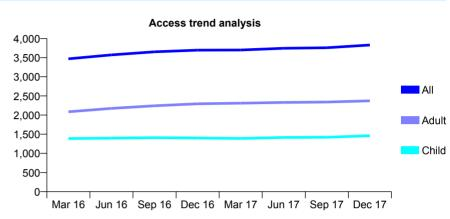
Q67 - Vital Signs At a Glance Contract Report for 165417/0001 - December 2017

Name or company name	Lavender Dental Care Ltd
Contract type name	GDS Contract
Purpose of contract	General
Contract start date	01/04/2011
Contract end date	

17/18 Contracted general activity (UDA)	9,627
Carry forward general activity (UDA)	-33
17/18 Contracted orthodontic activity (UOA)	0
Carry forward orthodontic activity (UOA)	0
Baseline contract value	£245,506.66

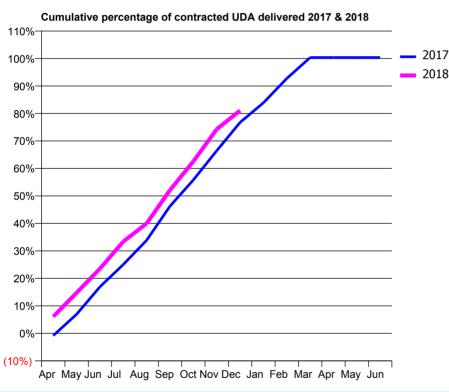
ACCESS*





2017

ACTIVITY



	Adjusted Scheduled Acti	ivity (UDA)
Month	2017	2018
April	-80	587
May	670	1,421
June	1,632	2,267
July	2,412	3,216
August	3,262	3,851
September	4,455	5,020
October	5,375	6,025
November	6,397	7,150
December	7,388	7,805
January	8,074	
February	8,928	
March	9,659	
April	9,660	
May	9,660	
June	9,660	

Q0/12/11						
	Quantity	Base Number	Contract	AT	Region	England
% of FP17s for the same patient ID Re-attending within 3 months - Children	136	1,797	7.6%	11.7%	11.5%	12.0%
% of FP17s for the same patient ID Re-attending within 3 months - Adults	243	2,128	11.4%	16.5%	15.8%	15.9%
% of FP17s for the same patient ID Re-attending between 3 & 9 months - Children	1,195	1,797	66.5%	55.4%	60.5%	58.0%
% of FP17s for the same patient ID Re-attending between 3 & 9 months - Adults	1,091	2,128	51.3%	48.6%	51.8%	50.5%
% of FP17s for Band 1 Urgent Courses	217	3,483	6.2%	10.6%	9.5%	9.0%
% of FP17s Relating to Free Repair or Replacements	13	3,483	0.4%	0.6%	0.7%	0.8%
% of FP17s Relating to Continuations	31	3,483	0.9%	0.8%	1.0%	1.1%
% of Patients satisfied with the dentistry they have received	9	10	90.0%	90.9%	92.1%	91.5%
% of Patients satisfied with the time they had to wait for an appointment	9	10	90.0%	87.9%	88.3%	87.9%



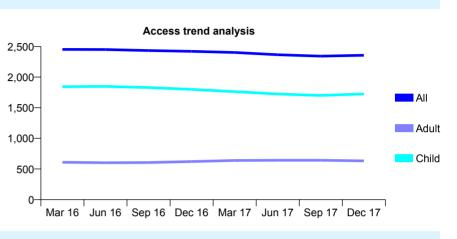
Q67 - Vital Signs At a Glance Contract Report for 166758/0001 - December 2017

Name or company name	The Blockley Partnership
Contract type name	GDS Contract
Purpose of contract	General
Contract start date	01/04/2011
Contract end date	

17/18 Contracted general activity (UDA)	5,213
Carry forward general activity (UDA)	78
17/18 Contracted orthodontic activity (UOA)	0
Carry forward orthodontic activity (UOA)	0
Baseline contract value	£128,912.94

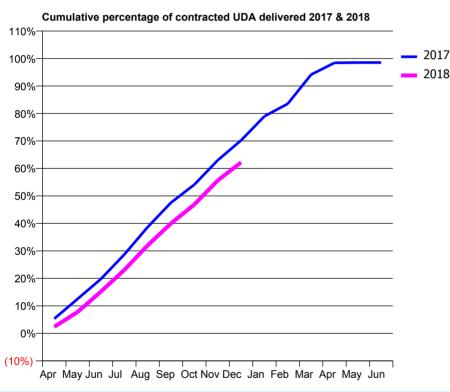
ACCESS*





2017

ACTIVITY



	Adjusted Scheduled Activ	vity (UDA)
Month	2017	2018
April	278	125
May	653	406
June	1,033	793
July	1,495	1,203
August	2,016	1,669
September	2,481	2,085
October	2,821	2,444
November	3,283	2,900
December	3,661	3,243
January	4,117	
February	4,355	_
March	4,907	
April	5,131	
May	5,135	
June	5,135	

40712111						
	Quantity	Base Number	Contract	AT	Region	England
% of FP17s for the same patient ID Re-attending within 3 months - Children	135	1,939	7.0%	11.7%	11.5%	12.0%
% of FP17s for the same patient ID Re-attending within 3 months - Adults	33	406	8.1%	16.5%	15.8%	15.9%
% of FP17s for the same patient ID Re-attending between 3 & 9 months - Children	1,291	1,939	66.6%	55.4%	60.5%	58.0%
% of FP17s for the same patient ID Re-attending between 3 & 9 months - Adults	186	406	45.8%	48.6%	51.8%	50.5%
% of FP17s for Band 1 Urgent Courses	79	2,217	3.6%	10.6%	9.5%	9.0%
% of FP17s Relating to Free Repair or Replacements	0	2,217	0.0%	0.6%	0.7%	0.8%
% of FP17s Relating to Continuations	0	2,217	0.0%	0.8%	1.0%	1.1%
% of Patients satisfied with the dentistry they have received	2	2	N/A	90.9%	92.1%	91.5%
% of Patients satisfied with the time they had to wait for an appointment	1	2	N/A	87.9%	88.3%	87.9%

^{*} This is based on patients treated on this contract for their most recent course of treatment.
Figures in italics indicate the base number of FP17s or Patient Questionnaire responses are less than 100. N/A is shown where the base number of responses is less than 10 during the period. % is calculated as Quantity/Base number*100



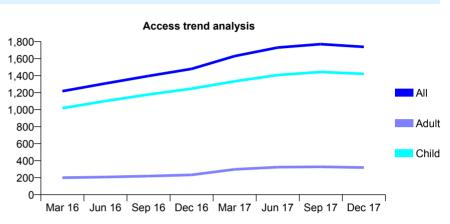
Q67 - Vital Signs At a Glance Contract Report for 171204/0001 - December 2017

Name or company name	Manzoor and Shah
Contract type name	GDS Contract
Purpose of contract	General
Contract start date	01/08/2015
Contract end date	

17/18 Contracted general activity (UDA)	3.946
	3,340
Carry forward general activity (UDA)	-79
17/18 Contracted orthodontic activity (UOA)	0
Carry forward orthodontic activity (UOA)	0
Baseline contract value	£97,581.15

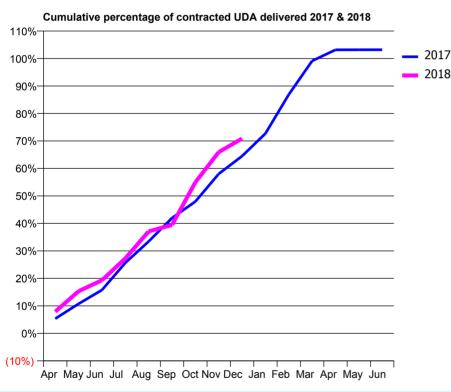
ACCESS*





2017

ACTIVITY



	Adjusted Scheduled Activ	vity (UDA)
Month	2017	2018
April	211	311
May	425	605
June	623	762
July	1,013	1,077
August	1,320	1,463
September	1,657	1,556
October	1,893	2,169
November	2,290	2,603
December	2,545	2,797
January	2,870	
February	3,429	_
March	3,911	
April	4,070	
May	4,071	
June	4,071	

Q0/12.1.						
	Quantity	Base Number	Contract	AT	Region	England
% of FP17s for the same patient ID Re-attending within 3 months - Children	122	1,751	7.0%	11.7%	11.5%	12.0%
% of FP17s for the same patient ID Re-attending within 3 months - Adults	10	84	11.9%	16.5%	15.8%	15.9%
% of FP17s for the same patient ID Re-attending between 3 & 9 months - Children	1,143	1,751	65.3%	55.4%	60.5%	58.0%
% of FP17s for the same patient ID Re-attending between 3 & 9 months - Adults	47	84	56.0%	48.6%	51.8%	50.5%
% of FP17s for Band 1 Urgent Courses	38	1,743	2.2%	10.6%	9.5%	9.0%
% of FP17s Relating to Free Repair or Replacements	1	1,743	0.1%	0.6%	0.7%	0.8%
% of FP17s Relating to Continuations	0	1,743	0.0%	0.8%	1.0%	1.1%
% of Patients satisfied with the dentistry they have received	1	1	N/A	90.9%	92.1%	91.5%
% of Patients satisfied with the time they had to wait for an appointment	1	1	N/A	87.9%	88.3%	87.9%

^{*} This is based on patients treated on this contract for their most recent course of treatment.
Figures in italics indicate the base number of FP17s or Patient Questionnaire responses are less than 100. N/A is shown where the base number of responses is less than 10 during the period. % is calculated as Quantity/Base number*100



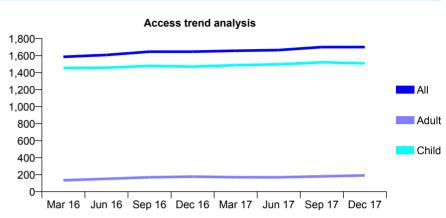
Q67 - Vital Signs At a Glance Contract Report for 172111/0002 - December 2017

Name or company name	Rainham Dental Surgery
Contract type name	GDS Contract
Purpose of contract	General
Contract start date	05/06/2014
Contract end date	

17/18 Contracted general activity (UDA)	3,250
Carry forward general activity (UDA)	-39
17/18 Contracted orthodontic activity (UOA)	0
Carry forward orthodontic activity (UOA)	0
Baseline contract value	£82.887.58

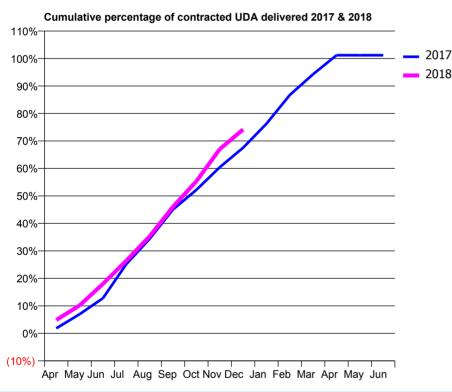
ACCESS*





2017

ACTIVITY



Adjusted Scheduled Act	ivity (UDA)
2017	2018
59	158
227	331
416	585
819	859
1,118	1,148
1,465	1,498
1,697	1,799
1,964	2,178
2,194	2,411
2,478	
2,818	
3,064	
3,288	
3,288	
3,288	
	2017 59 227 416 819 1,118 1,465 1,697 1,964 2,194 2,478 2,818 3,064 3,288 3,288

40 7 (201)						
	Quantity	Base Number	Contract	AT	Region	England
% of FP17s for the same patient ID Re-attending within 3 months - Children	109	1,967	5.5%	11.7%	11.5%	12.0%
% of FP17s for the same patient ID Re-attending within 3 months - Adults	5	73	6.8%	16.5%	15.8%	15.9%
% of FP17s for the same patient ID Re-attending between 3 & 9 months - Children	1,316	1,967	66.9%	55.4%	60.5%	58.0%
% of FP17s for the same patient ID Re-attending between 3 & 9 months - Adults	53	73	72.6%	48.6%	51.8%	50.5%
% of FP17s for Band 1 Urgent Courses		1,868	1.6%	10.6%	9.5%	9.0%
% of FP17s Relating to Free Repair or Replacements	0	1,868	0.0%	0.6%	0.7%	0.8%
% of FP17s Relating to Continuations	0	1,868	0.0%	0.8%	1.0%	1.1%
% of Patients satisfied with the dentistry they have received	5	5	N/A	90.9%	92.1%	91.5%
% of Patients satisfied with the time they had to wait for an appointment	5	5	N/A	87.9%	88.3%	87.9%

^{*} This is based on patients treated on this contract for their most recent course of treatment.

Figures in italics indicate the base number of FP17s or Patient Questionnaire responses are less than 100. N/A is shown where the base number of responses is less than 10 during the period. % is calculated as Quantity/Base number*100

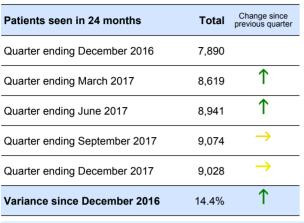


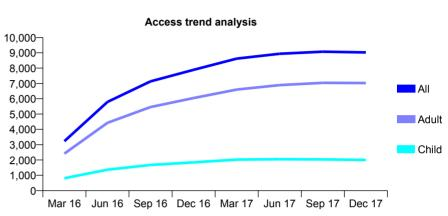
Q67 - Vital Signs At a Glance Contract Report for 175153/0001 - December 2017

Name or company name	Harbour Dental Practice Partnership
Contract type name	GDS Contract
Purpose of contract	General
Contract start date	01/12/2015
Contract end date	

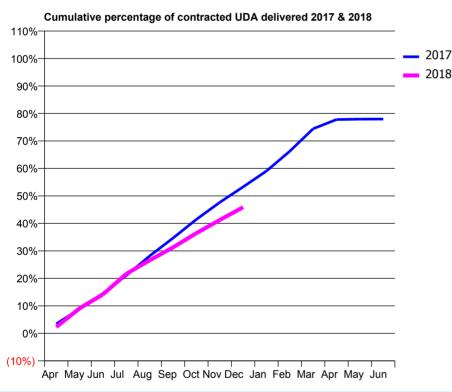
17/18 Contracted general activity (UDA)	34,114
Carry forward general activity (UDA)	0
17/18 Contracted orthodontic activity (UOA)	0
Carry forward orthodontic activity (UOA)	0
Baseline contract value	£949,429.93

ACCESS*





ACTIVITY



	Adjusted Scheduled Act	tivity (UDA)
Month	2017	2018
April	1,177	791
May	3,030	3,110
June	4,961	4,839
July	7,183	7,390
August	9,604	9,069
September	11,827	10,663
October	14,144	12,440
November	16,255	14,065
December	18,176	15,651
January	20,143	
February	22,603	_
March	25,393	
April	26,539	
May	26,590	
June	26,598	

	Quantity	Base Number	Contract	AT	Region	England
% of FP17s for the same patient ID Re-attending within 3 months - Children	134	1,749	7.7%	11.7%	11.5%	12.0%
% of FP17s for the same patient ID Re-attending within 3 months - Adults	947	6,679	14.2%	16.5%	15.8%	15.9%
% of FP17s for the same patient ID Re-attending between 3 & 9 months - Children	995	1,749	56.9%	55.4%	60.5%	58.0%
% of FP17s for the same patient ID Re-attending between 3 & 9 months - Adults	3,822	6,679	57.2%	48.6%	51.8%	50.5%
% of FP17s for Band 1 Urgent Courses	956	7,880	12.1%	10.6%	9.5%	9.0%
% of FP17s Relating to Free Repair or Replacements	22	7,880	0.3%	0.6%	0.7%	0.8%
% of FP17s Relating to Continuations	126	7,880	1.6%	0.8%	1.0%	1.1%
% of Patients satisfied with the dentistry they have received	16	18	88.9%	90.9%	92.1%	91.5%
% of Patients satisfied with the time they had to wait for an appointment	16	18	88.9%	87.9%	88.3%	87.9%

^{*} This is based on patients treated on this contract for their most recent course of treatment.
Figures in italics indicate the base number of FP17s or Patient Questionnaire responses are less than 100. N/A is shown where the base number of responses is less than 10 during the period. % is calculated as Quantity/Base number*100

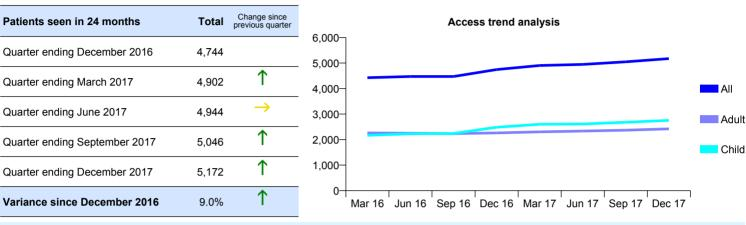


Q67 - Vital Signs At a Glance Contract Report for 175420/0004 - December 2017

Name or company name	Simon Collins Community Dental Service
Contract type name	PDS Contract
Purpose of contract	General
Contract start date	01/12/2012
Contract end date	31/03/2019

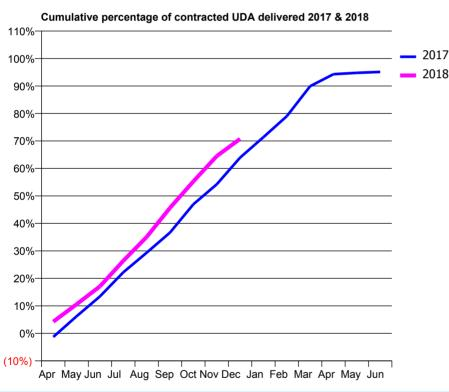
17/18 Contracted general activity (UDA)	14,592
Carry forward general activity (UDA)	0
17/18 Contracted orthodontic activity (UOA)	0
Carry forward orthodontic activity (UOA)	0
Baseline contract value	£1,742,125.35

ACCESS*



2017

ACTIVITY



	Adjusted Scheduled Ad	tivity (UDA)
Month	2017	2018
April	-195	623
May	907	1,545
June	1,964	2,499
July	3,240	3,853
August	4,283	5,117
September	5,352	6,665
October	6,855	8,068
November	7,914	9,411
December	9,329	10,323
January	10,416	
February	11,527	_
March	13,121	
April	13,759	
May	13,830	
June	13,880	

COALITI						
	Quantity	Base Number	Contract	AT	Region	England
% of FP17s for the same patient ID Re-attending within 3 months - Children	380	3,646	10.4%	11.7%	11.5%	12.0%
% of FP17s for the same patient ID Re-attending within 3 months - Adults	418	2,369	17.6%	16.5%	15.8%	15.9%
% of FP17s for the same patient ID Re-attending between 3 & 9 months - Children	1,062	3,646	29.1%	55.4%	60.5%	58.0%
% of FP17s for the same patient ID Re-attending between 3 & 9 months - Adults	938	2,369	39.6%	48.6%	51.8%	50.5%
% of FP17s for Band 1 Urgent Courses		5,615	6.3%	10.6%	9.5%	9.0%
% of FP17s Relating to Free Repair or Replacements		5,615	0.3%	0.6%	0.7%	0.8%
% of FP17s Relating to Continuations	92	5,615	1.6%	0.8%	1.0%	1.1%
% of Patients satisfied with the dentistry they have received	5	5	N/A	90.9%	92.1%	91.5%
% of Patients satisfied with the time they had to wait for an appointment	2	5	N/A	87.9%	88.3%	87.9%



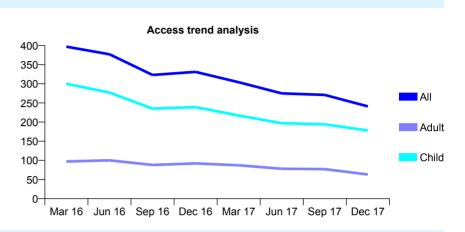
Q67 - Vital Signs At a Glance Contract Report for 175420/0005 - December 2017

Name or company name	Simon Collins Community Dental Service
Contract type name	PDS Contract
Purpose of contract	General
Contract start date	01/12/2012
Contract end date	31/03/2019

17/18 Contracted general activity (UDA)	1,200
Carry forward general activity (UDA)	0
17/18 Contracted orthodontic activity (UOA)	0
Carry forward orthodontic activity (UOA)	0
Baseline contract value	£107,971.94

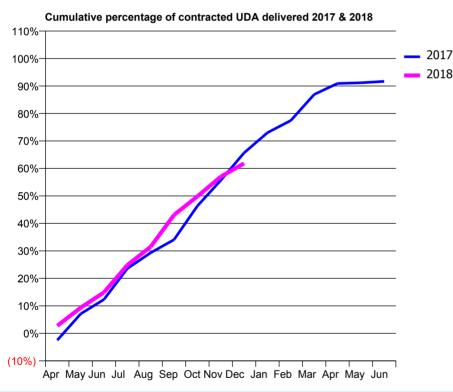
ACCESS*

Patients seen in 24 months	Total	Change since previous quarter
Quarter ending December 2016	331	
Quarter ending March 2017	304	1
Quarter ending June 2017	275	
Quarter ending September 2017	271	→
Quarter ending December 2017	241	→
Variance since December 2016	(27.2%)	1



2017

ACTIVITY



	Adjusted Scheduled Act	ivity (UDA)
Month	2017	2018
April	-30	33
May	85	112
June	148	179
July	283	298
August	352	378
September	409	517
October	556	598
November	668	684
December	788	742
January	876	
February	929	
March	1,043	
April	1,091	
May	1,094	
June	1,100	

	Quantity	Base Number	Contract	AT	Region	England
% of FP17s for the same patient ID Re-attending within 3 months - Children	3	234	1.3%	11.7%	11.5%	12.0%
% of FP17s for the same patient ID Re-attending within 3 months - Adults	3	49	6.1%	16.5%	15.8%	15.9%
% of FP17s for the same patient ID Re-attending between 3 & 9 months - Children	2	234	0.9%	55.4%	60.5%	58.0%
% of FP17s for the same patient ID Re-attending between 3 & 9 months - Adults	4	49	8.2%	48.6%	51.8%	50.5%
% of FP17s for Band 1 Urgent Courses	0	265	0.0%	10.6%	9.5%	9.0%
% of FP17s Relating to Free Repair or Replacements	0	265	0.0%	0.6%	0.7%	0.8%
% of FP17s Relating to Continuations	1	265	0.4%	0.8%	1.0%	1.1%
% of Patients satisfied with the dentistry they have received	1	1	N/A	90.9%	92.1%	91.5%
% of Patients satisfied with the time they had to wait for an appointment	1	1	N/A	87.9%	88.3%	87.9%



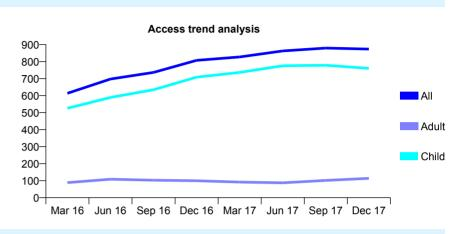
Q67 - Vital Signs At a Glance Contract Report for 175420/0006 - December 2017

Name or company name	Simon Collins Community Dental Service
Contract type name	PDS Contract
Purpose of contract	General
Contract start date	01/12/2012
Contract end date	31/03/2019

17/18 Contracted general activity (UDA)	2,358
Carry forward general activity (UDA)	0
17/18 Contracted orthodontic activity (UOA)	0
Carry forward orthodontic activity (UOA)	0
Baseline contract value	£725,680.77

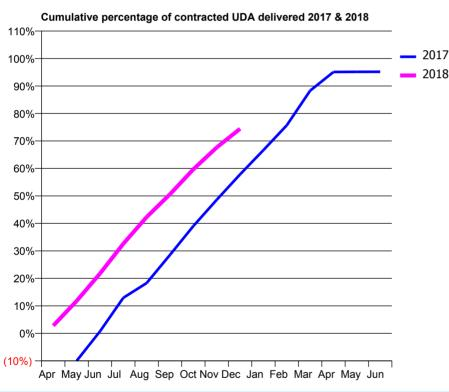
ACCESS*

Patients seen in 24 months	Total	Change since previous quarter
Quarter ending December 2016	807	
Quarter ending March 2017	827	1
Quarter ending June 2017	862	1
Quarter ending September 2017	879	\rightarrow
Quarter ending December 2017	873	\rightarrow
Variance since December 2016	8.2%	1



2017

ACTIVITY



	Adjusted Scheduled A	ctivity (UDA)
Month	2017	2018
April	-493	66
May	-237	278
June	17	513
July	305	769
August	432	998
September	674	1,194
October	921	1,408
November	1,146	1,595
December	1,364	1,755
January	1,572	
February	1,785	
March	2,082	
April	2,242	
May	2,243	
June	2,244	

QUALITY

40712111						
	Quantity	Base Number	Contract	AT	Region	England
% of FP17s for the same patient ID Re-attending within 3 months - Children	4	584	0.7%	11.7%	11.5%	12.0%
% of FP17s for the same patient ID Re-attending within 3 months - Adults	0	78	0.0%	16.5%	15.8%	15.9%
% of FP17s for the same patient ID Re-attending between 3 & 9 months - Children	3	584	0.5%	55.4%	60.5%	58.0%
% of FP17s for the same patient ID Re-attending between 3 & 9 months - Adults	0	78	0.0%	48.6%	51.8%	50.5%
% of FP17s for Band 1 Urgent Courses	0	606	0.0%	10.6%	9.5%	9.0%
% of FP17s Relating to Free Repair or Replacements	0	606	0.0%	0.6%	0.7%	0.8%
% of FP17s Relating to Continuations	9	606	1.5%	0.8%	1.0%	1.1%
% of Patients satisfied with the dentistry they have received	0	0	N/A	90.9%	92.1%	91.5%
% of Patients satisfied with the time they had to wait for an appointment	0	0	N/A	87.9%	88.3%	87.9%

* This is based on patients treated on this contract for their most recent course of treatment.
Figures in italics indicate the base number of FP17s or Patient Questionnaire responses are less than 100. N/A is shown where the base number of responses is less than 10 during the period. % is calculated as Quantity/Base number*100



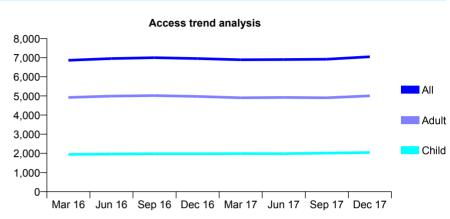
Q67 - Vital Signs At a Glance Contract Report for 176125/0001 - December 2017

Name or company name	Uddin & Akhtar
Contract type name	GDS Contract
Purpose of contract	General
Contract start date	01/01/2011
Contract end date	

17/18 Contracted general activity (UDA)	20,060
Carry forward general activity (UDA)	-214
17/18 Contracted orthodontic activity (UOA)	0
Carry forward orthodontic activity (UOA)	0
Baseline contract value	£555.141.89

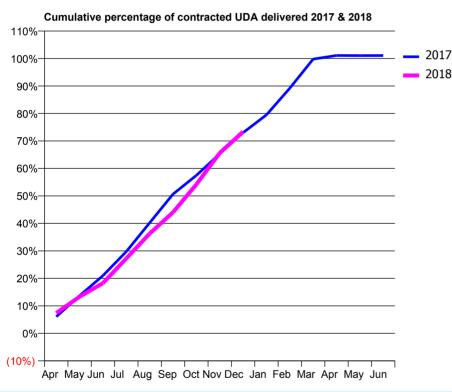
ACCESS*





2017

ACTIVITY



	Adjusted Scheduled Ac	tivity (UDA)
Month	2017	2018
April	1,217	1,482
May	2,746	2,673
June	4,215	3,667
July	5,969	5,463
August	8,071	7,281
September	10,160	8,831
October	11,531	10,867
November	13,103	13,160
December	14,644	14,718
January	15,946	
February	17,893	_
March	20,014	
April	20,276	
May	20,269	
June	20,273	

Q0/12.1.						
	Quantity	Base Number	Contract	AT	Region	England
% of FP17s for the same patient ID Re-attending within 3 months - Children	106	2,257	4.7%	11.7%	11.5%	12.0%
% of FP17s for the same patient ID Re-attending within 3 months - Adults	441	4,616	9.6%	16.5%	15.8%	15.9%
% of FP17s for the same patient ID Re-attending between 3 & 9 months - Children	1,295	2,257	57.4%	55.4%	60.5%	58.0%
% of FP17s for the same patient ID Re-attending between 3 & 9 months - Adults	2,517	4,616	54.5%	48.6%	51.8%	50.5%
% of FP17s for Band 1 Urgent Courses	412	6,161	6.7%	10.6%	9.5%	9.0%
% of FP17s Relating to Free Repair or Replacements	37	6,161	0.6%	0.6%	0.7%	0.8%
% of FP17s Relating to Continuations	21	6,161	0.3%	0.8%	1.0%	1.1%
% of Patients satisfied with the dentistry they have received	9	9	N/A	90.9%	92.1%	91.5%
% of Patients satisfied with the time they had to wait for an appointment	8	9	N/A	87.9%	88.3%	87.9%

^{*} This is based on patients treated on this contract for their most recent course of treatment.
Figures in italics indicate the base number of FP17s or Patient Questionnaire responses are less than 100. N/A is shown where the base number of responses is less than 10 during the period. % is calculated as Quantity/Base number*100



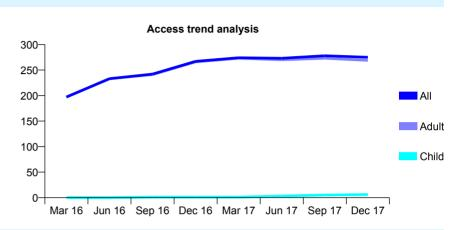
Q67 - Vital Signs At a Glance Contract Report for 176125/0002 - December 2017

Name or company name	Uddin & Akhtar
Contract type name	PDS Contract
Purpose of contract	General
Contract start date	10/03/2011
Contract end date	31/03/2018

17/18 Contracted general activity (UDA)	11
Carry forward general activity (UDA)	0
17/18 Contracted orthodontic activity (UOA)	0
Carry forward orthodontic activity (UOA)	0
Baseline contract value	£18,634.00

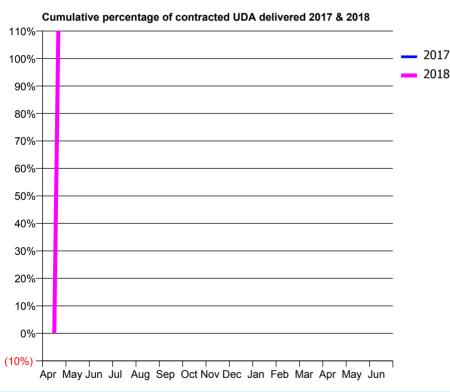
ACCESS*

Patients seen in 24 months	Total	Change since previous quarter
Quarter ending December 2016	267	
Quarter ending March 2017	274	1
Quarter ending June 2017	273	\rightarrow
Quarter ending September 2017	278	\rightarrow
Quarter ending December 2017	275	1
Variance since December 2016	3.0%	1



2017

ACTIVITY



Adjusted Scheduled Activity (UDA)			
Month	2017	2018	
April	81	0	
May	123	69	
June	168	87	
July	223	185	
August	287	185	
September	390	257	
October	415	286	
November	518	286	
December	558	433	
January	588		
February	646		
March	743		
April	782		
May	785		
June	785		

44.						
	Quantity	Base Number	Contract	AT	Region	England
% of FP17s for the same patient ID Re-attending within 3 months - Children		8	0.0%	11.7%	11.5%	12.0%
% of FP17s for the same patient ID Re-attending within 3 months - Adults	2	156	1.3%	16.5%	15.8%	15.9%
% of FP17s for the same patient ID Re-attending between 3 & 9 months - Children	0	8	0.0%	55.4%	60.5%	58.0%
% of FP17s for the same patient ID Re-attending between 3 & 9 months - Adults	1	156	0.6%	48.6%	51.8%	50.5%
% of FP17s for Band 1 Urgent Courses	0	149	0.0%	10.6%	9.5%	9.0%
% of FP17s Relating to Free Repair or Replacements	0	149	0.0%	0.6%	0.7%	0.8%
% of FP17s Relating to Continuations	0	149	0.0%	0.8%	1.0%	1.1%
% of Patients satisfied with the dentistry they have received	0	0	N/A	90.9%	92.1%	91.5%
% of Patients satisfied with the time they had to wait for an appointment	0	0	N/A	87.9%	88.3%	87.9%



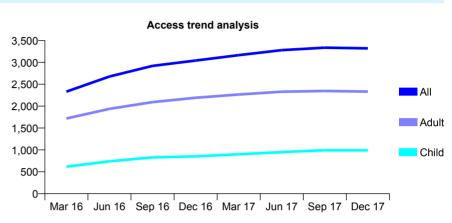
Q67 - Vital Signs At a Glance Contract Report for 176680/0001 - December 2017

Name or company name	Tricon House Dental Practice
Contract type name	GDS Contract
Purpose of contract	General
Contract start date	01/09/2015
Contract end date	

17/18 Contracted general activity (UDA)	8,599
Carry forward general activity (UDA)	-43
17/18 Contracted orthodontic activity (UOA)	0
Carry forward orthodontic activity (UOA)	0
Baseline contract value	£212,645.78

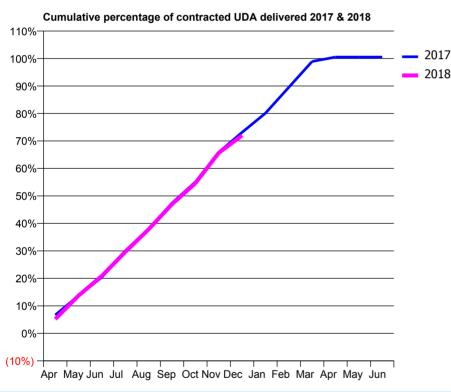
ACCESS*

Patients seen in 24 months	Total	Change since previous quarter
Quarter ending December 2016	3,042	
Quarter ending March 2017	3,165	1
Quarter ending June 2017	3,279	1
Quarter ending September 2017	3,336	\rightarrow
Quarter ending December 2017	3,321	\rightarrow
Variance since December 2016	9.2%	1



2017

ACTIVITY



Adjusted Scheduled Activity (UDA)			
2017	2018		
575	448		
1,181	1,182		
1,757	1,800		
2,587	2,550		
3,256	3,257		
4,076	4,040		
4,735	4,696		
5,664	5,646		
6,288	6,193		
6,888			
7,697			
8,506			
8,642			
8,642			
8,642			
	575 1,181 1,757 2,587 3,256 4,076 4,735 5,664 6,288 6,888 7,697 8,506 8,642 8,642		

40 7 (201)						
	Quantity	Base Number	Contract	AT	Region	England
% of FP17s for the same patient ID Re-attending within 3 months - Children		1,066	5.1%	11.7%	11.5%	12.0%
% of FP17s for the same patient ID Re-attending within 3 months - Adults	422	2,813	15.0%	16.5%	15.8%	15.9%
% of FP17s for the same patient ID Re-attending between 3 & 9 months - Children	649	1,066	60.9%	55.4%	60.5%	58.0%
% of FP17s for the same patient ID Re-attending between 3 & 9 months - Adults	1,816	2,813	64.6%	48.6%	51.8%	50.5%
% of FP17s for Band 1 Urgent Courses	230	3,777	6.1%	10.6%	9.5%	9.0%
% of FP17s Relating to Free Repair or Replacements	1	3,777	0.0%	0.6%	0.7%	0.8%
% of FP17s Relating to Continuations	77	3,777	2.0%	0.8%	1.0%	1.1%
% of Patients satisfied with the dentistry they have received	9	9	N/A	90.9%	92.1%	91.5%
% of Patients satisfied with the time they had to wait for an appointment	9	9	N/A	87.9%	88.3%	87.9%



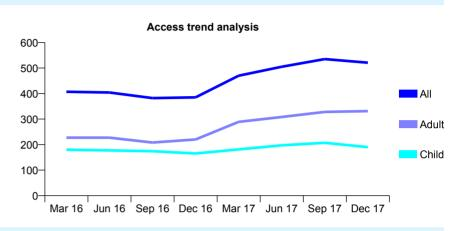
Q67 - Vital Signs At a Glance Contract Report for 181579/0001 - December 2017

Name or company name	MR M MITIC
Contract type name	GDS Contract
Purpose of contract	General
Contract start date	01/01/2014
Contract end date	

17/18 Contracted general activity (UDA)	2,435
Carry forward general activity (UDA)	66
17/18 Contracted orthodontic activity (UOA)	0
Carry forward orthodontic activity (UOA)	0
Baseline contract value	£61,325.50

ACCESS*

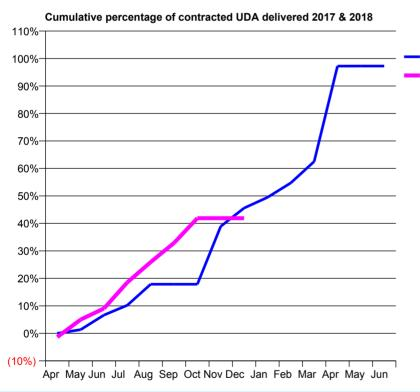
Patients seen in 24 months	Total	Change since previous quarter
Quarter ending December 2016	385	
Quarter ending March 2017	470	1
Quarter ending June 2017	505	1
Quarter ending September 2017	535	1
Quarter ending December 2017	521	→
Variance since December 2016	35.3%	1



2017

2018

ACTIVITY



	Adjusted Scheduled	Activity (UDA)
Month	2017	2018
April	0	-34
May	33	122
June	162	221
July	249	452
August	435	632
September	435	801
October	435	1,020
November	948	1,020
December	1,110	1,020
January	1,205	
February	1,333	
March	1,522	
April	2,367	
May	2,368	
June	2,368	

	Quantity	Base Number	Contract	AT	Region	England
% of FP17s for the same patient ID Re-attending within 3 months - Children	5	203	2.5%	11.7%	11.5%	12.0%
% of FP17s for the same patient ID Re-attending within 3 months - Adults	19	329	5.8%	16.5%	15.8%	15.9%
% of FP17s for the same patient ID Re-attending between 3 & 9 months - Children	100	203	49.3%	55.4%	60.5%	58.0%
% of FP17s for the same patient ID Re-attending between 3 & 9 months - Adults	115	329	35.0%	48.6%	51.8%	50.5%
% of FP17s for Band 1 Urgent Courses	21	392	5.4%	10.6%	9.5%	9.0%
% of FP17s Relating to Free Repair or Replacements	0	392	0.0%	0.6%	0.7%	0.8%
% of FP17s Relating to Continuations	0	392	0.0%	0.8%	1.0%	1.1%
% of Patients satisfied with the dentistry they have received	1	1	N/A	90.9%	92.1%	91.5%
% of Patients satisfied with the time they had to wait for an appointment	0	1	N/A	87.9%	88.3%	87.9%

^{*} This is based on patients treated on this contract for their most recent course of treatment.
Figures in italics indicate the base number of FP17s or Patient Questionnaire responses are less than 100. N/A is shown where the base number of responses is less than 10 during the period. % is calculated as Quantity/Base number*100



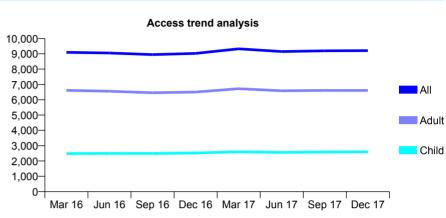
Q67 - Vital Signs At a Glance Contract Report for 182583/0001 - December 2017

Name or company name	The City Way Practice
Contract type name	GDS Contract
Purpose of contract	General
Contract start date	01/05/2012
Contract end date	

17/18 Contracted general activity (UDA)	26,183
Carry forward general activity (UDA)	-326
17/18 Contracted orthodontic activity (UOA)	0
Carry forward orthodontic activity (UOA)	0
Baseline contract value	£654,593.87

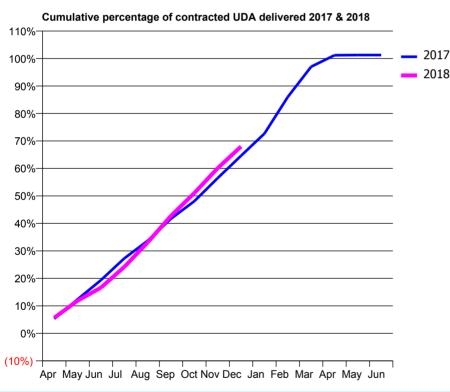
ACCESS*





2017

ACTIVITY



	Adjusted Scheduled Act	tivity (UDA)
Month	2017	2018
April	1,390	1,481
May	3,243	3,111
June	5,071	4,353
July	7,147	6,332
August	8,819	8,661
September	10,926	11,199
October	12,596	13,366
November	14,797	15,743
December	16,922	17,800
January	19,025	
February	22,521	
March	25,401	
April	26,495	
May	26,511	
June	26,509	

40.1=11.						
	Quantity	Base Number	Contract	AT	Region	England
% of FP17s for the same patient ID Re-attending within 3 months - Children	156	2,522	6.2%	11.7%	11.5%	12.0%
% of FP17s for the same patient ID Re-attending within 3 months - Adults	649	5,687	11.4%	16.5%	15.8%	15.9%
% of FP17s for the same patient ID Re-attending between 3 & 9 months - Children	1,119	2,522	44.4%	55.4%	60.5%	58.0%
% of FP17s for the same patient ID Re-attending between 3 & 9 months - Adults	2,258	5,687	39.7%	48.6%	51.8%	50.5%
% of FP17s for Band 1 Urgent Courses	652	7,834	8.3%	10.6%	9.5%	9.0%
% of FP17s Relating to Free Repair or Replacements	174	7,834	2.2%	0.6%	0.7%	0.8%
% of FP17s Relating to Continuations	7	7,834	0.1%	0.8%	1.0%	1.1%
% of Patients satisfied with the dentistry they have received	7	11	63.6%	90.9%	92.1%	91.5%
% of Patients satisfied with the time they had to wait for an appointment	8	11	72.7%	87.9%	88.3%	87.9%

^{*} This is based on patients treated on this contract for their most recent course of treatment.

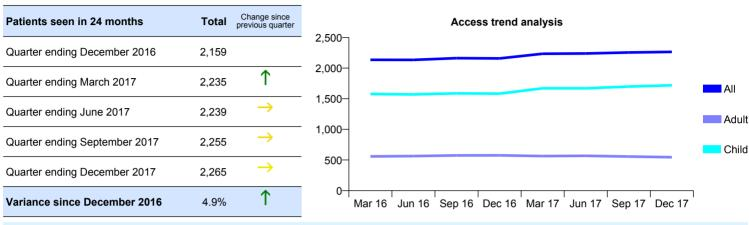


Q67 - Vital Signs At a Glance Contract Report for 183156/0001 - December 2017

Name or company name	Roseacre Dental Practice
Contract type name	GDS Contract
Purpose of contract	General
Contract start date	01/12/2012
Contract end date	

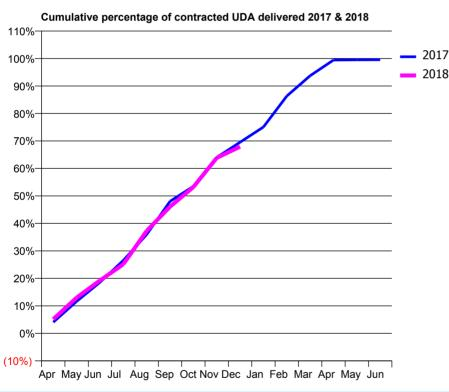
17/18 Contracted general activity (UDA)	4,700
Carry forward general activity (UDA)	21
17/18 Contracted orthodontic activity (UOA)	0
Carry forward orthodontic activity (UOA)	0
Baseline contract value	£127.775.31

ACCESS*



2017

ACTIVITY



	Adjusted Scheduled Acti	vity (UDA)
Month	2017	2018
April	192	242
May	547	611
June	873	905
July	1,247	1,181
August	1,690	1,752
September	2,258	2,166
October	2,514	2,502
November	3,009	3,001
December	3,268	3,192
January	3,529	
February	4,058	
March	4,405	
April	4,674	
May	4,677	
June	4,679	

Q0/12.1.						
	Quantity	Base Number	Contract	AT	Region	England
% of FP17s for the same patient ID Re-attending within 3 months - Children	185	2,251	8.2%	11.7%	11.5%	12.0%
% of FP17s for the same patient ID Re-attending within 3 months - Adults	31	420	7.4%	16.5%	15.8%	15.9%
% of FP17s for the same patient ID Re-attending between 3 & 9 months - Children	1,532	2,251	68.1%	55.4%	60.5%	58.0%
% of FP17s for the same patient ID Re-attending between 3 & 9 months - Adults	269	420	64.0%	48.6%	51.8%	50.5%
% of FP17s for Band 1 Urgent Courses	101	2,484	4.1%	10.6%	9.5%	9.0%
% of FP17s Relating to Free Repair or Replacements	7	2,484	0.3%	0.6%	0.7%	0.8%
% of FP17s Relating to Continuations	0	2,484	0.0%	0.8%	1.0%	1.1%
% of Patients satisfied with the dentistry they have received	3	3	N/A	90.9%	92.1%	91.5%
% of Patients satisfied with the time they had to wait for an appointment	3	3	N/A	87.9%	88.3%	87.9%

^{*} This is based on patients treated on this contract for their most recent course of treatment.
Figures in italics indicate the base number of FP17s or Patient Questionnaire responses are less than 100. N/A is shown where the base number of responses is less than 10 during the period. % is calculated as Quantity/Base number*100



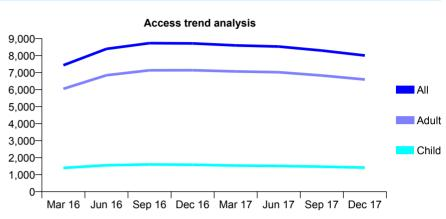
Q67 - Vital Signs At a Glance Contract Report for 183202/0002 - December 2017

Name or company name	Stanhope Road Dental Practice Partnership
Contract type name	GDS Contract
Purpose of contract	General
Contract start date	22/06/2015
Contract end date	

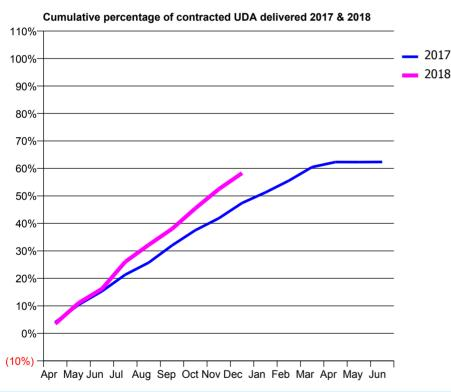
17/18 Contracted general activity (UDA)	28,000
Carry forward general activity (UDA)	0
17/18 Contracted orthodontic activity (UOA)	0
Carry forward orthodontic activity (UOA)	0
Baseline contract value	£704,259.78

ACCESS*





ACTIVITY



Adjusted Scheduled Activity (UDA)				
Month	2017	2018		
April	1,624	972		
May	4,165	3,094		
June	6,135	4,539		
July	8,553	7,293		
August	10,302	9,011		
September	12,809	10,642		
October	15,030	12,734		
November	16,755	14,687		
December	18,989	16,324		
January	20,531			
February	22,236	_		
March	24,235			
April	24,958			
May	24,954			
June	24,969			

40712111						
	Quantity	Base Number	Contract	AT	Region	England
% of FP17s for the same patient ID Re-attending within 3 months - Children	83	1,470	5.6%	11.7%	11.5%	12.0%
% of FP17s for the same patient ID Re-attending within 3 months - Adults	789	6,767	11.7%	16.5%	15.8%	15.9%
% of FP17s for the same patient ID Re-attending between 3 & 9 months - Children	862	1,470	58.6%	55.4%	60.5%	58.0%
% of FP17s for the same patient ID Re-attending between 3 & 9 months - Adults	4,162	6,767	61.5%	48.6%	51.8%	50.5%
% of FP17s for Band 1 Urgent Courses	767	7,877	9.7%	10.6%	9.5%	9.0%
% of FP17s Relating to Free Repair or Replacements	28	7,877	0.4%	0.6%	0.7%	0.8%
% of FP17s Relating to Continuations	89	7,877	1.1%	0.8%	1.0%	1.1%
% of Patients satisfied with the dentistry they have received	19	24	79.2%	90.9%	92.1%	91.5%
% of Patients satisfied with the time they had to wait for an appointment	19	24	79.2%	87.9%	88.3%	87.9%



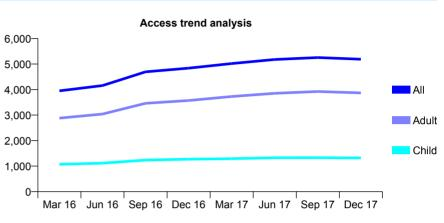
Q67 - Vital Signs At a Glance Contract Report for 183725/0001 - December 2017

Name or company name	Blackbull Road Dental Surgery
Contract type name	GDS Contract
Purpose of contract	General
Contract start date	14/01/2015
Contract end date	

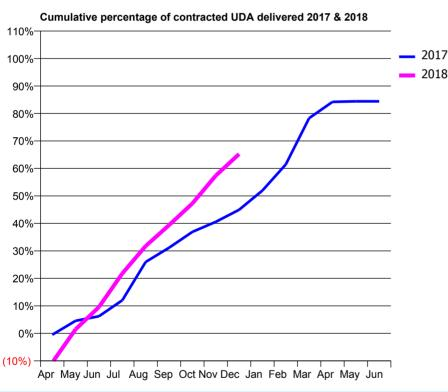
17/18 Contracted general activity (UDA)	18,020
Carry forward general activity (UDA)	2,810
17/18 Contracted orthodontic activity (UOA)	0
Carry forward orthodontic activity (UOA)	0
Baseline contract value	£426,098.87

ACCESS*





ACTIVITY



Adjusted Scheduled Activity (UDA)				
Month	2017	2018		
April	-92	-1,922		
May	825	268		
June	1,123	1,729		
July	2,173	3,928		
August	4,680	5,724		
September	5,614	7,094		
October	6,655	8,515		
November	7,310	10,341		
December	8,102	11,755		
January	9,363			
February	11,072	_		
March	14,110			
April	15,174			
May	15,212			
June	15,210			

	Quantity	Base Number	Contract	AT	Region	England
% of FP17s for the same patient ID Re-attending within 3 months - Children	67	1,037	6.5%	11.7%	11.5%	12.0%
% of FP17s for the same patient ID Re-attending within 3 months - Adults	448	3,114	14.4%	16.5%	15.8%	15.9%
% of FP17s for the same patient ID Re-attending between 3 & 9 months - Children	425	1,037	41.0%	55.4%	60.5%	58.0%
% of FP17s for the same patient ID Re-attending between 3 & 9 months - Adults	971	3,114	31.2%	48.6%	51.8%	50.5%
% of FP17s for Band 1 Urgent Courses	225	3,876	5.8%	10.6%	9.5%	9.0%
% of FP17s Relating to Free Repair or Replacements	2	3,876	0.1%	0.6%	0.7%	0.8%
% of FP17s Relating to Continuations	10	3,876	0.3%	0.8%	1.0%	1.1%
% of Patients satisfied with the dentistry they have received	7	8	N/A	90.9%	92.1%	91.5%
% of Patients satisfied with the time they had to wait for an appointment	6	8	N/A	87.9%	88.3%	87.9%

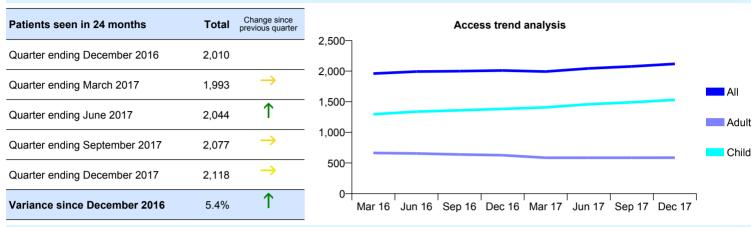


Q67 - Vital Signs At a Glance Contract Report for 186112/0001 - December 2017

Name or company name	Hoo Dental Care Ltd
Contract type name	GDS Contract
Purpose of contract	General
Contract start date	01/04/2011
Contract end date	

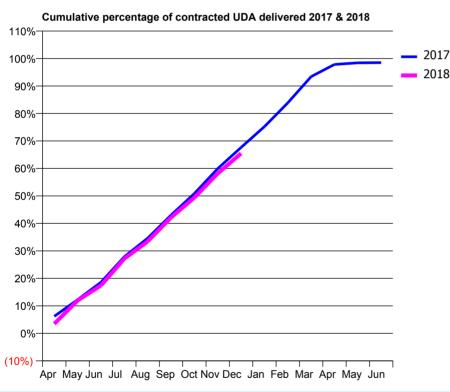
17/18 Contracted general activity (UDA)	5,487
Carry forward general activity (UDA)	82
17/18 Contracted orthodontic activity (UOA)	0
Carry forward orthodontic activity (UOA)	0
Baseline contract value	£144,966.15

ACCESS*



2017

ACTIVITY



Adjusted Scheduled Act	ivity (UDA)
2017	2018
340	190
673	656
1,021	956
1,530	1,490
1,901	1,835
2,360	2,314
2,791	2,710
3,290	3,193
3,712	3,592
4,128	
4,601	
5,125	
5,368	
5,400	
5,404	
	2017 340 673 1,021 1,530 1,901 2,360 2,791 3,290 3,712 4,128 4,601 5,125 5,368 5,400

40712111						
	Quantity	Base Number	Contract	AT	Region	England
% of FP17s for the same patient ID Re-attending within 3 months - Children	206	1,852	11.1%	11.7%	11.5%	12.0%
% of FP17s for the same patient ID Re-attending within 3 months - Adults	86	434	19.8%	16.5%	15.8%	15.9%
% of FP17s for the same patient ID Re-attending between 3 & 9 months - Children	992	1,852	53.6%	55.4%	60.5%	58.0%
% of FP17s for the same patient ID Re-attending between 3 & 9 months - Adults	228	434	52.5%	48.6%	51.8%	50.5%
% of FP17s for Band 1 Urgent Courses	174	2,167	8.0%	10.6%	9.5%	9.0%
% of FP17s Relating to Free Repair or Replacements	0	2,167	0.0%	0.6%	0.7%	0.8%
% of FP17s Relating to Continuations	1	2,167	0.0%	0.8%	1.0%	1.1%
% of Patients satisfied with the dentistry they have received	0	0	N/A	90.9%	92.1%	91.5%
% of Patients satisfied with the time they had to wait for an appointment	0	0	N/A	87.9%	88.3%	87.9%



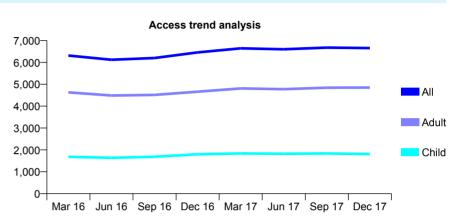
Q67 - Vital Signs At a Glance Contract Report for 192449/0001 - December 2017

Name or company name	Church Hill dental Practice
Contract type name	GDS Contract
Purpose of contract	General
Contract start date	01/04/2013
Contract end date	31/03/2018

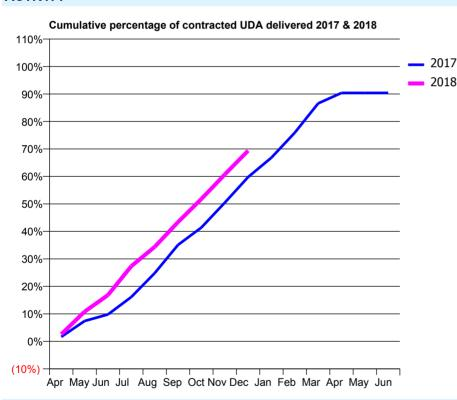
17/18 Contracted general activity (UDA)	22,473
Carry forward general activity (UDA)	0
17/18 Contracted orthodontic activity (UOA)	0
Carry forward orthodontic activity (UOA)	0
Baseline contract value	£518,399.33

ACCESS*





ACTIVITY



	Adjusted Scheduled Act	ivity (UDA)
Month	2017	2018
April	366	581
May	1,667	2,428
June	2,198	3,786
July	3,629	6,149
August	5,575	7,723
September	7,889	9,754
October	9,304	11,641
November	11,335	13,642
December	13,429	15,589
January	15,020	
February	17,059	
March	19,458	
April	20,312	
May	20,313	
June	20,310	

Q0/12.1.						
	Quantity	Base Number	Contract	AT	Region	England
% of FP17s for the same patient ID Re-attending within 3 months - Children	210	2,026	10.4%	11.7%	11.5%	12.0%
% of FP17s for the same patient ID Re-attending within 3 months - Adults	1,139	5,727	19.9%	16.5%	15.8%	15.9%
% of FP17s for the same patient ID Re-attending between 3 & 9 months - Children	1,185	2,026	58.5%	55.4%	60.5%	58.0%
% of FP17s for the same patient ID Re-attending between 3 & 9 months - Adults	2,790	5,727	48.7%	48.6%	51.8%	50.5%
% of FP17s for Band 1 Urgent Courses	1,213	7,308	16.6%	10.6%	9.5%	9.0%
% of FP17s Relating to Free Repair or Replacements	105	7,308	1.4%	0.6%	0.7%	0.8%
% of FP17s Relating to Continuations	43	7,308	0.6%	0.8%	1.0%	1.1%
% of Patients satisfied with the dentistry they have received	8	9	N/A	90.9%	92.1%	91.5%
% of Patients satisfied with the time they had to wait for an appointment	8	9	N/A	87.9%	88.3%	87.9%

^{*} This is based on patients treated on this contract for their most recent course of treatment.
Figures in italics indicate the base number of FP17s or Patient Questionnaire responses are less than 100. N/A is shown where the base number of responses is less than 10 during the period. % is calculated as Quantity/Base number*100



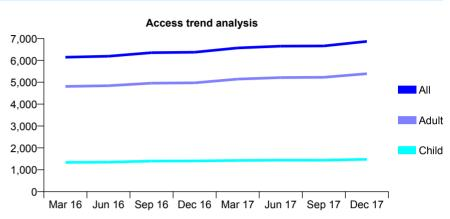
Q67 - Vital Signs At a Glance Contract Report for 192449/0002 - December 2017

Name or company name	Church Hill dental Practice
Contract type name	GDS Contract
Purpose of contract	General
Contract start date	01/04/2013
Contract end date	31/03/2018

17/18 Contracted general activity (UDA)	18,591
Carry forward general activity (UDA)	-262
17/18 Contracted orthodontic activity (UOA)	0
Carry forward orthodontic activity (UOA)	0
Baseline contract value	£434,585.33

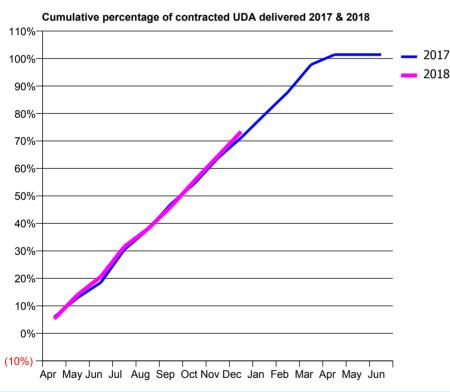
ACCESS*





2017

ACTIVITY



	Adjusted Scheduled Ac	tivity (UDA)
Month	2017	2018
April	1,116	991
May	2,407	2,606
June	3,445	3,840
July	5,662	5,861
August	7,008	7,049
September	8,763	8,583
October	10,125	10,317
November	11,839	11,978
December	13,230	13,644
January	14,785	
February	16,309	_
March	18,177	
April	18,850	
May	18,853	
June	18,853	-

Q0/12.1.						
	Quantity	Base Number	Contract	AT	Region	England
% of FP17s for the same patient ID Re-attending within 3 months - Children	110	1,713	6.4%	11.7%	11.5%	12.0%
% of FP17s for the same patient ID Re-attending within 3 months - Adults	985	6,508	15.1%	16.5%	15.8%	15.9%
% of FP17s for the same patient ID Re-attending between 3 & 9 months - Children	1,098	1,713	64.1%	55.4%	60.5%	58.0%
% of FP17s for the same patient ID Re-attending between 3 & 9 months - Adults	3,900	6,508	59.9%	48.6%	51.8%	50.5%
% of FP17s for Band 1 Urgent Courses	1,041	7,844	13.3%	10.6%	9.5%	9.0%
% of FP17s Relating to Free Repair or Replacements	47	7,844	0.6%	0.6%	0.7%	0.8%
% of FP17s Relating to Continuations	26	7,844	0.3%	0.8%	1.0%	1.1%
% of Patients satisfied with the dentistry they have received	14	15	93.3%	90.9%	92.1%	91.5%
% of Patients satisfied with the time they had to wait for an appointment	14	15	93.3%	87.9%	88.3%	87.9%

^{*} This is based on patients treated on this contract for their most recent course of treatment.
Figures in italics indicate the base number of FP17s or Patient Questionnaire responses are less than 100. N/A is shown where the base number of responses is less than 10 during the period. % is calculated as Quantity/Base number*100



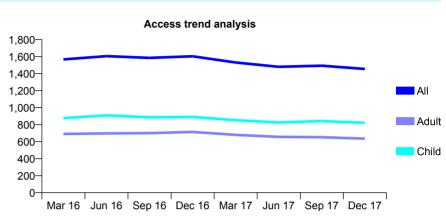
Q67 - Vital Signs At a Glance Contract Report for 192511/0001 - December 2017

Name or company name	Highstreet Medical Dental
Contract type name	GDS Contract
Purpose of contract	General
Contract start date	22/07/2012
Contract end date	

17/18 Contracted general activity (UDA)	5,107
Carry forward general activity (UDA)	-72
17/18 Contracted orthodontic activity (UOA)	0
Carry forward orthodontic activity (UOA)	0
Baseline contract value	£127.679.49

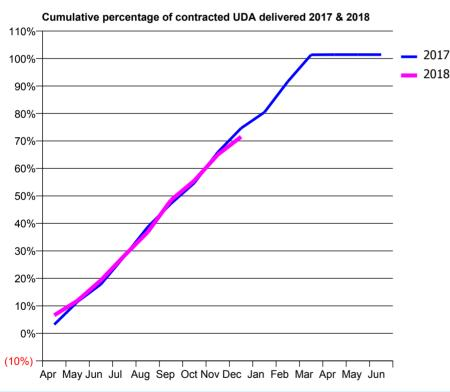
ACCESS*





2017

ACTIVITY



Adjusted Scheduled Activ	vity (UDA)
2017	2018
165	336
589	609
912	988
1,430	1,443
1,974	1,881
2,411	2,476
2,795	2,839
3,364	3,320
3,812	3,653
4,107	
4,678	_
5,175	
5,178	
5,178	
5,178	
	2017 165 589 912 1,430 1,974 2,411 2,795 3,364 3,812 4,107 4,678 5,175 5,178 5,178

40712111						
	Quantity	Base Number	Contract	AT	Region	England
% of FP17s for the same patient ID Re-attending within 3 months - Children	69	833	8.3%	11.7%	11.5%	12.0%
% of FP17s for the same patient ID Re-attending within 3 months - Adults	109	542	20.1%	16.5%	15.8%	15.9%
% of FP17s for the same patient ID Re-attending between 3 & 9 months - Children	414	833	49.7%	55.4%	60.5%	58.0%
% of FP17s for the same patient ID Re-attending between 3 & 9 months - Adults	239	542	44.1%	48.6%	51.8%	50.5%
% of FP17s for Band 1 Urgent Courses	124	1,198	10.4%	10.6%	9.5%	9.0%
% of FP17s Relating to Free Repair or Replacements	0	1,198	0.0%	0.6%	0.7%	0.8%
% of FP17s Relating to Continuations	0	1,198	0.0%	0.8%	1.0%	1.1%
% of Patients satisfied with the dentistry they have received	2	3	N/A	90.9%	92.1%	91.5%
% of Patients satisfied with the time they had to wait for an appointment	2	3	N/A	87.9%	88.3%	87.9%

^{*} This is based on patients treated on this contract for their most recent course of treatment.
Figures in italics indicate the base number of FP17s or Patient Questionnaire responses are less than 100. N/A is shown where the base number of responses is less than 10 during the period. % is calculated as Quantity/Base number*100



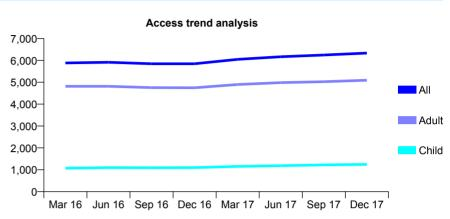
Q67 - Vital Signs At a Glance Contract Report for 193224/0001 - December 2017

Name or company name	Wyndcott Ltd
Contract type name	GDS Contract
Purpose of contract	General
Contract start date	01/04/2013
Contract end date	

17/18 Contracted general activity (UDA)	15,384
Carry forward general activity (UDA)	-209
17/18 Contracted orthodontic activity (UOA)	0
Carry forward orthodontic activity (UOA)	0
Baseline contract value	£380,441.71

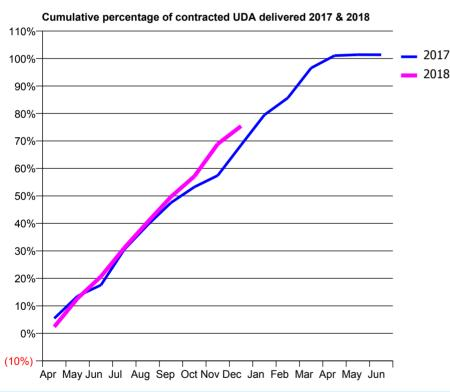
ACCESS*





2017

ACTIVITY



	Adjusted Scheduled Ac	tivity (UDA)
Month	2017	2018
April	837	367
May	2,088	1,961
June	2,706	3,184
July	4,693	4,787
August	6,067	6,236
September	7,314	7,647
October	8,192	8,790
November	8,833	10,601
December	10,542	11,603
January	12,227	
February	13,178	_
March	14,853	
April	15,544	
May	15,597	
June	15,592	

Q0/12/1						
	Quantity	Base Number	Contract	AT	Region	England
% of FP17s for the same patient ID Re-attending within 3 months - Children	76	1,411	5.4%	11.7%	11.5%	12.0%
% of FP17s for the same patient ID Re-attending within 3 months - Adults	602	5,569	10.8%	16.5%	15.8%	15.9%
% of FP17s for the same patient ID Re-attending between 3 & 9 months - Children	802	1,411	56.8%	55.4%	60.5%	58.0%
% of FP17s for the same patient ID Re-attending between 3 & 9 months - Adults	3,121	5,569	56.0%	48.6%	51.8%	50.5%
% of FP17s for Band 1 Urgent Courses	627	5,879	10.7%	10.6%	9.5%	9.0%
% of FP17s Relating to Free Repair or Replacements	12	5,879	0.2%	0.6%	0.7%	0.8%
% of FP17s Relating to Continuations	17	5,879	0.3%	0.8%	1.0%	1.1%
% of Patients satisfied with the dentistry they have received	15	17	88.2%	90.9%	92.1%	91.5%
% of Patients satisfied with the time they had to wait for an appointment	16	17	94.1%	87.9%	88.3%	87.9%



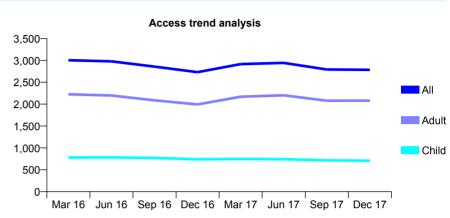
Q67 - Vital Signs At a Glance Contract Report for 195081/0001 - December 2017

Name or company name	Photay and Associates
Contract type name	GDS Contract
Purpose of contract	General
Contract start date	16/11/2013
Contract end date	

17/18 Contracted general activity (UDA)	8,016
Carry forward general activity (UDA)	-145
17/18 Contracted orthodontic activity (UOA)	0
Carry forward orthodontic activity (UOA)	0
Baseline contract value	£229,634.48

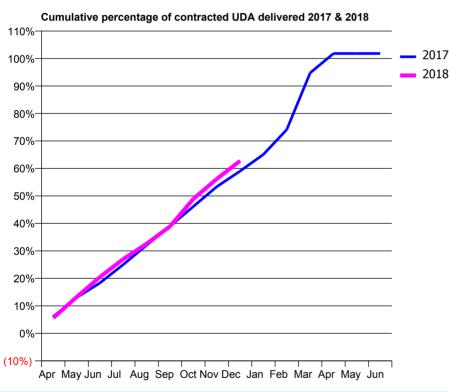
ACCESS*





2017

ACTIVITY



Adjusted Scheduled Activ	vity (UDA)
2017	2018
493	450
1,043	1,060
1,471	1,644
2,009	2,167
2,572	2,614
3,124	3,119
3,701	3,922
4,276	4,503
4,731	5,032
5,217	
5,944	
7,595	
8,161	
8,161	
8,161	
	2017 493 1,043 1,471 2,009 2,572 3,124 3,701 4,276 4,731 5,217 5,944 7,595 8,161 8,161

40712111						
	Quantity	Base Number	Contract	AT	Region	England
% of FP17s for the same patient ID Re-attending within 3 months - Children	36	549	6.6%	11.7%	11.5%	12.0%
% of FP17s for the same patient ID Re-attending within 3 months - Adults	265	1,582	16.8%	16.5%	15.8%	15.9%
% of FP17s for the same patient ID Re-attending between 3 & 9 months - Children	169	549	30.8%	55.4%	60.5%	58.0%
% of FP17s for the same patient ID Re-attending between 3 & 9 months - Adults	490	1,582	31.0%	48.6%	51.8%	50.5%
% of FP17s for Band 1 Urgent Courses	284	1,920	14.8%	10.6%	9.5%	9.0%
% of FP17s Relating to Free Repair or Replacements	2	1,920	0.1%	0.6%	0.7%	0.8%
% of FP17s Relating to Continuations	22	1,920	1.1%	0.8%	1.0%	1.1%
% of Patients satisfied with the dentistry they have received	5	6	N/A	90.9%	92.1%	91.5%
% of Patients satisfied with the time they had to wait for an appointment	6	6	N/A	87.9%	88.3%	87.9%

^{*} This is based on patients treated on this contract for their most recent course of treatment.
Figures in italics indicate the base number of FP17s or Patient Questionnaire responses are less than 100. N/A is shown where the base number of responses is less than 10 during the period. % is calculated as Quantity/Base number*100



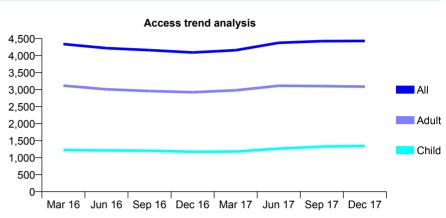
Q67 - Vital Signs At a Glance Contract Report for 195081/0002 - December 2017

Name or company name	Photay and Associates
Contract type name	GDS Contract
Purpose of contract	General
Contract start date	16/11/2013
Contract end date	

17/18 Contracted general activity (UDA)	10,027
Carry forward general activity (UDA)	-201
17/18 Contracted orthodontic activity (UOA)	0
Carry forward orthodontic activity (UOA)	0
Baseline contract value	£282,056.26

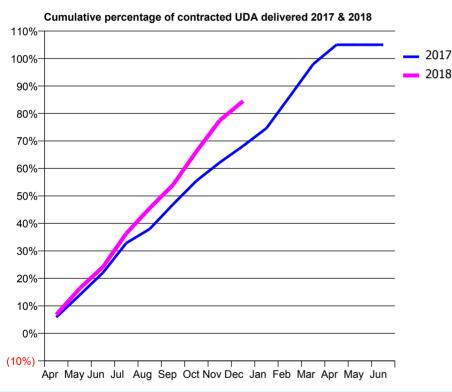
ACCESS*





2017

ACTIVITY



	Adjusted Scheduled Act	ivity (UDA)
Month	2017	2018
April	587	683
May	1,396	1,635
June	2,213	2,425
July	3,295	3,647
August	3,808	4,565
September	4,705	5,418
October	5,563	6,635
November	6,232	7,768
December	6,836	8,471
January	7,484	
February	8,643	_
March	9,819	
April	10,528	
May	10,528	
June	10,528	

40712111						
	Quantity	Base Number	Contract	AT	Region	England
% of FP17s for the same patient ID Re-attending within 3 months - Children	68	1,241	5.5%	11.7%	11.5%	12.0%
% of FP17s for the same patient ID Re-attending within 3 months - Adults	210	2,530	8.3%	16.5%	15.8%	15.9%
% of FP17s for the same patient ID Re-attending between 3 & 9 months - Children	405	1,241	32.6%	55.4%	60.5%	58.0%
% of FP17s for the same patient ID Re-attending between 3 & 9 months - Adults	783	2,530	30.9%	48.6%	51.8%	50.5%
% of FP17s for Band 1 Urgent Courses	253	3,403	7.4%	10.6%	9.5%	9.0%
% of FP17s Relating to Free Repair or Replacements	12	3,403	0.4%	0.6%	0.7%	0.8%
% of FP17s Relating to Continuations	16	3,403	0.5%	0.8%	1.0%	1.1%
% of Patients satisfied with the dentistry they have received	4	4	N/A	90.9%	92.1%	91.5%
% of Patients satisfied with the time they had to wait for an appointment	4	4	N/A	87.9%	88.3%	87.9%

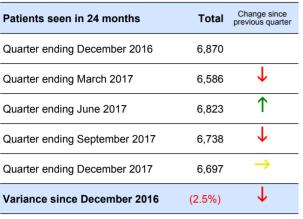


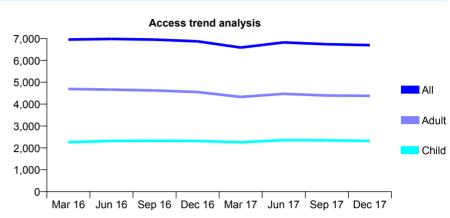
Q67 - Vital Signs At a Glance Contract Report for 195081/0003 - December 2017

Name or company name	Photay and Associates
Contract type name	GDS Contract
Purpose of contract	General
Contract start date	16/11/2013
Contract end date	

17/18 Contracted general activity (UDA)	16,891
Carry forward general activity (UDA)	-142
17/18 Contracted orthodontic activity (UOA)	0
Carry forward orthodontic activity (UOA)	0
Baseline contract value	£417.699.71

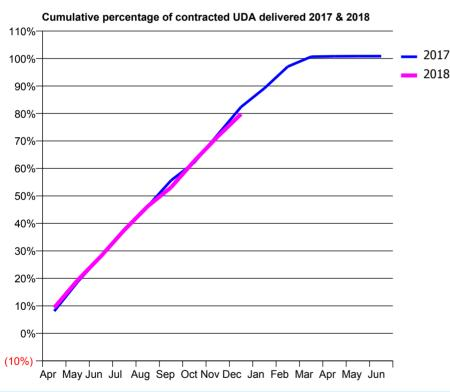
ACCESS*





2017

ACTIVITY



	Adjusted Scheduled Act	tivity (UDA)
Month	2017	2018
April	1,366	1,579
May	3,156	3,270
June	4,749	4,740
July	6,327	6,352
August	7,805	7,808
September	9,395	8,972
October	10,503	10,603
November	12,214	12,094
December	13,912	13,476
January	15,060	
February	16,393	_
March	17,001	
April	17,025	
May	17,031	
June	17,032	

Q0/12/11						
	Quantity	Base Number	Contract	AT	Region	England
% of FP17s for the same patient ID Re-attending within 3 months - Children	172	2,438	7.1%	11.7%	11.5%	12.0%
% of FP17s for the same patient ID Re-attending within 3 months - Adults	512	4,020	12.7%	16.5%	15.8%	15.9%
% of FP17s for the same patient ID Re-attending between 3 & 9 months - Children	1,181	2,438	48.4%	55.4%	60.5%	58.0%
% of FP17s for the same patient ID Re-attending between 3 & 9 months - Adults	1,498	4,020	37.3%	48.6%	51.8%	50.5%
% of FP17s for Band 1 Urgent Courses	475	6,434	7.4%	10.6%	9.5%	9.0%
% of FP17s Relating to Free Repair or Replacements	52	6,434	0.8%	0.6%	0.7%	0.8%
% of FP17s Relating to Continuations	84	6,434	1.3%	0.8%	1.0%	1.1%
% of Patients satisfied with the dentistry they have received	7	8	N/A	90.9%	92.1%	91.5%
% of Patients satisfied with the time they had to wait for an appointment	7	8	N/A	87.9%	88.3%	87.9%



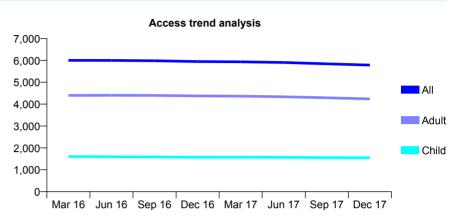
Q67 - Vital Signs At a Glance Contract Report for 196770/0001 - December 2017

Name or company name	Simply Bright
Contract type name	GDS Contract
Purpose of contract	General
Contract start date	01/06/2011
Contract end date	

17/18 Contracted general activity (UDA)	14,148
Carry forward general activity (UDA)	424
17/18 Contracted orthodontic activity (UOA)	0
Carry forward orthodontic activity (UOA)	0
Baseline contract value	£376,540.05

ACCESS*

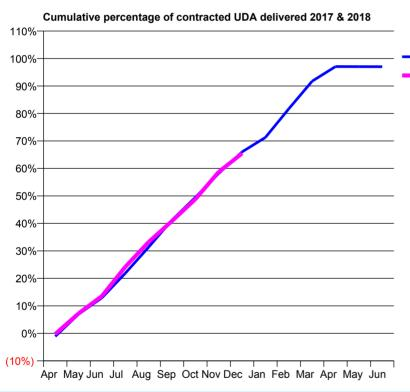




2017

2018

ACTIVITY



	Adjusted Scheduled Acti	ivity (UDA)
Month	2017	2018
April	-158	-37
May	986	1,028
June	1,833	1,924
July	3,094	3,426
August	4,441	4,704
September	5,831	5,782
October	7,001	6,906
November	8,230	8,315
December	9,339	9,260
January	10,087	
February	11,558	_
March	12,978	
April	13,731	
May	13,727	
June	13,723	

40/12/1						
	Quantity	Base Number	Contract	AT	Region	England
% of FP17s for the same patient ID Re-attending within 3 months - Children	109	1,900	5.7%	11.7%	11.5%	12.0%
% of FP17s for the same patient ID Re-attending within 3 months - Adults	431	4,275	10.1%	16.5%	15.8%	15.9%
% of FP17s for the same patient ID Re-attending between 3 & 9 months - Children	1,287	1,900	67.7%	55.4%	60.5%	58.0%
% of FP17s for the same patient ID Re-attending between 3 & 9 months - Adults	2,388	4,275	55.9%	48.6%	51.8%	50.5%
% of FP17s for Band 1 Urgent Courses	284	5,417	5.2%	10.6%	9.5%	9.0%
% of FP17s Relating to Free Repair or Replacements	36	5,417	0.7%	0.6%	0.7%	0.8%
% of FP17s Relating to Continuations	50	5,417	0.9%	0.8%	1.0%	1.1%
% of Patients satisfied with the dentistry they have received	8	9	N/A	90.9%	92.1%	91.5%
% of Patients satisfied with the time they had to wait for an appointment	8	9	N/A	87.9%	88.3%	87.9%

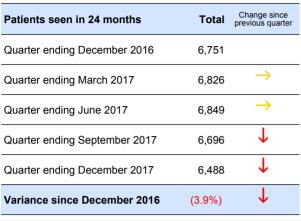


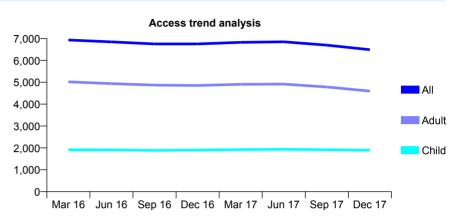
Q67 - Vital Signs At a Glance Contract Report for 196770/0002 - December 2017

Name or company name	Simply Bright
Contract type name	GDS Contract
Purpose of contract	General
Contract start date	01/06/2011
Contract end date	

17/18 Contracted general activity (UDA)	18,000
Carry forward general activity (UDA)	272
17/18 Contracted orthodontic activity (UOA)	0
Carry forward orthodontic activity (UOA)	0
Baseline contract value	£477,969.60

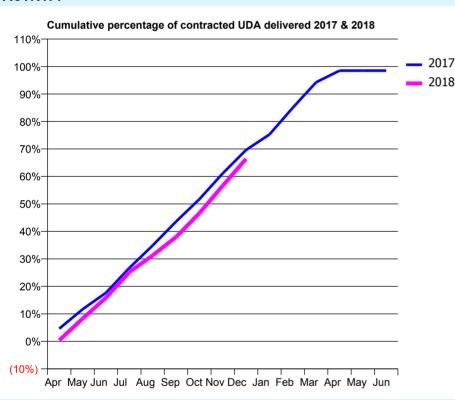
ACCESS*





2017

ACTIVITY



	Adjusted Scheduled Act	ivity (UDA)
Month	2017	2018
April	831	69
May	2,105	1,492
June	3,181	2,853
July	4,809	4,535
August	6,277	5,628
September	7,844	6,828
October	9,312	8,394
November	11,001	10,193
December	12,533	11,954
January	13,546	
February	15,301	_
March	16,969	
April	17,726	
May	17,727	
June	17,727	

Q0/12/11						
	Quantity	Base Number	Contract	AT	Region	England
% of FP17s for the same patient ID Re-attending within 3 months - Children	106	1,725	6.1%	11.7%	11.5%	12.0%
% of FP17s for the same patient ID Re-attending within 3 months - Adults	554	4,159	13.3%	16.5%	15.8%	15.9%
% of FP17s for the same patient ID Re-attending between 3 & 9 months - Children	743	1,725	43.1%	55.4%	60.5%	58.0%
% of FP17s for the same patient ID Re-attending between 3 & 9 months - Adults	1,887	4,159	45.4%	48.6%	51.8%	50.5%
% of FP17s for Band 1 Urgent Courses	529	5,587	9.5%	10.6%	9.5%	9.0%
% of FP17s Relating to Free Repair or Replacements	64	5,587	1.1%	0.6%	0.7%	0.8%
% of FP17s Relating to Continuations	70	5,587	1.3%	0.8%	1.0%	1.1%
% of Patients satisfied with the dentistry they have received	11	11	100.0%	90.9%	92.1%	91.5%
% of Patients satisfied with the time they had to wait for an appointment	11	11	100.0%	87.9%	88.3%	87.9%



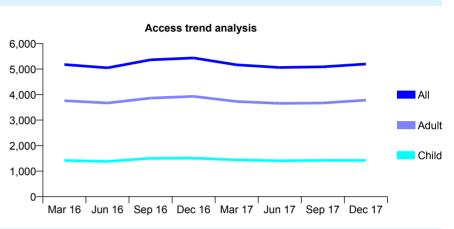
Q67 - Vital Signs At a Glance Contract Report for 196940/0001 - December 2017

Name or company name	Mazdak Eyrumlu and Azad Eyrumlu
Contract type name	GDS Contract
Purpose of contract	General
Contract start date	01/04/2013
Contract end date	

17/18 Contracted general activity (UDA)	19,344
Carry forward general activity (UDA)	117
17/18 Contracted orthodontic activity (UOA)	0
Carry forward orthodontic activity (UOA)	0
Baseline contract value	£565,420.58

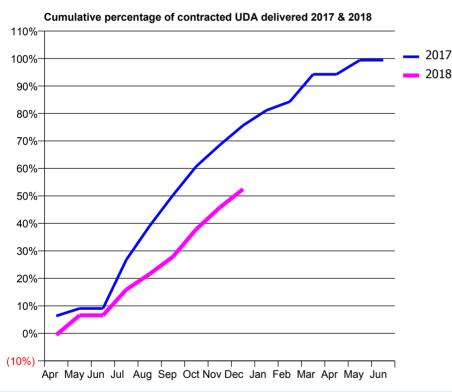
ACCESS*





2017

ACTIVITY



	Adjusted Scheduled Act	ivity (UDA)
Month	2017	2018
April	1,230	-117
May	1,752	1,270
June	1,755	1,270
July	5,179	3,082
August	7,565	4,180
September	9,729	5,402
October	11,762	7,341
November	13,247	8,852
December	14,632	10,150
January	15,695	
February	16,307	_
March	18,229	
April	18,229	
May	19,226	
June	19,226	

40712111						
	Quantity	Base Number	Contract	AT	Region	England
% of FP17s for the same patient ID Re-attending within 3 months - Children	129	1,351	9.5%	11.7%	11.5%	12.0%
% of FP17s for the same patient ID Re-attending within 3 months - Adults	664	3,274	20.3%	16.5%	15.8%	15.9%
% of FP17s for the same patient ID Re-attending between 3 & 9 months - Children	506	1,351	37.5%	55.4%	60.5%	58.0%
% of FP17s for the same patient ID Re-attending between 3 & 9 months - Adults	1,064	3,274	32.5%	48.6%	51.8%	50.5%
% of FP17s for Band 1 Urgent Courses	656	4,354	15.1%	10.6%	9.5%	9.0%
% of FP17s Relating to Free Repair or Replacements	14	4,354	0.3%	0.6%	0.7%	0.8%
% of FP17s Relating to Continuations	105	4,354	2.4%	0.8%	1.0%	1.1%
% of Patients satisfied with the dentistry they have received	7	7	N/A	90.9%	92.1%	91.5%
% of Patients satisfied with the time they had to wait for an appointment	6	7	N/A	87.9%	88.3%	87.9%

^{*} This is based on patients treated on this contract for their most recent course of treatment.
Figures in italics indicate the base number of FP17s or Patient Questionnaire responses are less than 100. N/A is shown where the base number of responses is less than 10 during the period. % is calculated as Quantity/Base number*100



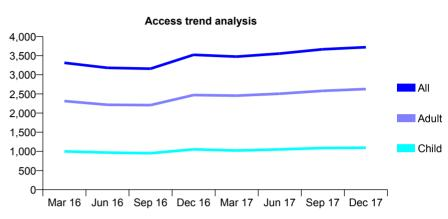
Q67 - Vital Signs At a Glance Contract Report for 196940/0002 - December 2017

Name or company name	Mazdak Eyrumlu and Azad Eyrumlu
Contract type name	GDS Contract
Purpose of contract	General
Contract start date	14/02/2014
Contract end date	

17/18 Contracted general activity (UDA)	10,620
Carry forward general activity (UDA)	-213
17/18 Contracted orthodontic activity (UOA)	0
Carry forward orthodontic activity (UOA)	0
Baseline contract value	£302,306.94

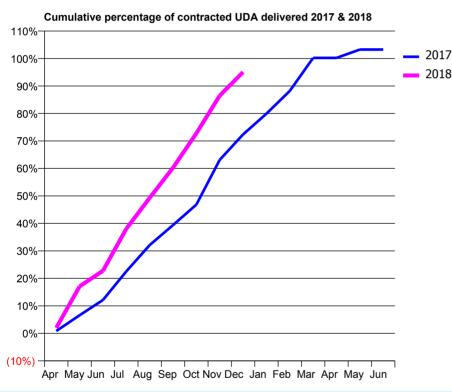
ACCESS*





2017

ACTIVITY



	Adjusted Scheduled Acti	ivity (UDA)
Month	2017	2018
April	92	213
May	700	1,814
June	1,290	2,418
July	2,394	4,041
August	3,411	5,236
September	4,183	6,402
October	4,974	7,729
November	6,705	9,186
December	7,687	10,093
January	8,487	
February	9,366	
March	10,642	
April	10,642	
May	10,963	
June	10,963	

40712111						
	Quantity	Base Number	Contract	AT	Region	England
% of FP17s for the same patient ID Re-attending within 3 months - Children	78	979	8.0%	11.7%	11.5%	12.0%
% of FP17s for the same patient ID Re-attending within 3 months - Adults	389	2,069	18.8%	16.5%	15.8%	15.9%
% of FP17s for the same patient ID Re-attending between 3 & 9 months - Children	356	979	36.4%	55.4%	60.5%	58.0%
% of FP17s for the same patient ID Re-attending between 3 & 9 months - Adults	521	2,069	25.2%	48.6%	51.8%	50.5%
% of FP17s for Band 1 Urgent Courses	509	2,970	17.1%	10.6%	9.5%	9.0%
% of FP17s Relating to Free Repair or Replacements	1	2,970	0.0%	0.6%	0.7%	0.8%
% of FP17s Relating to Continuations	28	2,970	0.9%	0.8%	1.0%	1.1%
% of Patients satisfied with the dentistry they have received	4	4	N/A	90.9%	92.1%	91.5%
% of Patients satisfied with the time they had to wait for an appointment	3	4	N/A	87.9%	88.3%	87.9%

^{*} This is based on patients treated on this contract for their most recent course of treatment.
Figures in italics indicate the base number of FP17s or Patient Questionnaire responses are less than 100. N/A is shown where the base number of responses is less than 10 during the period. % is calculated as Quantity/Base number*100



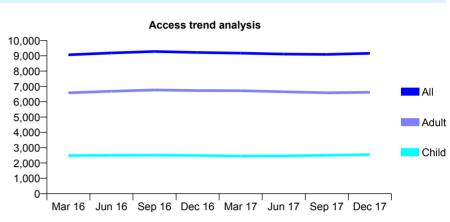
Q67 - Vital Signs At a Glance Contract Report for 199907/0001 - December 2017

Name or company name	Maidstone Dental Care Ltd
Contract type name	GDS Contract
Purpose of contract	General
Contract start date	01/06/2008
Contract end date	

17/18 Contracted general activity (UDA)	25,840
Carry forward general activity (UDA)	-403
17/18 Contracted orthodontic activity (UOA)	0
Carry forward orthodontic activity (UOA)	0
Baseline contract value	£639,000.70

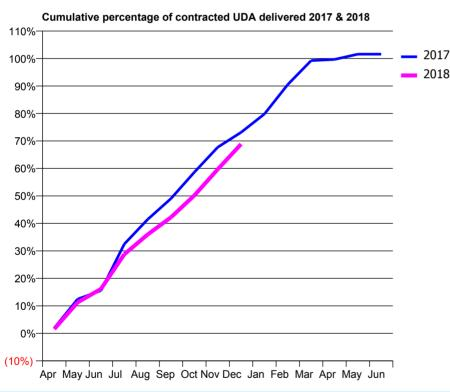
ACCESS*





2017

ACTIVITY



	Adjusted Scheduled A	ctivity (UDA)
Month	2017	2018
April	506	403
May	3,221	2,916
June	4,023	4,182
July	8,400	7,434
August	10,713	9,295
September	12,678	10,912
October	15,153	12,969
November	17,496	15,424
December	18,898	17,795
January	20,622	
February	23,390	
March	25,644	
April	25,753	
May	26,242	
June	26,242	

QUALITY

40712111						
	Quantity	Base Number	Contract	AT	Region	England
% of FP17s for the same patient ID Re-attending within 3 months - Children	148	2,604	5.7%	11.7%	11.5%	12.0%
% of FP17s for the same patient ID Re-attending within 3 months - Adults	762	5,905	12.9%	16.5%	15.8%	15.9%
% of FP17s for the same patient ID Re-attending between 3 & 9 months - Children	1,529	2,604	58.7%	55.4%	60.5%	58.0%
% of FP17s for the same patient ID Re-attending between 3 & 9 months - Adults	2,966	5,905	50.2%	48.6%	51.8%	50.5%
% of FP17s for Band 1 Urgent Courses	740	8,245	9.0%	10.6%	9.5%	9.0%
% of FP17s Relating to Free Repair or Replacements	53	8,245	0.6%	0.6%	0.7%	0.8%
% of FP17s Relating to Continuations	111	8,245	1.3%	0.8%	1.0%	1.1%
% of Patients satisfied with the dentistry they have received	7	7	N/A	90.9%	92.1%	91.5%
% of Patients satisfied with the time they had to wait for an appointment	6	7	N/A	87.9%	88.3%	87.9%

* This is based on patients treated on this contract for their most recent course of treatment.
Figures in italics indicate the base number of FP17s or Patient Questionnaire responses are less than 100. N/A is shown where the base number of responses is less than 10 during the period. % is calculated as Quantity/Base number*100



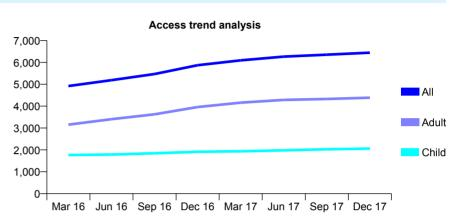
Q67 - Vital Signs At a Glance Contract Report for 203769/0002 - December 2017

Name or company name	MR CP DE LANGE
Contract type name	GDS Contract
Purpose of contract	General
Contract start date	04/04/2011
Contract end date	

17/18 Contracted general activity (UDA)	16,998
Carry forward general activity (UDA)	-322
17/18 Contracted orthodontic activity (UOA)	0
Carry forward orthodontic activity (UOA)	0
Baseline contract value	£435,952.80

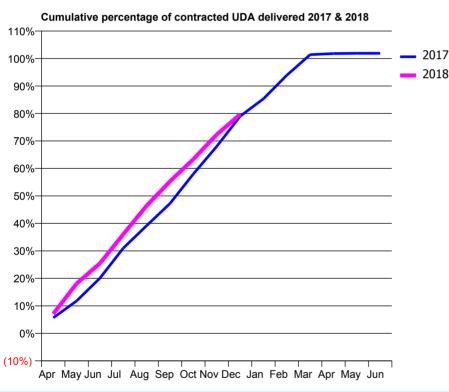
ACCESS*





2017

ACTIVITY



	Adjusted Scheduled Ad	tivity (UDA)
Month	2017	2018
April	965	1,208
May	2,007	3,080
June	3,419	4,335
July	5,276	6,132
August	6,664	7,898
September	8,035	9,403
October	9,863	10,771
November	11,559	12,293
December	13,423	13,544
January	14,506	
February	15,959	_
March	17,235	
April	17,303	
May	17,320	
June	17,320	

40712111						
	Quantity	Base Number	Contract	AT	Region	England
% of FP17s for the same patient ID Re-attending within 3 months - Children	112	2,014	5.6%	11.7%	11.5%	12.0%
% of FP17s for the same patient ID Re-attending within 3 months - Adults	516	3,983	13.0%	16.5%	15.8%	15.9%
% of FP17s for the same patient ID Re-attending between 3 & 9 months - Children	729	2,014	36.2%	55.4%	60.5%	58.0%
% of FP17s for the same patient ID Re-attending between 3 & 9 months - Adults	1,700	3,983	42.7%	48.6%	51.8%	50.5%
% of FP17s for Band 1 Urgent Courses	534	5,940	9.0%	10.6%	9.5%	9.0%
% of FP17s Relating to Free Repair or Replacements	23	5,940	0.4%	0.6%	0.7%	0.8%
% of FP17s Relating to Continuations	16	5,940	0.3%	0.8%	1.0%	1.1%
% of Patients satisfied with the dentistry they have received	5	6	N/A	90.9%	92.1%	91.5%
% of Patients satisfied with the time they had to wait for an appointment	5	6	N/A	87.9%	88.3%	87.9%

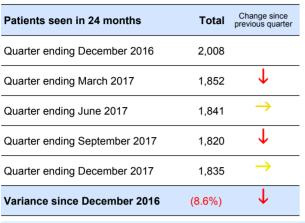


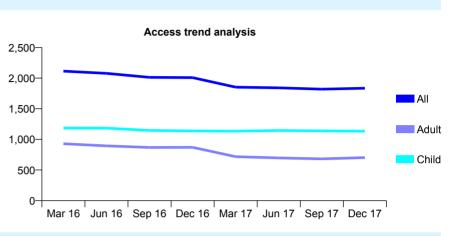
Q67 - Vital Signs At a Glance Contract Report for 205079/0003 - December 2017

Name or company name	MR PR GARROD
Contract type name	GDS Contract
Purpose of contract	General
Contract start date	01/04/2010
Contract end date	

17/18 Contracted general activity (UDA)	5,871
Carry forward general activity (UDA)	0
17/18 Contracted orthodontic activity (UOA)	0
Carry forward orthodontic activity (UOA)	0
Baseline contract value	£149,593.06

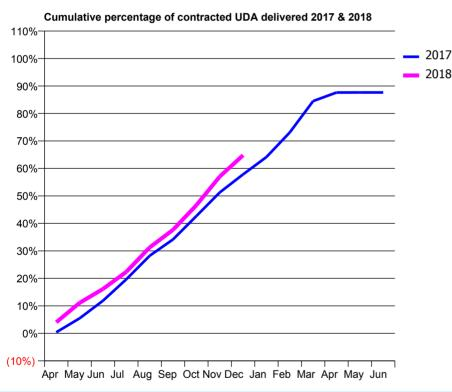
ACCESS*





2017

ACTIVITY



	Adjusted Scheduled Act	tivity (UDA)
Month	2017	2018
April	23	238
May	321	652
June	698	948
July	1,154	1,314
August	1,657	1,836
September	2,007	2,212
October	2,505	2,738
November	3,009	3,349
December	3,396	3,804
January	3,766	
February	4,291	
March	4,961	
April	5,144	
May	5,146	
June	5,146	·

40712111						
	Quantity	Base Number	Contract	AT	Region	England
% of FP17s for the same patient ID Re-attending within 3 months - Children	65	1,368	4.8%	11.7%	11.5%	12.0%
% of FP17s for the same patient ID Re-attending within 3 months - Adults	63	566	11.1%	16.5%	15.8%	15.9%
% of FP17s for the same patient ID Re-attending between 3 & 9 months - Children	941	1,368	68.8%	55.4%	60.5%	58.0%
% of FP17s for the same patient ID Re-attending between 3 & 9 months - Adults	321	566	56.7%	48.6%	51.8%	50.5%
% of FP17s for Band 1 Urgent Courses	45	1,848	2.4%	10.6%	9.5%	9.0%
% of FP17s Relating to Free Repair or Replacements	0	1,848	0.0%	0.6%	0.7%	0.8%
% of FP17s Relating to Continuations	0	1,848	0.0%	0.8%	1.0%	1.1%
% of Patients satisfied with the dentistry they have received	1	1	N/A	90.9%	92.1%	91.5%
% of Patients satisfied with the time they had to wait for an appointment	1	1	N/A	87.9%	88.3%	87.9%

^{*} This is based on patients treated on this contract for their most recent course of treatment.
Figures in italics indicate the base number of FP17s or Patient Questionnaire responses are less than 100. N/A is shown where the base number of responses is less than 10 during the period. % is calculated as Quantity/Base number*100



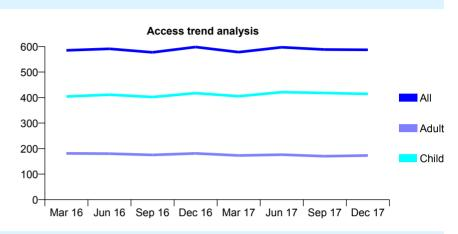
Q67 - Vital Signs At a Glance Contract Report for 210021/0001 - December 2017

Name or company name	MR PK DOWNES
Contract type name	GDS Contract
Purpose of contract	General and Orthodontic
Contract start date	01/04/2006
Contract end date	

17/18 Contracted general activity (UDA)	1,025
Carry forward general activity (UDA)	-21
17/18 Contracted orthodontic activity (UOA)	0
Carry forward orthodontic activity (UOA)	0
Baseline contract value	£27.390.36

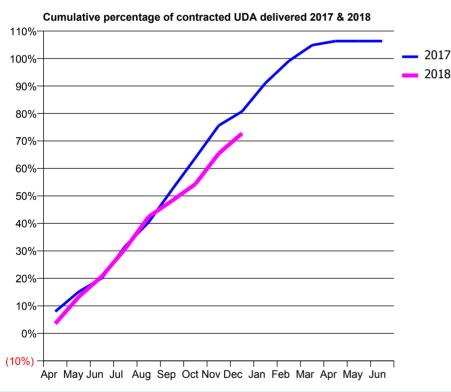
ACCESS*

Patients seen in 24 months	Total	Change since previous quarter
Quarter ending December 2016	598	
Quarter ending March 2017	578	1
Quarter ending June 2017	597	1
Quarter ending September 2017	588	→
Quarter ending December 2017	587	\rightarrow
Variance since December 2016	(1.8%)	\



2017

ACTIVITY



	Adjusted Scheduled	d Activity (UDA)
Month	2017	2018
April	81	36
May	155	136
June	206	213
July	325	316
August	414	435
September	536	495
October	654	557
November	775	671
December	828	746
January	933	
February	1,015	
March	1,075	
April	1,090	
May	1,090	
June	1,090	

COALITI						
	Quantity	Base Number	Contract	AT	Region	England
% of FP17s for the same patient ID Re-attending within 3 months - Children	19	476	4.0%	11.7%	11.5%	12.0%
% of FP17s for the same patient ID Re-attending within 3 months - Adults	7	120	5.8%	16.5%	15.8%	15.9%
% of FP17s for the same patient ID Re-attending between 3 & 9 months - Children	287	476	60.3%	55.4%	60.5%	58.0%
% of FP17s for the same patient ID Re-attending between 3 & 9 months - Adults	66	120	55.0%	48.6%	51.8%	50.5%
% of FP17s for Band 1 Urgent Courses	14	572	2.4%	10.6%	9.5%	9.0%
% of FP17s Relating to Free Repair or Replacements	0	572	0.0%	0.6%	0.7%	0.8%
% of FP17s Relating to Continuations	0	572	0.0%	0.8%	1.0%	1.1%
% of Patients satisfied with the dentistry they have received	2	2	N/A	90.9%	92.1%	91.5%
% of Patients satisfied with the time they had to wait for an appointment	2	2	N/A	87.9%	88.3%	87.9%

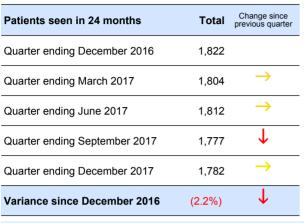


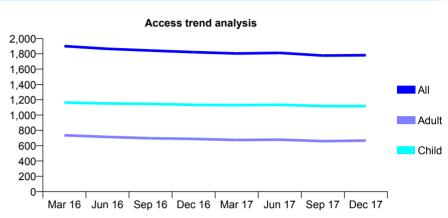
Q67 - Vital Signs At a Glance Contract Report for 210307/0001 - December 2017

Name or company name	MR HM WINSTONE
Contract type name	GDS Contract
Purpose of contract	General
Contract start date	01/04/2006
Contract end date	

17/18 Contracted general activity (UDA)	4,664
Carry forward general activity (UDA)	-52
17/18 Contracted orthodontic activity (UOA)	0
Carry forward orthodontic activity (UOA)	0
Baseline contract value	£115,336.66

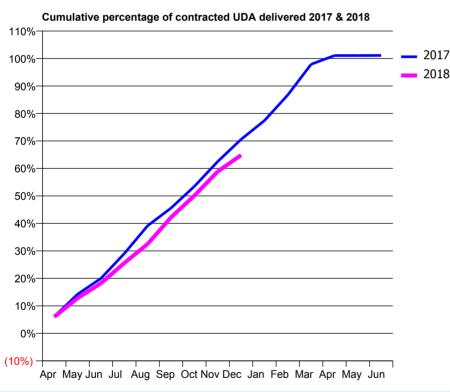
ACCESS*





2017

ACTIVITY



	Adjusted Scheduled Activ	vity (UDA)
Month	2017	2018
April	286	281
May	665	597
June	934	850
July	1,355	1,193
August	1,827	1,517
September	2,126	1,969
October	2,494	2,337
November	2,917	2,746
December	3,292	3,025
January	3,609	
February	4,046	_
March	4,566	
April	4,713	
May	4,713	
June	4,715	

40 7 (201)						
	Quantity	Base Number	Contract	AT	Region	England
% of FP17s for the same patient ID Re-attending within 3 months - Children	112	1,343	8.3%	11.7%	11.5%	12.0%
% of FP17s for the same patient ID Re-attending within 3 months - Adults	88	539	16.3%	16.5%	15.8%	15.9%
% of FP17s for the same patient ID Re-attending between 3 & 9 months - Children	877	1,343	65.3%	55.4%	60.5%	58.0%
% of FP17s for the same patient ID Re-attending between 3 & 9 months - Adults	310	539	57.5%	48.6%	51.8%	50.5%
% of FP17s for Band 1 Urgent Courses	90	1,789	5.0%	10.6%	9.5%	9.0%
% of FP17s Relating to Free Repair or Replacements	1	1,789	0.1%	0.6%	0.7%	0.8%
% of FP17s Relating to Continuations	1	1,789	0.1%	0.8%	1.0%	1.1%
% of Patients satisfied with the dentistry they have received	1	1	N/A	90.9%	92.1%	91.5%
% of Patients satisfied with the time they had to wait for an appointment	1	1	N/A	87.9%	88.3%	87.9%

^{*} This is based on patients treated on this contract for their most recent course of treatment.



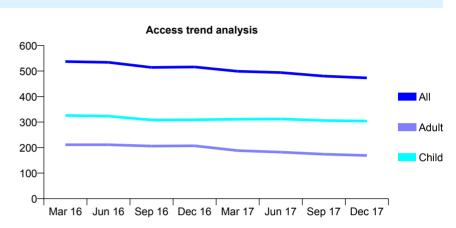
Q67 - Vital Signs At a Glance Contract Report for 219835/0001 - December 2017

Name or company name	MISS JJ HOGAN
Contract type name	GDS Contract
Purpose of contract	General
Contract start date	01/04/2006
Contract end date	

17/18 Contracted general activity (UDA)	1,280
Carry forward general activity (UDA)	-1
17/18 Contracted orthodontic activity (UOA)	0
Carry forward orthodontic activity (UOA)	0
Baseline contract value	£28,775.86

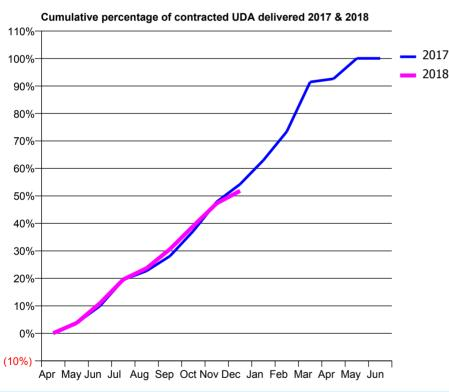
ACCESS*

Patients seen in 24 months	Total	Change since previous quarter
Quarter ending December 2016	516	
Quarter ending March 2017	499	1
Quarter ending June 2017	494	\
Quarter ending September 2017	480	\
Quarter ending December 2017	473	\
Variance since December 2016	(8.3%)	1



2017

ACTIVITY



	Adjusted Scheduled Activ	ity (UDA)
Month	2017	2018
April	0	1
May	48	48
June	128	140
July	250	251
August	291	304
September	360	392
October	477	501
November	613	606
December	695	664
January	806	
February	940	
March	1,171	
April	1,186	
May	1,280	
June	1,280	

Q0712111						
	Quantity	Base Number	Contract	AT	Region	England
% of FP17s for the same patient ID Re-attending within 3 months - Children	25	328	7.6%	11.7%	11.5%	12.0%
% of FP17s for the same patient ID Re-attending within 3 months - Adults	16	132	12.1%	16.5%	15.8%	15.9%
% of FP17s for the same patient ID Re-attending between 3 & 9 months - Children	130	328	39.6%	55.4%	60.5%	58.0%
% of FP17s for the same patient ID Re-attending between 3 & 9 months - Adults	70	132	53.0%	48.6%	51.8%	50.5%
% of FP17s for Band 1 Urgent Courses	13	391	3.3%	10.6%	9.5%	9.0%
% of FP17s Relating to Free Repair or Replacements	0	391	0.0%	0.6%	0.7%	0.8%
% of FP17s Relating to Continuations	0	391	0.0%	0.8%	1.0%	1.1%
% of Patients satisfied with the dentistry they have received	0	0	N/A	90.9%	92.1%	91.5%
% of Patients satisfied with the time they had to wait for an appointment	0	0	N/A	87.9%	88.3%	87.9%

^{*} This is based on patients treated on this contract for their most recent course of treatment.
Figures in italics indicate the base number of FP17s or Patient Questionnaire responses are less than 100. N/A is shown where the base number of responses is less than 10 during the period. % is calculated as Quantity/Base number*100



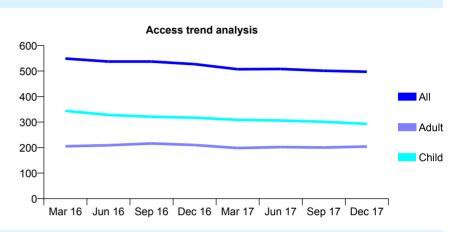
Q67 - Vital Signs At a Glance Contract Report for 219924/0001 - December 2017

Name or company name	MRS FM MURCH
Contract type name	GDS Contract
Purpose of contract	General
Contract start date	01/04/2006
Contract end date	

17/18 Contracted general activity (UDA)	1,047
Carry forward general activity (UDA)	-21
17/18 Contracted orthodontic activity (UOA)	0
Carry forward orthodontic activity (UOA)	0
Baseline contract value	£25,891.39

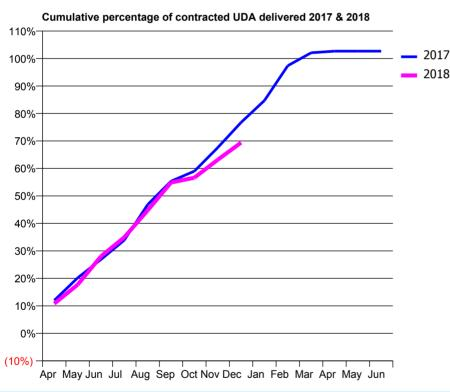
ACCESS*

Patients seen in 24 months	Total	Change since previous quarter
Quarter ending December 2016	527	
Quarter ending March 2017	507	1
Quarter ending June 2017	508	\rightarrow
Quarter ending September 2017	501	→
Quarter ending December 2017	497	\rightarrow
Variance since December 2016	(5.7%)	\



2017

ACTIVITY



	Adjusted Scheduled A	ctivity (UDA)
Month	2017	2018
April	126	113
May	211	185
June	281	293
July	355	366
August	491	468
September	580	575
October	618	593
November	707	661
December	803	727
January	887	
February	1,019	
March	1,069	
April	1,075	
May	1,075	
June	1,075	

4071211						
	Quantity	Base Number	Contract	AT	Region	England
% of FP17s for the same patient ID Re-attending within 3 months - Children	21	301	7.0%	11.7%	11.5%	12.0%
% of FP17s for the same patient ID Re-attending within 3 months - Adults	8	116	6.9%	16.5%	15.8%	15.9%
% of FP17s for the same patient ID Re-attending between 3 & 9 months - Children	165	301	54.8%	55.4%	60.5%	58.0%
% of FP17s for the same patient ID Re-attending between 3 & 9 months - Adults	48	116	41.4%	48.6%	51.8%	50.5%
% of FP17s for Band 1 Urgent Courses	13	414	3.1%	10.6%	9.5%	9.0%
% of FP17s Relating to Free Repair or Replacements	0	414	0.0%	0.6%	0.7%	0.8%
% of FP17s Relating to Continuations	0	414	0.0%	0.8%	1.0%	1.1%
% of Patients satisfied with the dentistry they have received	0	0	N/A	90.9%	92.1%	91.5%
% of Patients satisfied with the time they had to wait for an appointment	0	0	N/A	87.9%	88.3%	87.9%

^{*} This is based on patients treated on this contract for their most recent course of treatment.
Figures in italics indicate the base number of FP17s or Patient Questionnaire responses are less than 100. N/A is shown where the base number of responses is less than 10 during the period. % is calculated as Quantity/Base number*100



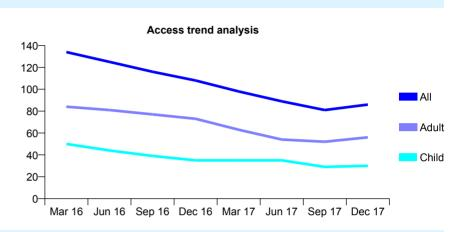
Q67 - Vital Signs At a Glance Contract Report for 221066/0001 - December 2017

Name or company name	MR JT JOHNSTON
Contract type name	GDS Contract
Purpose of contract	General
Contract start date	01/04/2006
Contract end date	

17/18 Contracted general activity (UDA)	618
Carry forward general activity (UDA)	0
17/18 Contracted orthodontic activity (UOA)	0
Carry forward orthodontic activity (UOA)	0
Baseline contract value	£15,282.59

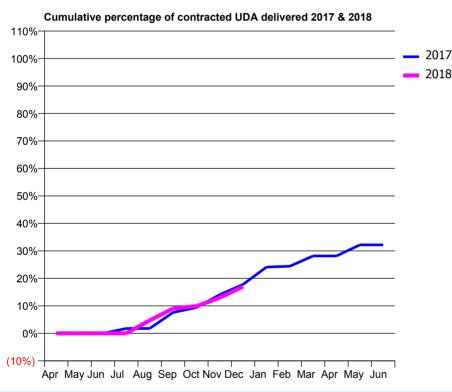
ACCESS*

Patients seen in 24 months	Total	Change since previous quarter
Quarter ending December 2016	108	
Quarter ending March 2017	98	1
Quarter ending June 2017	89	1
Quarter ending September 2017	81	1
Quarter ending December 2017	86	1
Variance since December 2016	(20.4%)	1



2017

ACTIVITY



	Adjusted Scheduled Activity	ty (UDA)
Month	2017	2018
April	0	0
May	0	0
June	0	0
July	11	0
August	11	29
September	47	56
October	58	61
November	87	80
December	110	105
January	149	
February	151	
March	174	_
April	174	
May	199	
June	199	

COALITI						
	Quantity	Base Number	Contract	AT	Region	England
% of FP17s for the same patient ID Re-attending within 3 months - Children	0	17	0.0%	11.7%	11.5%	12.0%
% of FP17s for the same patient ID Re-attending within 3 months - Adults	2	39	5.1%	16.5%	15.8%	15.9%
% of FP17s for the same patient ID Re-attending between 3 & 9 months - Children	10	17	58.8%	55.4%	60.5%	58.0%
% of FP17s for the same patient ID Re-attending between 3 & 9 months - Adults	20	39	51.3%	48.6%	51.8%	50.5%
% of FP17s for Band 1 Urgent Courses	0	48	0.0%	10.6%	9.5%	9.0%
% of FP17s Relating to Free Repair or Replacements	0	48	0.0%	0.6%	0.7%	0.8%
% of FP17s Relating to Continuations	0	48	0.0%	0.8%	1.0%	1.1%
% of Patients satisfied with the dentistry they have received	1	1	N/A	90.9%	92.1%	91.5%
% of Patients satisfied with the time they had to wait for an appointment	1	1	N/A	87.9%	88.3%	87.9%



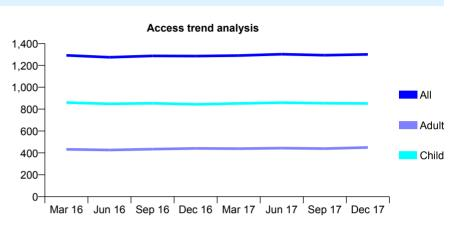
Q67 - Vital Signs At a Glance Contract Report for 221503/0001 - December 2017

Name or company name	MR UL PERERA
Contract type name	GDS Contract
Purpose of contract	General
Contract start date	01/04/2006
Contract end date	

17/18 Contracted general activity (UDA)	4,054
Carry forward general activity (UDA)	0
17/18 Contracted orthodontic activity (UOA)	0
Carry forward orthodontic activity (UOA)	0
Baseline contract value	£100,251.89

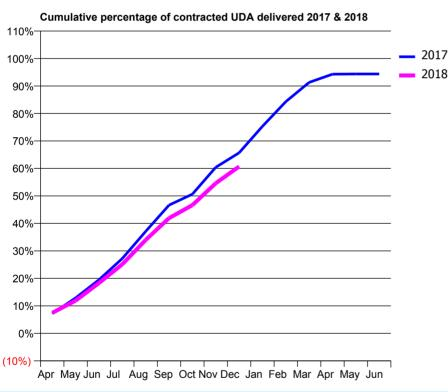
ACCESS*

Patients seen in 24 months	Total	Change since previous quarter
Quarter ending December 2016	1,285	
Quarter ending March 2017	1,290	\rightarrow
Quarter ending June 2017	1,302	\rightarrow
Quarter ending September 2017	1,293	\rightarrow
Quarter ending December 2017	1,300	\rightarrow
Variance since December 2016	1.2%	\rightarrow



2017

ACTIVITY



	Adjusted Scheduled Activity (UDA		
Month	2017	2018	
April	291	303	
May	523	483	
June	791	743	
July	1,104	1,019	
August	1,504	1,378	
September	1,891	1,699	
October	2,053	1,891	
November	2,449	2,214	
December	2,662	2,461	
January	3,054		
February	3,417		
March	3,701		
April	3,822		
May	3,825		
June	3,825		

	Quantity	Base Number	Contract	AT	Region	England
% of FP17s for the same patient ID Re-attending within 3 months - Children	34	979	3.5%	11.7%	11.5%	12.0%
% of FP17s for the same patient ID Re-attending within 3 months - Adults	8	213	3.8%	16.5%	15.8%	15.9%
% of FP17s for the same patient ID Re-attending between 3 & 9 months - Children	660	979	67.4%	55.4%	60.5%	58.0%
% of FP17s for the same patient ID Re-attending between 3 & 9 months - Adults	123	213	57.7%	48.6%	51.8%	50.5%
% of FP17s for Band 1 Urgent Courses	7	1,136	0.6%	10.6%	9.5%	9.0%
% of FP17s Relating to Free Repair or Replacements	0	1,136	0.0%	0.6%	0.7%	0.8%
% of FP17s Relating to Continuations	0	1,136	0.0%	0.8%	1.0%	1.1%
% of Patients satisfied with the dentistry they have received	4	5	N/A	90.9%	92.1%	91.5%
% of Patients satisfied with the time they had to wait for an appointment	5	5	N/A	87.9%	88.3%	87.9%



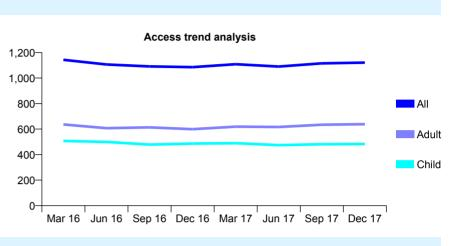
Q67 - Vital Signs At a Glance Contract Report for 224006/0001 - December 2017

Name or company name	MR RW LUKE
Contract type name	GDS Contract
Purpose of contract	General
Contract start date	01/04/2006
Contract end date	_

17/18 Contracted general activity (UDA)	2,577
Carry forward general activity (UDA)	60
17/18 Contracted orthodontic activity (UOA)	0
Carry forward orthodontic activity (UOA)	0
Baseline contract value	£63,728.63

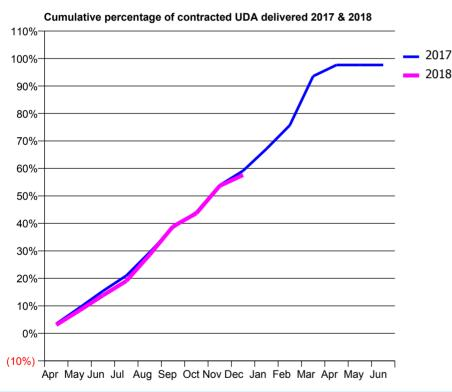
ACCESS*





2017

ACTIVITY



	Adjusted Scheduled Acti	ivity (UDA)
Month	2017	2018
April	90	79
May	242	215
June	398	356
July	541	491
August	760	737
September	992	1,003
October	1,136	1,126
November	1,389	1,383
December	1,525	1,484
January	1,729	
February	1,951	
March	2,411	
April	2,516	
May	2,516	
June	2,516	

Q0/12.1.						
	Quantity	Base Number	Contract	AT	Region	England
% of FP17s for the same patient ID Re-attending within 3 months - Children	14	557	2.5%	11.7%	11.5%	12.0%
% of FP17s for the same patient ID Re-attending within 3 months - Adults	81	669	12.1%	16.5%	15.8%	15.9%
% of FP17s for the same patient ID Re-attending between 3 & 9 months - Children	397	557	71.3%	55.4%	60.5%	58.0%
% of FP17s for the same patient ID Re-attending between 3 & 9 months - Adults	423	669	63.2%	48.6%	51.8%	50.5%
% of FP17s for Band 1 Urgent Courses	40	1,172	3.4%	10.6%	9.5%	9.0%
% of FP17s Relating to Free Repair or Replacements	0	1,172	0.0%	0.6%	0.7%	0.8%
% of FP17s Relating to Continuations	19	1,172	1.6%	0.8%	1.0%	1.1%
% of Patients satisfied with the dentistry they have received	2	3	N/A	90.9%	92.1%	91.5%
% of Patients satisfied with the time they had to wait for an appointment	2	3	N/A	87.9%	88.3%	87.9%

^{*} This is based on patients treated on this contract for their most recent course of treatment.
Figures in italics indicate the base number of FP17s or Patient Questionnaire responses are less than 100. N/A is shown where the base number of responses is less than 10 during the period. % is calculated as Quantity/Base number*100

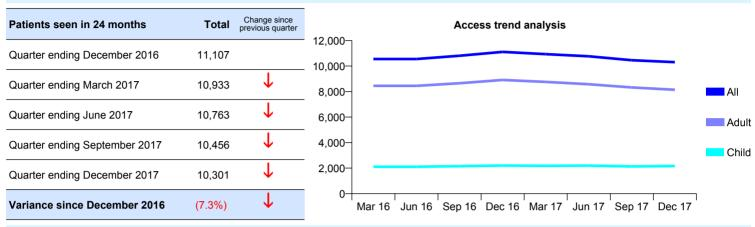


Q67 - Vital Signs At a Glance Contract Report for 238783/0001 - December 2017

Name or company name	MR AN ZYBUTZ
Contract type name	GDS Contract
Purpose of contract	General
Contract start date	01/04/2006
Contract end date	

17/18 Contracted general activity (UDA)	37,286
Carry forward general activity (UDA)	560
17/18 Contracted orthodontic activity (UOA)	0
Carry forward orthodontic activity (UOA)	0
Baseline contract value	£1,107,764.47

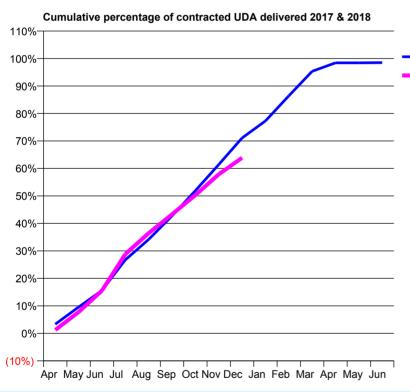
ACCESS*



2017

2018

ACTIVITY



	Adjusted Scheduled Ac	tivity (UDA)
Month	2017	2018
April	1,240	461
May	3,566	2,893
June	5,821	5,803
July	9,969	10,744
August	12,743	13,599
September	15,927	16,143
October	19,363	18,752
November	22,899	21,574
December	26,506	23,821
January	28,812	
February	32,218	_
March	35,547	
April	36,690	
May	36,691	
June	36,726	

QUALITY

40 /12/17						
	Quantity	Base Number	Contract	AT	Region	England
% of FP17s for the same patient ID Re-attending within 3 months - Children	124	1,990	6.2%	11.7%	11.5%	12.0%
% of FP17s for the same patient ID Re-attending within 3 months - Adults	800	6,956	11.5%	16.5%	15.8%	15.9%
% of FP17s for the same patient ID Re-attending between 3 & 9 months - Children	901	1,990	45.3%	55.4%	60.5%	58.0%
% of FP17s for the same patient ID Re-attending between 3 & 9 months - Adults	3,078	6,956	44.2%	48.6%	51.8%	50.5%
% of FP17s for Band 1 Urgent Courses	600	8,504	7.1%	10.6%	9.5%	9.0%
% of FP17s Relating to Free Repair or Replacements	84	8,504	1.0%	0.6%	0.7%	0.8%
% of FP17s Relating to Continuations	174	8,504	2.0%	0.8%	1.0%	1.1%
% of Patients satisfied with the dentistry they have received	16	19	84.2%	90.9%	92.1%	91.5%
% of Patients satisfied with the time they had to wait for an appointment	18	19	94.7%	87.9%	88.3%	87.9%

* This is based on patients treated on this contract for their most recent course of treatment.
Figures in italics indicate the base number of FP17s or Patient Questionnaire responses are less than 100. N/A is shown where the base number of responses is less than 10 during the period. % is calculated as Quantity/Base number*100

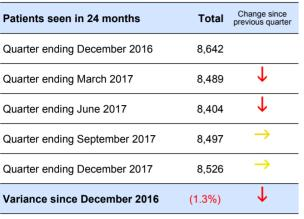


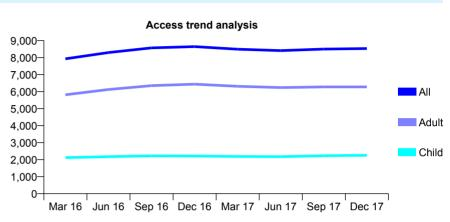
Q67 - Vital Signs At a Glance Contract Report for 238783/0002 - December 2017

Name or company name	MR AN ZYBUTZ
Contract type name	GDS Contract
Purpose of contract	General
Contract start date	01/04/2006
Contract end date	_

17/18 Contracted general activity (UDA)	26,947
Carry forward general activity (UDA)	165
17/18 Contracted orthodontic activity (UOA)	0
Carry forward orthodontic activity (UOA)	0
Baseline contract value	£731,610.93

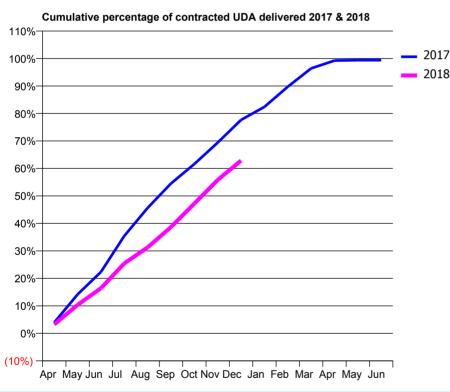
ACCESS*





2017

ACTIVITY



Adjusted Scheduled Activity (UDA)				
Month	2017	2018		
April	1,071	878		
May	3,825	2,793		
June	6,024	4,431		
July	9,558	6,861		
August	12,303	8,433		
September	14,695	10,428		
October	16,608	12,731		
November	18,703	15,046		
December	20,928	16,941		
January	22,205			
February	24,181			
March	25,977			
April	26,744			
May	26,780			
June	26,782			

Q0/12.1.						
	Quantity	Base Number	Contract	AT	Region	England
% of FP17s for the same patient ID Re-attending within 3 months - Children	106	2,101	5.0%	11.7%	11.5%	12.0%
% of FP17s for the same patient ID Re-attending within 3 months - Adults	603	5,596	10.8%	16.5%	15.8%	15.9%
% of FP17s for the same patient ID Re-attending between 3 & 9 months - Children	1,007	2,101	47.9%	55.4%	60.5%	58.0%
% of FP17s for the same patient ID Re-attending between 3 & 9 months - Adults	2,619	5,596	46.8%	48.6%	51.8%	50.5%
% of FP17s for Band 1 Urgent Courses	539	7,394	7.3%	10.6%	9.5%	9.0%
% of FP17s Relating to Free Repair or Replacements	39	7,394	0.5%	0.6%	0.7%	0.8%
% of FP17s Relating to Continuations	89	7,394	1.2%	0.8%	1.0%	1.1%
% of Patients satisfied with the dentistry they have received	11	12	91.7%	90.9%	92.1%	91.5%
% of Patients satisfied with the time they had to wait for an appointment	11	12	91.7%	87.9%	88.3%	87.9%

^{*} This is based on patients treated on this contract for their most recent course of treatment.
Figures in italics indicate the base number of FP17s or Patient Questionnaire responses are less than 100. N/A is shown where the base number of responses is less than 10 during the period. % is calculated as Quantity/Base number*100



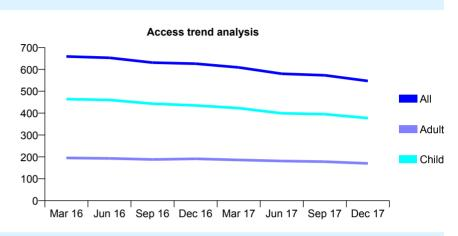
Q67 - Vital Signs At a Glance Contract Report for 246476/0001 - December 2017

Name or company name	MR PS BHOGAL
Contract type name	GDS Contract
Purpose of contract	General
Contract start date	17/04/2014
Contract end date	_

17/18 Contracted general activity (UDA)	1,600
Carry forward general activity (UDA)	32
17/18 Contracted orthodontic activity (UOA)	0
Carry forward orthodontic activity (UOA)	0
Baseline contract value	£38,423.92

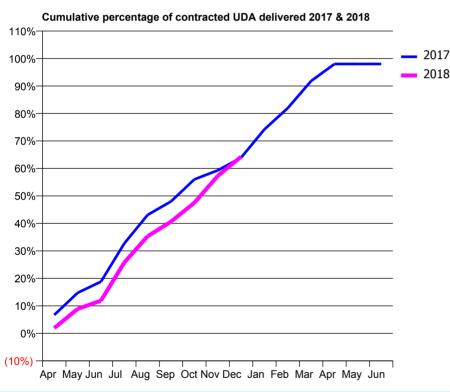
ACCESS*

Patients seen in 24 months	Total	Change since previous quarter
Quarter ending December 2016	626	
Quarter ending March 2017	609	1
Quarter ending June 2017	580	→
Quarter ending September 2017	573	→
Quarter ending December 2017	547	→
Variance since December 2016	(12.6%)	\



2017

ACTIVITY



Adjusted Scheduled Activity (UDA)				
Month	2017	2018		
April	107	31		
May	236	142		
June	301	191		
July	523	413		
August	690	566		
September	768	651		
October	896	760		
November	949	916		
December	1,023	1,028		
January	1,187			
February	1,311			
March	1,469			
April	1,568			
May	1,568			
June	1,568			

Q0712111						
	Quantity	Base Number	Contract	AT	Region	England
% of FP17s for the same patient ID Re-attending within 3 months - Children	43	404	10.6%	11.7%	11.5%	12.0%
% of FP17s for the same patient ID Re-attending within 3 months - Adults	21	139	15.1%	16.5%	15.8%	15.9%
% of FP17s for the same patient ID Re-attending between 3 & 9 months - Children	212	404	52.5%	55.4%	60.5%	58.0%
% of FP17s for the same patient ID Re-attending between 3 & 9 months - Adults	70	139	50.4%	48.6%	51.8%	50.5%
% of FP17s for Band 1 Urgent Courses	24	497	4.8%	10.6%	9.5%	9.0%
% of FP17s Relating to Free Repair or Replacements	0	497	0.0%	0.6%	0.7%	0.8%
% of FP17s Relating to Continuations	0	497	0.0%	0.8%	1.0%	1.1%
% of Patients satisfied with the dentistry they have received	0	0	N/A	90.9%	92.1%	91.5%
% of Patients satisfied with the time they had to wait for an appointment	0	0	N/A	87.9%	88.3%	87.9%

^{*} This is based on patients treated on this contract for their most recent course of treatment.
Figures in italics indicate the base number of FP17s or Patient Questionnaire responses are less than 100. N/A is shown where the base number of responses is less than 10 during the period. % is calculated as Quantity/Base number*100



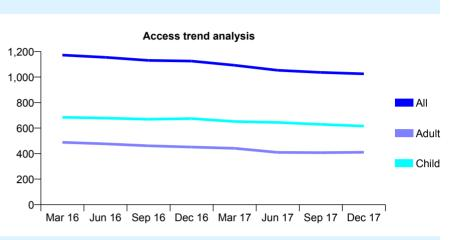
Q67 - Vital Signs At a Glance Contract Report for 249130/0001 - December 2017

Name or company name	MISS S PATEL
Contract type name	GDS Contract
Purpose of contract	General
Contract start date	12/05/2014
Contract end date	

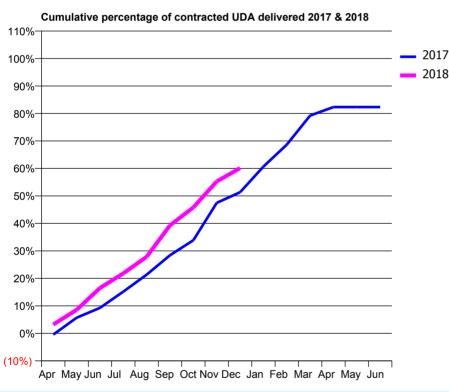
17/18 Contracted general activity (UDA)	4,550
Carry forward general activity (UDA)	0
17/18 Contracted orthodontic activity (UOA)	0
Carry forward orthodontic activity (UOA)	0
Baseline contract value	£135,492.85

ACCESS*





ACTIVITY



	Adjusted Scheduled Acti	vity (UDA)
Month	2017	2018
April	-21	146
May	259	389
June	422	750
July	691	993
August	972	1,268
September	1,293	1,788
October	1,541	2,086
November	2,160	2,514
December	2,336	2,735
January	2,761	
February	3,124	
March	3,605	
April	3,746	
May	3,746	
June	3,746	

40712111						
	Quantity	Base Number	Contract	AT	Region	England
% of FP17s for the same patient ID Re-attending within 3 months - Children	30	692	4.3%	11.7%	11.5%	12.0%
% of FP17s for the same patient ID Re-attending within 3 months - Adults	30	318	9.4%	16.5%	15.8%	15.9%
% of FP17s for the same patient ID Re-attending between 3 & 9 months - Children	453	692	65.5%	55.4%	60.5%	58.0%
% of FP17s for the same patient ID Re-attending between 3 & 9 months - Adults	177	318	55.7%	48.6%	51.8%	50.5%
% of FP17s for Band 1 Urgent Courses	30	955	3.1%	10.6%	9.5%	9.0%
% of FP17s Relating to Free Repair or Replacements	0	955	0.0%	0.6%	0.7%	0.8%
% of FP17s Relating to Continuations	5	955	0.5%	0.8%	1.0%	1.1%
% of Patients satisfied with the dentistry they have received	1	1	N/A	90.9%	92.1%	91.5%
% of Patients satisfied with the time they had to wait for an appointment	1	1	N/A	87.9%	88.3%	87.9%



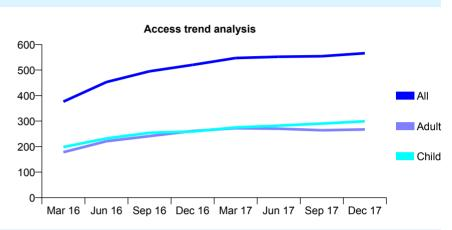
Q67 - Vital Signs At a Glance Contract Report for 261378/0001 - December 2017

Name or company name	MS OM FULMYK
Contract type name	GDS Contract
Purpose of contract	General
Contract start date	01/06/2015
Contract end date	

17/18 Contracted general activity (UDA)	1,050
Carry forward general activity (UDA)	-2
17/18 Contracted orthodontic activity (UOA)	0
Carry forward orthodontic activity (UOA)	0
Baseline contract value	£25.965.59

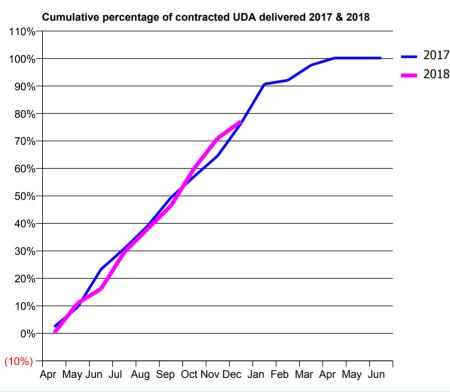
ACCESS*

Patients seen in 24 months	Total	Change since previous quarter
Quarter ending December 2016	520	
Quarter ending March 2017	547	↑
Quarter ending June 2017	552	\rightarrow
Quarter ending September 2017	554	\rightarrow
Quarter ending December 2017	566	1
Variance since December 2016	8.8%	1



2017

ACTIVITY



	Adjusted Scheduled Act	ivity (UDA)
Month	2017	2018
April	25	2
May	100	115
June	245	170
July	324	310
August	411	399
September	519	488
October	600	631
November	678	746
December	803	810
January	952	
February	967	
March	1,025	
April	1,052	
May	1,052	
June	1,052	

	Quantity	Base Number	Contract	AT	Region	England
% of FP17s for the same patient ID Re-attending within 3 months - Children	10	290	3.4%	11.7%	11.5%	12.0%
% of FP17s for the same patient ID Re-attending within 3 months - Adults	9	204	4.4%	16.5%	15.8%	15.9%
% of FP17s for the same patient ID Re-attending between 3 & 9 months - Children	117	290	40.3%	55.4%	60.5%	58.0%
% of FP17s for the same patient ID Re-attending between 3 & 9 months - Adults	73	204	35.8%	48.6%	51.8%	50.5%
% of FP17s for Band 1 Urgent Courses	5	484	1.0%	10.6%	9.5%	9.0%
% of FP17s Relating to Free Repair or Replacements	0	484	0.0%	0.6%	0.7%	0.8%
% of FP17s Relating to Continuations	1	484	0.2%	0.8%	1.0%	1.1%
% of Patients satisfied with the dentistry they have received	3	3	N/A	90.9%	92.1%	91.5%
% of Patients satisfied with the time they had to wait for an appointment	2	3	N/A	87.9%	88.3%	87.9%

^{*} This is based on patients treated on this contract for their most recent course of treatment.
Figures in italics indicate the base number of FP17s or Patient Questionnaire responses are less than 100. N/A is shown where the base number of responses is less than 10 during the period. % is calculated as Quantity/Base number*100



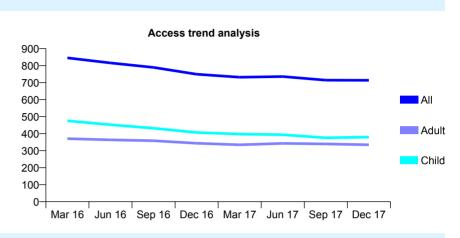
Q67 - Vital Signs At a Glance Contract Report for 261653/0001 - December 2017

Name or company name	MR M EBRAHIMI HONARVAR
Contract type name	GDS Contract
Purpose of contract	General
Contract start date	01/04/2006
Contract end date	

17/18 Contracted general activity (UDA)	2,010
Carry forward general activity (UDA)	0
17/18 Contracted orthodontic activity (UOA)	0
Carry forward orthodontic activity (UOA)	0
Baseline contract value	£49,705.54

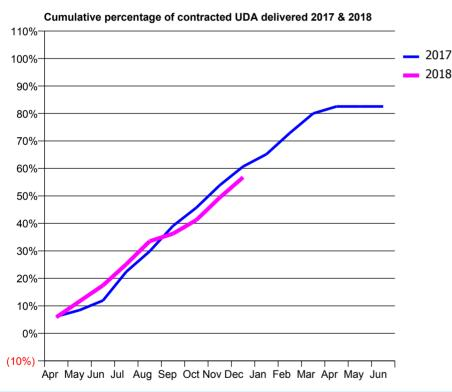
ACCESS*

Patients seen in 24 months	Total	Change since previous quarter
Quarter ending December 2016	749	
Quarter ending March 2017	731	1
Quarter ending June 2017	735	\rightarrow
Quarter ending September 2017	714	1
Quarter ending December 2017	713	\rightarrow
Variance since December 2016	(4.8%)	Ţ



2017

ACTIVITY



Adjusted Scheduled Activity (UDA)			
Month	2017	2018	
April	123	118	
May	170	235	
June	240	351	
July	451	506	
August	600	674	
September	786	729	
October	919	829	
November	1,083	993	
December	1,220	1,141	
January	1,310		
February	1,465		
March	1,608		
April	1,659		
May	1,659		
June	1,659		

Q0712111						
	Quantity	Base Number	Contract	AT	Region	England
% of FP17s for the same patient ID Re-attending within 3 months - Children	9	428	2.1%	11.7%	11.5%	12.0%
% of FP17s for the same patient ID Re-attending within 3 months - Adults	16	343	4.7%	16.5%	15.8%	15.9%
% of FP17s for the same patient ID Re-attending between 3 & 9 months - Children	291	428	68.0%	55.4%	60.5%	58.0%
% of FP17s for the same patient ID Re-attending between 3 & 9 months - Adults	247	343	72.0%	48.6%	51.8%	50.5%
% of FP17s for Band 1 Urgent Courses	0	740	0.0%	10.6%	9.5%	9.0%
% of FP17s Relating to Free Repair or Replacements	0	740	0.0%	0.6%	0.7%	0.8%
% of FP17s Relating to Continuations	8	740	1.1%	0.8%	1.0%	1.1%
% of Patients satisfied with the dentistry they have received	0	0	N/A	90.9%	92.1%	91.5%
% of Patients satisfied with the time they had to wait for an appointment	0	0	N/A	87.9%	88.3%	87.9%

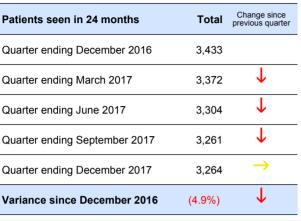


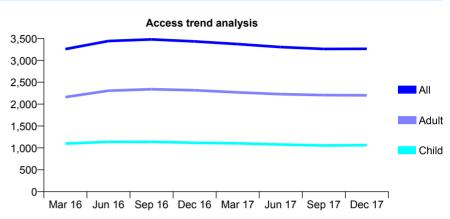
Q67 - Vital Signs At a Glance Contract Report for 263893/0001 - December 2017

Name or company name	MR SH DATTANI
Contract type name	GDS Contract
Purpose of contract	General
Contract start date	01/04/2006
Contract end date	

17/18 Contracted general activity (UDA)	12,028
Carry forward general activity (UDA)	-241
17/18 Contracted orthodontic activity (UOA)	0
Carry forward orthodontic activity (UOA)	0
Baseline contract value	£329,103.81

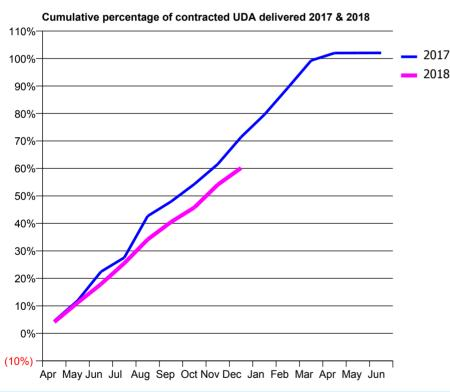
ACCESS*





2017

ACTIVITY



Adjusted Scheduled Activity (UDA)		
Month	2017	2018
April	542	496
May	1,433	1,342
June	2,698	2,154
July	3,317	3,069
August	5,133	4,109
September	5,767	4,874
October	6,530	5,508
November	7,404	6,505
December	8,587	7,238
January	9,572	
February	10,742	
March	11,939	
April	12,266	
May	12,269	
June	12,273	

40 /12/17						
	Quantity	Base Number	Contract	AT	Region	England
% of FP17s for the same patient ID Re-attending within 3 months - Children	94	1,264	7.4%	11.7%	11.5%	12.0%
% of FP17s for the same patient ID Re-attending within 3 months - Adults	338	2,466	13.7%	16.5%	15.8%	15.9%
% of FP17s for the same patient ID Re-attending between 3 & 9 months - Children	898	1,264	71.0%	55.4%	60.5%	58.0%
% of FP17s for the same patient ID Re-attending between 3 & 9 months - Adults	1,678	2,466	68.0%	48.6%	51.8%	50.5%
% of FP17s for Band 1 Urgent Courses	212	3,601	5.9%	10.6%	9.5%	9.0%
% of FP17s Relating to Free Repair or Replacements	24	3,601	0.7%	0.6%	0.7%	0.8%
% of FP17s Relating to Continuations	45	3,601	1.2%	0.8%	1.0%	1.1%
% of Patients satisfied with the dentistry they have received	14	15	93.3%	90.9%	92.1%	91.5%
% of Patients satisfied with the time they had to wait for an appointment	13	15	86.7%	87.9%	88.3%	87.9%

^{*} This is based on patients treated on this contract for their most recent course of treatment.
Figures in italics indicate the base number of FP17s or Patient Questionnaire responses are less than 100. N/A is shown where the base number of responses is less than 10 during the period. % is calculated as Quantity/Base number*100



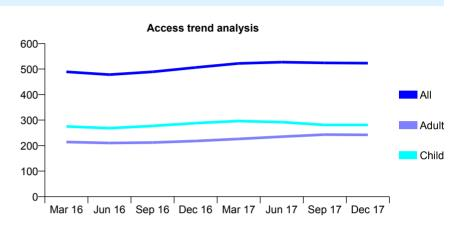
Q67 - Vital Signs At a Glance Contract Report for 270431/0001 - December 2017

Name or company name	MISS H VARAITCH
Contract type name	GDS Contract
Purpose of contract	General
Contract start date	01/02/2012
Contract end date	_

17/18 Contracted general activity (UDA)	1,953
Carry forward general activity (UDA)	14
17/18 Contracted orthodontic activity (UOA)	0
Carry forward orthodontic activity (UOA)	0
Baseline contract value	£48,295.99

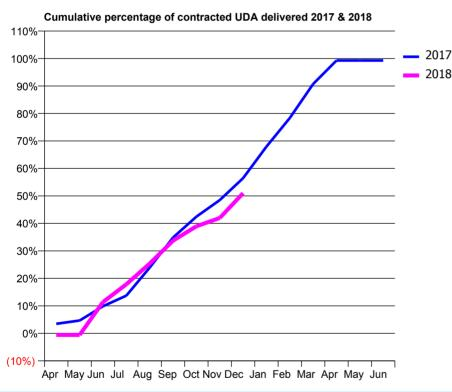
ACCESS*

Patients seen in 24 months	Total	Change since previous quarter
Quarter ending December 2016	506	
Quarter ending March 2017	522	1
Quarter ending June 2017	527	\rightarrow
Quarter ending September 2017	524	\rightarrow
Quarter ending December 2017	523	\rightarrow
Variance since December 2016	3.4%	1



2017

ACTIVITY



Adjusted Scheduled Activ	vity (UDA)
2017	2018
68	-12
91	-12
193	223
268	348
467	496
681	659
829	761
947	820
1,103	996
1,327	
1,530	_
1,772	
1,939	
1,939	
1,939	
	2017 68 91 193 268 467 681 829 947 1,103 1,327 1,530 1,772 1,939 1,939

	Quantity	Base Number	Contract	AT	Region	England
% of FP17s for the same patient ID Re-attending within 3 months - Children	21	249	8.4%	11.7%	11.5%	12.0%
% of FP17s for the same patient ID Re-attending within 3 months - Adults	20	185	10.8%	16.5%	15.8%	15.9%
% of FP17s for the same patient ID Re-attending between 3 & 9 months - Children	166	249	66.7%	55.4%	60.5%	58.0%
% of FP17s for the same patient ID Re-attending between 3 & 9 months - Adults	104	185	56.2%	48.6%	51.8%	50.5%
% of FP17s for Band 1 Urgent Courses	29	389	7.5%	10.6%	9.5%	9.0%
% of FP17s Relating to Free Repair or Replacements	4	389	1.0%	0.6%	0.7%	0.8%
% of FP17s Relating to Continuations	0	389	0.0%	0.8%	1.0%	1.1%
% of Patients satisfied with the dentistry they have received	0	0	N/A	90.9%	92.1%	91.5%
% of Patients satisfied with the time they had to wait for an appointment	0	0	N/A	87.9%	88.3%	87.9%

^{*} This is based on patients treated on this contract for their most recent course of treatment.
Figures in italics indicate the base number of FP17s or Patient Questionnaire responses are less than 100. N/A is shown where the base number of responses is less than 10 during the period. % is calculated as Quantity/Base number*100

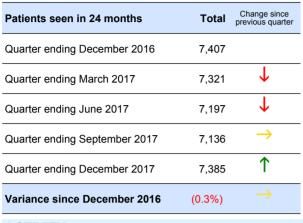


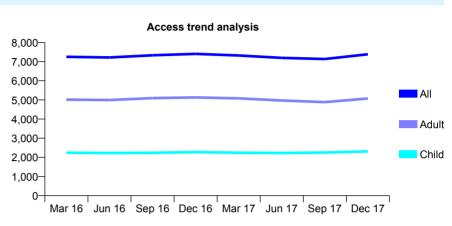
Q67 - Vital Signs At a Glance Contract Report for 279625/0002 - December 2017

Name or company name	MR BS SIDHU
Contract type name	GDS Contract
Purpose of contract	General
Contract start date	01/09/2009
Contract end date	

17/18 Contracted general activity (UDA)	21,684
Carry forward general activity (UDA)	-220
17/18 Contracted orthodontic activity (UOA)	0
Carry forward orthodontic activity (UOA)	0
Baseline contract value	£510,875.44

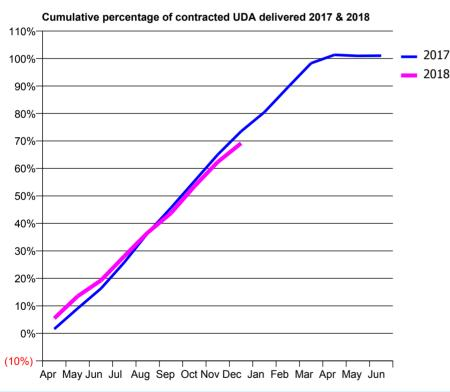
ACCESS*





2017

ACTIVITY



	Adjusted Scheduled Ac	tivity (UDA)
Month	2017	2018
April	346	1,188
May	1,963	2,927
June	3,537	4,180
July	5,600	6,090
August	7,905	7,951
September	9,909	9,485
October	12,006	11,593
November	14,101	13,519
December	15,937	14,994
January	17,451	
February	19,405	_
March	21,312	
April	21,970	
May	21,888	
June	21,903	

40712111						
	Quantity	Base Number	Contract	AT	Region	England
% of FP17s for the same patient ID Re-attending within 3 months - Children	207	2,781	7.4%	11.7%	11.5%	12.0%
% of FP17s for the same patient ID Re-attending within 3 months - Adults	1,034	5,560	18.6%	16.5%	15.8%	15.9%
% of FP17s for the same patient ID Re-attending between 3 & 9 months - Children	1,852	2,781	66.6%	55.4%	60.5%	58.0%
% of FP17s for the same patient ID Re-attending between 3 & 9 months - Adults	2,810	5,560	50.5%	48.6%	51.8%	50.5%
% of FP17s for Band 1 Urgent Courses	895	7,987	11.2%	10.6%	9.5%	9.0%
% of FP17s Relating to Free Repair or Replacements	42	7,987	0.5%	0.6%	0.7%	0.8%
% of FP17s Relating to Continuations	90	7,987	1.1%	0.8%	1.0%	1.1%
% of Patients satisfied with the dentistry they have received	8	9	N/A	90.9%	92.1%	91.5%
% of Patients satisfied with the time they had to wait for an appointment	8	9	N/A	87.9%	88.3%	87.9%

^{*} This is based on patients treated on this contract for their most recent course of treatment.
Figures in italics indicate the base number of FP17s or Patient Questionnaire responses are less than 100. N/A is shown where the base number of responses is less than 10 during the period. % is calculated as Quantity/Base number*100



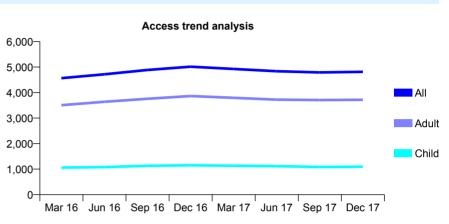
Q67 - Vital Signs At a Glance Contract Report for 280240/0001 - December 2017

Name or company name	MR SA BANVIR
Contract type name	GDS Contract
Purpose of contract	General
Contract start date	01/01/2015
Contract end date	

17/18 Contracted general activity (UDA)	16,057
Carry forward general activity (UDA)	-11
17/18 Contracted orthodontic activity (UOA)	0
Carry forward orthodontic activity (UOA)	0
Baseline contract value	£414,131.45

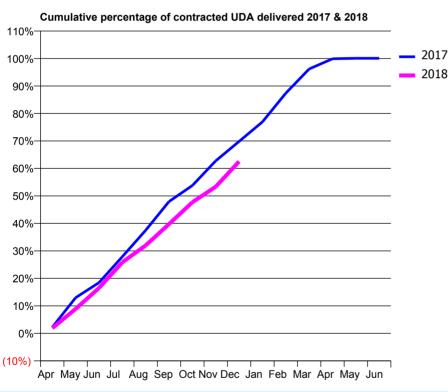
ACCESS*





2017

ACTIVITY



	Adjusted Scheduled Ac	tivity (UDA)
Month	2017	2018
April	356	302
May	2,084	1,426
June	2,964	2,649
July	4,481	4,152
August	6,022	5,136
September	7,703	6,386
October	8,636	7,657
November	10,079	8,568
December	11,211	10,038
January	12,354	
February	14,030	_
March	15,444	
April	16,039	
May	16,066	
June	16,067	-

40712111						
	Quantity	Base Number	Contract	AT	Region	England
% of FP17s for the same patient ID Re-attending within 3 months - Children	114	1,225	9.3%	11.7%	11.5%	12.0%
% of FP17s for the same patient ID Re-attending within 3 months - Adults	854	4,359	19.6%	16.5%	15.8%	15.9%
% of FP17s for the same patient ID Re-attending between 3 & 9 months - Children	751	1,225	61.3%	55.4%	60.5%	58.0%
% of FP17s for the same patient ID Re-attending between 3 & 9 months - Adults	2,578	4,359	59.1%	48.6%	51.8%	50.5%
% of FP17s for Band 1 Urgent Courses	680	5,316	12.8%	10.6%	9.5%	9.0%
% of FP17s Relating to Free Repair or Replacements	47	5,316	0.9%	0.6%	0.7%	0.8%
% of FP17s Relating to Continuations	50	5,316	0.9%	0.8%	1.0%	1.1%
% of Patients satisfied with the dentistry they have received	16	17	94.1%	90.9%	92.1%	91.5%
% of Patients satisfied with the time they had to wait for an appointment	17	17	100.0%	87.9%	88.3%	87.9%

^{*} This is based on patients treated on this contract for their most recent course of treatment.
Figures in italics indicate the base number of FP17s or Patient Questionnaire responses are less than 100. N/A is shown where the base number of responses is less than 10 during the period. % is calculated as Quantity/Base number*100



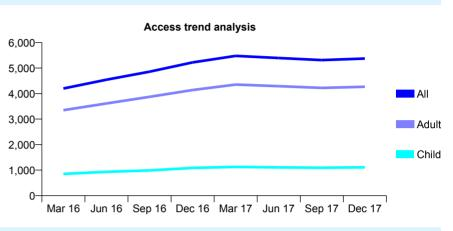
Q67 - Vital Signs At a Glance Contract Report for 281492/0001 - December 2017

Name or company name	MS C TULLURI
Contract type name	GDS Contract
Purpose of contract	General
Contract start date	12/03/2015
Contract end date	

17/18 Contracted general activity (UDA)	12,653
Carry forward general activity (UDA)	199
17/18 Contracted orthodontic activity (UOA)	0
Carry forward orthodontic activity (UOA)	0
Baseline contract value	£312,897.67

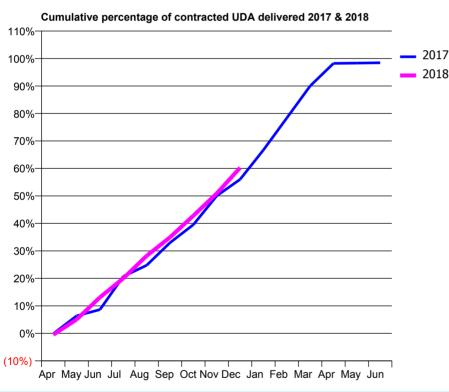
ACCESS*





2017

ACTIVITY



	Adjusted Scheduled Ac	tivity (UDA)
Month	2017	2018
April	-19	-66
May	807	642
June	1,094	1,660
July	2,624	2,535
August	3,134	3,570
September	4,176	4,424
October	5,003	5,417
November	6,328	6,441
December	7,088	7,621
January	8,443	
February	9,912	_
March	11,388	
April	12,427	
May	12,441	
June	12,454	

Q0/12/11						
	Quantity	Base Number	Contract	AT	Region	England
% of FP17s for the same patient ID Re-attending within 3 months - Children	35	835	4.2%	11.7%	11.5%	12.0%
% of FP17s for the same patient ID Re-attending within 3 months - Adults	214	3,040	7.0%	16.5%	15.8%	15.9%
% of FP17s for the same patient ID Re-attending between 3 & 9 months - Children	235	835	28.1%	55.4%	60.5%	58.0%
% of FP17s for the same patient ID Re-attending between 3 & 9 months - Adults	879	3,040	28.9%	48.6%	51.8%	50.5%
% of FP17s for Band 1 Urgent Courses	256	3,512	7.3%	10.6%	9.5%	9.0%
% of FP17s Relating to Free Repair or Replacements	12	3,512	0.3%	0.6%	0.7%	0.8%
% of FP17s Relating to Continuations	7	3,512	0.2%	0.8%	1.0%	1.1%
% of Patients satisfied with the dentistry they have received	23	24	95.8%	90.9%	92.1%	91.5%
% of Patients satisfied with the time they had to wait for an appointment	24	24	100.0%	87.9%	88.3%	87.9%



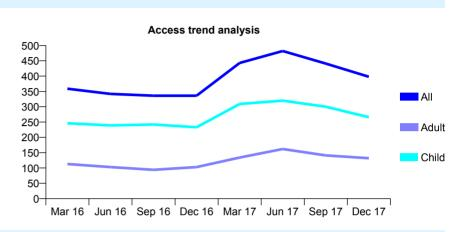
Q67 - Vital Signs At a Glance Contract Report for 300519/0002 - December 2017

Name or company name	MRS C LUPIN
Contract type name	GDS Contract
Purpose of contract	General
Contract start date	27/01/2010
Contract end date	_

17/18 Contracted general activity (UDA)	900
Carry forward general activity (UDA)	-18
17/18 Contracted orthodontic activity (UOA)	0
Carry forward orthodontic activity (UOA)	0
Baseline contract value	£20,777.02

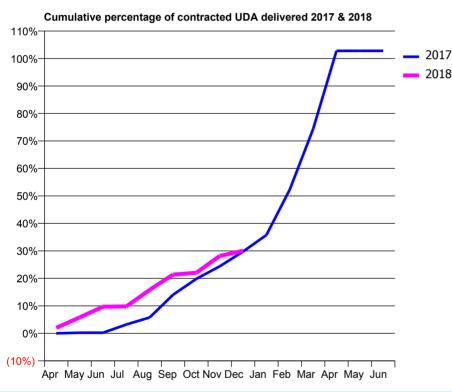
ACCESS*

Patients seen in 24 months	Total	Change since previous quarter
Quarter ending December 2016	336	
Quarter ending March 2017	443	1
Quarter ending June 2017	482	1
Quarter ending September 2017	441	1
Quarter ending December 2017	398	1
Variance since December 2016	18.5%	1



2017

ACTIVITY



Adjusted Schedul	ed Activity (UDA)
2017	2018
0	18
2	52
2	87
29	88
52	142
126	192
179	198
220	253
268	270
322	
471	
669	
925	
925	
925	
	0 2 2 29 52 126 179 220 268 322 471 669 925

401-1-11						
	Quantity	Base Number	Contract	AT	Region	England
% of FP17s for the same patient ID Re-attending within 3 months - Children	10	221	4.5%	11.7%	11.5%	12.0%
% of FP17s for the same patient ID Re-attending within 3 months - Adults	5	73	6.8%	16.5%	15.8%	15.9%
% of FP17s for the same patient ID Re-attending between 3 & 9 months - Children	92	221	41.6%	55.4%	60.5%	58.0%
% of FP17s for the same patient ID Re-attending between 3 & 9 months - Adults	23	73	31.5%	48.6%	51.8%	50.5%
% of FP17s for Band 1 Urgent Courses	2	193	1.0%	10.6%	9.5%	9.0%
% of FP17s Relating to Free Repair or Replacements	0	193	0.0%	0.6%	0.7%	0.8%
% of FP17s Relating to Continuations	0	193	0.0%	0.8%	1.0%	1.1%
% of Patients satisfied with the dentistry they have received	2	2	N/A	90.9%	92.1%	91.5%
% of Patients satisfied with the time they had to wait for an appointment	2	2	N/A	87.9%	88.3%	87.9%



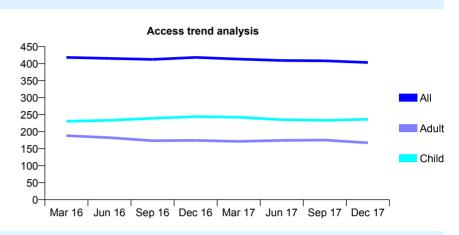
Q67 - Vital Signs At a Glance Contract Report for 308870/0001 - December 2017

Name or company name	Dr H Pankhania trading as Sea Street Dent
Contract type name	GDS Contract
Purpose of contract	General
Contract start date	01/04/2006
Contract end date	

17/18 Contracted general activity (UDA)	1,400
Carry forward general activity (UDA)	-14
17/18 Contracted orthodontic activity (UOA)	0
Carry forward orthodontic activity (UOA)	0
Baseline contract value	£31,916.16

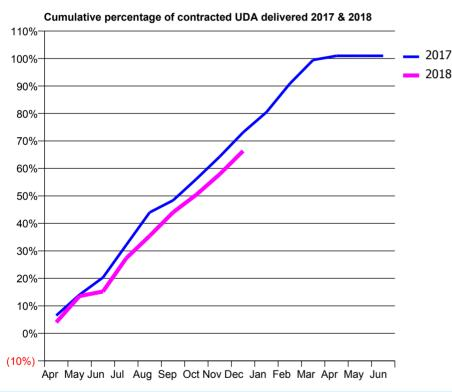
ACCESS*

Patients seen in 24 months	Total	Change since previous quarter
Quarter ending December 2016	418	
Quarter ending March 2017	413	1
Quarter ending June 2017	409	\rightarrow
Quarter ending September 2017	408	\rightarrow
Quarter ending December 2017	403	1
Variance since December 2016	(3.6%)	1



2017

ACTIVITY



	Adjusted Scheduled Activ	rity (UDA)
Month	2017	2018
April	91	56
May	197	190
June	284	213
July	451	383
August	616	497
September	677	616
October	786	707
November	900	811
December	1,023	929
January	1,126	
February	1,271	_
March	1,392	
April	1,414	
May	1,414	
June	1,414	

Q07.2.1 .						
	Quantity	Base Number	Contract	AT	Region	England
% of FP17s for the same patient ID Re-attending within 3 months - Children	30	337	8.9%	11.7%	11.5%	12.0%
% of FP17s for the same patient ID Re-attending within 3 months - Adults	25	164	15.2%	16.5%	15.8%	15.9%
% of FP17s for the same patient ID Re-attending between 3 & 9 months - Children	259	337	76.9%	55.4%	60.5%	58.0%
% of FP17s for the same patient ID Re-attending between 3 & 9 months - Adults	110	164	67.1%	48.6%	51.8%	50.5%
% of FP17s for Band 1 Urgent Courses	15	490	3.1%	10.6%	9.5%	9.0%
% of FP17s Relating to Free Repair or Replacements	0	490	0.0%	0.6%	0.7%	0.8%
% of FP17s Relating to Continuations	2	490	0.4%	0.8%	1.0%	1.1%
% of Patients satisfied with the dentistry they have received	2	3	N/A	90.9%	92.1%	91.5%
% of Patients satisfied with the time they had to wait for an appointment	3	3	N/A	87.9%	88.3%	87.9%

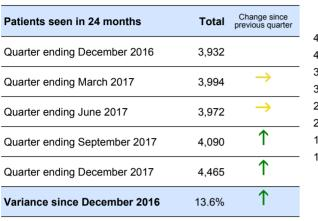


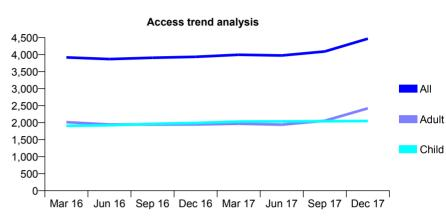
Q67 - Vital Signs At a Glance Contract Report for 317764/0004 - December 2017

Name or company name	Ashley Lupin & Associates Ltd
Contract type name	GDS Contract
Purpose of contract	General
Contract start date	29/03/2010
Contract end date	

17/18 Contracted general activity (UDA)	16,144
Carry forward general activity (UDA)	491
17/18 Contracted orthodontic activity (UOA)	0
Carry forward orthodontic activity (UOA)	0
Baseline contract value	£403,614.19

ACCESS*

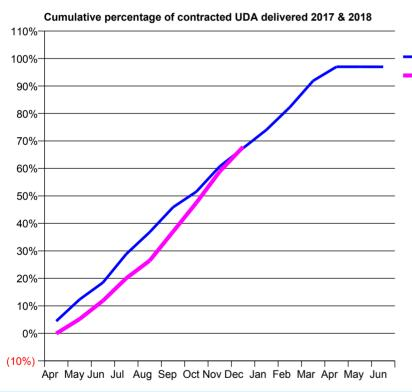




2017

2018

ACTIVITY



	Adjusted Scheduled Ac	tivity (UDA)
Month	2017	2018
April	720	-14
May	1,991	838
June	2,989	1,919
July	4,663	3,243
August	5,944	4,274
September	7,408	5,973
October	8,321	7,672
November	9,809	9,506
December	10,877	10,950
January	11,953	
February	13,278	_
March	14,833	
April	15,657	
May	15,655	
June	15,652	

40/12/1						
	Quantity	Base Number	Contract	AT	Region	England
% of FP17s for the same patient ID Re-attending within 3 months - Children	214	2,003	10.7%	11.7%	11.5%	12.0%
% of FP17s for the same patient ID Re-attending within 3 months - Adults	509	2,216	23.0%	16.5%	15.8%	15.9%
% of FP17s for the same patient ID Re-attending between 3 & 9 months - Children	981	2,003	49.0%	55.4%	60.5%	58.0%
% of FP17s for the same patient ID Re-attending between 3 & 9 months - Adults	614	2,216	27.7%	48.6%	51.8%	50.5%
% of FP17s for Band 1 Urgent Courses	429	3,980	10.8%	10.6%	9.5%	9.0%
% of FP17s Relating to Free Repair or Replacements	2	3,980	0.1%	0.6%	0.7%	0.8%
% of FP17s Relating to Continuations	69	3,980	1.7%	0.8%	1.0%	1.1%
% of Patients satisfied with the dentistry they have received	5	7	N/A	90.9%	92.1%	91.5%
% of Patients satisfied with the time they had to wait for an appointment	7	7	N/A	87.9%	88.3%	87.9%



Adult

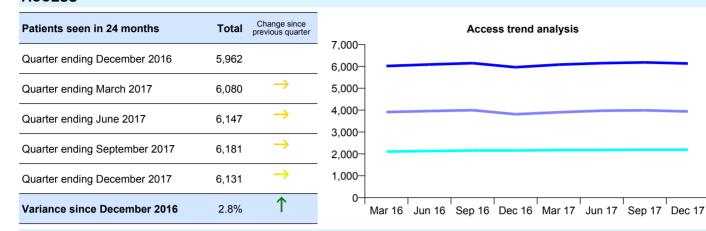
Child

Q67 - Vital Signs At a Glance Contract Report for 318892/0002 - December 2017

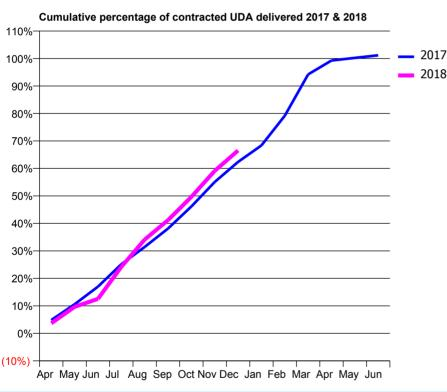
Name or company name	MR DP BUSH
Contract type name	GDS Contract
Purpose of contract	General
Contract start date	01/11/2012
Contract end date	

17/18 Contracted general activity (UDA)	14,293
Carry forward general activity (UDA)	0
17/18 Contracted orthodontic activity (UOA)	0
Carry forward orthodontic activity (UOA)	0
Baseline contract value	£353,453.46

ACCESS*



ACTIVITY



Adjusted Scheduled Activity (UDA)			
Month	2017	2018	
April	743	524	
May	1,620	1,380	
June	2,602	1,794	
July	3,851	3,458	
August	4,813	4,879	
September	5,840	5,889	
October	7,070	7,099	
November	8,431	8,450	
December	9,550	9,508	
January	10,468		
February	12,121		
March	14,427		
April	15,200		
May	15,345		
June	15,489		

QUALITY

40712111						
	Quantity	Base Number	Contract	AT	Region	England
% of FP17s for the same patient ID Re-attending within 3 months - Children	156	2,432	6.4%	11.7%	11.5%	12.0%
% of FP17s for the same patient ID Re-attending within 3 months - Adults	420	3,588	11.7%	16.5%	15.8%	15.9%
% of FP17s for the same patient ID Re-attending between 3 & 9 months - Children	1,495	2,432	61.5%	55.4%	60.5%	58.0%
% of FP17s for the same patient ID Re-attending between 3 & 9 months - Adults	1,700	3,588	47.4%	48.6%	51.8%	50.5%
% of FP17s for Band 1 Urgent Courses	498	5,559	9.0%	10.6%	9.5%	9.0%
% of FP17s Relating to Free Repair or Replacements	11	5,559	0.2%	0.6%	0.7%	0.8%
% of FP17s Relating to Continuations	23	5,559	0.4%	0.8%	1.0%	1.1%
% of Patients satisfied with the dentistry they have received	16	17	94.1%	90.9%	92.1%	91.5%
% of Patients satisfied with the time they had to wait for an appointment	16	17	94.1%	87.9%	88.3%	87.9%

2017

* This is based on patients treated on this contract for their most recent course of treatment.
Figures in italics indicate the base number of FP17s or Patient Questionnaire responses are less than 100. N/A is shown where the base number of responses is less than 10 during the period. % is calculated as Quantity/Base number*100



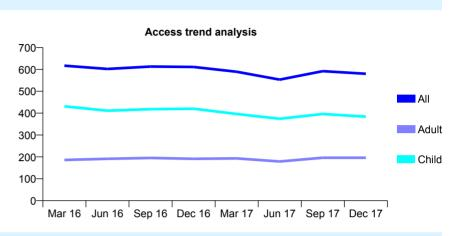
Q67 - Vital Signs At a Glance Contract Report for 319406/0001 - December 2017

Name or company name	MR DG CASEY
Contract type name	GDS Contract
Purpose of contract	General
Contract start date	01/04/2006
Contract end date	

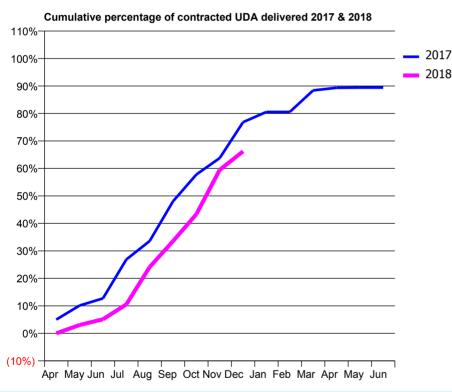
17/18 Contracted general activity (UDA)	1,400
Carry forward general activity (UDA)	0
17/18 Contracted orthodontic activity (UOA)	0
Carry forward orthodontic activity (UOA)	0
Baseline contract value	£34,620.78

ACCESS*

Patients seen in 24 months	Total	Change since previous quarter
Quarter ending December 2016	611	
Quarter ending March 2017	589	1
Quarter ending June 2017	553	\
Quarter ending September 2017	592	1
Quarter ending December 2017	580	1
Variance since December 2016	(5.1%)	\



ACTIVITY



	Adjusted Scheduled Activ	vity (UDA)
Month	2017	2018
April	70	0
May	142	43
June	178	72
July	376	147
August	470	338
September	673	470
October	809	607
November	893	833
December	1,076	927
January	1,128	
February	1,128	
March	1,238	
April	1,251	
May	1,252	
June	1,252	

	Quantity	Base Number	Contract	AT	Region	England
% of FP17s for the same patient ID Re-attending within 3 months - Children	20	480	4.2%	11.7%	11.5%	12.0%
% of FP17s for the same patient ID Re-attending within 3 months - Adults	48	219	21.9%	16.5%	15.8%	15.9%
% of FP17s for the same patient ID Re-attending between 3 & 9 months - Children	268	480	55.8%	55.4%	60.5%	58.0%
% of FP17s for the same patient ID Re-attending between 3 & 9 months - Adults	89	219	40.6%	48.6%	51.8%	50.5%
% of FP17s for Band 1 Urgent Courses	15	565	2.7%	10.6%	9.5%	9.0%
% of FP17s Relating to Free Repair or Replacements	0	565	0.0%	0.6%	0.7%	0.8%
% of FP17s Relating to Continuations	2	565	0.4%	0.8%	1.0%	1.1%
% of Patients satisfied with the dentistry they have received	0	0	N/A	90.9%	92.1%	91.5%
% of Patients satisfied with the time they had to wait for an appointment	0	0	N/A	87.9%	88.3%	87.9%



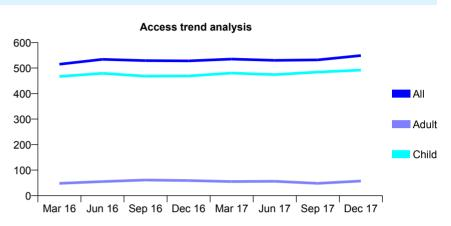
Q67 - Vital Signs At a Glance Contract Report for 319821/0001 - December 2017

Name or company name	MR PJ DENING
Contract type name	GDS Contract
Purpose of contract	General
Contract start date	01/04/2006
Contract end date	

17/18 Contracted general activity (UDA)	1,042
Carry forward general activity (UDA)	-21
17/18 Contracted orthodontic activity (UOA)	0
Carry forward orthodontic activity (UOA)	0
Baseline contract value	£23.418.38

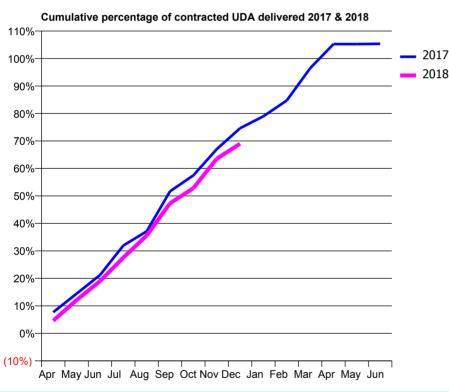
ACCESS*

Patients seen in 24 months Total		Change since previous quarter
Quarter ending December 2016	528	
Quarter ending March 2017	535	\rightarrow
Quarter ending June 2017	530	\rightarrow
Quarter ending September 2017	532	\rightarrow
Quarter ending December 2017	549	1
Variance since December 2016 4.0%		1



2017

ACTIVITY



	Adjusted Scheduled Activ	ity (UDA)
Month	2017	2018
April	80	48
May	151	126
June	221	198
July	333	287
August	387	371
September	538	493
October	599	550
November	698	662
December	778	719
January	823	
February	883	
March	1,005	
April	1,097	
May	1,097	
June	1,098	

4071211						
	Quantity	Base Number	Contract	AT	Region	England
% of FP17s for the same patient ID Re-attending within 3 months - Children	39	617	6.3%	11.7%	11.5%	12.0%
% of FP17s for the same patient ID Re-attending within 3 months - Adults	0	0	N/A	16.5%	15.8%	15.9%
% of FP17s for the same patient ID Re-attending between 3 & 9 months - Children	422	617	68.4%	55.4%	60.5%	58.0%
% of FP17s for the same patient ID Re-attending between 3 & 9 months - Adults	0	0	N/A	48.6%	51.8%	50.5%
% of FP17s for Band 1 Urgent Courses	14	542	2.6%	10.6%	9.5%	9.0%
% of FP17s Relating to Free Repair or Replacements	0	542	0.0%	0.6%	0.7%	0.8%
% of FP17s Relating to Continuations	0	542	0.0%	0.8%	1.0%	1.1%
% of Patients satisfied with the dentistry they have received	0	0	N/A	90.9%	92.1%	91.5%
% of Patients satisfied with the time they had to wait for an appointment	0	0	N/A	87.9%	88.3%	87.9%



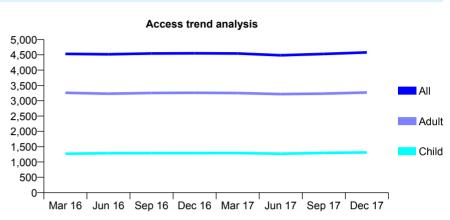
Q67 - Vital Signs At a Glance Contract Report for 320625/0001 - December 2017

Name or company name	Lenham Dental Surgery
Contract type name	GDS Contract
Purpose of contract	General
Contract start date	01/04/2006
Contract end date	

17/18 Contracted general activity (UDA)	16,902
Carry forward general activity (UDA)	-208
17/18 Contracted orthodontic activity (UOA)	0
Carry forward orthodontic activity (UOA)	0
Baseline contract value	£417,971.72

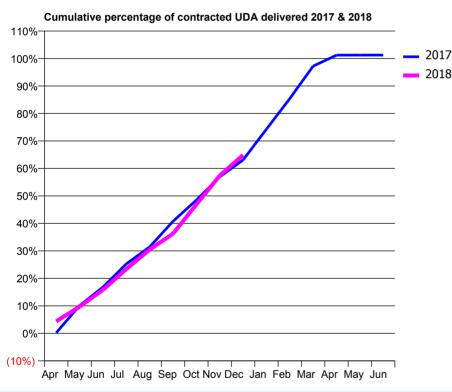
ACCESS*





2017

ACTIVITY



	Adjusted Scheduled Acti	vity (UDA)
Month	2017	2018
April	38	741
May	1,706	1,645
June	2,847	2,677
July	4,273	3,957
August	5,317	5,153
September	6,890	6,128
October	8,196	7,926
November	9,626	9,700
December	10,664	10,967
January	12,556	
February	14,434	
March	16,435	
April	17,107	
May	17,110	
June	17,110	

Q0/12/1						
	Quantity	Base Number	Contract	AT	Region	England
% of FP17s for the same patient ID Re-attending within 3 months - Children	101	1,510	6.7%	11.7%	11.5%	12.0%
% of FP17s for the same patient ID Re-attending within 3 months - Adults	657	3,888	16.9%	16.5%	15.8%	15.9%
% of FP17s for the same patient ID Re-attending between 3 & 9 months - Children	895	1,510	59.3%	55.4%	60.5%	58.0%
% of FP17s for the same patient ID Re-attending between 3 & 9 months - Adults	2,331	3,888	60.0%	48.6%	51.8%	50.5%
% of FP17s for Band 1 Urgent Courses	477	5,120	9.3%	10.6%	9.5%	9.0%
% of FP17s Relating to Free Repair or Replacements	100	5,120	2.0%	0.6%	0.7%	0.8%
% of FP17s Relating to Continuations	47	5,120	0.9%	0.8%	1.0%	1.1%
% of Patients satisfied with the dentistry they have received	32	34	94.1%	90.9%	92.1%	91.5%
% of Patients satisfied with the time they had to wait for an appointment	31	34	91.2%	87.9%	88.3%	87.9%

^{*} This is based on patients treated on this contract for their most recent course of treatment.
Figures in italics indicate the base number of FP17s or Patient Questionnaire responses are less than 100. N/A is shown where the base number of responses is less than 10 during the period. % is calculated as Quantity/Base number*100



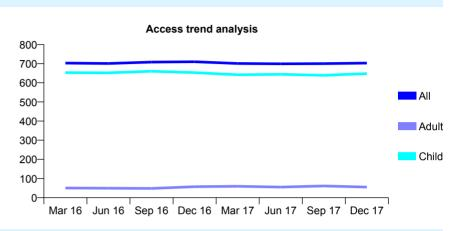
Q67 - Vital Signs At a Glance Contract Report for 330493/0001 - December 2017

Name or company name	MR CF GUNTER
Contract type name	GDS Contract
Purpose of contract	General
Contract start date	01/04/2006
Contract end date	

17/18 Contracted general activity (UDA)	1,171
Carry forward general activity (UDA)	-24
17/18 Contracted orthodontic activity (UOA)	0
Carry forward orthodontic activity (UOA)	0
Baseline contract value	£28,957.82

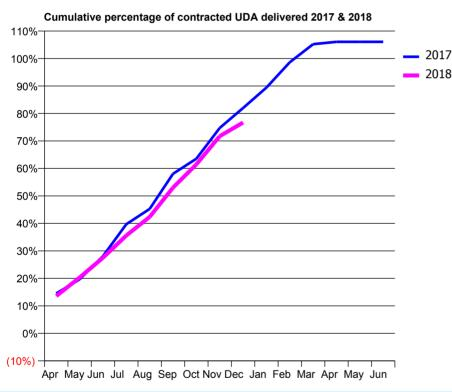
ACCESS*

Patients seen in 24 months	Total	Change since previous quarter
Quarter ending December 2016	710	
Quarter ending March 2017	701	1
Quarter ending June 2017	699	\rightarrow
Quarter ending September 2017	700	\rightarrow
Quarter ending December 2017	703	\rightarrow
Variance since December 2016	(1.0%)	\rightarrow



2017

ACTIVITY



	Adjusted Scheduled Activ	ity (UDA)
Month	2017	2018
April	170	159
May	230	238
June	329	322
July	465	417
August	530	496
September	680	621
October	744	720
November	875	840
December	960	898
January	1,047	
February	1,155	
March	1,232	
April	1,242	
May	1,242	
June	1,242	

Q0/12.1.						
	Quantity	Base Number	Contract	AT	Region	England
% of FP17s for the same patient ID Re-attending within 3 months - Children	14	767	1.8%	11.7%	11.5%	12.0%
% of FP17s for the same patient ID Re-attending within 3 months - Adults	0	0	N/A	16.5%	15.8%	15.9%
% of FP17s for the same patient ID Re-attending between 3 & 9 months - Children	541	767	70.5%	55.4%	60.5%	58.0%
% of FP17s for the same patient ID Re-attending between 3 & 9 months - Adults	0	0	N/A	48.6%	51.8%	50.5%
% of FP17s for Band 1 Urgent Courses	0	755	0.0%	10.6%	9.5%	9.0%
% of FP17s Relating to Free Repair or Replacements	0	755	0.0%	0.6%	0.7%	0.8%
% of FP17s Relating to Continuations	0	755	0.0%	0.8%	1.0%	1.1%
% of Patients satisfied with the dentistry they have received	0	0	N/A	90.9%	92.1%	91.5%
% of Patients satisfied with the time they had to wait for an appointment	0	0	N/A	87.9%	88.3%	87.9%

^{*} This is based on patients treated on this contract for their most recent course of treatment.
Figures in italics indicate the base number of FP17s or Patient Questionnaire responses are less than 100. N/A is shown where the base number of responses is less than 10 during the period. % is calculated as Quantity/Base number*100

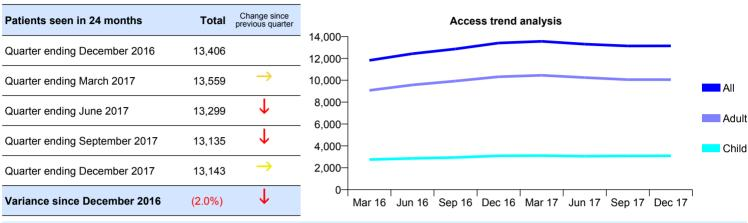


Q67 - Vital Signs At a Glance Contract Report for 330736/0018 - December 2017

Name or company name	MR N PATEL
Contract type name	GDS Contract
Purpose of contract	General and Orthodontic
Contract start date	01/01/2015
Contract end date	

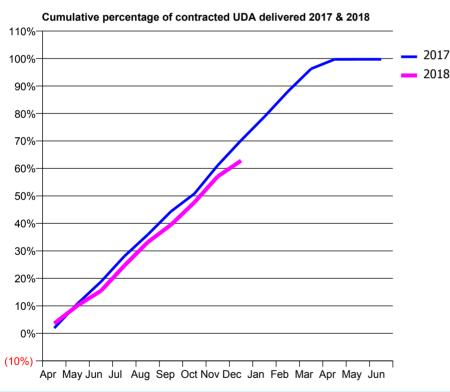
17/18 Contracted general activity (UDA)	38,100
Carry forward general activity (UDA)	111
17/18 Contracted orthodontic activity (UOA)	1,275
Carry forward orthodontic activity (UOA)	0
Baseline contract value	£997,860.21

ACCESS*



2017

ACTIVITY



	Adjusted Scheduled Ac	tivity (UDA)
Month	2017	2018
April	731	1,377
May	4,134	3,868
June	7,164	5,896
July	10,684	9,377
August	13,668	12,622
September	16,905	15,052
October	19,356	18,149
November	23,288	21,752
December	26,754	23,935
January	30,025	
February	33,507	
March	36,673	
April	37,980	
May	37,986	
June	37,989	

COALITI						
	Quantity	Base Number	Contract	AT	Region	England
% of FP17s for the same patient ID Re-attending within 3 months - Children	273	3,537	7.7%	11.7%	11.5%	12.0%
% of FP17s for the same patient ID Re-attending within 3 months - Adults	1,381	11,053	12.5%	16.5%	15.8%	15.9%
% of FP17s for the same patient ID Re-attending between 3 & 9 months - Children	2,385	3,537	67.4%	55.4%	60.5%	58.0%
% of FP17s for the same patient ID Re-attending between 3 & 9 months - Adults	7,505	11,053	67.9%	48.6%	51.8%	50.5%
% of FP17s for Band 1 Urgent Courses	1,083	13,731	7.9%	10.6%	9.5%	9.0%
% of FP17s Relating to Free Repair or Replacements	62	13,731	0.5%	0.6%	0.7%	0.8%
% of FP17s Relating to Continuations	26	13,731	0.2%	0.8%	1.0%	1.1%
% of Patients satisfied with the dentistry they have received	22	24	91.7%	90.9%	92.1%	91.5%
% of Patients satisfied with the time they had to wait for an appointment	23	24	95.8%	87.9%	88.3%	87.9%

^{*} This is based on patients treated on this contract for their most recent course of treatment.
Figures in italics indicate the base number of FP17s or Patient Questionnaire responses are less than 100. N/A is shown where the base number of responses is less than 10 during the period. % is calculated as Quantity/Base number*100

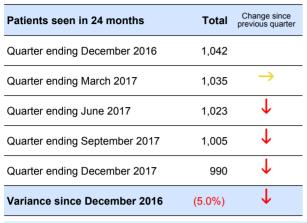


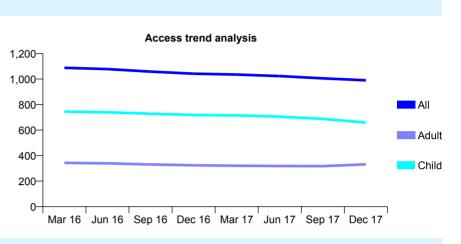
Q67 - Vital Signs At a Glance Contract Report for 331538/0001 - December 2017

Name or company name	MR SJ PATIENT
Contract type name	GDS Contract
Purpose of contract	General
Contract start date	01/04/2006
Contract end date	

17/18 Contracted general activity (UDA)	1,842
Carry forward general activity (UDA)	-23
17/18 Contracted orthodontic activity (UOA)	0
Carry forward orthodontic activity (UOA)	0
Baseline contract value	£46,896.39

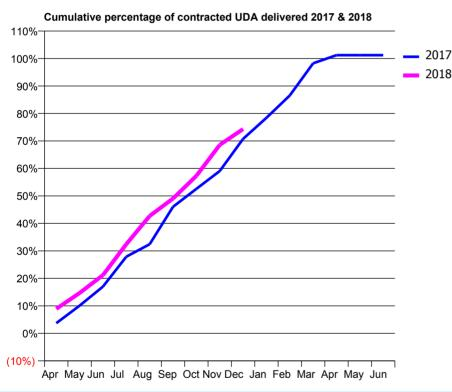
ACCESS*





2017

ACTIVITY



	Adjusted Scheduled A	Activity (UDA)
Month	2017	2018
April	68	164
May	186	271
June	314	390
July	514	598
August	597	787
September	848	903
October	968	1,056
November	1,088	1,263
December	1,303	1,369
January	1,445	
February	1,594	
March	1,810	
April	1,864	
May	1,864	
June	1,864	

Q0/12.1.						
	Quantity	Base Number	Contract	AT	Region	England
% of FP17s for the same patient ID Re-attending within 3 months - Children	28	735	3.8%	11.7%	11.5%	12.0%
% of FP17s for the same patient ID Re-attending within 3 months - Adults	12	193	6.2%	16.5%	15.8%	15.9%
% of FP17s for the same patient ID Re-attending between 3 & 9 months - Children	421	735	57.3%	55.4%	60.5%	58.0%
% of FP17s for the same patient ID Re-attending between 3 & 9 months - Adults	71	193	36.8%	48.6%	51.8%	50.5%
% of FP17s for Band 1 Urgent Courses	30	892	3.4%	10.6%	9.5%	9.0%
% of FP17s Relating to Free Repair or Replacements	0	892	0.0%	0.6%	0.7%	0.8%
% of FP17s Relating to Continuations	0	892	0.0%	0.8%	1.0%	1.1%
% of Patients satisfied with the dentistry they have received	1	1	N/A	90.9%	92.1%	91.5%
% of Patients satisfied with the time they had to wait for an appointment	1	1	N/A	87.9%	88.3%	87.9%

^{*} This is based on patients treated on this contract for their most recent course of treatment.
Figures in italics indicate the base number of FP17s or Patient Questionnaire responses are less than 100. N/A is shown where the base number of responses is less than 10 during the period. % is calculated as Quantity/Base number*100



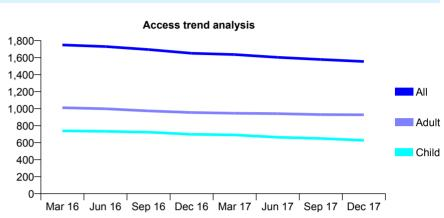
Q67 - Vital Signs At a Glance Contract Report for 332623/0001 - December 2017

Name or company name	MR RE BANKS
Contract type name	GDS Contract
Purpose of contract	General
Contract start date	01/04/2006
Contract end date	

17/18 Contracted general activity (UDA)	4,000
Carry forward general activity (UDA)	-77
17/18 Contracted orthodontic activity (UOA)	0
Carry forward orthodontic activity (UOA)	0
Baseline contract value	£98.046.93

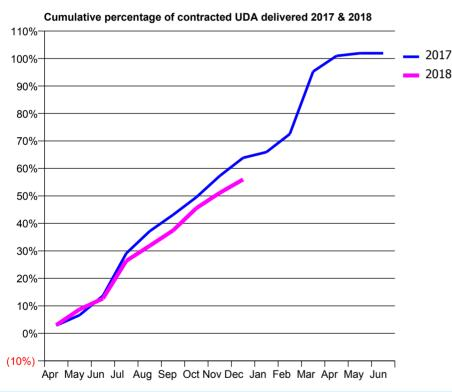
ACCESS*





2017

ACTIVITY



	Adjusted Scheduled Acti	ivity (UDA)
Month	2017	2018
April	115	121
May	265	350
June	548	508
July	1,166	1,056
August	1,486	1,274
September	1,724	1,497
October	1,981	1,822
November	2,291	2,045
December	2,554	2,240
January	2,638	
February	2,901	
March	3,811	
April	4,037	
May	4,077	
June	4,077	

	Quantity	Base Number	Contract	AT	Region	England
% of FP17s for the same patient ID Re-attending within 3 months - Children	42	649	6.5%	11.7%	11.5%	12.0%
% of FP17s for the same patient ID Re-attending within 3 months - Adults	105	795	13.2%	16.5%	15.8%	15.9%
% of FP17s for the same patient ID Re-attending between 3 & 9 months - Children	410	649	63.2%	55.4%	60.5%	58.0%
% of FP17s for the same patient ID Re-attending between 3 & 9 months - Adults	456	795	57.4%	48.6%	51.8%	50.5%
% of FP17s for Band 1 Urgent Courses	115	1,338	8.6%	10.6%	9.5%	9.0%
% of FP17s Relating to Free Repair or Replacements	3	1,338	0.2%	0.6%	0.7%	0.8%
% of FP17s Relating to Continuations	9	1,338	0.7%	0.8%	1.0%	1.1%
% of Patients satisfied with the dentistry they have received	0	0	N/A	90.9%	92.1%	91.5%
% of Patients satisfied with the time they had to wait for an appointment	0	0	N/A	87.9%	88.3%	87.9%

^{*} This is based on patients treated on this contract for their most recent course of treatment.
Figures in italics indicate the base number of FP17s or Patient Questionnaire responses are less than 100. N/A is shown where the base number of responses is less than 10 during the period. % is calculated as Quantity/Base number*100

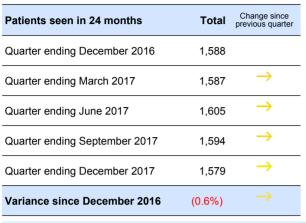


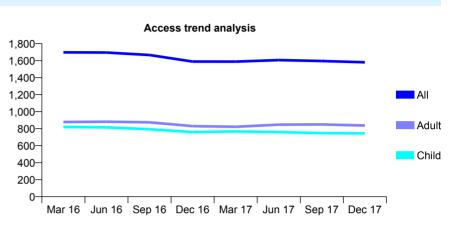
Q67 - Vital Signs At a Glance Contract Report for 333751/0001 - December 2017

Name or company name	MR J MEAKIN
Contract type name	GDS Contract
Purpose of contract	General
Contract start date	01/04/2006
Contract end date	

17/18 Contracted general activity (UDA)	2,211
Carry forward general activity (UDA)	-45
17/18 Contracted orthodontic activity (UOA)	0
Carry forward orthodontic activity (UOA)	0
Baseline contract value	£49,701.20

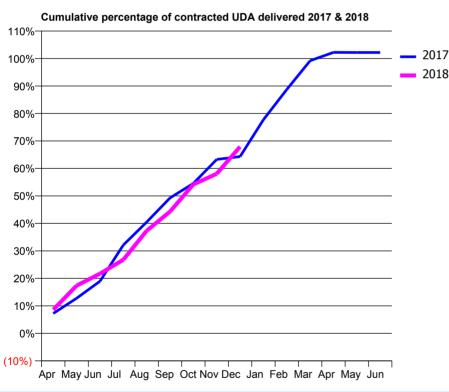
ACCESS*





2017

ACTIVITY



Adjusted Scheduled Activity (UDA				
Month	2017	2018		
April	160	191		
May	282	384		
June	419	480		
July	711	592		
August	895	825		
September	1,090	979		
October	1,207	1,199		
November	1,399	1,284		
December	1,422	1,502		
January	1,719			
February	1,962			
March	2,193			
April	2,260			
May	2,259			
June	2,259			
	-			

4071211						
	Quantity	Base Number	Contract	AT	Region	England
% of FP17s for the same patient ID Re-attending within 3 months - Children	42	802	5.2%	11.7%	11.5%	12.0%
% of FP17s for the same patient ID Re-attending within 3 months - Adults	94	663	14.2%	16.5%	15.8%	15.9%
% of FP17s for the same patient ID Re-attending between 3 & 9 months - Children	539	802	67.2%	55.4%	60.5%	58.0%
% of FP17s for the same patient ID Re-attending between 3 & 9 months - Adults	293	663	44.2%	48.6%	51.8%	50.5%
% of FP17s for Band 1 Urgent Courses	3	907	0.3%	10.6%	9.5%	9.0%
% of FP17s Relating to Free Repair or Replacements	0	907	0.0%	0.6%	0.7%	0.8%
% of FP17s Relating to Continuations	0	907	0.0%	0.8%	1.0%	1.1%
% of Patients satisfied with the dentistry they have received	2	2	N/A	90.9%	92.1%	91.5%
% of Patients satisfied with the time they had to wait for an appointment	2	2	N/A	87.9%	88.3%	87.9%



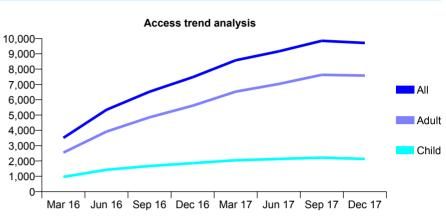
Q67 - Vital Signs At a Glance Contract Report for 339156/0003 - December 2017

Name or company name	MR N SAFDAR
Contract type name	GDS Contract
Purpose of contract	General
Contract start date	01/12/2015
Contract end date	31/01/2018

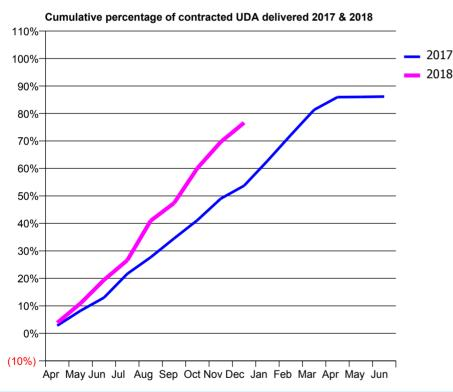
17/18 Contracted general activity (UDA)	23,685
Carry forward general activity (UDA)	0
17/18 Contracted orthodontic activity (UOA)	0
Carry forward orthodontic activity (UOA)	0
Baseline contract value	£532,412.21

ACCESS*





ACTIVITY



	Adjusted Scheduled Ad	ctivity (UDA)
Month	2017	2018
April	807	911
May	2,351	2,596
June	3,695	4,599
July	6,166	6,304
August	7,863	9,704
September	9,814	11,224
October	11,703	14,233
November	13,930	16,491
December	15,267	18,147
January	17,831	
February	20,508	_
March	23,113	
April	24,428	
May	24,448	
June	24,482	

40712111						
	Quantity	Base Number	Contract	AT	Region	England
% of FP17s for the same patient ID Re-attending within 3 months - Children	124	2,178	5.7%	11.7%	11.5%	12.0%
% of FP17s for the same patient ID Re-attending within 3 months - Adults	1,106	7,343	15.1%	16.5%	15.8%	15.9%
% of FP17s for the same patient ID Re-attending between 3 & 9 months - Children	1,091	2,178	50.1%	55.4%	60.5%	58.0%
% of FP17s for the same patient ID Re-attending between 3 & 9 months - Adults	3,323	7,343	45.3%	48.6%	51.8%	50.5%
% of FP17s for Band 1 Urgent Courses	771	8,901	8.7%	10.6%	9.5%	9.0%
% of FP17s Relating to Free Repair or Replacements	96	8,901	1.1%	0.6%	0.7%	0.8%
% of FP17s Relating to Continuations	45	8,901	0.5%	0.8%	1.0%	1.1%
% of Patients satisfied with the dentistry they have received	11	11	100.0%	90.9%	92.1%	91.5%
% of Patients satisfied with the time they had to wait for an appointment	11	11	100.0%	87.9%	88.3%	87.9%

^{*} This is based on patients treated on this contract for their most recent course of treatment.
Figures in italics indicate the base number of FP17s or Patient Questionnaire responses are less than 100. N/A is shown where the base number of responses is less than 10 during the period. % is calculated as Quantity/Base number*100

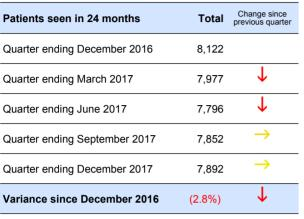


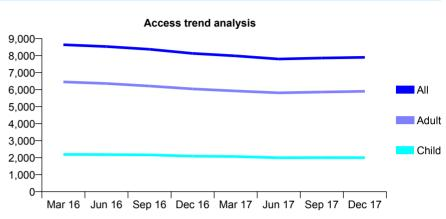
Q67 - Vital Signs At a Glance Contract Report for 339296/0001 - December 2017

Name or company name	Dr G Biant and Dr Anish Patel
Contract type name	GDS Contract
Purpose of contract	General
Contract start date	01/04/2006
Contract end date	

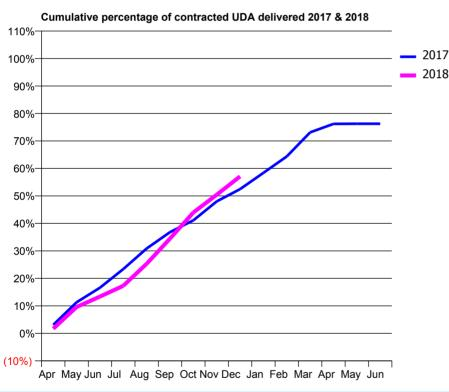
17/18 Contracted general activity (UDA)	24,152
Carry forward general activity (UDA)	0
17/18 Contracted orthodontic activity (UOA)	0
Carry forward orthodontic activity (UOA)	0
Baseline contract value	£567,979.72

ACCESS*





ACTIVITY



	Adjusted Scheduled Activ	vity (UDA)
Month	2017	2018
April	746	408
May	2,735	2,318
June	4,014	3,231
July	5,656	4,181
August	7,456	6,114
September	8,896	8,334
October	9,930	10,620
November	11,598	12,182
December	12,671	13,795
January	14,104	
February	15,545	
March	17,664	
April	18,405	
May	18,417	
June	18,421	

Q0/12.1.						
	Quantity	Base Number	Contract	AT	Region	England
% of FP17s for the same patient ID Re-attending within 3 months - Children	128	2,014	6.4%	11.7%	11.5%	12.0%
% of FP17s for the same patient ID Re-attending within 3 months - Adults	637	5,761	11.1%	16.5%	15.8%	15.9%
% of FP17s for the same patient ID Re-attending between 3 & 9 months - Children	1,174	2,014	58.3%	55.4%	60.5%	58.0%
% of FP17s for the same patient ID Re-attending between 3 & 9 months - Adults	3,144	5,761	54.6%	48.6%	51.8%	50.5%
% of FP17s for Band 1 Urgent Courses	631	7,189	8.8%	10.6%	9.5%	9.0%
% of FP17s Relating to Free Repair or Replacements	16	7,189	0.2%	0.6%	0.7%	0.8%
% of FP17s Relating to Continuations	5	7,189	0.1%	0.8%	1.0%	1.1%
% of Patients satisfied with the dentistry they have received	12	14	85.7%	90.9%	92.1%	91.5%
% of Patients satisfied with the time they had to wait for an appointment	12	14	85.7%	87.9%	88.3%	87.9%

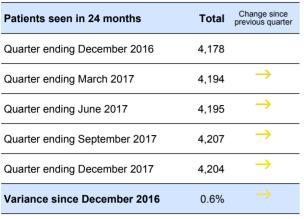


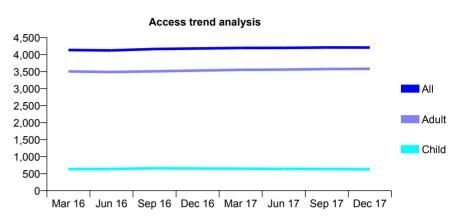
Q67 - Vital Signs At a Glance Contract Report for 340782/0001 - December 2017

Name or company name	MRS F HAGHI
Contract type name	GDS Contract
Purpose of contract	General
Contract start date	01/04/2006
Contract end date	

17/18 Contracted general activity (UDA)	13,363
Carry forward general activity (UDA)	134
17/18 Contracted orthodontic activity (UOA)	0
Carry forward orthodontic activity (UOA)	0
Baseline contract value	£300,389.11

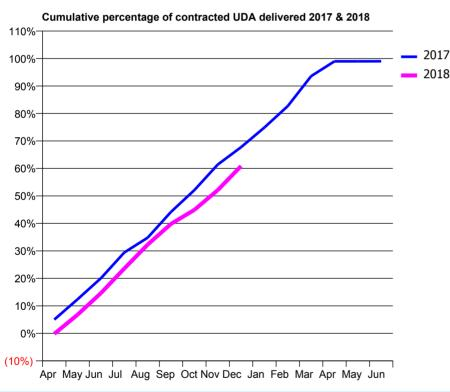
ACCESS*





2017

ACTIVITY



	Adjusted Scheduled Activ	vity (UDA)
Month	2017	2018
April	670	-26
May	1,658	910
June	2,684	1,961
July	3,933	3,155
August	4,653	4,315
September	5,906	5,322
October	6,964	6,004
November	8,206	6,964
December	9,053	8,135
January	10,008	
February	11,050	
March	12,505	
April	13,227	
May	13,225	
June	13,229	

COALITI						
	Quantity	Base Number	Contract	AT	Region	England
% of FP17s for the same patient ID Re-attending within 3 months - Children	39	727	5.4%	11.7%	11.5%	12.0%
% of FP17s for the same patient ID Re-attending within 3 months - Adults	552	4,515	12.2%	16.5%	15.8%	15.9%
% of FP17s for the same patient ID Re-attending between 3 & 9 months - Children	504	727	69.3%	55.4%	60.5%	58.0%
% of FP17s for the same patient ID Re-attending between 3 & 9 months - Adults	3,216	4,515	71.2%	48.6%	51.8%	50.5%
% of FP17s for Band 1 Urgent Courses	224	4,857	4.6%	10.6%	9.5%	9.0%
% of FP17s Relating to Free Repair or Replacements	55	4,857	1.1%	0.6%	0.7%	0.8%
% of FP17s Relating to Continuations	43	4,857	0.9%	0.8%	1.0%	1.1%
% of Patients satisfied with the dentistry they have received	4	4	N/A	90.9%	92.1%	91.5%
% of Patients satisfied with the time they had to wait for an appointment	4	4	N/A	87.9%	88.3%	87.9%

^{*} This is based on patients treated on this contract for their most recent course of treatment.
Figures in italics indicate the base number of FP17s or Patient Questionnaire responses are less than 100. N/A is shown where the base number of responses is less than 10 during the period. % is calculated as Quantity/Base number*100

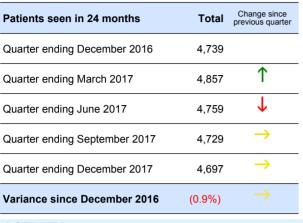


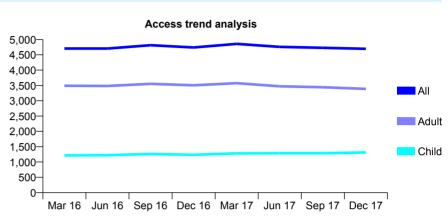
Q67 - Vital Signs At a Glance Contract Report for 342955/0001 - December 2017

Name or company name	Premier Dental Care
Contract type name	GDS Contract
Purpose of contract	General
Contract start date	01/04/2006
Contract end date	

17/18 Contracted general activity (UDA)	15,500
Carry forward general activity (UDA)	-245
17/18 Contracted orthodontic activity (UOA)	0
Carry forward orthodontic activity (UOA)	0
Baseline contract value	£387,594.15

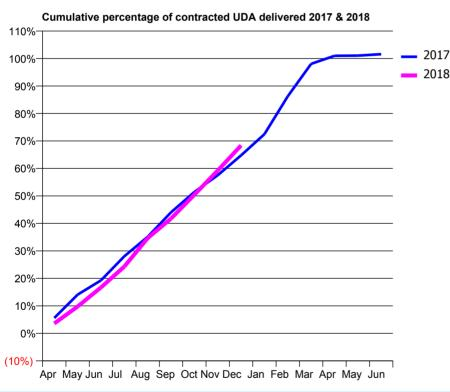
ACCESS*





2017

ACTIVITY



	Adjusted Scheduled Ac	tivity (UDA)
Month	2017	2018
April	867	558
May	2,182	1,513
June	2,988	2,589
July	4,346	3,768
August	5,445	5,370
September	6,824	6,470
October	7,974	7,817
November	8,918	9,183
December	10,038	10,598
January	11,235	
February	13,370	_
March	15,198	
April	15,648	
May	15,659	
June	15,745	

40 7 (201)						
	Quantity	Base Number	Contract	AT	Region	England
% of FP17s for the same patient ID Re-attending within 3 months - Children	154	1,303	11.8%	11.7%	11.5%	12.0%
% of FP17s for the same patient ID Re-attending within 3 months - Adults	556	3,042	18.3%	16.5%	15.8%	15.9%
% of FP17s for the same patient ID Re-attending between 3 & 9 months - Children	652	1,303	50.0%	55.4%	60.5%	58.0%
% of FP17s for the same patient ID Re-attending between 3 & 9 months - Adults	1,545	3,042	50.8%	48.6%	51.8%	50.5%
% of FP17s for Band 1 Urgent Courses	380	4,138	9.2%	10.6%	9.5%	9.0%
% of FP17s Relating to Free Repair or Replacements	29	4,138	0.7%	0.6%	0.7%	0.8%
% of FP17s Relating to Continuations	17	4,138	0.4%	0.8%	1.0%	1.1%
% of Patients satisfied with the dentistry they have received	6	7	N/A	90.9%	92.1%	91.5%
% of Patients satisfied with the time they had to wait for an appointment	6	7	N/A	87.9%	88.3%	87.9%

^{*} This is based on patients treated on this contract for their most recent course of treatment.

Figures in italics indicate the base number of FP17s or Patient Questionnaire responses are less than 100. N/A is shown where the base number of responses is less than 10 during the period. % is calculated as Quantity/Base number*100



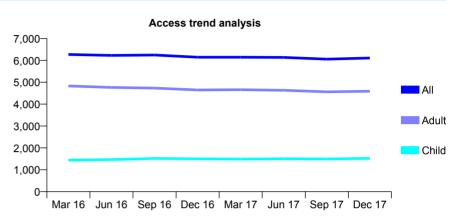
Q67 - Vital Signs At a Glance Contract Report for 343064/0001 - December 2017

Name or company name	MISS R FATHI SAFFAR
Contract type name	GDS Contract
Purpose of contract	General
Contract start date	01/04/2006
Contract end date	

17/18 Contracted general activity (UDA)	16,790
Carry forward general activity (UDA)	-233
17/18 Contracted orthodontic activity (UOA)	0
Carry forward orthodontic activity (UOA)	0
Baseline contract value	£415.202.07

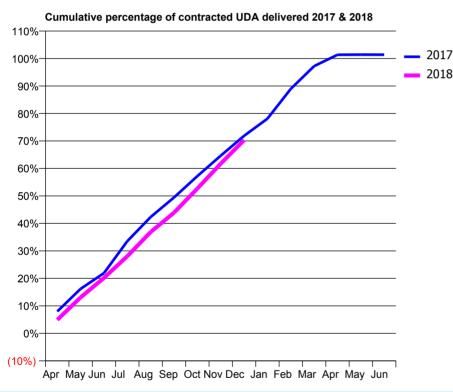
ACCESS*





2017

ACTIVITY



Adjusted Scheduled Ac	tivity (UDA)
2017	2018
1,337	827
2,720	2,200
3,681	3,388
5,635	4,714
7,107	6,190
8,300	7,373
9,607	8,849
10,852	10,369
12,065	11,803
13,115	
14,937	
16,324	
17,018	
17,026	
17,023	
	2017 1,337 2,720 3,681 5,635 7,107 8,300 9,607 10,852 12,065 13,115 14,937 16,324 17,018 17,026

40 /12/17						
	Quantity	Base Number	Contract	AT	Region	England
% of FP17s for the same patient ID Re-attending within 3 months - Children	78	1,659	4.7%	11.7%	11.5%	12.0%
% of FP17s for the same patient ID Re-attending within 3 months - Adults	279	4,642	6.0%	16.5%	15.8%	15.9%
% of FP17s for the same patient ID Re-attending between 3 & 9 months - Children	1,068	1,659	64.4%	55.4%	60.5%	58.0%
% of FP17s for the same patient ID Re-attending between 3 & 9 months - Adults	3,117	4,642	67.1%	48.6%	51.8%	50.5%
% of FP17s for Band 1 Urgent Courses	254	5,953	4.3%	10.6%	9.5%	9.0%
% of FP17s Relating to Free Repair or Replacements	16	5,953	0.3%	0.6%	0.7%	0.8%
% of FP17s Relating to Continuations	11	5,953	0.2%	0.8%	1.0%	1.1%
% of Patients satisfied with the dentistry they have received	10	10	100.0%	90.9%	92.1%	91.5%
% of Patients satisfied with the time they had to wait for an appointment	5	10	50.0%	87.9%	88.3%	87.9%

^{*} This is based on patients treated on this contract for their most recent course of treatment.
Figures in italics indicate the base number of FP17s or Patient Questionnaire responses are less than 100. N/A is shown where the base number of responses is less than 10 during the period. % is calculated as Quantity/Base number*100



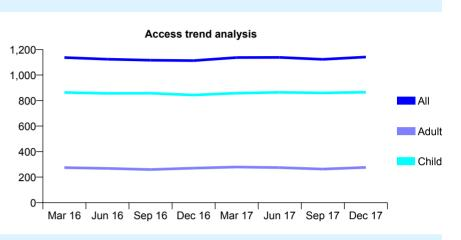
Q67 - Vital Signs At a Glance Contract Report for 345415/0001 - December 2017

Name or company name	MS CM MCSWINEY
Contract type name	GDS Contract
Purpose of contract	General
Contract start date	01/12/2009
Contract end date	

17/18 Contracted general activity (UDA)	2,945
Carry forward general activity (UDA)	-9
17/18 Contracted orthodontic activity (UOA)	0
Carry forward orthodontic activity (UOA)	0
Baseline contract value	£82,783.02

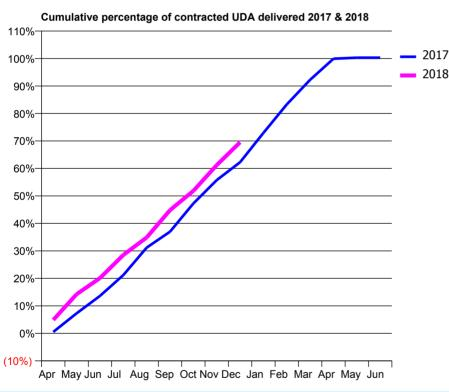
ACCESS*





2017

ACTIVITY



	Adjusted Scheduled Activ	vity (UDA)
Month	2017	2018
April	15	144
May	214	420
June	401	592
July	624	840
August	919	1,027
September	1,089	1,321
October	1,392	1,527
November	1,642	1,803
December	1,833	2,047
January	2,148	
February	2,453	
March	2,717	
April	2,942	
May	2,954	
June	2,954	

Q0/12.1.						
	Quantity	Base Number	Contract	AT	Region	England
% of FP17s for the same patient ID Re-attending within 3 months - Children	113	1,058	10.7%	11.7%	11.5%	12.0%
% of FP17s for the same patient ID Re-attending within 3 months - Adults	51	239	21.3%	16.5%	15.8%	15.9%
% of FP17s for the same patient ID Re-attending between 3 & 9 months - Children	673	1,058	63.6%	55.4%	60.5%	58.0%
% of FP17s for the same patient ID Re-attending between 3 & 9 months - Adults	106	239	44.4%	48.6%	51.8%	50.5%
% of FP17s for Band 1 Urgent Courses	45	1,192	3.8%	10.6%	9.5%	9.0%
% of FP17s Relating to Free Repair or Replacements	3	1,192	0.3%	0.6%	0.7%	0.8%
% of FP17s Relating to Continuations	0	1,192	0.0%	0.8%	1.0%	1.1%
% of Patients satisfied with the dentistry they have received	1	1	N/A	90.9%	92.1%	91.5%
% of Patients satisfied with the time they had to wait for an appointment	1	1	N/A	87.9%	88.3%	87.9%

^{*} This is based on patients treated on this contract for their most recent course of treatment.
Figures in italics indicate the base number of FP17s or Patient Questionnaire responses are less than 100. N/A is shown where the base number of responses is less than 10 during the period. % is calculated as Quantity/Base number*100

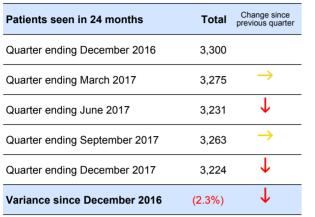


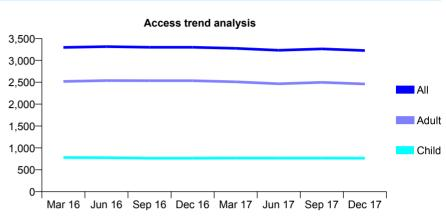
Q67 - Vital Signs At a Glance Contract Report for 353337/0002 - December 2017

Name or company name	MR DM BOWER
Contract type name	GDS Contract
Purpose of contract	General
Contract start date	01/06/2007
Contract end date	

17/18 Contracted general activity (UDA)	9,600
Carry forward general activity (UDA)	84
17/18 Contracted orthodontic activity (UOA)	0
Carry forward orthodontic activity (UOA)	0
Baseline contract value	£246,638.42

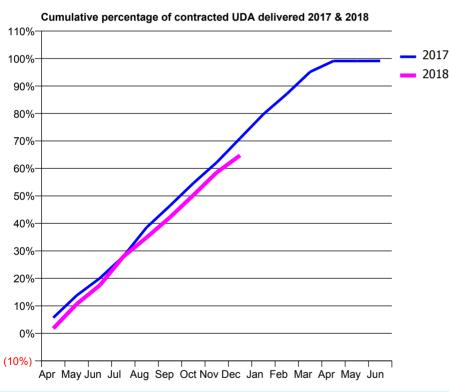
ACCESS*





2017

ACTIVITY



	Adjusted Scheduled Activ	vity (UDA)
Month	2017	2018
April	547	171
May	1,322	1,022
June	1,931	1,684
July	2,687	2,679
August	3,703	3,352
September	4,461	4,056
October	5,246	4,827
November	5,972	5,619
December	6,813	6,217
January	7,656	
February	8,362	_
March	9,134	
April	9,512	
May	9,513	
June	9,516	

40.12.1						
	Quantity	Base Number	Contract	AT	Region	England
% of FP17s for the same patient ID Re-attending within 3 months - Children	42	880	4.8%	11.7%	11.5%	12.0%
% of FP17s for the same patient ID Re-attending within 3 months - Adults	450	2,984	15.1%	16.5%	15.8%	15.9%
% of FP17s for the same patient ID Re-attending between 3 & 9 months - Children	640	880	72.7%	55.4%	60.5%	58.0%
% of FP17s for the same patient ID Re-attending between 3 & 9 months - Adults	2,049	2,984	68.7%	48.6%	51.8%	50.5%
% of FP17s for Band 1 Urgent Courses	177	3,639	4.9%	10.6%	9.5%	9.0%
% of FP17s Relating to Free Repair or Replacements	47	3,639	1.3%	0.6%	0.7%	0.8%
% of FP17s Relating to Continuations	42	3,639	1.2%	0.8%	1.0%	1.1%
% of Patients satisfied with the dentistry they have received	10	10	100.0%	90.9%	92.1%	91.5%
% of Patients satisfied with the time they had to wait for an appointment	10	10	100.0%	87.9%	88.3%	87.9%

^{*} This is based on patients treated on this contract for their most recent course of treatment.



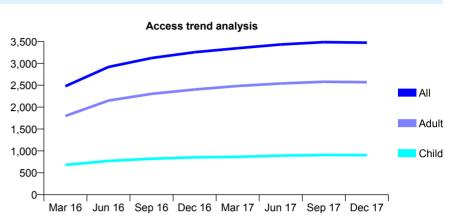
Q67 - Vital Signs At a Glance Contract Report for 357960/0001 - December 2017

Name or company name	MISS DE HAYES
Contract type name	GDS Contract
Purpose of contract	General
Contract start date	24/06/2015
Contract end date	

17/18 Contracted general activity (UDA)	10,000
Carry forward general activity (UDA)	26
17/18 Contracted orthodontic activity (UOA)	0
Carry forward orthodontic activity (UOA)	0
Baseline contract value	£247,291.30

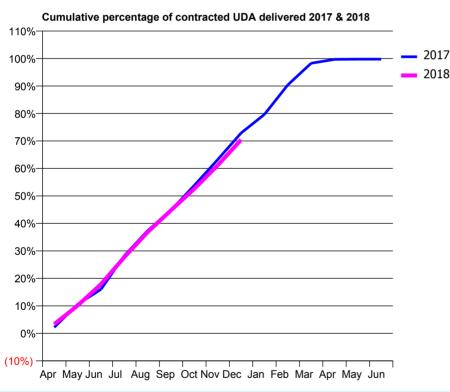
ACCESS*





2017

ACTIVITY



Adjusted Scheduled Acti	vity (UDA)
2017	2018
219	336
1,055	1,011
1,602	1,790
2,823	2,770
3,738	3,686
4,480	4,479
5,386	5,259
6,322	6,115
7,289	7,043
7,965	
9,039	
9,827	
9,967	
9,974	
9,974	
	2017 219 1,055 1,602 2,823 3,738 4,480 5,386 6,322 7,289 7,965 9,039 9,827 9,967 9,974

Q0/12/1						
	Quantity	Base Number	Contract	AT	Region	England
% of FP17s for the same patient ID Re-attending within 3 months - Children	79	1,003	7.9%	11.7%	11.5%	12.0%
% of FP17s for the same patient ID Re-attending within 3 months - Adults	584	3,080	19.0%	16.5%	15.8%	15.9%
% of FP17s for the same patient ID Re-attending between 3 & 9 months - Children	586	1,003	58.4%	55.4%	60.5%	58.0%
% of FP17s for the same patient ID Re-attending between 3 & 9 months - Adults	1,691	3,080	54.9%	48.6%	51.8%	50.5%
% of FP17s for Band 1 Urgent Courses	535	4,011	13.3%	10.6%	9.5%	9.0%
% of FP17s Relating to Free Repair or Replacements	43	4,011	1.1%	0.6%	0.7%	0.8%
% of FP17s Relating to Continuations	58	4,011	1.4%	0.8%	1.0%	1.1%
% of Patients satisfied with the dentistry they have received	10	12	83.3%	90.9%	92.1%	91.5%
% of Patients satisfied with the time they had to wait for an appointment	10	12	83.3%	87.9%	88.3%	87.9%

^{*} This is based on patients treated on this contract for their most recent course of treatment.
Figures in italics indicate the base number of FP17s or Patient Questionnaire responses are less than 100. N/A is shown where the base number of responses is less than 10 during the period. % is calculated as Quantity/Base number*100



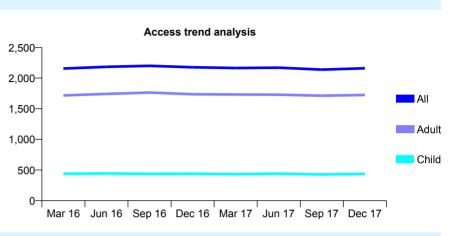
Q67 - Vital Signs At a Glance Contract Report for 358096/0001 - December 2017

Name or company name	MR AA TIKARE
Contract type name	GDS Contract
Purpose of contract	General
Contract start date	16/12/2006
Contract end date	_

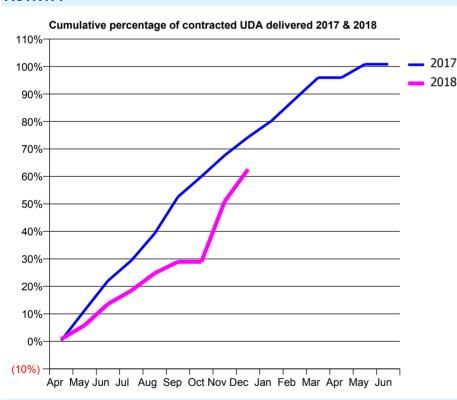
17/18 Contracted general activity (UDA)	4,413
Carry forward general activity (UDA)	-36
17/18 Contracted orthodontic activity (UOA)	0
Carry forward orthodontic activity (UOA)	0
Baseline contract value	£115,713.12

ACCESS*





ACTIVITY



	Adjusted Scheduled Activ	ity (UDA)
Month	2017	2018
April	16	36
May	497	258
June	973	600
July	1,297	815
August	1,733	1,093
September	2,322	1,278
October	2,647	1,278
November	2,987	2,248
December	3,278	2,762
January	3,539	
February	3,888	
March	4,234	
April	4,234	
May	4,449	
June	4,449	

4071211						
	Quantity	Base Number	Contract	AT	Region	England
% of FP17s for the same patient ID Re-attending within 3 months - Children	14	375	3.7%	11.7%	11.5%	12.0%
% of FP17s for the same patient ID Re-attending within 3 months - Adults	211	1,554	13.6%	16.5%	15.8%	15.9%
% of FP17s for the same patient ID Re-attending between 3 & 9 months - Children	152	375	40.5%	55.4%	60.5%	58.0%
% of FP17s for the same patient ID Re-attending between 3 & 9 months - Adults	465	1,554	29.9%	48.6%	51.8%	50.5%
% of FP17s for Band 1 Urgent Courses	107	1,230	8.7%	10.6%	9.5%	9.0%
% of FP17s Relating to Free Repair or Replacements	10	1,230	0.8%	0.6%	0.7%	0.8%
% of FP17s Relating to Continuations	14	1,230	1.1%	0.8%	1.0%	1.1%
% of Patients satisfied with the dentistry they have received	4	5	N/A	90.9%	92.1%	91.5%
% of Patients satisfied with the time they had to wait for an appointment	5	5	N/A	87.9%	88.3%	87.9%

^{*} This is based on patients treated on this contract for their most recent course of treatment.
Figures in italics indicate the base number of FP17s or Patient Questionnaire responses are less than 100. N/A is shown where the base number of responses is less than 10 during the period. % is calculated as Quantity/Base number*100



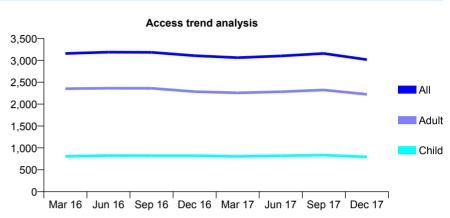
Q67 - Vital Signs At a Glance Contract Report for 358800/0001 - December 2017

Name or company name	Shorncliffe Road Partnership
Contract type name	GDS Contract
Purpose of contract	General
Contract start date	01/04/2006
Contract end date	

17/18 Contracted general activity (UDA)	6,969
Carry forward general activity (UDA)	-13
17/18 Contracted orthodontic activity (UOA)	0
Carry forward orthodontic activity (UOA)	0
Baseline contract value	£158,593.26

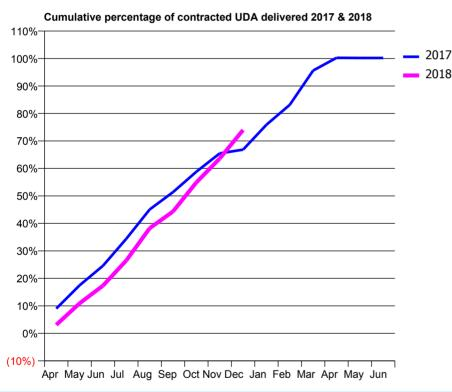
ACCESS*





2017

ACTIVITY



Adjusted Scheduled Act	ivity (UDA)
2017	2018
628	215
1,218	762
1,715	1,210
2,399	1,849
3,142	2,666
3,582	3,091
4,098	3,827
4,564	4,433
4,659	5,155
5,289	
5,795	
6,664	
6,985	
6,981	
6,981	
	2017 628 1,218 1,715 2,399 3,142 3,582 4,098 4,564 4,659 5,289 5,795 6,664 6,985 6,981

40 /12/17						
	Quantity	Base Number	Contract	AT	Region	England
% of FP17s for the same patient ID Re-attending within 3 months - Children	53	966	5.5%	11.7%	11.5%	12.0%
% of FP17s for the same patient ID Re-attending within 3 months - Adults	319	2,594	12.3%	16.5%	15.8%	15.9%
% of FP17s for the same patient ID Re-attending between 3 & 9 months - Children	722	966	74.7%	55.4%	60.5%	58.0%
% of FP17s for the same patient ID Re-attending between 3 & 9 months - Adults	1,687	2,594	65.0%	48.6%	51.8%	50.5%
% of FP17s for Band 1 Urgent Courses	89	2,953	3.0%	10.6%	9.5%	9.0%
% of FP17s Relating to Free Repair or Replacements	23	2,953	0.8%	0.6%	0.7%	0.8%
% of FP17s Relating to Continuations	13	2,953	0.4%	0.8%	1.0%	1.1%
% of Patients satisfied with the dentistry they have received	5	5	N/A	90.9%	92.1%	91.5%
% of Patients satisfied with the time they had to wait for an appointment	5	5	N/A	87.9%	88.3%	87.9%



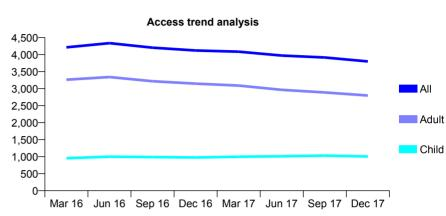
Q67 - Vital Signs At a Glance Contract Report for 360058/0004 - December 2017

Name or company name	MR VH PATEL
Contract type name	GDS Contract
Purpose of contract	General
Contract start date	15/12/2011
Contract end date	

17/18 Contracted general activity (UDA)	7,236
Carry forward general activity (UDA)	189
17/18 Contracted orthodontic activity (UOA)	0
Carry forward orthodontic activity (UOA)	0
Baseline contract value	£180,906.36

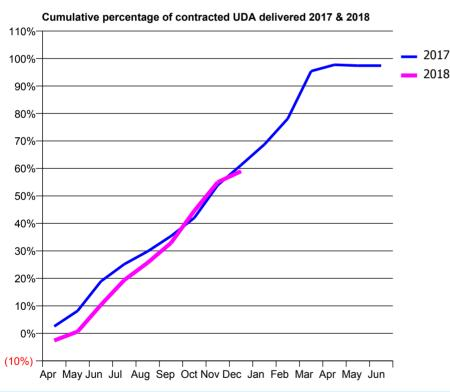
ACCESS*





2017

ACTIVITY



	Adjusted Scheduled Activ	vity (UDA)
Month	2017	2018
April	186	-189
May	592	47
June	1,371	751
July	1,821	1,404
August	2,160	1,860
September	2,560	2,381
October	3,042	3,228
November	3,900	3,980
December	4,431	4,268
January	4,974	
February	5,653	
March	6,903	
April	7,070	
May	7,047	
June	7,047	-

40.12.1						
	Quantity	Base Number	Contract	AT	Region	England
% of FP17s for the same patient ID Re-attending within 3 months - Children	36	855	4.2%	11.7%	11.5%	12.0%
% of FP17s for the same patient ID Re-attending within 3 months - Adults	130	2,036	6.4%	16.5%	15.8%	15.9%
% of FP17s for the same patient ID Re-attending between 3 & 9 months - Children	412	855	48.2%	55.4%	60.5%	58.0%
% of FP17s for the same patient ID Re-attending between 3 & 9 months - Adults	741	2,036	36.4%	48.6%	51.8%	50.5%
% of FP17s for Band 1 Urgent Courses	127	2,233	5.7%	10.6%	9.5%	9.0%
% of FP17s Relating to Free Repair or Replacements	24	2,233	1.1%	0.6%	0.7%	0.8%
% of FP17s Relating to Continuations	0	2,233	0.0%	0.8%	1.0%	1.1%
% of Patients satisfied with the dentistry they have received	11	11	100.0%	90.9%	92.1%	91.5%
% of Patients satisfied with the time they had to wait for an appointment	10	11	90.9%	87.9%	88.3%	87.9%

^{*} This is based on patients treated on this contract for their most recent course of treatment.

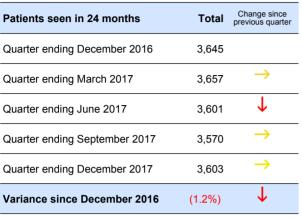


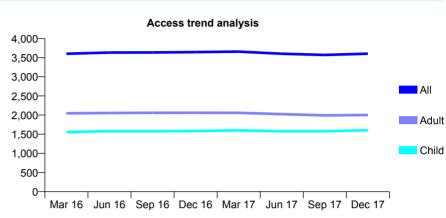
Q67 - Vital Signs At a Glance Contract Report for 565091/0003 - December 2017

Name or company name	Cheriton Dental Practice
Contract type name	GDS Contract
Purpose of contract	General
Contract start date	01/04/2006
Contract end date	

17/18 Contracted general activity (UDA)	10,200
Carry forward general activity (UDA)	59
17/18 Contracted orthodontic activity (UOA)	0
Carry forward orthodontic activity (UOA)	0
Baseline contract value	£253,485.13

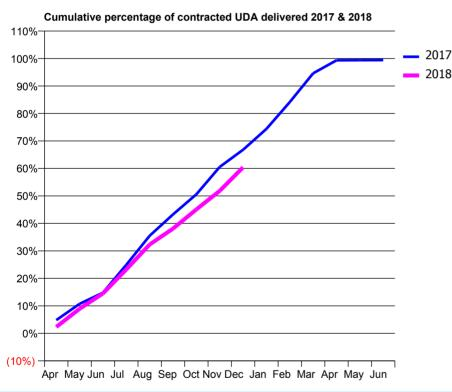
ACCESS*





2017

ACTIVITY



	Adjusted Scheduled Acti	vity (UDA)
Month	2017	2018
April	491	240
May	1,095	911
June	1,512	1,482
July	2,545	2,373
August	3,623	3,297
September	4,413	3,887
October	5,161	4,601
November	6,178	5,289
December	6,814	6,162
January	7,588	
February	8,582	_
March	9,650	
April	10,132	
May	10,137	
June	10,141	

40712111						
	Quantity	Base Number	Contract	AT	Region	England
% of FP17s for the same patient ID Re-attending within 3 months - Children	88	1,406	6.3%	11.7%	11.5%	12.0%
% of FP17s for the same patient ID Re-attending within 3 months - Adults	236	1,663	14.2%	16.5%	15.8%	15.9%
% of FP17s for the same patient ID Re-attending between 3 & 9 months - Children	645	1,406	45.9%	55.4%	60.5%	58.0%
% of FP17s for the same patient ID Re-attending between 3 & 9 months - Adults	827	1,663	49.7%	48.6%	51.8%	50.5%
% of FP17s for Band 1 Urgent Courses	266	2,852	9.3%	10.6%	9.5%	9.0%
% of FP17s Relating to Free Repair or Replacements	6	2,852	0.2%	0.6%	0.7%	0.8%
% of FP17s Relating to Continuations	0	2,852	0.0%	0.8%	1.0%	1.1%
% of Patients satisfied with the dentistry they have received	3	3	N/A	90.9%	92.1%	91.5%
% of Patients satisfied with the time they had to wait for an appointment	3	3	N/A	87.9%	88.3%	87.9%

^{*} This is based on patients treated on this contract for their most recent course of treatment.
Figures in italics indicate the base number of FP17s or Patient Questionnaire responses are less than 100. N/A is shown where the base number of responses is less than 10 during the period. % is calculated as Quantity/Base number*100



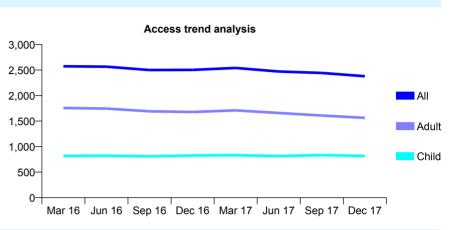
Q67 - Vital Signs At a Glance Contract Report for 570850/0001 - December 2017

Name or company name	Church Green Partnership
Contract type name	GDS Contract
Purpose of contract	General
Contract start date	01/04/2006
Contract end date	

17/18 Contracted general activity (UDA)	9,091
Carry forward general activity (UDA)	-65
17/18 Contracted orthodontic activity (UOA)	0
Carry forward orthodontic activity (UOA)	0
Baseline contract value	£224,812.51

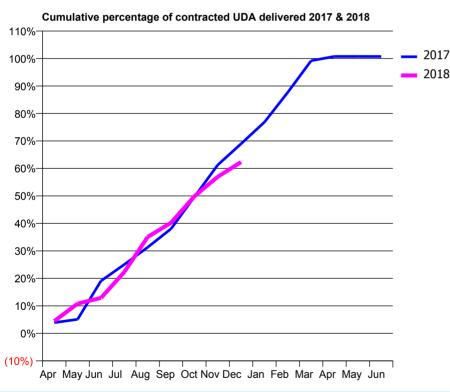
ACCESS*





2017

ACTIVITY



	Adjusted Scheduled Activ	ity (UDA)
Month	2017	2018
April	357	407
May	465	982
June	1,735	1,172
July	2,278	2,030
August	2,848	3,189
September	3,457	3,659
October	4,512	4,533
November	5,569	5,178
December	6,270	5,667
January	6,985	
February	7,971	
March	9,018	
April	9,158	
May	9,158	
June	9,156	

Q0712111						
	Quantity	Base Number	Contract	AT	Region	England
% of FP17s for the same patient ID Re-attending within 3 months - Children	118	1,032	11.4%	11.7%	11.5%	12.0%
% of FP17s for the same patient ID Re-attending within 3 months - Adults	285	1,492	19.1%	16.5%	15.8%	15.9%
% of FP17s for the same patient ID Re-attending between 3 & 9 months - Children	660	1,032	64.0%	55.4%	60.5%	58.0%
% of FP17s for the same patient ID Re-attending between 3 & 9 months - Adults	892	1,492	59.8%	48.6%	51.8%	50.5%
% of FP17s for Band 1 Urgent Courses	192	2,444	7.9%	10.6%	9.5%	9.0%
% of FP17s Relating to Free Repair or Replacements	9	2,444	0.4%	0.6%	0.7%	0.8%
% of FP17s Relating to Continuations	11	2,444	0.5%	0.8%	1.0%	1.1%
% of Patients satisfied with the dentistry they have received	6	8	N/A	90.9%	92.1%	91.5%
% of Patients satisfied with the time they had to wait for an appointment	7	8	N/A	87.9%	88.3%	87.9%

^{*} This is based on patients treated on this contract for their most recent course of treatment.
Figures in italics indicate the base number of FP17s or Patient Questionnaire responses are less than 100. N/A is shown where the base number of responses is less than 10 during the period. % is calculated as Quantity/Base number*100



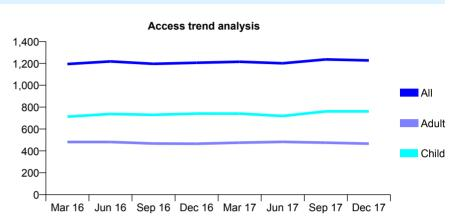
Q67 - Vital Signs At a Glance Contract Report for 571628/0001 - December 2017

Name or company name	MR DC SLANEY
Contract type name	GDS Contract
Purpose of contract	General
Contract start date	01/04/2006
Contract end date	_

17/18 Contracted general activity (UDA)	3,013
Carry forward general activity (UDA)	6
17/18 Contracted orthodontic activity (UOA)	0
Carry forward orthodontic activity (UOA)	0
Baseline contract value	£74,508.87

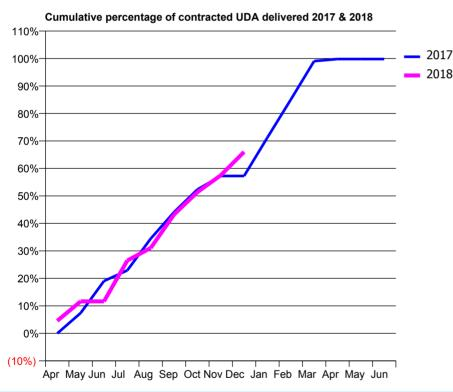
ACCESS*





2017

ACTIVITY



Adjusted Scheduled A	Activity (UDA)
2017	2018
-1	137
223	350
573	350
691	799
1,038	935
1,328	1,302
1,577	1,547
1,725	1,732
1,725	1,989
2,147	
2,562	
2,985	
3,007	
3,007	
3,007	
	2017 -1 223 573 691 1,038 1,328 1,577 1,725 1,725 2,147 2,562 2,985 3,007 3,007

Q0/12.1.						
	Quantity	Base Number	Contract	AT	Region	England
% of FP17s for the same patient ID Re-attending within 3 months - Children	88	874	10.1%	11.7%	11.5%	12.0%
% of FP17s for the same patient ID Re-attending within 3 months - Adults	38	320	11.9%	16.5%	15.8%	15.9%
% of FP17s for the same patient ID Re-attending between 3 & 9 months - Children	495	874	56.6%	55.4%	60.5%	58.0%
% of FP17s for the same patient ID Re-attending between 3 & 9 months - Adults	150	320	46.9%	48.6%	51.8%	50.5%
% of FP17s for Band 1 Urgent Courses	40	1,180	3.4%	10.6%	9.5%	9.0%
% of FP17s Relating to Free Repair or Replacements	6	1,180	0.5%	0.6%	0.7%	0.8%
% of FP17s Relating to Continuations	0	1,180	0.0%	0.8%	1.0%	1.1%
% of Patients satisfied with the dentistry they have received	0	0	N/A	90.9%	92.1%	91.5%
% of Patients satisfied with the time they had to wait for an appointment	0	0	N/A	87.9%	88.3%	87.9%

^{*} This is based on patients treated on this contract for their most recent course of treatment.
Figures in italics indicate the base number of FP17s or Patient Questionnaire responses are less than 100. N/A is shown where the base number of responses is less than 10 during the period. % is calculated as Quantity/Base number*100



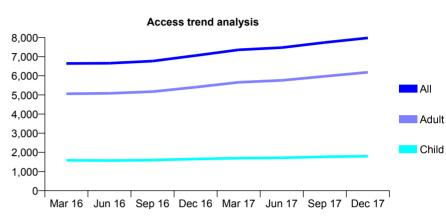
Q67 - Vital Signs At a Glance Contract Report for 572373/0001 - December 2017

Name or company name	Park Road Dental Practice
Contract type name	GDS Contract
Purpose of contract	General
Contract start date	01/04/2006
Contract end date	

17/18 Contracted general activity (UDA)	22,671
Carry forward general activity (UDA)	-371
17/18 Contracted orthodontic activity (UOA)	0
Carry forward orthodontic activity (UOA)	0
Baseline contract value	£535,367.20

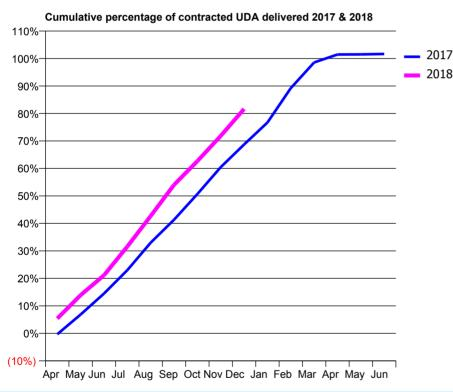
ACCESS*





2017

ACTIVITY



	Adjusted Scheduled Ac	tivity (UDA)
Month	2017	2018
April	-78	1,225
May	1,554	3,157
June	3,284	4,787
July	5,214	7,158
August	7,481	9,680
September	9,370	12,247
October	11,488	14,205
November	13,704	16,286
December	15,579	18,512
January	17,388	
February	20,226	
March	22,344	
April	22,998	
May	23,013	
June	23,042	

COALITI						
	Quantity	Base Number	Contract	AT	Region	England
% of FP17s for the same patient ID Re-attending within 3 months - Children	99	2,028	4.9%	11.7%	11.5%	12.0%
% of FP17s for the same patient ID Re-attending within 3 months - Adults	760	6,936	11.0%	16.5%	15.8%	15.9%
% of FP17s for the same patient ID Re-attending between 3 & 9 months - Children	1,321	2,028	65.1%	55.4%	60.5%	58.0%
% of FP17s for the same patient ID Re-attending between 3 & 9 months - Adults	4,463	6,936	64.3%	48.6%	51.8%	50.5%
% of FP17s for Band 1 Urgent Courses	453	8,614	5.3%	10.6%	9.5%	9.0%
% of FP17s Relating to Free Repair or Replacements	66	8,614	0.8%	0.6%	0.7%	0.8%
% of FP17s Relating to Continuations	34	8,614	0.4%	0.8%	1.0%	1.1%
% of Patients satisfied with the dentistry they have received	27	30	90.0%	90.9%	92.1%	91.5%
% of Patients satisfied with the time they had to wait for an appointment	28	30	93.3%	87.9%	88.3%	87.9%

^{*} This is based on patients treated on this contract for their most recent course of treatment.
Figures in italics indicate the base number of FP17s or Patient Questionnaire responses are less than 100. N/A is shown where the base number of responses is less than 10 during the period. % is calculated as Quantity/Base number*100



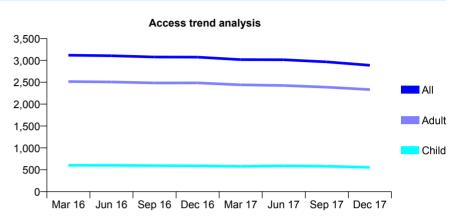
Q67 - Vital Signs At a Glance Contract Report for 573787/0001 - December 2017

Name or company name	MISS DM DALY
Contract type name	GDS Contract
Purpose of contract	General
Contract start date	01/04/2006
Contract end date	

17/18 Contracted general activity (UDA)	7,808
Carry forward general activity (UDA)	24
17/18 Contracted orthodontic activity (UOA)	0
Carry forward orthodontic activity (UOA)	0
Baseline contract value	£193,085.05

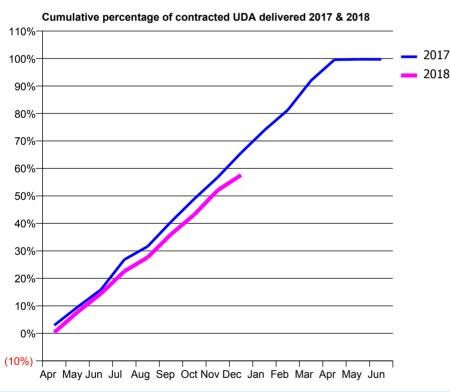
ACCESS*





2017

ACTIVITY



Adjusted Scheduled Acti	vity (UDA)
2017	2018
230	25
749	608
1,245	1,130
2,094	1,762
2,470	2,159
3,168	2,815
3,823	3,375
4,435	4,066
5,127	4,497
5,770	
6,345	
7,184	
7,774	
7,784	
7,784	
	2017 230 749 1,245 2,094 2,470 3,168 3,823 4,435 5,127 5,770 6,345 7,184 7,774 7,784

44.						
	Quantity	Base Number	Contract	AT	Region	England
% of FP17s for the same patient ID Re-attending within 3 months - Children	31	575	5.4%	11.7%	11.5%	12.0%
% of FP17s for the same patient ID Re-attending within 3 months - Adults	218	2,155	10.1%	16.5%	15.8%	15.9%
% of FP17s for the same patient ID Re-attending between 3 & 9 months - Children	377	575	65.6%	55.4%	60.5%	58.0%
% of FP17s for the same patient ID Re-attending between 3 & 9 months - Adults	1,044	2,155	48.4%	48.6%	51.8%	50.5%
% of FP17s for Band 1 Urgent Courses	107	2,446	4.4%	10.6%	9.5%	9.0%
% of FP17s Relating to Free Repair or Replacements	6	2,446	0.2%	0.6%	0.7%	0.8%
% of FP17s Relating to Continuations	23	2,446	0.9%	0.8%	1.0%	1.1%
% of Patients satisfied with the dentistry they have received	7	9	N/A	90.9%	92.1%	91.5%
% of Patients satisfied with the time they had to wait for an appointment	9	9	N/A	87.9%	88.3%	87.9%

^{*} This is based on patients treated on this contract for their most recent course of treatment.

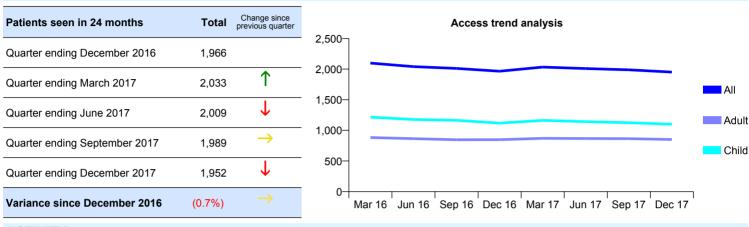


Q67 - Vital Signs At a Glance Contract Report for 574376/0001 - December 2017

Name or company name	MR EM CAMPBELL
Contract type name	GDS Contract
Purpose of contract	General
Contract start date	01/12/2013
Contract end date	_

17/18 Contracted general activity (UDA)	4,400
Carry forward general activity (UDA)	0
17/18 Contracted orthodontic activity (UOA)	0
Carry forward orthodontic activity (UOA)	0
Baseline contract value	£106,985.28

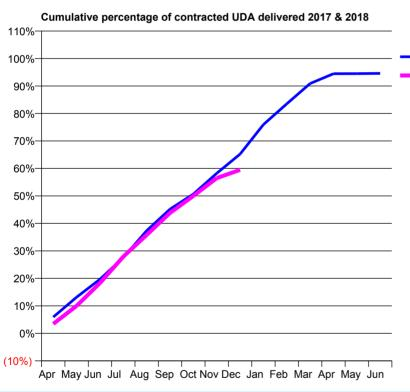
ACCESS*



2017

2018

ACTIVITY



	Adjusted Scheduled Activi	ty (UDA)
Month	2017	2018
April	261	152
May	579	440
June	866	805
July	1,214	1,229
August	1,644	1,576
September	1,989	1,928
October	2,230	2,200
November	2,562	2,485
December	2,870	2,617
January	3,343	
February	3,675	
March	3,999	
April	4,156	
May	4,157	
June	4,161	

40712111						
	Quantity	Base Number	Contract	AT	Region	England
% of FP17s for the same patient ID Re-attending within 3 months - Children	49	1,115	4.4%	11.7%	11.5%	12.0%
% of FP17s for the same patient ID Re-attending within 3 months - Adults	100	796	12.6%	16.5%	15.8%	15.9%
% of FP17s for the same patient ID Re-attending between 3 & 9 months - Children	632	1,115	56.7%	55.4%	60.5%	58.0%
% of FP17s for the same patient ID Re-attending between 3 & 9 months - Adults	427	796	53.6%	48.6%	51.8%	50.5%
% of FP17s for Band 1 Urgent Courses	6	1,820	0.3%	10.6%	9.5%	9.0%
% of FP17s Relating to Free Repair or Replacements	0	1,820	0.0%	0.6%	0.7%	0.8%
% of FP17s Relating to Continuations	7	1,820	0.4%	0.8%	1.0%	1.1%
% of Patients satisfied with the dentistry they have received	5	5	N/A	90.9%	92.1%	91.5%
% of Patients satisfied with the time they had to wait for an appointment	5	5	N/A	87.9%	88.3%	87.9%



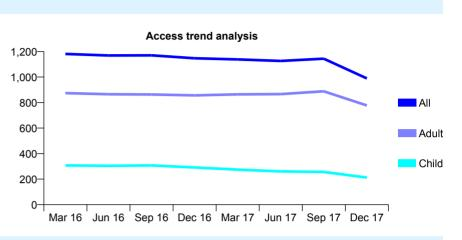
Q67 - Vital Signs At a Glance Contract Report for 613584/0001 - December 2017

Name or company name	MR M MITIC
Contract type name	GDS Contract
Purpose of contract	General
Contract start date	04/10/2007
Contract end date	_

17/18 Contracted general activity (UDA)	6,000
Carry forward general activity (UDA)	139
17/18 Contracted orthodontic activity (UOA)	0
Carry forward orthodontic activity (UOA)	0
Baseline contract value	£145,869.84

ACCESS*

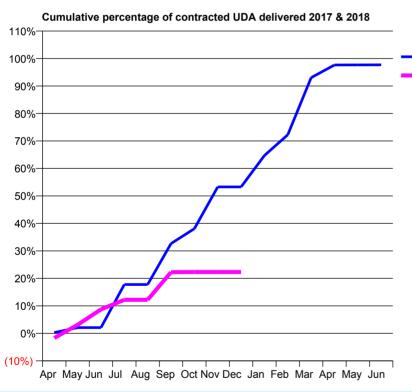




2017

2018

ACTIVITY



	Adjusted Scheduled Activ	ity (UDA)
Month	2017	2018
April	17	-103
May	126	187
June	126	524
July	1,067	734
August	1,067	734
September	1,961	1,336
October	2,286	1,339
November	3,196	1,339
December	3,196	1,339
January	3,883	
February	4,335	
March	5,581	
April	5,859	
May	5,860	
June	5,861	

COALITI						
	Quantity	Base Number	Contract	AT	Region	England
% of FP17s for the same patient ID Re-attending within 3 months - Children	1	137	0.7%	11.7%	11.5%	12.0%
% of FP17s for the same patient ID Re-attending within 3 months - Adults	25	431	5.8%	16.5%	15.8%	15.9%
% of FP17s for the same patient ID Re-attending between 3 & 9 months - Children	89	137	65.0%	55.4%	60.5%	58.0%
% of FP17s for the same patient ID Re-attending between 3 & 9 months - Adults	206	431	47.8%	48.6%	51.8%	50.5%
% of FP17s for Band 1 Urgent Courses	5	542	0.9%	10.6%	9.5%	9.0%
% of FP17s Relating to Free Repair or Replacements	0	542	0.0%	0.6%	0.7%	0.8%
% of FP17s Relating to Continuations	0	542	0.0%	0.8%	1.0%	1.1%
% of Patients satisfied with the dentistry they have received	1	2	N/A	90.9%	92.1%	91.5%
% of Patients satisfied with the time they had to wait for an appointment	2	2	N/A	87.9%	88.3%	87.9%



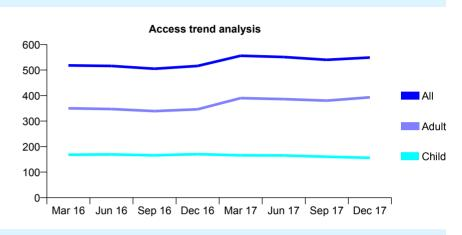
Q67 - Vital Signs At a Glance Contract Report for 629871/0003 - December 2017

Name or company name	MR CM BROWNE
Contract type name	GDS Contract
Purpose of contract	General
Contract start date	01/09/2013
Contract end date	

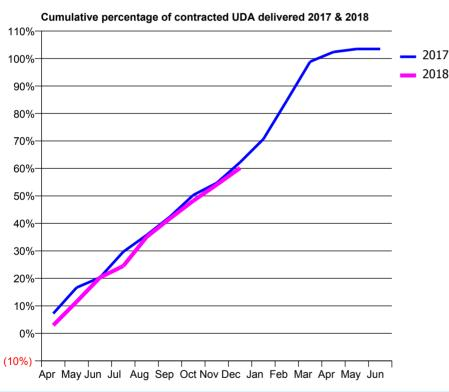
17/18 Contracted general activity (UDA)	1,765
Carry forward general activity (UDA)	-36
17/18 Contracted orthodontic activity (UOA)	0
Carry forward orthodontic activity (UOA)	0
Baseline contract value	£50,411.31

ACCESS*

Patients seen in 24 months	Total	Change since previous quarter
Quarter ending December 2016	516	
Quarter ending March 2017	556	1
Quarter ending June 2017	551	\rightarrow
Quarter ending September 2017	540	1
Quarter ending December 2017	549	\rightarrow
Variance since December 2016	6.4%	1



ACTIVITY



	Adjusted Scheduled Act	ivity (UDA)
Month	2017	2018
April	128	52
May	294	203
June	359	359
July	524	433
August	631	619
September	749	738
October	889	852
November	966	955
December	1,099	1,062
January	1,248	
February	1,494	_
March	1,745	
April	1,807	
May	1,826	
June	1,826	

40.12.1						
	Quantity	Base Number	Contract	AT	Region	England
% of FP17s for the same patient ID Re-attending within 3 months - Children	7	190	3.7%	11.7%	11.5%	12.0%
% of FP17s for the same patient ID Re-attending within 3 months - Adults	30	291	10.3%	16.5%	15.8%	15.9%
% of FP17s for the same patient ID Re-attending between 3 & 9 months - Children	146	190	76.8%	55.4%	60.5%	58.0%
% of FP17s for the same patient ID Re-attending between 3 & 9 months - Adults	174	291	59.8%	48.6%	51.8%	50.5%
% of FP17s for Band 1 Urgent Courses	24	454	5.3%	10.6%	9.5%	9.0%
% of FP17s Relating to Free Repair or Replacements	5	454	1.1%	0.6%	0.7%	0.8%
% of FP17s Relating to Continuations	0	454	0.0%	0.8%	1.0%	1.1%
% of Patients satisfied with the dentistry they have received	2	2	N/A	90.9%	92.1%	91.5%
% of Patients satisfied with the time they had to wait for an appointment	2	2	N/A	87.9%	88.3%	87.9%



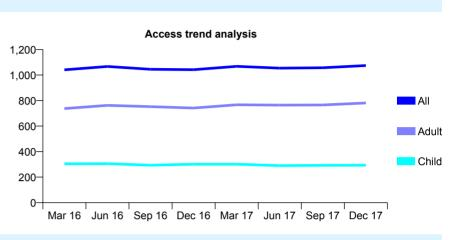
Q67 - Vital Signs At a Glance Contract Report for 630047/0001 - December 2017

Name or company name	MISS JH FORRYAN
Contract type name	GDS Contract
Purpose of contract	General
Contract start date	01/04/2006
Contract end date	

17/18 Contracted general activity (UDA)	2,376
Carry forward general activity (UDA)	-10
17/18 Contracted orthodontic activity (UOA)	0
Carry forward orthodontic activity (UOA)	0
Baseline contract value	£53,410.21

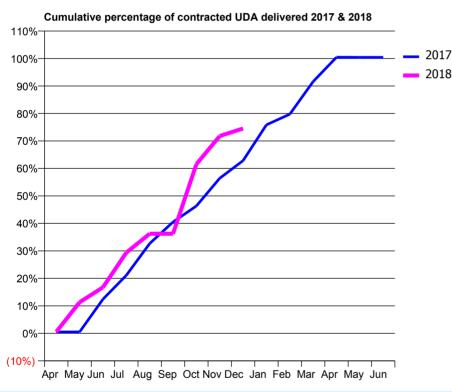
ACCESS*





2017

ACTIVITY



	Adjusted Scheduled Activ	vity (UDA)
Month	2017	2018
April	12	13
May	12	269
June	296	398
July	502	698
August	777	861
September	963	861
October	1,101	1,462
November	1,341	1,706
December	1,493	1,771
January	1,802	
February	1,894	_
March	2,176	
April	2,387	
May	2,386	
June	2,386	

Q0/12.1.						
	Quantity	Base Number	Contract	AT	Region	England
% of FP17s for the same patient ID Re-attending within 3 months - Children	10	327	3.1%	11.7%	11.5%	12.0%
% of FP17s for the same patient ID Re-attending within 3 months - Adults	41	593	6.9%	16.5%	15.8%	15.9%
% of FP17s for the same patient ID Re-attending between 3 & 9 months - Children	187	327	57.2%	55.4%	60.5%	58.0%
% of FP17s for the same patient ID Re-attending between 3 & 9 months - Adults	195	593	32.9%	48.6%	51.8%	50.5%
% of FP17s for Band 1 Urgent Courses	31	831	3.7%	10.6%	9.5%	9.0%
% of FP17s Relating to Free Repair or Replacements	0	831	0.0%	0.6%	0.7%	0.8%
% of FP17s Relating to Continuations	2	831	0.2%	0.8%	1.0%	1.1%
% of Patients satisfied with the dentistry they have received	2	2	N/A	90.9%	92.1%	91.5%
% of Patients satisfied with the time they had to wait for an appointment	2	2	N/A	87.9%	88.3%	87.9%

^{*} This is based on patients treated on this contract for their most recent course of treatment.
Figures in italics indicate the base number of FP17s or Patient Questionnaire responses are less than 100. N/A is shown where the base number of responses is less than 10 during the period. % is calculated as Quantity/Base number*100



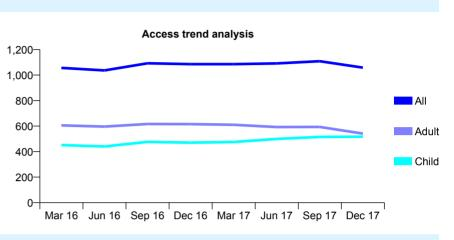
Q67 - Vital Signs At a Glance Contract Report for 636576/0001 - December 2017

Name or company name	MISS FM BRUMMITT
Contract type name	GDS Contract
Purpose of contract	General
Contract start date	01/04/2006
Contract end date	

17/18 Contracted general activity (UDA)	2,500
Carry forward general activity (UDA)	-50
17/18 Contracted orthodontic activity (UOA)	0
Carry forward orthodontic activity (UOA)	0
Baseline contract value	£62,225.39

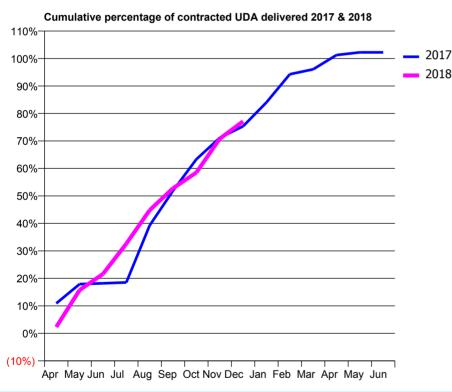
ACCESS*





2017

ACTIVITY



	Adjusted Scheduled Act	tivity (UDA)
Month	2017	2018
April	273	58
May	448	394
June	455	540
July	463	816
August	982	1,120
September	1,298	1,320
October	1,584	1,463
November	1,778	1,770
December	1,884	1,928
January	2,100	
February	2,356	
March	2,402	
April	2,532	
May	2,556	
June	2,556	

Q0/12/11						
	Quantity	Base Number	Contract	AT	Region	England
% of FP17s for the same patient ID Re-attending within 3 months - Children	37	593	6.2%	11.7%	11.5%	12.0%
% of FP17s for the same patient ID Re-attending within 3 months - Adults	45	428	10.5%	16.5%	15.8%	15.9%
% of FP17s for the same patient ID Re-attending between 3 & 9 months - Children	344	593	58.0%	55.4%	60.5%	58.0%
% of FP17s for the same patient ID Re-attending between 3 & 9 months - Adults	211	428	49.3%	48.6%	51.8%	50.5%
% of FP17s for Band 1 Urgent Courses	37	958	3.9%	10.6%	9.5%	9.0%
% of FP17s Relating to Free Repair or Replacements	0	958	0.0%	0.6%	0.7%	0.8%
% of FP17s Relating to Continuations	2	958	0.2%	0.8%	1.0%	1.1%
% of Patients satisfied with the dentistry they have received	2	2	N/A	90.9%	92.1%	91.5%
% of Patients satisfied with the time they had to wait for an appointment	2	2	N/A	87.9%	88.3%	87.9%

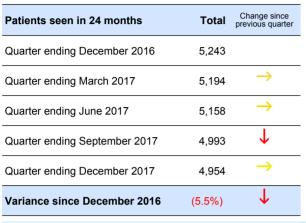


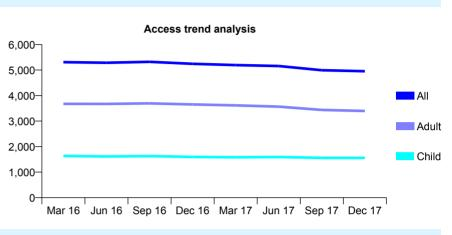
Q67 - Vital Signs At a Glance Contract Report for 638323/0001 - December 2017

Name or company name	MR SS PHOTAY
Contract type name	GDS Contract
Purpose of contract	General
Contract start date	01/04/2006
Contract end date	

17/18 Contracted general activity (UDA)	12,702
Carry forward general activity (UDA)	-172
17/18 Contracted orthodontic activity (UOA)	0
Carry forward orthodontic activity (UOA)	0
Baseline contract value	£314,109.40

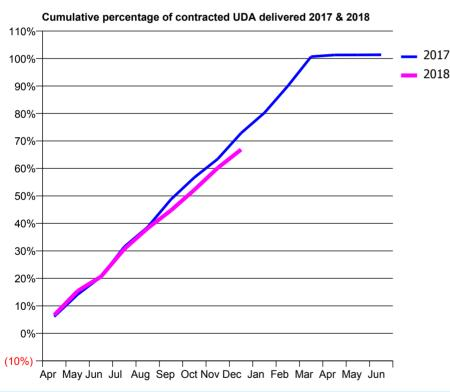
ACCESS*





2017

ACTIVITY



	Adjusted Scheduled Acti	ivity (UDA)
Month	2017	2018
April	776	847
May	1,795	1,957
June	2,614	2,620
July	4,003	3,899
August	4,915	4,857
September	6,195	5,685
October	7,206	6,631
November	8,059	7,645
December	9,256	8,493
January	10,191	
February	11,429	
March	12,788	
April	12,864	
May	12,867	
June	12,873	

Q0/12.1.						
	Quantity	Base Number	Contract	AT	Region	England
% of FP17s for the same patient ID Re-attending within 3 months - Children	88	1,194	7.4%	11.7%	11.5%	12.0%
% of FP17s for the same patient ID Re-attending within 3 months - Adults	338	2,342	14.4%	16.5%	15.8%	15.9%
% of FP17s for the same patient ID Re-attending between 3 & 9 months - Children	377	1,194	31.6%	55.4%	60.5%	58.0%
% of FP17s for the same patient ID Re-attending between 3 & 9 months - Adults	689	2,342	29.4%	48.6%	51.8%	50.5%
% of FP17s for Band 1 Urgent Courses	307	3,495	8.8%	10.6%	9.5%	9.0%
% of FP17s Relating to Free Repair or Replacements	37	3,495	1.1%	0.6%	0.7%	0.8%
% of FP17s Relating to Continuations	77	3,495	2.2%	0.8%	1.0%	1.1%
% of Patients satisfied with the dentistry they have received	11	11	100.0%	90.9%	92.1%	91.5%
% of Patients satisfied with the time they had to wait for an appointment	10	11	90.9%	87.9%	88.3%	87.9%

^{*} This is based on patients treated on this contract for their most recent course of treatment.
Figures in italics indicate the base number of FP17s or Patient Questionnaire responses are less than 100. N/A is shown where the base number of responses is less than 10 during the period. % is calculated as Quantity/Base number*100



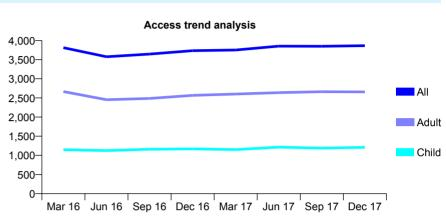
Q67 - Vital Signs At a Glance Contract Report for 638323/0002 - December 2017

Name or company name	MR SS PHOTAY
Contract type name	GDS Contract
Purpose of contract	General
Contract start date	01/04/2006
Contract end date	

17/18 Contracted general activity (UDA)	10,254
Carry forward general activity (UDA)	-18
17/18 Contracted orthodontic activity (UOA)	0
Carry forward orthodontic activity (UOA)	0
Baseline contract value	£253,572.48

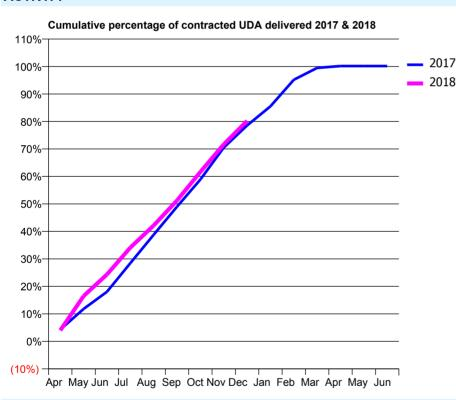
ACCESS*





2017

ACTIVITY



	Adjusted Scheduled Activ	vity (UDA)
Month	2017	2018
April	437	410
May	1,210	1,691
June	1,849	2,497
July	2,918	3,498
August	3,978	4,324
September	5,026	5,256
October	6,037	6,322
November	7,226	7,350
December	8,053	8,225
January	8,768	
February	9,759	
March	10,200	
April	10,271	
May	10,271	
June	10,272	

Q0712111						
	Quantity	Base Number	Contract	AT	Region	England
% of FP17s for the same patient ID Re-attending within 3 months - Children	79	1,037	7.6%	11.7%	11.5%	12.0%
% of FP17s for the same patient ID Re-attending within 3 months - Adults	439	2,358	18.6%	16.5%	15.8%	15.9%
% of FP17s for the same patient ID Re-attending between 3 & 9 months - Children	339	1,037	32.7%	55.4%	60.5%	58.0%
% of FP17s for the same patient ID Re-attending between 3 & 9 months - Adults	671	2,358	28.5%	48.6%	51.8%	50.5%
% of FP17s for Band 1 Urgent Courses	613	3,368	18.2%	10.6%	9.5%	9.0%
% of FP17s Relating to Free Repair or Replacements	35	3,368	1.0%	0.6%	0.7%	0.8%
% of FP17s Relating to Continuations	53	3,368	1.6%	0.8%	1.0%	1.1%
% of Patients satisfied with the dentistry they have received	6	6	N/A	90.9%	92.1%	91.5%
% of Patients satisfied with the time they had to wait for an appointment	4	6	N/A	87.9%	88.3%	87.9%

^{*} This is based on patients treated on this contract for their most recent course of treatment.
Figures in italics indicate the base number of FP17s or Patient Questionnaire responses are less than 100. N/A is shown where the base number of responses is less than 10 during the period. % is calculated as Quantity/Base number*100



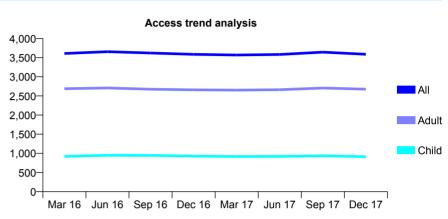
Q67 - Vital Signs At a Glance Contract Report for 638323/0003 - December 2017

Name or company name	MR SS PHOTAY
Contract type name	GDS Contract
Purpose of contract	General
Contract start date	01/04/2006
Contract end date	

17/18 Contracted general activity (UDA)	9,000
Carry forward general activity (UDA)	-180
17/18 Contracted orthodontic activity (UOA)	0
Carry forward orthodontic activity (UOA)	0
Baseline contract value	£222,562.17

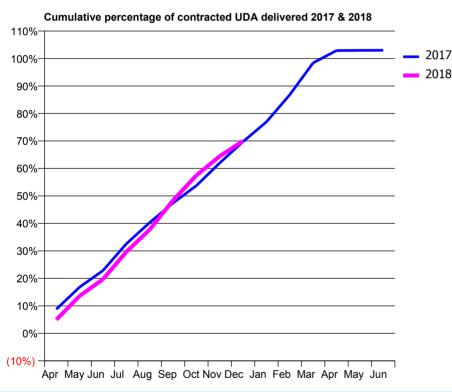
ACCESS*





2017

ACTIVITY



	Adjusted Scheduled Activ	ity (UDA)
Month	2017	2018
April	789	447
May	1,515	1,226
June	2,056	1,772
July	2,932	2,669
August	3,628	3,397
September	4,268	4,353
October	4,837	5,173
November	5,579	5,803
December	6,278	6,300
January	6,924	
February	7,813	
March	8,858	
April	9,260	
May	9,267	
June	9,268	

Q0/12/1						
	Quantity	Base Number	Contract	AT	Region	England
% of FP17s for the same patient ID Re-attending within 3 months - Children	42	732	5.7%	11.7%	11.5%	12.0%
% of FP17s for the same patient ID Re-attending within 3 months - Adults	331	2,234	14.8%	16.5%	15.8%	15.9%
% of FP17s for the same patient ID Re-attending between 3 & 9 months - Children	259	732	35.4%	55.4%	60.5%	58.0%
% of FP17s for the same patient ID Re-attending between 3 & 9 months - Adults	675	2,234	30.2%	48.6%	51.8%	50.5%
% of FP17s for Band 1 Urgent Courses	342	2,765	12.4%	10.6%	9.5%	9.0%
% of FP17s Relating to Free Repair or Replacements	23	2,765	0.8%	0.6%	0.7%	0.8%
% of FP17s Relating to Continuations	35	2,765	1.3%	0.8%	1.0%	1.1%
% of Patients satisfied with the dentistry they have received	12	12	100.0%	90.9%	92.1%	91.5%
% of Patients satisfied with the time they had to wait for an appointment	10	12	83.3%	87.9%	88.3%	87.9%

^{*} This is based on patients treated on this contract for their most recent course of treatment.
Figures in italics indicate the base number of FP17s or Patient Questionnaire responses are less than 100. N/A is shown where the base number of responses is less than 10 during the period. % is calculated as Quantity/Base number*100



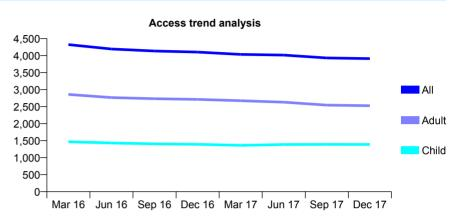
Q67 - Vital Signs At a Glance Contract Report for 638323/0004 - December 2017

Name or company name	MR SS PHOTAY
Contract type name	GDS Contract
Purpose of contract	General
Contract start date	01/04/2006
Contract end date	

17/18 Contracted general activity (UDA)	10,500
Carry forward general activity (UDA)	-6
17/18 Contracted orthodontic activity (UOA)	0
Carry forward orthodontic activity (UOA)	0
Baseline contract value	£259,655.86

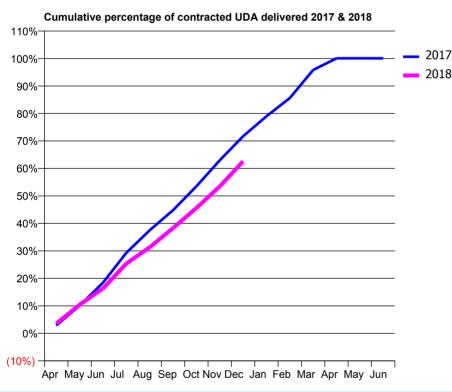
ACCESS*





2017

ACTIVITY



	Adjusted Scheduled Acti	vity (UDA)
Month	2017	2018
April	302	374
May	1,059	1,098
June	1,935	1,715
July	3,076	2,666
August	3,937	3,288
September	4,705	4,023
October	5,617	4,788
November	6,611	5,615
December	7,528	6,572
January	8,292	
February	8,988	_
March	10,060	
April	10,506	
May	10,506	
June	10,506	

COALITI						
	Quantity	Base Number	Contract	AT	Region	England
% of FP17s for the same patient ID Re-attending within 3 months - Children	97	1,406	6.9%	11.7%	11.5%	12.0%
% of FP17s for the same patient ID Re-attending within 3 months - Adults	198	2,136	9.3%	16.5%	15.8%	15.9%
% of FP17s for the same patient ID Re-attending between 3 & 9 months - Children	700	1,406	49.8%	55.4%	60.5%	58.0%
% of FP17s for the same patient ID Re-attending between 3 & 9 months - Adults	1,133	2,136	53.0%	48.6%	51.8%	50.5%
% of FP17s for Band 1 Urgent Courses	235	3,339	7.0%	10.6%	9.5%	9.0%
% of FP17s Relating to Free Repair or Replacements	20	3,339	0.6%	0.6%	0.7%	0.8%
% of FP17s Relating to Continuations	24	3,339	0.7%	0.8%	1.0%	1.1%
% of Patients satisfied with the dentistry they have received	4	4	N/A	90.9%	92.1%	91.5%
% of Patients satisfied with the time they had to wait for an appointment	4	4	N/A	87.9%	88.3%	87.9%

^{*} This is based on patients treated on this contract for their most recent course of treatment.
Figures in italics indicate the base number of FP17s or Patient Questionnaire responses are less than 100. N/A is shown where the base number of responses is less than 10 during the period. % is calculated as Quantity/Base number*100



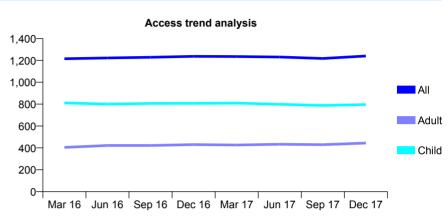
Q67 - Vital Signs At a Glance Contract Report for 639338/0001 - December 2017

Name or company name	MR MR ROBINSON
Contract type name	GDS Contract
Purpose of contract	General
Contract start date	01/04/2006
Contract end date	

17/18 Contracted general activity (UDA)	2,580
Carry forward general activity (UDA)	-52
17/18 Contracted orthodontic activity (UOA)	0
Carry forward orthodontic activity (UOA)	0
Baseline contract value	£63,801.14

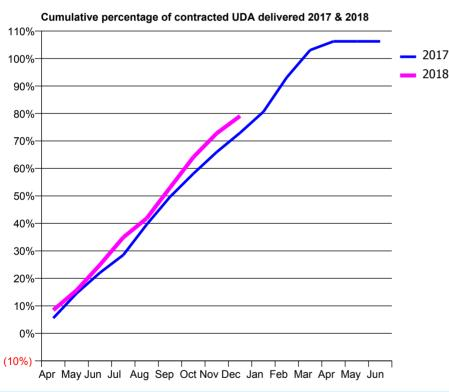
ACCESS*





2017

ACTIVITY



	Adjusted Scheduled Activ	vity (UDA)
Month	2017	2018
April	143	218
May	376	405
June	569	644
July	736	901
August	1,021	1,080
September	1,281	1,368
October	1,499	1,654
November	1,702	1,878
December	1,882	2,040
January	2,080	
February	2,402	_
March	2,658	
April	2,741	
May	2,741	
June	2,741	

Q0/12.1.						
	Quantity	Base Number	Contract	AT	Region	England
% of FP17s for the same patient ID Re-attending within 3 months - Children	56	907	6.2%	11.7%	11.5%	12.0%
% of FP17s for the same patient ID Re-attending within 3 months - Adults	13	279	4.7%	16.5%	15.8%	15.9%
% of FP17s for the same patient ID Re-attending between 3 & 9 months - Children	648	907	71.4%	55.4%	60.5%	58.0%
% of FP17s for the same patient ID Re-attending between 3 & 9 months - Adults	143	279	51.3%	48.6%	51.8%	50.5%
% of FP17s for Band 1 Urgent Courses	7	1,127	0.6%	10.6%	9.5%	9.0%
% of FP17s Relating to Free Repair or Replacements	0	1,127	0.0%	0.6%	0.7%	0.8%
% of FP17s Relating to Continuations	0	1,127	0.0%	0.8%	1.0%	1.1%
% of Patients satisfied with the dentistry they have received	1	1	N/A	90.9%	92.1%	91.5%
% of Patients satisfied with the time they had to wait for an appointment	1	1	N/A	87.9%	88.3%	87.9%

^{*} This is based on patients treated on this contract for their most recent course of treatment.
Figures in italics indicate the base number of FP17s or Patient Questionnaire responses are less than 100. N/A is shown where the base number of responses is less than 10 during the period. % is calculated as Quantity/Base number*100

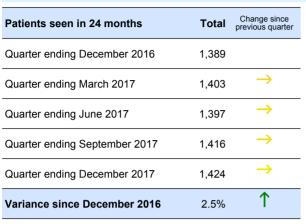


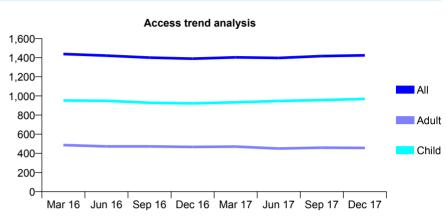
Q67 - Vital Signs At a Glance Contract Report for 651117/0001 - December 2017

Name or company name	MR GS DORMAN
Contract type name	GDS Contract
Purpose of contract	General
Contract start date	01/04/2006
Contract end date	

17/18 Contracted general activity (UDA)	3,807
Carry forward general activity (UDA)	59
17/18 Contracted orthodontic activity (UOA)	0
Carry forward orthodontic activity (UOA)	0
Baseline contract value	£94,143.79

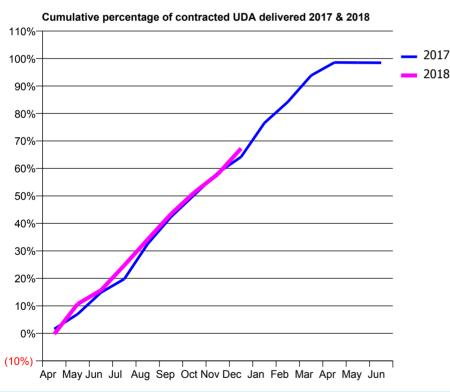
ACCESS*





2017

ACTIVITY



	Adjusted Scheduled Activity (UDA)					
Month	2017	2018				
April	61	-11				
May	267	407				
June	566	597				
July	754	943				
August	1,238	1,301				
September	1,614	1,654				
October	1,919	1,954				
November	2,221	2,205				
December	2,444	2,561				
January	2,914					
February	3,205	_				
March	3,572					
April	3,752					
May	3,749					
June	3,748					

40 7 (201)						
	Quantity	Base Number	Contract	AT	Region	England
% of FP17s for the same patient ID Re-attending within 3 months - Children		1,305	11.7%	11.7%	11.5%	12.0%
% of FP17s for the same patient ID Re-attending within 3 months - Adults		404	28.5%	16.5%	15.8%	15.9%
% of FP17s for the same patient ID Re-attending between 3 & 9 months - Children	878	1,305	67.3%	55.4%	60.5%	58.0%
% of FP17s for the same patient ID Re-attending between 3 & 9 months - Adults	167	404	41.3%	48.6%	51.8%	50.5%
% of FP17s for Band 1 Urgent Courses	67	1,601	4.2%	10.6%	9.5%	9.0%
% of FP17s Relating to Free Repair or Replacements	0	1,601	0.0%	0.6%	0.7%	0.8%
% of FP17s Relating to Continuations		1,601	0.0%	0.8%	1.0%	1.1%
% of Patients satisfied with the dentistry they have received		1	N/A	90.9%	92.1%	91.5%
% of Patients satisfied with the time they had to wait for an appointment	1	1	N/A	87.9%	88.3%	87.9%

^{*} This is based on patients treated on this contract for their most recent course of treatment.

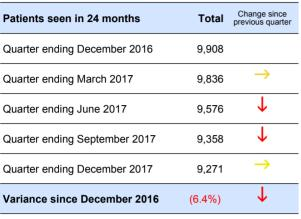


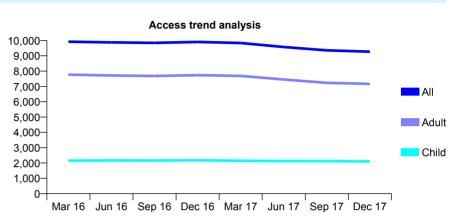
Q67 - Vital Signs At a Glance Contract Report for 653136/0001 - December 2017

Name or company name	MS EJ HARTLE
Contract type name	GDS Contract
Purpose of contract	General
Contract start date	01/04/2006
Contract end date	

17/18 Contracted general activity (UDA)	25,466
Carry forward general activity (UDA)	0
17/18 Contracted orthodontic activity (UOA)	0
Carry forward orthodontic activity (UOA)	0
Baseline contract value	£629,885.72

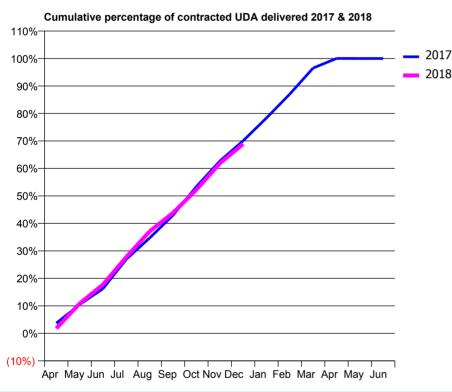
ACCESS*





2017

ACTIVITY



	Adjusted Scheduled Act	tivity (UDA)
Month	2017	2018
April	1,008	470
May	2,854	2,760
June	4,422	4,520
July	7,349	7,074
August	9,451	9,455
September	11,703	11,173
October	14,540	13,306
November	17,061	15,736
December	19,077	17,551
January	21,337	
February	23,708	
March	26,288	
April	27,236	
May	27,234	
June	27,234	

QUALITY

Q0/12.1.						
	Quantity	Base Number	Contract	AT	Region	England
% of FP17s for the same patient ID Re-attending within 3 months - Children	148	2,120	7.0%	11.7%	11.5%	12.0%
% of FP17s for the same patient ID Re-attending within 3 months - Adults	1,330	7,493	17.7%	16.5%	15.8%	15.9%
% of FP17s for the same patient ID Re-attending between 3 & 9 months - Children	1,007	2,120	47.5%	55.4%	60.5%	58.0%
% of FP17s for the same patient ID Re-attending between 3 & 9 months - Adults	3,569	7,493	47.6%	48.6%	51.8%	50.5%
% of FP17s for Band 1 Urgent Courses	1,265	9,159	13.8%	10.6%	9.5%	9.0%
% of FP17s Relating to Free Repair or Replacements	112	9,159	1.2%	0.6%	0.7%	0.8%
% of FP17s Relating to Continuations	55	9,159	0.6%	0.8%	1.0%	1.1%
% of Patients satisfied with the dentistry they have received	17	17	100.0%	90.9%	92.1%	91.5%
% of Patients satisfied with the time they had to wait for an appointment	15	17	88.2%	87.9%	88.3%	87.9%

* This is based on patients treated on this contract for their most recent course of treatment.
Figures in italics indicate the base number of FP17s or Patient Questionnaire responses are less than 100. N/A is shown where the base number of responses is less than 10 during the period. % is calculated as Quantity/Base number*100

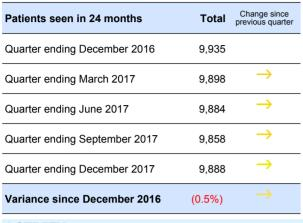


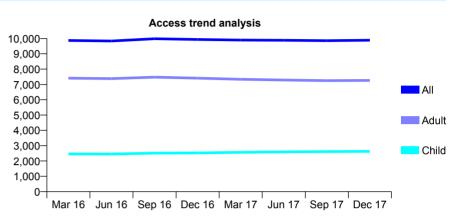
Q67 - Vital Signs At a Glance Contract Report for 653136/0002 - December 2017

Name or company name	MS EJ HARTLE
Contract type name	GDS Contract
Purpose of contract	General
Contract start date	02/11/2009
Contract end date	

17/18 Contracted general activity (UDA)	24,000
Carry forward general activity (UDA)	102
17/18 Contracted orthodontic activity (UOA)	0
Carry forward orthodontic activity (UOA)	0
Baseline contract value	£617,413.00

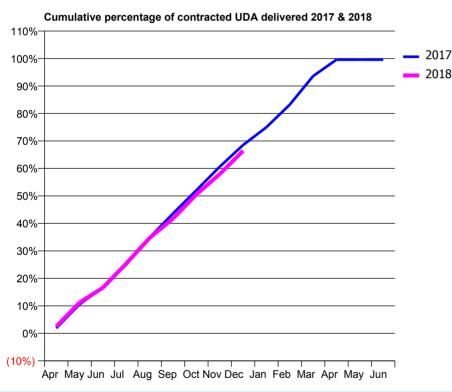
ACCESS*





2017

ACTIVITY



	Adjusted Scheduled Ad	ctivity (UDA)
Month	2017	2018
April	456	597
May	2,537	2,687
June	4,013	3,991
July	6,015	6,107
August	8,368	8,338
September	10,468	10,019
October	12,495	12,133
November	14,551	13,904
December	16,443	15,940
January	18,000	
February	19,976	_
March	22,467	
April	23,898	
May	23,897	
June	23,897	

40712111						
	Quantity	Base Number	Contract	AT	Region	England
% of FP17s for the same patient ID Re-attending within 3 months - Children	144	2,303	6.3%	11.7%	11.5%	12.0%
% of FP17s for the same patient ID Re-attending within 3 months - Adults	872	6,014	14.5%	16.5%	15.8%	15.9%
% of FP17s for the same patient ID Re-attending between 3 & 9 months - Children	954	2,303	41.4%	55.4%	60.5%	58.0%
% of FP17s for the same patient ID Re-attending between 3 & 9 months - Adults	1,900	6,014	31.6%	48.6%	51.8%	50.5%
% of FP17s for Band 1 Urgent Courses	977	7,771	12.6%	10.6%	9.5%	9.0%
% of FP17s Relating to Free Repair or Replacements	54	7,771	0.7%	0.6%	0.7%	0.8%
% of FP17s Relating to Continuations	49	7,771	0.6%	0.8%	1.0%	1.1%
% of Patients satisfied with the dentistry they have received	11	11	100.0%	90.9%	92.1%	91.5%
% of Patients satisfied with the time they had to wait for an appointment	11	11	100.0%	87.9%	88.3%	87.9%

^{*} This is based on patients treated on this contract for their most recent course of treatment.
Figures in italics indicate the base number of FP17s or Patient Questionnaire responses are less than 100. N/A is shown where the base number of responses is less than 10 during the period. % is calculated as Quantity/Base number*100



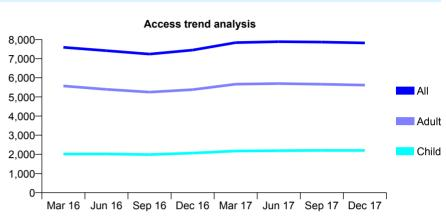
Q67 - Vital Signs At a Glance Contract Report for 653136/0003 - December 2017

Name or company name	MS EJ HARTLE
Contract type name	GDS Contract
Purpose of contract	General
Contract start date	01/01/2010
Contract end date	

17/18 Contracted general activity (UDA)	18,000
Carry forward general activity (UDA)	0
17/18 Contracted orthodontic activity (UOA)	0
Carry forward orthodontic activity (UOA)	0
Baseline contract value	£444,191.53

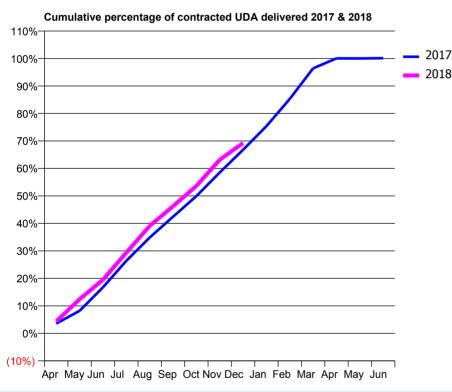
ACCESS*





2017

ACTIVITY



	Adjusted Scheduled Acti	vity (UDA)
Month	2017	2018
April	693	786
May	1,587	2,240
June	3,234	3,516
July	5,096	5,289
August	6,734	7,040
September	8,194	8,321
October	9,641	9,654
November	11,302	11,366
December	12,900	12,467
January	14,559	
February	16,477	
March	18,623	
April	19,320	
May	19,314	
June	19,336	

Q0/12.1.						
	Quantity	Base Number	Contract	AT	Region	England
% of FP17s for the same patient ID Re-attending within 3 months - Children	134	2,321	5.8%	11.7%	11.5%	12.0%
% of FP17s for the same patient ID Re-attending within 3 months - Adults	699	5,348	13.1%	16.5%	15.8%	15.9%
% of FP17s for the same patient ID Re-attending between 3 & 9 months - Children	1,378	2,321	59.4%	55.4%	60.5%	58.0%
% of FP17s for the same patient ID Re-attending between 3 & 9 months - Adults	2,478	5,348	46.3%	48.6%	51.8%	50.5%
% of FP17s for Band 1 Urgent Courses	781	7,278	10.7%	10.6%	9.5%	9.0%
% of FP17s Relating to Free Repair or Replacements	54	7,278	0.7%	0.6%	0.7%	0.8%
% of FP17s Relating to Continuations	15	7,278	0.2%	0.8%	1.0%	1.1%
% of Patients satisfied with the dentistry they have received	8	9	N/A	90.9%	92.1%	91.5%
% of Patients satisfied with the time they had to wait for an appointment	9	9	N/A	87.9%	88.3%	87.9%

^{*} This is based on patients treated on this contract for their most recent course of treatment.
Figures in italics indicate the base number of FP17s or Patient Questionnaire responses are less than 100. N/A is shown where the base number of responses is less than 10 during the period. % is calculated as Quantity/Base number*100



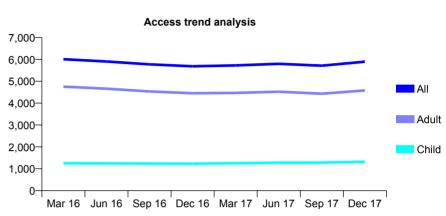
Q67 - Vital Signs At a Glance Contract Report for 653136/0005 - December 2017

Name or company name	MS EJ HARTLE
Contract type name	GDS Contract
Purpose of contract	General
Contract start date	15/11/2010
Contract end date	_

17/18 Contracted general activity (UDA)	16,000
Carry forward general activity (UDA)	576
17/18 Contracted orthodontic activity (UOA)	0
Carry forward orthodontic activity (UOA)	0
Baseline contract value	£408,710.01

ACCESS*

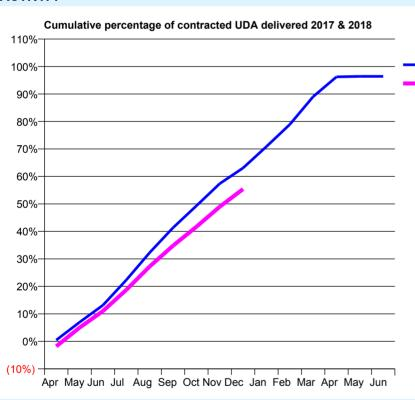




2017

2018

ACTIVITY



Adjusted Scheduled Activity (UDA)			
Month	2017	2018	
April	75	-291	
May	1,117	803	
June	2,108	1,765	
July	3,576	2,998	
August	5,165	4,357	
September	6,612	5,570	
October	7,889	6,668	
November	9,182	7,837	
December	10,092	8,867	
January	11,341		
February	12,623		
March	14,244		
April	15,398		
May	15,422		
June	15,423		

40712111						
	Quantity	Base Number	Contract	AT	Region	England
% of FP17s for the same patient ID Re-attending within 3 months - Children		1,171	4.8%	11.7%	11.5%	12.0%
% of FP17s for the same patient ID Re-attending within 3 months - Adults	501	4,327	11.6%	16.5%	15.8%	15.9%
% of FP17s for the same patient ID Re-attending between 3 & 9 months - Children	479	1,171	40.9%	55.4%	60.5%	58.0%
% of FP17s for the same patient ID Re-attending between 3 & 9 months - Adults	1,610	4,327	37.2%	48.6%	51.8%	50.5%
% of FP17s for Band 1 Urgent Courses	830	5,113	16.2%	10.6%	9.5%	9.0%
% of FP17s Relating to Free Repair or Replacements	47	5,113	0.9%	0.6%	0.7%	0.8%
% of FP17s Relating to Continuations	10	5,113	0.2%	0.8%	1.0%	1.1%
% of Patients satisfied with the dentistry they have received	9	10	90.0%	90.9%	92.1%	91.5%
% of Patients satisfied with the time they had to wait for an appointment	10	10	100.0%	87.9%	88.3%	87.9%

^{*} This is based on patients treated on this contract for their most recent course of treatment.
Figures in italics indicate the base number of FP17s or Patient Questionnaire responses are less than 100. N/A is shown where the base number of responses is less than 10 during the period. % is calculated as Quantity/Base number*100



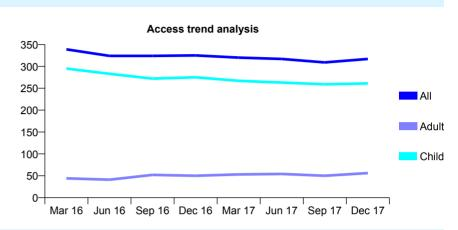
Q67 - Vital Signs At a Glance Contract Report for 661635/0001 - December 2017

Name or company name	MR S SHARMA
Contract type name	GDS Contract
Purpose of contract	General
Contract start date	01/04/2006
Contract end date	

17/18 Contracted general activity (UDA)	701
Carry forward general activity (UDA)	5
17/18 Contracted orthodontic activity (UOA)	0
Carry forward orthodontic activity (UOA)	0
Baseline contract value	£17,335.12

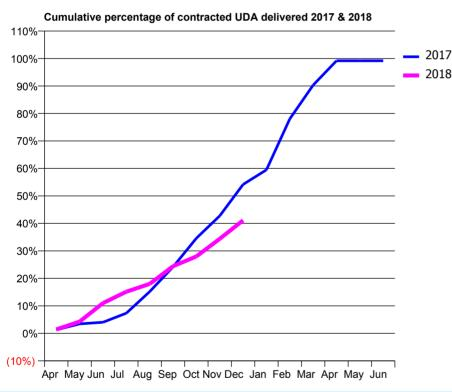
ACCESS*

Patients seen in 24 months	Total	Change since previous quarter
Quarter ending December 2016	325	
Quarter ending March 2017	320	→
Quarter ending June 2017	317	\rightarrow
Quarter ending September 2017	309	→
Quarter ending December 2017	317	1
Variance since December 2016	(2.5%)	1



2017

ACTIVITY



	Adjusted Scheduled Activi	ty (UDA)
Month	2017	2018
April	9	10
May	24	30
June	28	77
July	51	106
August	106	126
September	169	171
October	243	196
November	300	241
December	380	288
January	417	
February	547	
March	633	
April	695	
May	695	
June	695	

40.12.1						
	Quantity	Base Number	Contract	AT	Region	England
% of FP17s for the same patient ID Re-attending within 3 months - Children		230	6.5%	11.7%	11.5%	12.0%
% of FP17s for the same patient ID Re-attending within 3 months - Adults	0	15	0.0%	16.5%	15.8%	15.9%
% of FP17s for the same patient ID Re-attending between 3 & 9 months - Children	135	230	58.7%	55.4%	60.5%	58.0%
% of FP17s for the same patient ID Re-attending between 3 & 9 months - Adults	11	15	73.3%	48.6%	51.8%	50.5%
% of FP17s for Band 1 Urgent Courses	1	225	0.4%	10.6%	9.5%	9.0%
% of FP17s Relating to Free Repair or Replacements	0	225	0.0%	0.6%	0.7%	0.8%
% of FP17s Relating to Continuations	0	225	0.0%	0.8%	1.0%	1.1%
% of Patients satisfied with the dentistry they have received	0	0	N/A	90.9%	92.1%	91.5%
% of Patients satisfied with the time they had to wait for an appointment	0	0	N/A	87.9%	88.3%	87.9%



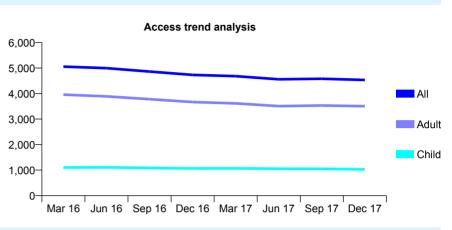
Q67 - Vital Signs At a Glance Contract Report for 664197/0001 - December 2017

Name or company name	MR D RYAN
Contract type name	GDS Contract
Purpose of contract	General
Contract start date	01/04/2006
Contract end date	

17/18 Contracted general activity (UDA)	14,200
Carry forward general activity (UDA)	0
17/18 Contracted orthodontic activity (UOA)	0
Carry forward orthodontic activity (UOA)	0
Baseline contract value	£354,994.50

ACCESS*

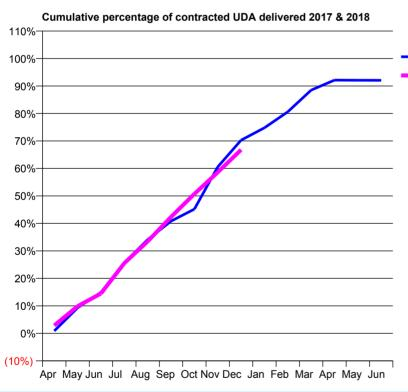




2017

2018

ACTIVITY



Adjusted Scheduled Activity (UDA)			
Month	2017	2018	
April	126	407	
May	1,322	1,405	
June	2,120	2,059	
July	3,644	3,626	
August	4,843	4,750	
September	5,797	6,015	
October	6,419	7,203	
November	8,598	8,322	
December	9,983	9,485	
January	10,620		
February	11,447		
March	12,565		
April	13,082		
May	13,076		
June	13,073		

Q0/12/11						
	Quantity	Base Number	Contract	AT	Region	England
% of FP17s for the same patient ID Re-attending within 3 months - Children	66	1,004	6.6%	11.7%	11.5%	12.0%
% of FP17s for the same patient ID Re-attending within 3 months - Adults	492	3,504	14.0%	16.5%	15.8%	15.9%
% of FP17s for the same patient ID Re-attending between 3 & 9 months - Children	413	1,004	41.1%	55.4%	60.5%	58.0%
% of FP17s for the same patient ID Re-attending between 3 & 9 months - Adults	1,393	3,504	39.8%	48.6%	51.8%	50.5%
% of FP17s for Band 1 Urgent Courses	815	4,288	19.0%	10.6%	9.5%	9.0%
% of FP17s Relating to Free Repair or Replacements	13	4,288	0.3%	0.6%	0.7%	0.8%
% of FP17s Relating to Continuations	1	4,288	0.0%	0.8%	1.0%	1.1%
% of Patients satisfied with the dentistry they have received	10	10	100.0%	90.9%	92.1%	91.5%
% of Patients satisfied with the time they had to wait for an appointment	9	10	90.0%	87.9%	88.3%	87.9%



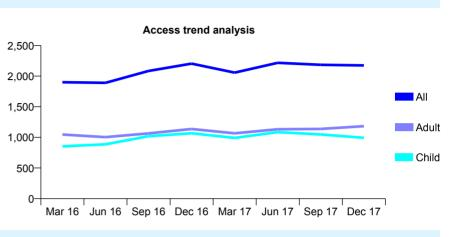
Q67 - Vital Signs At a Glance Contract Report for 664197/0005 - December 2017

Name or company name	MR D RYAN
Contract type name	PDS Contract
Purpose of contract	General
Contract start date	01/04/2007
Contract end date	31/03/2026

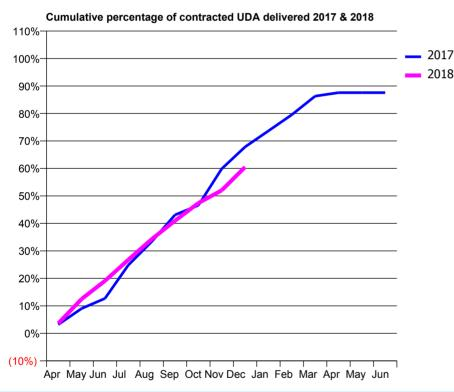
17/18 Contracted general activity (UDA)	7,262
Carry forward general activity (UDA)	0
17/18 Contracted orthodontic activity (UOA)	0
Carry forward orthodontic activity (UOA)	0
Baseline contract value	£369,403.80

ACCESS*





ACTIVITY



Adjusted Scheduled Activity (UDA)			
Month	2017	2018	
April	234	264	
May	656	908	
June	923	1,388	
July	1,804	1,944	
August	2,422	2,487	
September	3,130	2,975	
October	3,382	3,443	
November	4,349	3,779	
December	4,926	4,394	
January	5,350		
February	5,775		
March	6,267		
April	6,360		
May	6,360		
June	6,360		

Q0/12.1.						
	Quantity	Base Number	Contract	AT	Region	England
% of FP17s for the same patient ID Re-attending within 3 months - Children	6	749	0.8%	11.7%	11.5%	12.0%
% of FP17s for the same patient ID Re-attending within 3 months - Adults	9	752	1.2%	16.5%	15.8%	15.9%
% of FP17s for the same patient ID Re-attending between 3 & 9 months - Children	3	749	0.4%	55.4%	60.5%	58.0%
% of FP17s for the same patient ID Re-attending between 3 & 9 months - Adults	4	752	0.5%	48.6%	51.8%	50.5%
% of FP17s for Band 1 Urgent Courses	1	1,470	0.1%	10.6%	9.5%	9.0%
% of FP17s Relating to Free Repair or Replacements	2	1,470	0.1%	0.6%	0.7%	0.8%
% of FP17s Relating to Continuations	3	1,470	0.2%	0.8%	1.0%	1.1%
% of Patients satisfied with the dentistry they have received	0	0	N/A	90.9%	92.1%	91.5%
% of Patients satisfied with the time they had to wait for an appointment	0	0	N/A	87.9%	88.3%	87.9%

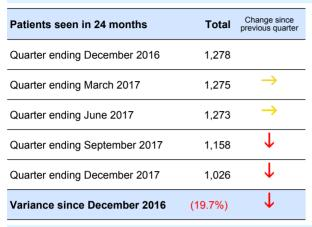


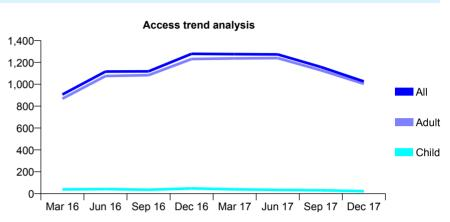
Q67 - Vital Signs At a Glance Contract Report for 664197/0008 - December 2017

Name or company name	MR D RYAN
Contract type name	PDS Contract
Purpose of contract	General
Contract start date	01/04/2011
Contract end date	31/03/2026

17/18 Contracted general activity (UDA)	1,397
Carry forward general activity (UDA)	0
17/18 Contracted orthodontic activity (UOA)	0
Carry forward orthodontic activity (UOA)	0
Baseline contract value	£42,841.40

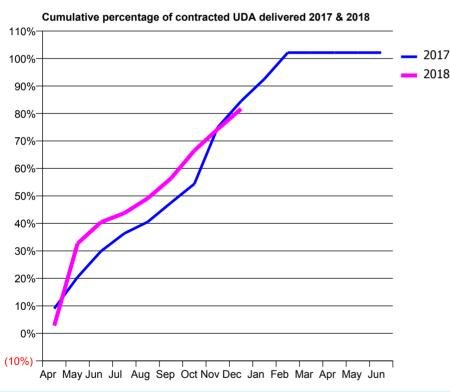
ACCESS*





2017

ACTIVITY



	Adjusted Scheduled Acti	vity (UDA)
Month	2017	2018
April	332	39
May	753	457
June	1,100	565
July	1,338	611
August	1,492	686
September	1,750	788
October	2,002	929
November	2,758	1,038
December	3,109	1,141
January	3,406	
February	3,758	
March	3,758	
April	3,758	
May	3,758	
June	3,758	

40712111						
	Quantity	Base Number	Contract	AT	Region	England
% of FP17s for the same patient ID Re-attending within 3 months - Children	0	9	0.0%	11.7%	11.5%	12.0%
% of FP17s for the same patient ID Re-attending within 3 months - Adults	0	375	0.0%	16.5%	15.8%	15.9%
% of FP17s for the same patient ID Re-attending between 3 & 9 months - Children	0	9	0.0%	55.4%	60.5%	58.0%
% of FP17s for the same patient ID Re-attending between 3 & 9 months - Adults	2	375	0.5%	48.6%	51.8%	50.5%
% of FP17s for Band 1 Urgent Courses	0	384	0.0%	10.6%	9.5%	9.0%
% of FP17s Relating to Free Repair or Replacements	0	384	0.0%	0.6%	0.7%	0.8%
% of FP17s Relating to Continuations	0	384	0.0%	0.8%	1.0%	1.1%
% of Patients satisfied with the dentistry they have received	0	0	N/A	90.9%	92.1%	91.5%
% of Patients satisfied with the time they had to wait for an appointment	0	0	N/A	87.9%	88.3%	87.9%

^{*} This is based on patients treated on this contract for their most recent course of treatment.
Figures in italics indicate the base number of FP17s or Patient Questionnaire responses are less than 100. N/A is shown where the base number of responses is less than 10 during the period. % is calculated as Quantity/Base number*100

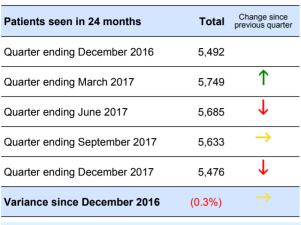


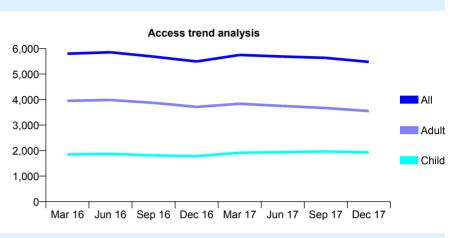
Q67 - Vital Signs At a Glance Contract Report for 678481/0001 - December 2017

Name or company name	MR R TRIVEDI
Contract type name	GDS Contract
Purpose of contract	General
Contract start date	01/04/2006
Contract end date	

17/18 Contracted general activity (UDA)	15,541
Carry forward general activity (UDA)	0
17/18 Contracted orthodontic activity (UOA)	0
Carry forward orthodontic activity (UOA)	0
Baseline contract value	£405,695.57

ACCESS*

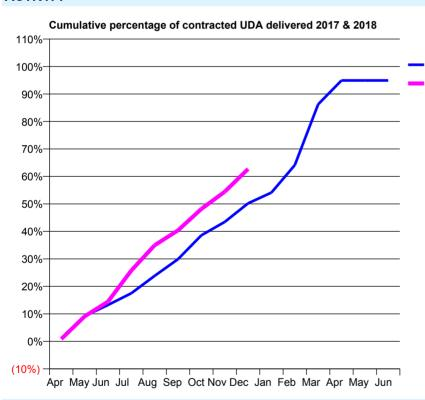




2017

2018

ACTIVITY



Adjusted Scheduled Activity (UDA)		
Month	2017	2018
April	166	134
May	1,427	1,412
June	2,059	2,245
July	2,720	4,007
August	3,705	5,435
September	4,650	6,277
October	5,998	7,486
November	6,751	8,461
December	7,803	9,745
January	8,414	
February	9,967	
March	13,400	
April	14,750	
May	14,752	
June	14,752	
	·	

Q0/12.1.						
	Quantity	Base Number	Contract	AT	Region	England
% of FP17s for the same patient ID Re-attending within 3 months - Children	143	1,674	8.5%	11.7%	11.5%	12.0%
% of FP17s for the same patient ID Re-attending within 3 months - Adults	566	2,913	19.4%	16.5%	15.8%	15.9%
% of FP17s for the same patient ID Re-attending between 3 & 9 months - Children	796	1,674	47.6%	55.4%	60.5%	58.0%
% of FP17s for the same patient ID Re-attending between 3 & 9 months - Adults	1,144	2,913	39.3%	48.6%	51.8%	50.5%
% of FP17s for Band 1 Urgent Courses	661	4,036	16.4%	10.6%	9.5%	9.0%
% of FP17s Relating to Free Repair or Replacements	1	4,036	0.0%	0.6%	0.7%	0.8%
% of FP17s Relating to Continuations	81	4,036	2.0%	0.8%	1.0%	1.1%
% of Patients satisfied with the dentistry they have received	18	20	90.0%	90.9%	92.1%	91.5%
% of Patients satisfied with the time they had to wait for an appointment	15	20	75.0%	87.9%	88.3%	87.9%



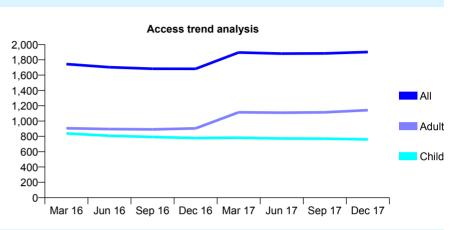
Q67 - Vital Signs At a Glance Contract Report for 687421/0001 - December 2017

Name or company name	MR VM MOODALEY
Contract type name	GDS Contract
Purpose of contract	General
Contract start date	09/05/2011
Contract end date	

17/18 Contracted general activity (UDA)	5,770
Carry forward general activity (UDA)	-20
17/18 Contracted orthodontic activity (UOA)	0
Carry forward orthodontic activity (UOA)	0
Baseline contract value	£129,697.00

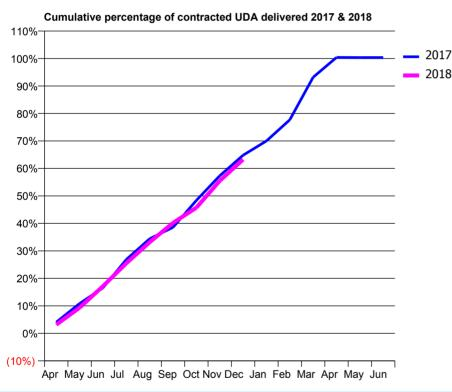
ACCESS*

Patients seen in 24 months	Total	Change since previous quarter
Quarter ending December 2016	1,682	
Quarter ending March 2017	1,896	1
Quarter ending June 2017	1,881	\rightarrow
Quarter ending September 2017	1,884	\rightarrow
Quarter ending December 2017	1,902	\rightarrow
Variance since December 2016	13.1%	1



2017

ACTIVITY



	Adjusted Scheduled Activ	ity (UDA)
Month	2017	2018
April	235	183
May	626	538
June	955	991
July	1,551	1,471
August	1,987	1,914
September	2,226	2,320
October	2,791	2,639
November	3,308	3,201
December	3,739	3,649
January	4,039	
February	4,483	
March	5,376	
April	5,791	
May	5,789	
June	5,789	

4071211						
	Quantity	Base Number	Contract	AT	Region	England
% of FP17s for the same patient ID Re-attending within 3 months - Children	41	849	4.8%	11.7%	11.5%	12.0%
% of FP17s for the same patient ID Re-attending within 3 months - Adults	126	1,015	12.4%	16.5%	15.8%	15.9%
% of FP17s for the same patient ID Re-attending between 3 & 9 months - Children	586	849	69.0%	55.4%	60.5%	58.0%
% of FP17s for the same patient ID Re-attending between 3 & 9 months - Adults	597	1,015	58.8%	48.6%	51.8%	50.5%
% of FP17s for Band 1 Urgent Courses	61	1,750	3.5%	10.6%	9.5%	9.0%
% of FP17s Relating to Free Repair or Replacements	0	1,750	0.0%	0.6%	0.7%	0.8%
% of FP17s Relating to Continuations	0	1,750	0.0%	0.8%	1.0%	1.1%
% of Patients satisfied with the dentistry they have received	6	6	N/A	90.9%	92.1%	91.5%
% of Patients satisfied with the time they had to wait for an appointment	6	6	N/A	87.9%	88.3%	87.9%

^{*} This is based on patients treated on this contract for their most recent course of treatment.
Figures in italics indicate the base number of FP17s or Patient Questionnaire responses are less than 100. N/A is shown where the base number of responses is less than 10 during the period. % is calculated as Quantity/Base number*100



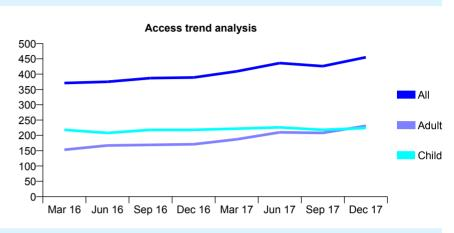
Q67 - Vital Signs At a Glance Contract Report for 719439/0001 - December 2017

Name or company name	MR JR PATEL
Contract type name	GDS Contract
Purpose of contract	General
Contract start date	01/04/2014
Contract end date	

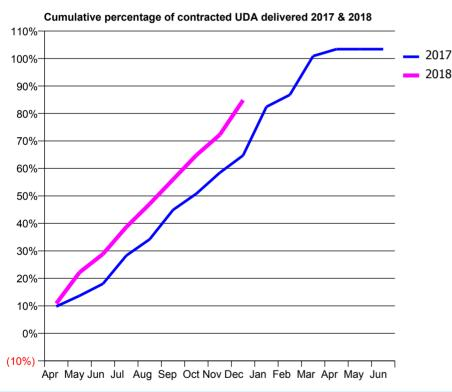
17/18 Contracted general activity (UDA)	1,000
Carry forward general activity (UDA)	-20
17/18 Contracted orthodontic activity (UOA)	0
Carry forward orthodontic activity (UOA)	0
Baseline contract value	£24.729.11

ACCESS*

Patients seen in 24 months	Total	Change since previous quarter
Quarter ending December 2016	389	
Quarter ending March 2017	409	1
Quarter ending June 2017	436	1
Quarter ending September 2017	426	1
Quarter ending December 2017	455	1
Variance since December 2016	17.0%	1



ACTIVITY



	Adjusted Scheduled Acti	vity (UDA)
Month	2017	2018
April	98	109
May	137	222
June	180	289
July	283	387
August	342	471
September	449	560
October	508	648
November	584	722
December	647	849
January	824	
February	868	
March	1,009	
April	1,034	
May	1,034	
June	1,034	

Q0/12.1.						
	Quantity	Base Number	Contract	AT	Region	England
% of FP17s for the same patient ID Re-attending within 3 months - Children	39	347	11.2%	11.7%	11.5%	12.0%
% of FP17s for the same patient ID Re-attending within 3 months - Adults	18	188	9.6%	16.5%	15.8%	15.9%
% of FP17s for the same patient ID Re-attending between 3 & 9 months - Children	236	347	68.0%	55.4%	60.5%	58.0%
% of FP17s for the same patient ID Re-attending between 3 & 9 months - Adults	69	188	36.7%	48.6%	51.8%	50.5%
% of FP17s for Band 1 Urgent Courses	33	517	6.4%	10.6%	9.5%	9.0%
% of FP17s Relating to Free Repair or Replacements	0	517	0.0%	0.6%	0.7%	0.8%
% of FP17s Relating to Continuations	1	517	0.2%	0.8%	1.0%	1.1%
% of Patients satisfied with the dentistry they have received	1	1	N/A	90.9%	92.1%	91.5%
% of Patients satisfied with the time they had to wait for an appointment	1	1	N/A	87.9%	88.3%	87.9%

^{*} This is based on patients treated on this contract for their most recent course of treatment.
Figures in italics indicate the base number of FP17s or Patient Questionnaire responses are less than 100. N/A is shown where the base number of responses is less than 10 during the period. % is calculated as Quantity/Base number*100



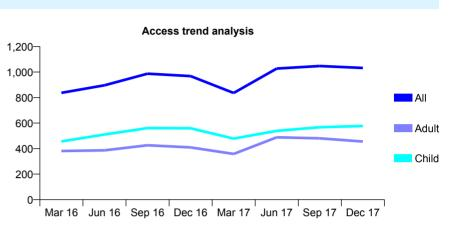
Q67 - Vital Signs At a Glance Contract Report for 732214/0001 - December 2017

Name or company name	MR RH KING
Contract type name	GDS Contract
Purpose of contract	General
Contract start date	01/04/2006
Contract end date	_

17/18 Contracted general activity (UDA)	2,399
Carry forward general activity (UDA)	36
17/18 Contracted orthodontic activity (UOA)	0
Carry forward orthodontic activity (UOA)	0
Baseline contract value	£78,052.48

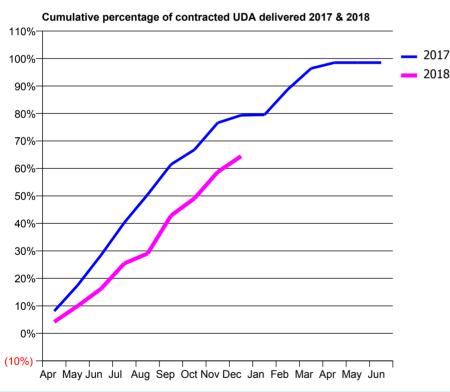
ACCESS*





2017

ACTIVITY



	Adjusted Scheduled Activ	vity (UDA)
Month	2017	2018
April	195	100
May	419	239
June	682	389
July	967	610
August	1,212	697
September	1,475	1,028
October	1,602	1,178
November	1,838	1,409
December	1,903	1,546
January	1,907	
February	2,129	
March	2,312	
April	2,363	
May	2,363	
June	2,363	

40712111						
	Quantity	Base Number	Contract	AT	Region	England
% of FP17s for the same patient ID Re-attending within 3 months - Children	27	591	4.6%	11.7%	11.5%	12.0%
% of FP17s for the same patient ID Re-attending within 3 months - Adults	58	478	12.1%	16.5%	15.8%	15.9%
% of FP17s for the same patient ID Re-attending between 3 & 9 months - Children	169	591	28.6%	55.4%	60.5%	58.0%
% of FP17s for the same patient ID Re-attending between 3 & 9 months - Adults	82	478	17.2%	48.6%	51.8%	50.5%
% of FP17s for Band 1 Urgent Courses	82	778	10.5%	10.6%	9.5%	9.0%
% of FP17s Relating to Free Repair or Replacements	1	778	0.1%	0.6%	0.7%	0.8%
% of FP17s Relating to Continuations	16	778	2.1%	0.8%	1.0%	1.1%
% of Patients satisfied with the dentistry they have received	1	1	N/A	90.9%	92.1%	91.5%
% of Patients satisfied with the time they had to wait for an appointment	1	1	N/A	87.9%	88.3%	87.9%

^{*} This is based on patients treated on this contract for their most recent course of treatment.
Figures in italics indicate the base number of FP17s or Patient Questionnaire responses are less than 100. N/A is shown where the base number of responses is less than 10 during the period. % is calculated as Quantity/Base number*100



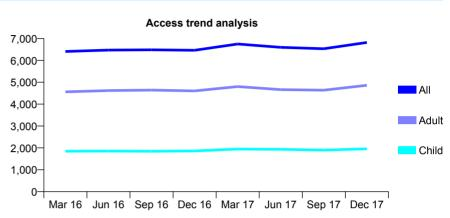
Q67 - Vital Signs At a Glance Contract Report for 736643/0001 - December 2017

Name or company name	MR RM BROWNE
Contract type name	GDS Contract
Purpose of contract	General
Contract start date	01/04/2006
Contract end date	

17/18 Contracted general activity (UDA)	16,666
Carry forward general activity (UDA)	71
17/18 Contracted orthodontic activity (UOA)	0
Carry forward orthodontic activity (UOA)	0
Baseline contract value	£393,086.97

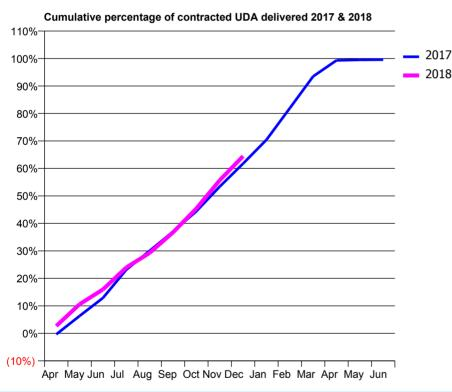
ACCESS*





2017

ACTIVITY



	Adjusted Scheduled A	ctivity (UDA)
Month	2017	2018
April	-64	449
May	1,059	1,770
June	2,148	2,663
July	3,861	3,997
August	5,009	4,878
September	6,168	6,123
October	7,402	7,575
November	8,899	9,286
December	10,294	10,744
January	11,735	
February	13,652	
March	15,583	
April	16,551	
May	16,583	
June	16,595	

40712111						
	Quantity	Base Number	Contract	AT	Region	England
% of FP17s for the same patient ID Re-attending within 3 months - Children	114	1,678	6.8%	11.7%	11.5%	12.0%
% of FP17s for the same patient ID Re-attending within 3 months - Adults	770	4,358	17.7%	16.5%	15.8%	15.9%
% of FP17s for the same patient ID Re-attending between 3 & 9 months - Children	832	1,678	49.6%	55.4%	60.5%	58.0%
% of FP17s for the same patient ID Re-attending between 3 & 9 months - Adults	1,966	4,358	45.1%	48.6%	51.8%	50.5%
% of FP17s for Band 1 Urgent Courses	908	5,603	16.2%	10.6%	9.5%	9.0%
% of FP17s Relating to Free Repair or Replacements	35	5,603	0.6%	0.6%	0.7%	0.8%
% of FP17s Relating to Continuations	11	5,603	0.2%	0.8%	1.0%	1.1%
% of Patients satisfied with the dentistry they have received	7	8	N/A	90.9%	92.1%	91.5%
% of Patients satisfied with the time they had to wait for an appointment	8	8	N/A	87.9%	88.3%	87.9%

^{*} This is based on patients treated on this contract for their most recent course of treatment.
Figures in italics indicate the base number of FP17s or Patient Questionnaire responses are less than 100. N/A is shown where the base number of responses is less than 10 during the period. % is calculated as Quantity/Base number*100



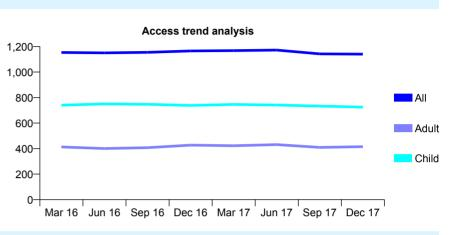
Q67 - Vital Signs At a Glance Contract Report for 740160/0002 - December 2017

Name or company name	MISS HS ABEL
Contract type name	GDS Contract
Purpose of contract	General
Contract start date	01/05/2006
Contract end date	_

17/18 Contracted general activity (UDA)	2,394
Carry forward general activity (UDA)	2
17/18 Contracted orthodontic activity (UOA)	0
Carry forward orthodontic activity (UOA)	0
Baseline contract value	£59,852.68

ACCESS*

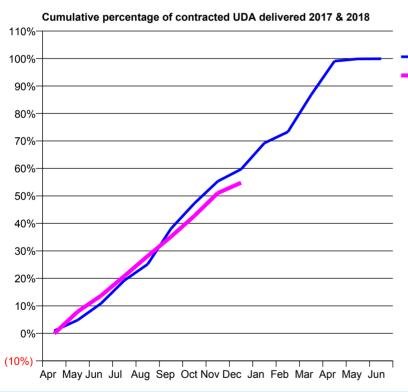




2017

2018

ACTIVITY



	Adjusted Scheduled Act	ivity (UDA)
Month	2017	2018
April	23	-2
May	115	189
June	260	328
July	461	499
August	602	674
September	912	842
October	1,132	1,023
November	1,324	1,222
December	1,430	1,312
January	1,658	
February	1,754	_
March	2,077	
April	2,371	
May	2,390	
June	2,391	

Q0712111						
	Quantity	Base Number	Contract	AT	Region	England
% of FP17s for the same patient ID Re-attending within 3 months - Children	37	691	5.4%	11.7%	11.5%	12.0%
% of FP17s for the same patient ID Re-attending within 3 months - Adults	28	266	10.5%	16.5%	15.8%	15.9%
% of FP17s for the same patient ID Re-attending between 3 & 9 months - Children	372	691	53.8%	55.4%	60.5%	58.0%
% of FP17s for the same patient ID Re-attending between 3 & 9 months - Adults	104	266	39.1%	48.6%	51.8%	50.5%
% of FP17s for Band 1 Urgent Courses	25	841	3.0%	10.6%	9.5%	9.0%
% of FP17s Relating to Free Repair or Replacements	0	841	0.0%	0.6%	0.7%	0.8%
% of FP17s Relating to Continuations	0	841	0.0%	0.8%	1.0%	1.1%
% of Patients satisfied with the dentistry they have received	2	2	N/A	90.9%	92.1%	91.5%
% of Patients satisfied with the time they had to wait for an appointment	2	2	N/A	87.9%	88.3%	87.9%

^{*} This is based on patients treated on this contract for their most recent course of treatment.
Figures in italics indicate the base number of FP17s or Patient Questionnaire responses are less than 100. N/A is shown where the base number of responses is less than 10 during the period. % is calculated as Quantity/Base number*100



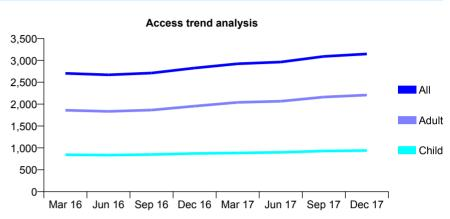
Q67 - Vital Signs At a Glance Contract Report for 741299/0001 - December 2017

Name or company name	MISS DH QUIGLEY
Contract type name	GDS Contract
Purpose of contract	General
Contract start date	01/04/2006
Contract end date	

17/18 Contracted general activity (UDA)	8,032
Carry forward general activity (UDA)	140
17/18 Contracted orthodontic activity (UOA)	0
Carry forward orthodontic activity (UOA)	0
Baseline contract value	£198,624.38

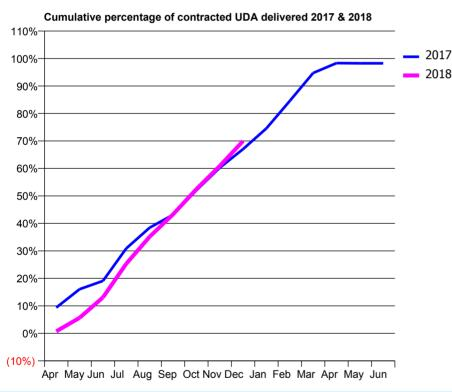
ACCESS*





2017

ACTIVITY



	Adjusted Scheduled Acti	vity (UDA)
Month	2017	2018
April	753	60
May	1,291	455
June	1,533	1,052
July	2,485	2,038
August	3,089	2,826
September	3,467	3,476
October	4,179	4,215
November	4,838	4,890
December	5,384	5,620
January	5,991	
February	6,792	_
March	7,609	
April	7,896	
May	7,891	
June	7,891	

COALITI						
	Quantity	Base Number	Contract	AT	Region	England
% of FP17s for the same patient ID Re-attending within 3 months - Children	80	932	8.6%	11.7%	11.5%	12.0%
% of FP17s for the same patient ID Re-attending within 3 months - Adults	323	2,157	15.0%	16.5%	15.8%	15.9%
% of FP17s for the same patient ID Re-attending between 3 & 9 months - Children	472	932	50.6%	55.4%	60.5%	58.0%
% of FP17s for the same patient ID Re-attending between 3 & 9 months - Adults	960	2,157	44.5%	48.6%	51.8%	50.5%
% of FP17s for Band 1 Urgent Courses	238	2,947	8.1%	10.6%	9.5%	9.0%
% of FP17s Relating to Free Repair or Replacements	9	2,947	0.3%	0.6%	0.7%	0.8%
% of FP17s Relating to Continuations	60	2,947	2.0%	0.8%	1.0%	1.1%
% of Patients satisfied with the dentistry they have received	4	5	N/A	90.9%	92.1%	91.5%
% of Patients satisfied with the time they had to wait for an appointment	5	5	N/A	87.9%	88.3%	87.9%



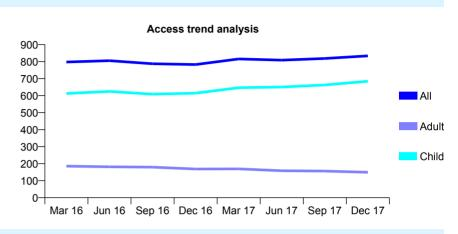
Q67 - Vital Signs At a Glance Contract Report for 741442/0001 - December 2017

Name or company name	MR IC SMALL
Contract type name	GDS Contract
Purpose of contract	General
Contract start date	01/04/2006
Contract end date	_

17/18 Contracted general activity (UDA)	1,444
Carry forward general activity (UDA)	31
17/18 Contracted orthodontic activity (UOA)	0
Carry forward orthodontic activity (UOA)	0
Baseline contract value	£32,459.75

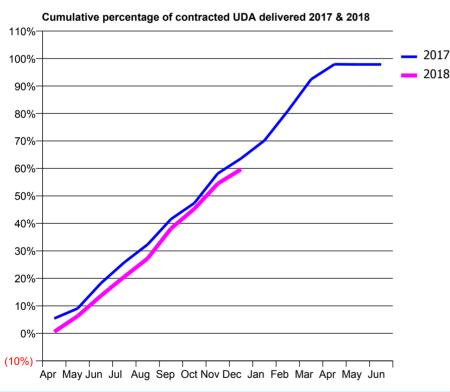
ACCESS*

Patients seen in 24 months	Total	Change since previous quarter
Quarter ending December 2016	782	
Quarter ending March 2017	815	1
Quarter ending June 2017	808	\rightarrow
Quarter ending September 2017	818	\rightarrow
Quarter ending December 2017	833	\rightarrow
Variance since December 2016	6.5%	1



2017

ACTIVITY



	Adjusted Scheduled	Activity (UDA)
Month	2017	2018
April	78	9
May	131	91
June	264	198
July	373	298
August	467	394
September	600	551
October	685	654
November	840	787
December	919	862
January	1,013	
February	1,169	
March	1,335	
April	1,414	
May	1,413	
June	1,413	

40 7 (201)						
	Quantity	Base Number	Contract	AT	Region	England
% of FP17s for the same patient ID Re-attending within 3 months - Children	33	599	5.5%	11.7%	11.5%	12.0%
% of FP17s for the same patient ID Re-attending within 3 months - Adults	14	74	18.9%	16.5%	15.8%	15.9%
% of FP17s for the same patient ID Re-attending between 3 & 9 months - Children	237	599	39.6%	55.4%	60.5%	58.0%
% of FP17s for the same patient ID Re-attending between 3 & 9 months - Adults	31	74	41.9%	48.6%	51.8%	50.5%
% of FP17s for Band 1 Urgent Courses	14	627	2.2%	10.6%	9.5%	9.0%
% of FP17s Relating to Free Repair or Replacements	0	627	0.0%	0.6%	0.7%	0.8%
% of FP17s Relating to Continuations	0	627	0.0%	0.8%	1.0%	1.1%
% of Patients satisfied with the dentistry they have received	0	0	N/A	90.9%	92.1%	91.5%
% of Patients satisfied with the time they had to wait for an appointment	0	0	N/A	87.9%	88.3%	87.9%

^{*} This is based on patients treated on this contract for their most recent course of treatment.
Figures in italics indicate the base number of FP17s or Patient Questionnaire responses are less than 100. N/A is shown where the base number of responses is less than 10 during the period. % is calculated as Quantity/Base number*100



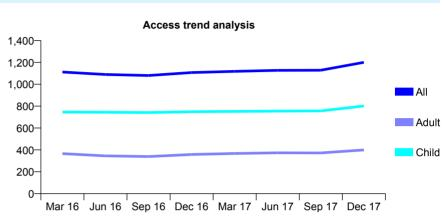
Q67 - Vital Signs At a Glance Contract Report for 741809/0001 - December 2017

Name or company name	MISS KS LEWIS
Contract type name	GDS Contract
Purpose of contract	General
Contract start date	01/04/2006
Contract end date	_

17/18 Contracted general activity (UDA)	2,302
Carry forward general activity (UDA)	61
17/18 Contracted orthodontic activity (UOA)	0
Carry forward orthodontic activity (UOA)	0
Baseline contract value	£51,746.76

ACCESS*

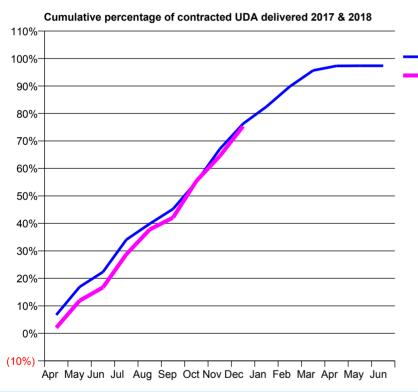




2017

2018

ACTIVITY



	Adjusted Scheduled Ac	tivity (UDA)
Month	2017	2018
April	154	47
May	389	274
June	514	385
July	785	662
August	918	869
September	1,042	969
October	1,269	1,276
November	1,543	1,484
December	1,756	1,734
January	1,899	
February	2,067	
March	2,202	
April	2,240	
May	2,241	
June	2,241	

4071211						
	Quantity	Base Number	Contract	AT	Region	England
% of FP17s for the same patient ID Re-attending within 3 months - Children	30	913	3.3%	11.7%	11.5%	12.0%
% of FP17s for the same patient ID Re-attending within 3 months - Adults	19	315	6.0%	16.5%	15.8%	15.9%
% of FP17s for the same patient ID Re-attending between 3 & 9 months - Children	538	913	58.9%	55.4%	60.5%	58.0%
% of FP17s for the same patient ID Re-attending between 3 & 9 months - Adults	168	315	53.3%	48.6%	51.8%	50.5%
% of FP17s for Band 1 Urgent Courses	2	1,201	0.2%	10.6%	9.5%	9.0%
% of FP17s Relating to Free Repair or Replacements	0	1,201	0.0%	0.6%	0.7%	0.8%
% of FP17s Relating to Continuations	8	1,201	0.7%	0.8%	1.0%	1.1%
% of Patients satisfied with the dentistry they have received	2	2	N/A	90.9%	92.1%	91.5%
% of Patients satisfied with the time they had to wait for an appointment	2	2	N/A	87.9%	88.3%	87.9%

^{*} This is based on patients treated on this contract for their most recent course of treatment.
Figures in italics indicate the base number of FP17s or Patient Questionnaire responses are less than 100. N/A is shown where the base number of responses is less than 10 during the period. % is calculated as Quantity/Base number*100



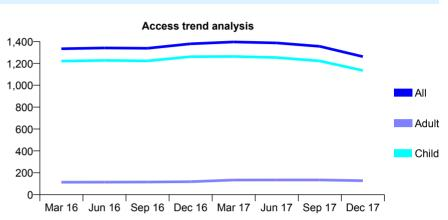
Q67 - Vital Signs At a Glance Contract Report for 742023/0001 - December 2017

Name or company name	MR KP BAKER
Contract type name	GDS Contract
Purpose of contract	General
Contract start date	01/04/2006
Contract end date	

17/18 Contracted general activity (UDA)	2,200
Carry forward general activity (UDA)	0
17/18 Contracted orthodontic activity (UOA)	0
Carry forward orthodontic activity (UOA)	0
Baseline contract value	£49,453.92

ACCESS*

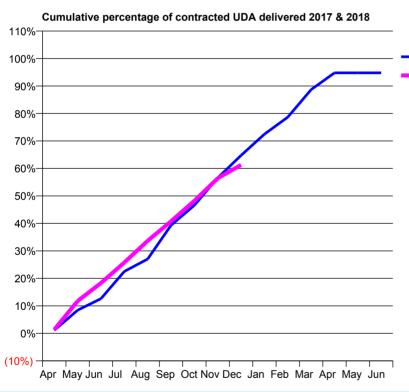




2017

2018

ACTIVITY



	Adjusted Scheduled A	ctivity (UDA)
Month	2017	2018
April	25	30
May	186	259
June	278	403
July	496	567
August	595	741
September	865	897
October	1,025	1,061
November	1,245	1,241
December	1,425	1,348
January	1,594	
February	1,731	
March	1,951	
April	2,085	
May	2,085	
June	2,085	

40 /12/1						
	Quantity	Base Number	Contract	AT	Region	England
% of FP17s for the same patient ID Re-attending within 3 months - Children	82	1,224	6.7%	11.7%	11.5%	12.0%
% of FP17s for the same patient ID Re-attending within 3 months - Adults	2	4	50.0%	16.5%	15.8%	15.9%
% of FP17s for the same patient ID Re-attending between 3 & 9 months - Children	758	1,224	61.9%	55.4%	60.5%	58.0%
% of FP17s for the same patient ID Re-attending between 3 & 9 months - Adults	2	4	50.0%	48.6%	51.8%	50.5%
% of FP17s for Band 1 Urgent Courses	37	1,119	3.3%	10.6%	9.5%	9.0%
% of FP17s Relating to Free Repair or Replacements	0	1,119	0.0%	0.6%	0.7%	0.8%
% of FP17s Relating to Continuations	0	1,119	0.0%	0.8%	1.0%	1.1%
% of Patients satisfied with the dentistry they have received	0	1	N/A	90.9%	92.1%	91.5%
% of Patients satisfied with the time they had to wait for an appointment	0	1	N/A	87.9%	88.3%	87.9%

^{*} This is based on patients treated on this contract for their most recent course of treatment.
Figures in italics indicate the base number of FP17s or Patient Questionnaire responses are less than 100. N/A is shown where the base number of responses is less than 10 during the period. % is calculated as Quantity/Base number*100

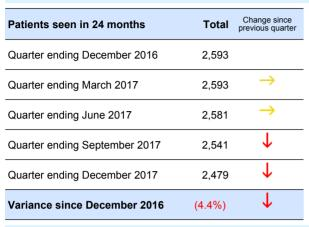


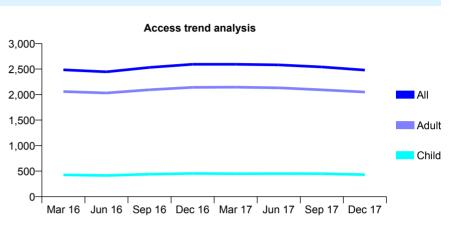
Q67 - Vital Signs At a Glance Contract Report for 748439/0002 - December 2017

Name or company name	Tunbridge Wells Dental Care
Contract type name	GDS Contract
Purpose of contract	General
Contract start date	15/04/2010
Contract end date	

17/18 Contracted general activity (UDA)	5,845
Carry forward general activity (UDA)	-77
17/18 Contracted orthodontic activity (UOA)	0
Carry forward orthodontic activity (UOA)	0
Baseline contract value	£151,581.23

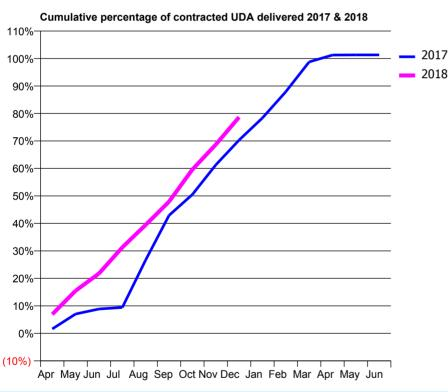
ACCESS*





2017

ACTIVITY



	Adjusted Scheduled Activity (UDA)		
Month	2017	2018	
April	95	406	
May	412	908	
June	518	1,273	
July	551	1,829	
August	1,560	2,307	
September	2,508	2,800	
October	2,953	3,485	
November	3,581	4,013	
December	4,110	4,598	
January	4,581		
February	5,139		
March	5,773		
April	5,919		
May	5,922		
June	5,922		

40712111						
	Quantity	Base Number	Contract	AT	Region	England
% of FP17s for the same patient ID Re-attending within 3 months - Children	12	322	3.7%	11.7%	11.5%	12.0%
% of FP17s for the same patient ID Re-attending within 3 months - Adults	175	1,647	10.6%	16.5%	15.8%	15.9%
% of FP17s for the same patient ID Re-attending between 3 & 9 months - Children	83	322	25.8%	55.4%	60.5%	58.0%
% of FP17s for the same patient ID Re-attending between 3 & 9 months - Adults	600	1,647	36.4%	48.6%	51.8%	50.5%
% of FP17s for Band 1 Urgent Courses	253	1,910	13.2%	10.6%	9.5%	9.0%
% of FP17s Relating to Free Repair or Replacements	25	1,910	1.3%	0.6%	0.7%	0.8%
% of FP17s Relating to Continuations	6	1,910	0.3%	0.8%	1.0%	1.1%
% of Patients satisfied with the dentistry they have received	6	7	N/A	90.9%	92.1%	91.5%
% of Patients satisfied with the time they had to wait for an appointment	7	7	N/A	87.9%	88.3%	87.9%

^{*} This is based on patients treated on this contract for their most recent course of treatment.
Figures in italics indicate the base number of FP17s or Patient Questionnaire responses are less than 100. N/A is shown where the base number of responses is less than 10 during the period. % is calculated as Quantity/Base number*100



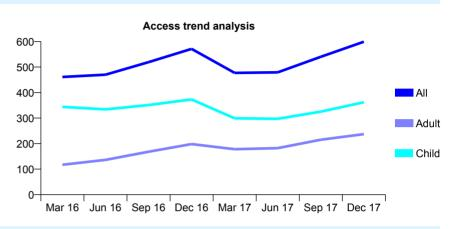
Q67 - Vital Signs At a Glance Contract Report for 751707/0001 - December 2017

Name or company name	MR RK LINTON
Contract type name	GDS Contract
Purpose of contract	General
Contract start date	01/04/2006
Contract end date	

17/18 Contracted general activity (UDA)	1,161
Carry forward general activity (UDA)	-24
17/18 Contracted orthodontic activity (UOA)	0
Carry forward orthodontic activity (UOA)	0
Baseline contract value	£26,098.18

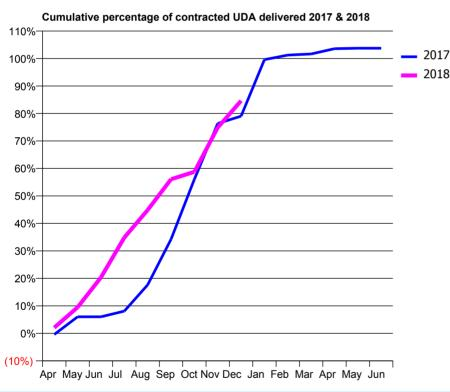
ACCESS*

Patients seen in 24 months	Total	Change since previous quarter
Quarter ending December 2016	571	
Quarter ending March 2017	477	1
Quarter ending June 2017	479	\rightarrow
Quarter ending September 2017	540	1
Quarter ending December 2017	599	1
Variance since December 2016	4.9%	1



2017

ACTIVITY



	Adjusted Scheduled Act	tivity (UDA)
Month	2017	2018
April	-5	24
May	70	110
June	70	236
July	94	405
August	205	521
September	397	651
October	651	682
November	887	869
December	918	982
January	1,156	
February	1,175	_
March	1,180	
April	1,202	
May	1,204	
June	1,204	

40712111						
	Quantity	Base Number	Contract	AT	Region	England
% of FP17s for the same patient ID Re-attending within 3 months - Children	26	353	7.4%	11.7%	11.5%	12.0%
% of FP17s for the same patient ID Re-attending within 3 months - Adults	4	132	3.0%	16.5%	15.8%	15.9%
% of FP17s for the same patient ID Re-attending between 3 & 9 months - Children	93	353	26.3%	55.4%	60.5%	58.0%
% of FP17s for the same patient ID Re-attending between 3 & 9 months - Adults	28	132	21.2%	48.6%	51.8%	50.5%
% of FP17s for Band 1 Urgent Courses	6	470	1.3%	10.6%	9.5%	9.0%
% of FP17s Relating to Free Repair or Replacements	0	470	0.0%	0.6%	0.7%	0.8%
% of FP17s Relating to Continuations	0	470	0.0%	0.8%	1.0%	1.1%
% of Patients satisfied with the dentistry they have received	1	1	N/A	90.9%	92.1%	91.5%
% of Patients satisfied with the time they had to wait for an appointment	1	1	N/A	87.9%	88.3%	87.9%

^{*} This is based on patients treated on this contract for their most recent course of treatment.
Figures in italics indicate the base number of FP17s or Patient Questionnaire responses are less than 100. N/A is shown where the base number of responses is less than 10 during the period. % is calculated as Quantity/Base number*100



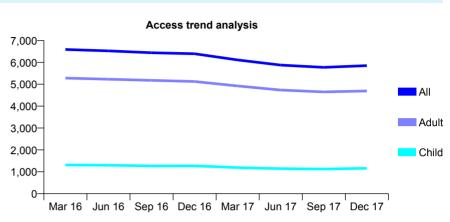
Q67 - Vital Signs At a Glance Contract Report for 762202/0001 - December 2017

Name or company name	Station Road Dental Partnership
Contract type name	GDS Contract
Purpose of contract	General
Contract start date	01/04/2006
Contract end date	

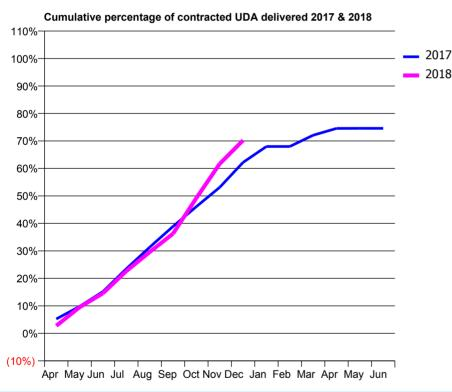
17/18 Contracted general activity (UDA)	20,863
Carry forward general activity (UDA)	0
17/18 Contracted orthodontic activity (UOA)	0
Carry forward orthodontic activity (UOA)	0
Baseline contract value	£525,788.69

ACCESS*





ACTIVITY



	Adjusted Scheduled Ad	tivity (UDA)
Month	2017	2018
April	1,093	573
May	2,047	1,982
June	3,171	3,045
July	4,905	4,728
August	6,537	6,167
September	8,118	7,564
October	9,620	10,276
November	11,086	12,871
December	12,976	14,651
January	14,184	
February	14,184	
March	15,038	
April	15,556	
May	15,562	
June	15,562	

40712111						
	Quantity	Base Number	Contract	AT	Region	England
% of FP17s for the same patient ID Re-attending within 3 months - Children	74	1,182	6.3%	11.7%	11.5%	12.0%
% of FP17s for the same patient ID Re-attending within 3 months - Adults	865	5,602	15.4%	16.5%	15.8%	15.9%
% of FP17s for the same patient ID Re-attending between 3 & 9 months - Children	538	1,182	45.5%	55.4%	60.5%	58.0%
% of FP17s for the same patient ID Re-attending between 3 & 9 months - Adults	2,988	5,602	53.3%	48.6%	51.8%	50.5%
% of FP17s for Band 1 Urgent Courses	576	6,444	8.9%	10.6%	9.5%	9.0%
% of FP17s Relating to Free Repair or Replacements	37	6,444	0.6%	0.6%	0.7%	0.8%
% of FP17s Relating to Continuations	48	6,444	0.7%	0.8%	1.0%	1.1%
% of Patients satisfied with the dentistry they have received	17	20	85.0%	90.9%	92.1%	91.5%
% of Patients satisfied with the time they had to wait for an appointment	19	20	95.0%	87.9%	88.3%	87.9%



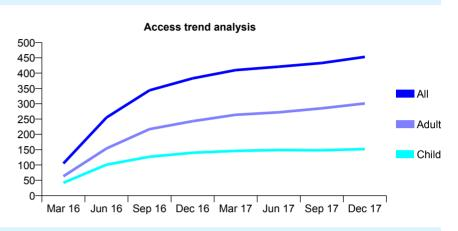
Q67 - Vital Signs At a Glance Contract Report for 765759/0002 - December 2017

Name or company name	MRS TF SIJUWADE
Contract type name	GDS Contract
Purpose of contract	General
Contract start date	04/01/2016
Contract end date	_

17/18 Contracted general activity (UDA)	1,270
Carry forward general activity (UDA)	-20
17/18 Contracted orthodontic activity (UOA)	0
Carry forward orthodontic activity (UOA)	0
Baseline contract value	£37,191.45

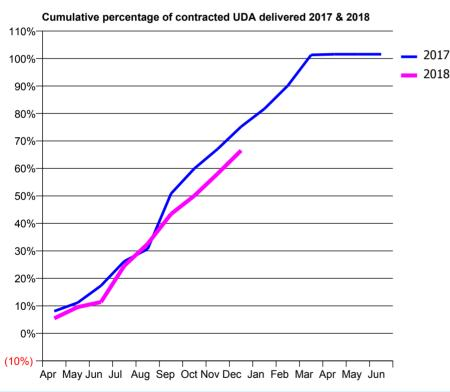
ACCESS*

Patients seen in 24 months	Total	Change since previous quarter
Quarter ending December 2016	383	
Quarter ending March 2017	410	1
Quarter ending June 2017	421	1
Quarter ending September 2017	433	1
Quarter ending December 2017	453	1
Variance since December 2016	18.3%	1



2017

ACTIVITY



Adjusted Scheduled Activity (UDA)				
Month	2017	2018		
April	102	70		
May	142	121		
June	220	145		
July	333	312		
August	390	414		
September	646	552		
October	762	636		
November	852	738		
December	955	845		
January	1,037			
February	1,145			
March	1,287			
April	1,290			
May	1,290			
June	1,290			

4						
	Quantity	Base Number	Contract	AT	Region	England
% of FP17s for the same patient ID Re-attending within 3 months - Children	4	144	2.8%	11.7%	11.5%	12.0%
% of FP17s for the same patient ID Re-attending within 3 months - Adults	37	251	14.7%	16.5%	15.8%	15.9%
% of FP17s for the same patient ID Re-attending between 3 & 9 months - Children	82	144	56.9%	55.4%	60.5%	58.0%
% of FP17s for the same patient ID Re-attending between 3 & 9 months - Adults	129	251	51.4%	48.6%	51.8%	50.5%
% of FP17s for Band 1 Urgent Courses	35	394	8.9%	10.6%	9.5%	9.0%
% of FP17s Relating to Free Repair or Replacements	0	394	0.0%	0.6%	0.7%	0.8%
% of FP17s Relating to Continuations	0	394	0.0%	0.8%	1.0%	1.1%
% of Patients satisfied with the dentistry they have received	8	9	N/A	90.9%	92.1%	91.5%
% of Patients satisfied with the time they had to wait for an appointment	7	9	N/A	87.9%	88.3%	87.9%

^{*} This is based on patients treated on this contract for their most recent course of treatment.
Figures in italics indicate the base number of FP17s or Patient Questionnaire responses are less than 100. N/A is shown where the base number of responses is less than 10 during the period. % is calculated as Quantity/Base number*100



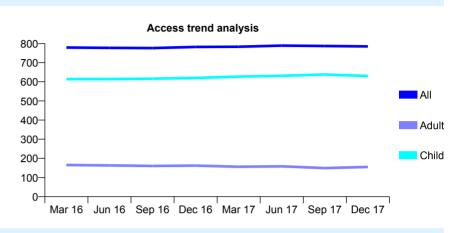
Q67 - Vital Signs At a Glance Contract Report for 768189/0001 - December 2017

Name or company name	MR CA DU PLESSIS
Contract type name	GDS Contract
Purpose of contract	General
Contract start date	01/04/2006
Contract end date	

17/18 Contracted general activity (UDA)	2,050
Carry forward general activity (UDA)	32
17/18 Contracted orthodontic activity (UOA)	0
Carry forward orthodontic activity (UOA)	0
Baseline contract value	£50,686.94

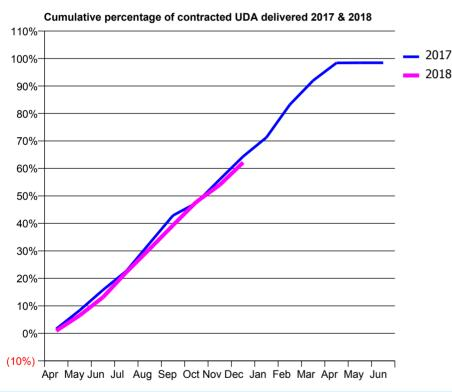
ACCESS*

Patients seen in 24 months	Total	Change since previous quarter
Quarter ending December 2016	782	
Quarter ending March 2017	783	\rightarrow
Quarter ending June 2017	789	\rightarrow
Quarter ending September 2017	787	\rightarrow
Quarter ending December 2017	785	\rightarrow
Variance since December 2016	0.4%	\rightarrow



2017

ACTIVITY



Adjusted Schedule	ed Activity (UDA)
2017	2018
34	19
171	134
324	270
465	456
673	629
879	806
973	981
1,148	1,107
1,319	1,274
1,461	
1,706	
1,886	
2,017	
2,018	
2,018	
	2017 34 171 324 465 673 879 973 1,148 1,319 1,461 1,706 1,886 2,017 2,018

40712111						
	Quantity	Base Number	Contract	AT	Region	England
% of FP17s for the same patient ID Re-attending within 3 months - Children	78	843	9.3%	11.7%	11.5%	12.0%
% of FP17s for the same patient ID Re-attending within 3 months - Adults	14	105	13.3%	16.5%	15.8%	15.9%
% of FP17s for the same patient ID Re-attending between 3 & 9 months - Children	610	843	72.4%	55.4%	60.5%	58.0%
% of FP17s for the same patient ID Re-attending between 3 & 9 months - Adults	74	105	70.5%	48.6%	51.8%	50.5%
% of FP17s for Band 1 Urgent Courses	27	898	3.0%	10.6%	9.5%	9.0%
% of FP17s Relating to Free Repair or Replacements	1	898	0.1%	0.6%	0.7%	0.8%
% of FP17s Relating to Continuations	0	898	0.0%	0.8%	1.0%	1.1%
% of Patients satisfied with the dentistry they have received	1	1	N/A	90.9%	92.1%	91.5%
% of Patients satisfied with the time they had to wait for an appointment	1	1	N/A	87.9%	88.3%	87.9%

^{*} This is based on patients treated on this contract for their most recent course of treatment.
Figures in italics indicate the base number of FP17s or Patient Questionnaire responses are less than 100. N/A is shown where the base number of responses is less than 10 during the period. % is calculated as Quantity/Base number*100



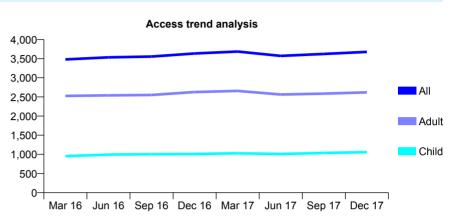
Q67 - Vital Signs At a Glance Contract Report for 769142/0002 - December 2017

Name or company name	MR JK BABAYEMI
Contract type name	GDS Contract
Purpose of contract	General
Contract start date	01/03/2008
Contract end date	_

17/18 Contracted general activity (UDA)	10,638
Carry forward general activity (UDA)	0
17/18 Contracted orthodontic activity (UOA)	0
Carry forward orthodontic activity (UOA)	0
Baseline contract value	£302,726.94

ACCESS*

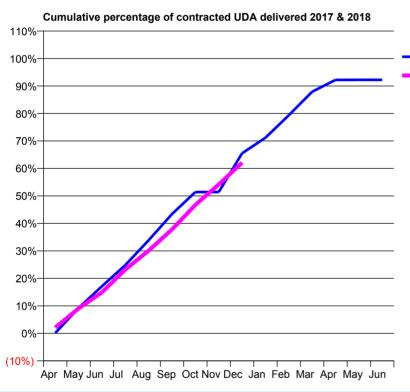




2017

2018

ACTIVITY



Adjusted Scheduled Activity (UDA				
Month	2017	2018		
April	14	225		
May	982	963		
June	1,823	1,587		
July	2,643	2,469		
August	3,606	3,203		
September	4,619	4,023		
October	5,469	4,970		
November	5,469	5,764		
December	6,968	6,604		
January	7,570			
February	8,440			
March	9,351			
April	9,809			
May	9,812			
June	9,812			

40/12/1						
	Quantity	Base Number	Contract	AT	Region	England
% of FP17s for the same patient ID Re-attending within 3 months - Children	23	863	2.7%	11.7%	11.5%	12.0%
% of FP17s for the same patient ID Re-attending within 3 months - Adults	164	1,919	8.5%	16.5%	15.8%	15.9%
% of FP17s for the same patient ID Re-attending between 3 & 9 months - Children	307	863	35.6%	55.4%	60.5%	58.0%
% of FP17s for the same patient ID Re-attending between 3 & 9 months - Adults	710	1,919	37.0%	48.6%	51.8%	50.5%
% of FP17s for Band 1 Urgent Courses	199	2,584	7.7%	10.6%	9.5%	9.0%
% of FP17s Relating to Free Repair or Replacements	2	2,584	0.1%	0.6%	0.7%	0.8%
% of FP17s Relating to Continuations	0	2,584	0.0%	0.8%	1.0%	1.1%
% of Patients satisfied with the dentistry they have received	8	9	N/A	90.9%	92.1%	91.5%
% of Patients satisfied with the time they had to wait for an appointment	5	9	N/A	87.9%	88.3%	87.9%



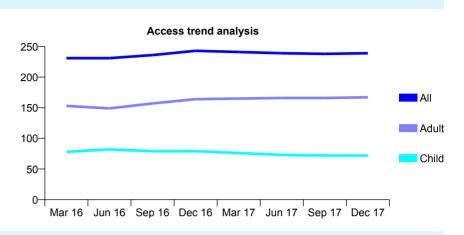
Q67 - Vital Signs At a Glance Contract Report for 773727/0001 - December 2017

Name or company name	MR PK MOO
Contract type name	GDS Contract
Purpose of contract	General
Contract start date	01/04/2006
Contract end date	

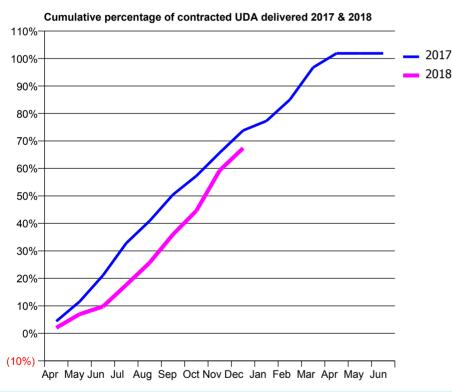
17/18 Contracted general activity (UDA)	545
Carry forward general activity (UDA)	-11
17/18 Contracted orthodontic activity (UOA)	0
Carry forward orthodontic activity (UOA)	0
Baseline contract value	£12.552.44

ACCESS*

Patients seen in 24 months	Total	Change since previous quarter
Quarter ending December 2016	243	
Quarter ending March 2017	241	\rightarrow
Quarter ending June 2017	239	\rightarrow
Quarter ending September 2017	238	\rightarrow
Quarter ending December 2017	239	\rightarrow
Variance since December 2016	(1.6%)	1



ACTIVITY



	Adjusted Scheduled Activi	ty (UDA)
Month	2017	2018
April	24	11
May	63	38
June	115	53
July	179	96
August	223	140
September	275	196
October	312	243
November	358	323
December	402	367
January	421	
February	463	
March	527	
April	555	
May	555	
June	555	

	Quantity	Base Number	Contract	AT	Region	England
% of FP17s for the same patient ID Re-attending within 3 months - Children	9	96	9.4%	11.7%	11.5%	12.0%
% of FP17s for the same patient ID Re-attending within 3 months - Adults	1	77	1.3%	16.5%	15.8%	15.9%
% of FP17s for the same patient ID Re-attending between 3 & 9 months - Children	66	96	68.8%	55.4%	60.5%	58.0%
% of FP17s for the same patient ID Re-attending between 3 & 9 months - Adults	13	77	16.9%	48.6%	51.8%	50.5%
% of FP17s for Band 1 Urgent Courses	1	162	0.6%	10.6%	9.5%	9.0%
% of FP17s Relating to Free Repair or Replacements	0	162	0.0%	0.6%	0.7%	0.8%
% of FP17s Relating to Continuations	0	162	0.0%	0.8%	1.0%	1.1%
% of Patients satisfied with the dentistry they have received	0	0	N/A	90.9%	92.1%	91.5%
% of Patients satisfied with the time they had to wait for an appointment	0	0	N/A	87.9%	88.3%	87.9%

^{*} This is based on patients treated on this contract for their most recent course of treatment.
Figures in italics indicate the base number of FP17s or Patient Questionnaire responses are less than 100. N/A is shown where the base number of responses is less than 10 during the period. % is calculated as Quantity/Base number*100



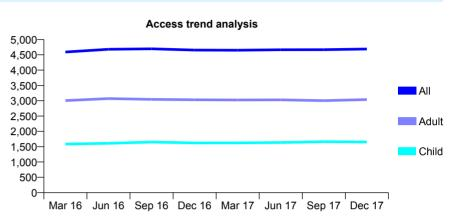
Q67 - Vital Signs At a Glance Contract Report for 776009/0002 - December 2017

Name or company name	MISS R RAY
Contract type name	GDS Contract
Purpose of contract	General
Contract start date	01/04/2009
Contract end date	_

17/18 Contracted general activity (UDA)	10,262
Carry forward general activity (UDA)	-48
17/18 Contracted orthodontic activity (UOA)	0
Carry forward orthodontic activity (UOA)	0
Baseline contract value	£272,085.32

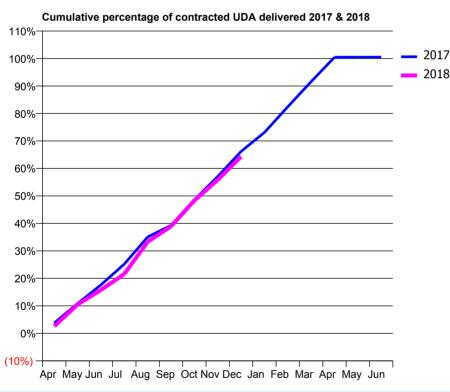
ACCESS*





2017

ACTIVITY



	Adjusted Scheduled Act	ivity (UDA)
Month	2017	2018
April	388	270
May	1,117	1,079
June	1,811	1,623
July	2,588	2,217
August	3,599	3,417
September	4,032	3,996
October	4,986	4,959
November	5,856	5,732
December	6,793	6,601
January	7,501	
February	8,462	_
March	9,397	
April	10,309	
May	10,310	
June	10,310	

4071211						
	Quantity	Base Number	Contract	AT	Region	England
% of FP17s for the same patient ID Re-attending within 3 months - Children	87	1,232	7.1%	11.7%	11.5%	12.0%
% of FP17s for the same patient ID Re-attending within 3 months - Adults	408	2,322	17.6%	16.5%	15.8%	15.9%
% of FP17s for the same patient ID Re-attending between 3 & 9 months - Children	355	1,232	28.8%	55.4%	60.5%	58.0%
% of FP17s for the same patient ID Re-attending between 3 & 9 months - Adults	642	2,322	27.6%	48.6%	51.8%	50.5%
% of FP17s for Band 1 Urgent Courses	344	2,792	12.3%	10.6%	9.5%	9.0%
% of FP17s Relating to Free Repair or Replacements	41	2,792	1.5%	0.6%	0.7%	0.8%
% of FP17s Relating to Continuations	34	2,792	1.2%	0.8%	1.0%	1.1%
% of Patients satisfied with the dentistry they have received	6	7	N/A	90.9%	92.1%	91.5%
% of Patients satisfied with the time they had to wait for an appointment	5	7	N/A	87.9%	88.3%	87.9%

^{*} This is based on patients treated on this contract for their most recent course of treatment.
Figures in italics indicate the base number of FP17s or Patient Questionnaire responses are less than 100. N/A is shown where the base number of responses is less than 10 during the period. % is calculated as Quantity/Base number*100



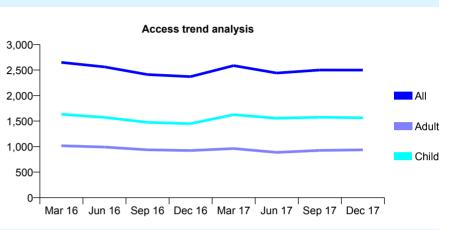
Q67 - Vital Signs At a Glance Contract Report for 781282/0001 - December 2017

Name or company name	MR H WALIA
Contract type name	GDS Contract
Purpose of contract	General
Contract start date	01/04/2006
Contract end date	

17/18 Contracted general activity (UDA)	6,898
Carry forward general activity (UDA)	-3
17/18 Contracted orthodontic activity (UOA)	0
Carry forward orthodontic activity (UOA)	0
Baseline contract value	£191,528.87

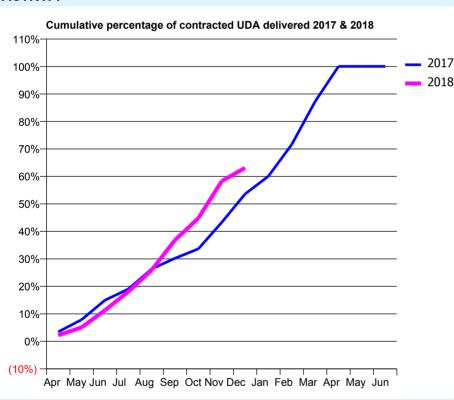
ACCESS*





2017

ACTIVITY



Adjusted Scheduled Activity (UDA)		
Month	2017	2018
April	239	154
May	544	351
June	1,034	781
July	1,311	1,246
August	1,819	1,788
September	2,085	2,542
October	2,322	3,092
November	2,986	4,019
December	3,699	4,355
January	4,145	
February	4,942	
March	6,020	
April	6,900	
May	6,900	
June	6,900	

Q0/12/11						
	Quantity	Base Number	Contract	AT	Region	England
% of FP17s for the same patient ID Re-attending within 3 months - Children	111	1,608	6.9%	11.7%	11.5%	12.0%
% of FP17s for the same patient ID Re-attending within 3 months - Adults	186	935	19.9%	16.5%	15.8%	15.9%
% of FP17s for the same patient ID Re-attending between 3 & 9 months - Children	770	1,608	47.9%	55.4%	60.5%	58.0%
% of FP17s for the same patient ID Re-attending between 3 & 9 months - Adults	323	935	34.5%	48.6%	51.8%	50.5%
% of FP17s for Band 1 Urgent Courses	270	1,994	13.5%	10.6%	9.5%	9.0%
% of FP17s Relating to Free Repair or Replacements	6	1,994	0.3%	0.6%	0.7%	0.8%
% of FP17s Relating to Continuations	11	1,994	0.6%	0.8%	1.0%	1.1%
% of Patients satisfied with the dentistry they have received	4	4	N/A	90.9%	92.1%	91.5%
% of Patients satisfied with the time they had to wait for an appointment	4	4	N/A	87.9%	88.3%	87.9%



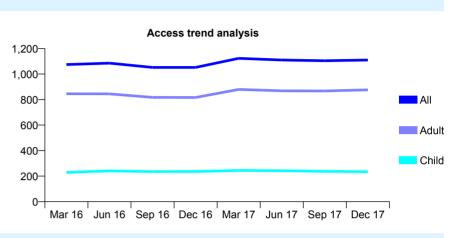
Q67 - Vital Signs At a Glance Contract Report for 784184/0001 - December 2017

Name or company name	MR MW RICHTER
Contract type name	GDS Contract
Purpose of contract	General
Contract start date	01/03/2012
Contract end date	

17/18 Contracted general activity (UDA)	3,837
Carry forward general activity (UDA)	-29
17/18 Contracted orthodontic activity (UOA)	0
Carry forward orthodontic activity (UOA)	0
Baseline contract value	£118,510.29

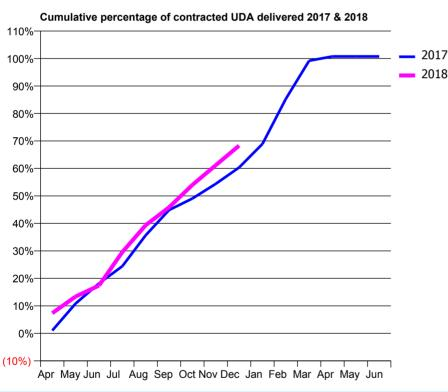
ACCESS*

Patients seen in 24 months	Total	Change since previous quarter
Quarter ending December 2016	1,052	
Quarter ending March 2017	1,123	1
Quarter ending June 2017	1,110	→
Quarter ending September 2017	1,104	\rightarrow
Quarter ending December 2017	1,110	\rightarrow
Variance since December 2016	5.5%	↑



2017

ACTIVITY



	Adjusted Scheduled Acti	vity (UDA)
Month	2017	2018
April	39	281
May	416	514
June	697	667
July	937	1,134
August	1,369	1,509
September	1,721	1,759
October	1,882	2,073
November	2,087	2,347
December	2,315	2,621
January	2,644	
February	3,272	
March	3,806	
April	3,865	
May	3,865	
June	3,865	

Q0/12/11						
	Quantity	Base Number	Contract	AT	Region	England
% of FP17s for the same patient ID Re-attending within 3 months - Children	19	263	7.2%	11.7%	11.5%	12.0%
% of FP17s for the same patient ID Re-attending within 3 months - Adults	131	723	18.1%	16.5%	15.8%	15.9%
% of FP17s for the same patient ID Re-attending between 3 & 9 months - Children	178	263	67.7%	55.4%	60.5%	58.0%
% of FP17s for the same patient ID Re-attending between 3 & 9 months - Adults	309	723	42.7%	48.6%	51.8%	50.5%
% of FP17s for Band 1 Urgent Courses	85	963	8.8%	10.6%	9.5%	9.0%
% of FP17s Relating to Free Repair or Replacements	0	963	0.0%	0.6%	0.7%	0.8%
% of FP17s Relating to Continuations	26	963	2.7%	0.8%	1.0%	1.1%
% of Patients satisfied with the dentistry they have received	0	0	N/A	90.9%	92.1%	91.5%
% of Patients satisfied with the time they had to wait for an appointment	0	0	N/A	87.9%	88.3%	87.9%



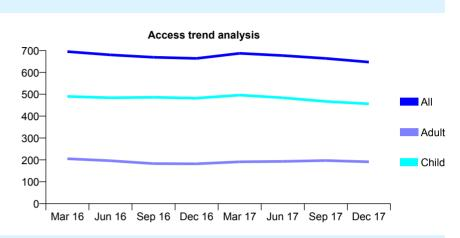
Q67 - Vital Signs At a Glance Contract Report for 810177/0001 - December 2017

Name or company name	MR CJ BAKER
Contract type name	GDS Contract
Purpose of contract	General
Contract start date	01/04/2006
Contract end date	_

17/18 Contracted general activity (UDA)	1,400
Carry forward general activity (UDA)	40
17/18 Contracted orthodontic activity (UOA)	0
Carry forward orthodontic activity (UOA)	0
Baseline contract value	£31.470.66

ACCESS*

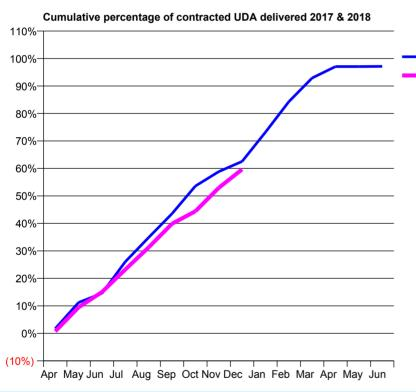
Patients seen in 24 months	Total	Change since previous quarter
Quarter ending December 2016	664	
Quarter ending March 2017	687	1
Quarter ending June 2017	677	1
Quarter ending September 2017	664	1
Quarter ending December 2017	647	1
Variance since December 2016	(2.6%)	1



2017

2018

ACTIVITY



	Adjusted Scheduled Activity (UDA)				
Month	2017	2018			
April	24	10			
May	158	133			
June	204	211			
July	365	325			
August	488	438			
September	610	558			
October	750	622			
November	824	741			
December	876	835			
January	1,025				
February	1,180				
March	1,301				
April	1,359				
May	1,359				
June	1,360				
	·				

Q0/12.1.						
	Quantity	Base Number	Contract	AT	Region	England
% of FP17s for the same patient ID Re-attending within 3 months - Children	21	511	4.1%	11.7%	11.5%	12.0%
% of FP17s for the same patient ID Re-attending within 3 months - Adults	14	135	10.4%	16.5%	15.8%	15.9%
% of FP17s for the same patient ID Re-attending between 3 & 9 months - Children	324	511	63.4%	55.4%	60.5%	58.0%
% of FP17s for the same patient ID Re-attending between 3 & 9 months - Adults	55	135	40.7%	48.6%	51.8%	50.5%
% of FP17s for Band 1 Urgent Courses	16	601	2.7%	10.6%	9.5%	9.0%
% of FP17s Relating to Free Repair or Replacements	0	601	0.0%	0.6%	0.7%	0.8%
% of FP17s Relating to Continuations	0	601	0.0%	0.8%	1.0%	1.1%
% of Patients satisfied with the dentistry they have received	1	1	N/A	90.9%	92.1%	91.5%
% of Patients satisfied with the time they had to wait for an appointment	1	1	N/A	87.9%	88.3%	87.9%

^{*} This is based on patients treated on this contract for their most recent course of treatment.
Figures in italics indicate the base number of FP17s or Patient Questionnaire responses are less than 100. N/A is shown where the base number of responses is less than 10 during the period. % is calculated as Quantity/Base number*100



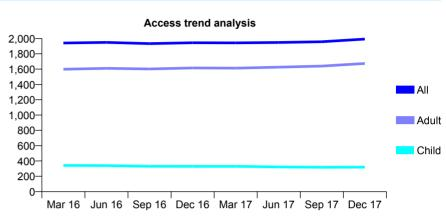
Q67 - Vital Signs At a Glance Contract Report for 817600/0001 - December 2017

Name or company name	MR RA LAURENS
Contract type name	GDS Contract
Purpose of contract	General
Contract start date	01/04/2006
Contract end date	

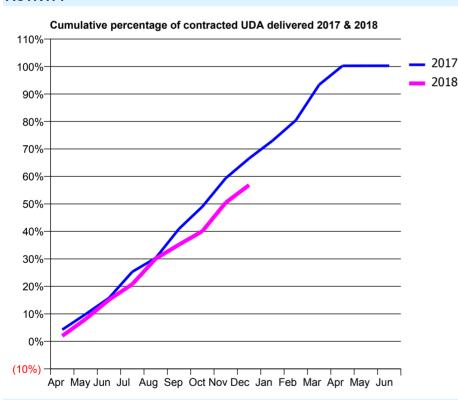
17/18 Contracted general activity (UDA)	7,275
Carry forward general activity (UDA)	-19
17/18 Contracted orthodontic activity (UOA)	0
Carry forward orthodontic activity (UOA)	0
Baseline contract value	£191.390.63

ACCESS*





ACTIVITY



Adjusted Scheduled Activity (UDA)				
Month	2017	2018		
April	310	145		
May	719	589		
June	1,148	1,101		
July	1,843	1,514		
August	2,206	2,188		
September	2,979	2,561		
October	3,568	2,916		
November	4,319	3,674		
December	4,842	4,137		
January	5,310			
February	5,849			
March	6,793			
April	7,291			
May	7,294			
June	7,294			

4071211						
	Quantity	Base Number	Contract	AT	Region	England
% of FP17s for the same patient ID Re-attending within 3 months - Children	11	382	2.9%	11.7%	11.5%	12.0%
% of FP17s for the same patient ID Re-attending within 3 months - Adults	110	1,986	5.5%	16.5%	15.8%	15.9%
% of FP17s for the same patient ID Re-attending between 3 & 9 months - Children	278	382	72.8%	55.4%	60.5%	58.0%
% of FP17s for the same patient ID Re-attending between 3 & 9 months - Adults	1,534	1,986	77.2%	48.6%	51.8%	50.5%
% of FP17s for Band 1 Urgent Courses	78	2,230	3.5%	10.6%	9.5%	9.0%
% of FP17s Relating to Free Repair or Replacements	5	2,230	0.2%	0.6%	0.7%	0.8%
% of FP17s Relating to Continuations	0	2,230	0.0%	0.8%	1.0%	1.1%
% of Patients satisfied with the dentistry they have received	2	2	N/A	90.9%	92.1%	91.5%
% of Patients satisfied with the time they had to wait for an appointment	1	2	N/A	87.9%	88.3%	87.9%

^{*} This is based on patients treated on this contract for their most recent course of treatment.
Figures in italics indicate the base number of FP17s or Patient Questionnaire responses are less than 100. N/A is shown where the base number of responses is less than 10 during the period. % is calculated as Quantity/Base number*100



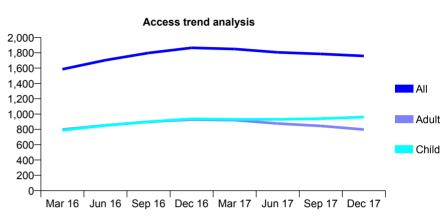
Q67 - Vital Signs At a Glance Contract Report for 819565/0001 - December 2017

Name or company name	MR MN SOUTHON
Contract type name	GDS Contract
Purpose of contract	General and Orthodontic
Contract start date	06/09/2012
Contract end date	

17/18 Contracted general activity (UDA)	4,583
Carry forward general activity (UDA)	0
17/18 Contracted orthodontic activity (UOA)	0
Carry forward orthodontic activity (UOA)	0
Baseline contract value	£113,955.03

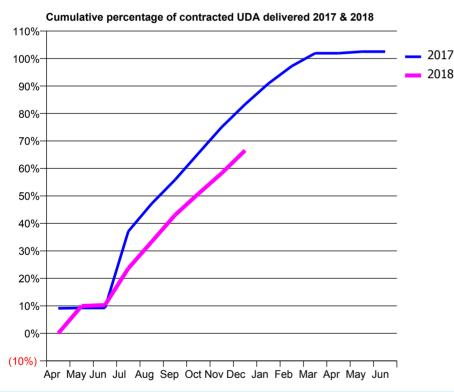
ACCESS*





2017

ACTIVITY



Adjusted Scheduled Act	ivity (UDA)
2017	2018
413	0
418	457
418	473
1,680	1,083
2,137	1,527
2,529	1,972
2,966	2,328
3,398	2,670
3,773	3,050
4,116	
4,402	_
4,614	
4,614	
4,641	
4,641	
	2017 413 418 418 418 1,680 2,137 2,529 2,966 3,398 3,773 4,116 4,402 4,614 4,614 4,641

40712111						
	Quantity	Base Number	Contract	AT	Region	England
% of FP17s for the same patient ID Re-attending within 3 months - Children	62	1,082	5.7%	11.7%	11.5%	12.0%
% of FP17s for the same patient ID Re-attending within 3 months - Adults	55	647	8.5%	16.5%	15.8%	15.9%
% of FP17s for the same patient ID Re-attending between 3 & 9 months - Children	574	1,082	53.0%	55.4%	60.5%	58.0%
% of FP17s for the same patient ID Re-attending between 3 & 9 months - Adults	382	647	59.0%	48.6%	51.8%	50.5%
% of FP17s for Band 1 Urgent Courses	40	1,711	2.3%	10.6%	9.5%	9.0%
% of FP17s Relating to Free Repair or Replacements	0	1,711	0.0%	0.6%	0.7%	0.8%
% of FP17s Relating to Continuations	32	1,711	1.9%	0.8%	1.0%	1.1%
% of Patients satisfied with the dentistry they have received	0	0	N/A	90.9%	92.1%	91.5%
% of Patients satisfied with the time they had to wait for an appointment	0	0	N/A	87.9%	88.3%	87.9%



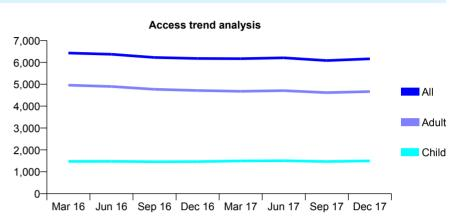
Q67 - Vital Signs At a Glance Contract Report for 820008/0001 - December 2017

Name or company name	MR PW MAUTHE
Contract type name	GDS Contract
Purpose of contract	General
Contract start date	01/04/2006
Contract end date	

17/18 Contracted general activity (UDA)	17,666
Carry forward general activity (UDA)	0
17/18 Contracted orthodontic activity (UOA)	0
Carry forward orthodontic activity (UOA)	0
Baseline contract value	£436,864.78

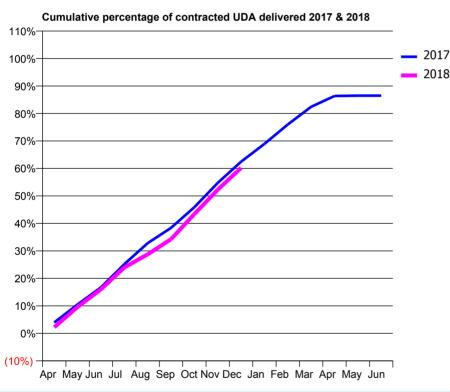
ACCESS*





2017

ACTIVITY



Adjusted Scheduled Activity (UDA)				
Month	2017	2018		
April	703	393		
May	1,857	1,698		
June	2,954	2,830		
July	4,449	4,234		
August	5,799	5,079		
September	6,780	6,049		
October	8,110	7,668		
November	9,671	9,231		
December	11,033	10,633		
January	12,176			
February	13,425			
March	14,559			
April	15,254			
May	15,278			
June	15,278			

40 /12/1						
	Quantity	Base Number	Contract	AT	Region	England
% of FP17s for the same patient ID Re-attending within 3 months - Children	70	1,437	4.9%	11.7%	11.5%	12.0%
% of FP17s for the same patient ID Re-attending within 3 months - Adults	677	4,308	15.7%	16.5%	15.8%	15.9%
% of FP17s for the same patient ID Re-attending between 3 & 9 months - Children	677	1,437	47.1%	55.4%	60.5%	58.0%
% of FP17s for the same patient ID Re-attending between 3 & 9 months - Adults	1,757	4,308	40.8%	48.6%	51.8%	50.5%
% of FP17s for Band 1 Urgent Courses	548	5,127	10.7%	10.6%	9.5%	9.0%
% of FP17s Relating to Free Repair or Replacements	42	5,127	0.8%	0.6%	0.7%	0.8%
% of FP17s Relating to Continuations	61	5,127	1.2%	0.8%	1.0%	1.1%
% of Patients satisfied with the dentistry they have received	21	23	91.3%	90.9%	92.1%	91.5%
% of Patients satisfied with the time they had to wait for an appointment	20	23	87.0%	87.9%	88.3%	87.9%

^{*} This is based on patients treated on this contract for their most recent course of treatment.
Figures in italics indicate the base number of FP17s or Patient Questionnaire responses are less than 100. N/A is shown where the base number of responses is less than 10 during the period. % is calculated as Quantity/Base number*100



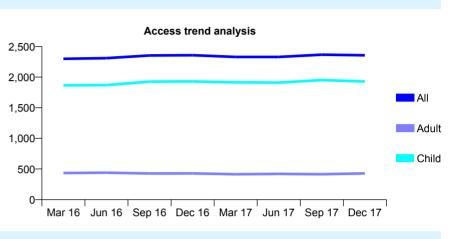
Q67 - Vital Signs At a Glance Contract Report for 822671/0001 - December 2017

Name or company name	The Stradbrook Dental Centre
Contract type name	GDS Contract
Purpose of contract	General
Contract start date	01/04/2006
Contract end date	

17/18 Contracted general activity (UDA)	4,900
Carry forward general activity (UDA)	-98
17/18 Contracted orthodontic activity (UOA)	0
Carry forward orthodontic activity (UOA)	0
Baseline contract value	£121,172.73

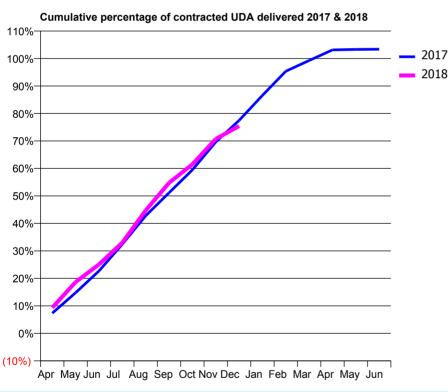
ACCESS*





2017

ACTIVITY



Adjusted Scheduled Activity (UDA)				
Month	2017	2018		
April	359	459		
May	725	915		
June	1,113	1,229		
July	1,589	1,618		
August	2,096	2,192		
September	2,505	2,684		
October	2,914	3,014		
November	3,411	3,465		
December	3,796	3,695		
January	4,242			
February	4,673			
March	4,864			
April	5,053			
May	5,062			
June	5,065			

40712111						
	Quantity	Base Number	Contract	AT	Region	England
% of FP17s for the same patient ID Re-attending within 3 months - Children	154	2,164	7.1%	11.7%	11.5%	12.0%
% of FP17s for the same patient ID Re-attending within 3 months - Adults	42	242	17.4%	16.5%	15.8%	15.9%
% of FP17s for the same patient ID Re-attending between 3 & 9 months - Children	1,196	2,164	55.3%	55.4%	60.5%	58.0%
% of FP17s for the same patient ID Re-attending between 3 & 9 months - Adults	121	242	50.0%	48.6%	51.8%	50.5%
% of FP17s for Band 1 Urgent Courses	108	2,286	4.7%	10.6%	9.5%	9.0%
% of FP17s Relating to Free Repair or Replacements	0	2,286	0.0%	0.6%	0.7%	0.8%
% of FP17s Relating to Continuations	2	2,286	0.1%	0.8%	1.0%	1.1%
% of Patients satisfied with the dentistry they have received	4	4	N/A	90.9%	92.1%	91.5%
% of Patients satisfied with the time they had to wait for an appointment	4	4	N/A	87.9%	88.3%	87.9%

^{*} This is based on patients treated on this contract for their most recent course of treatment.
Figures in italics indicate the base number of FP17s or Patient Questionnaire responses are less than 100. N/A is shown where the base number of responses is less than 10 during the period. % is calculated as Quantity/Base number*100



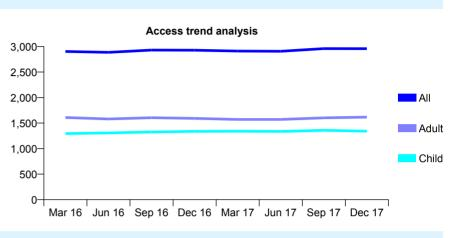
Q67 - Vital Signs At a Glance Contract Report for 828963/0001 - December 2017

Name or company name	MR SM PEARCE
Contract type name	GDS Contract
Purpose of contract	General
Contract start date	01/04/2006
Contract end date	

17/18 Contracted general activity (UDA)	4,413
Carry forward general activity (UDA)	-1
17/18 Contracted orthodontic activity (UOA)	0
Carry forward orthodontic activity (UOA)	0
Baseline contract value	£109,129.66

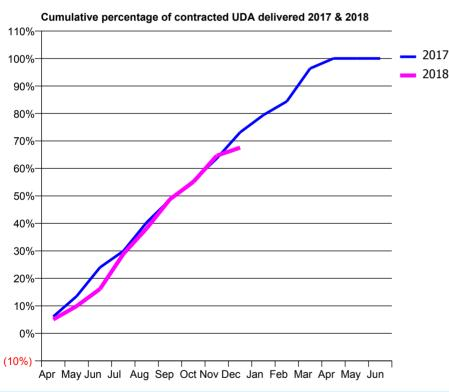
ACCESS*





2017

ACTIVITY



	Adjusted Scheduled Activity (UDA)			
Month	2017	2018		
April	269	223		
May	596	437		
June	1,058	713		
July	1,321	1,274		
August	1,781	1,686		
September	2,147	2,154		
October	2,448	2,432		
November	2,807	2,853		
December	3,227	2,982		
January	3,505			
February	3,724			
March	4,253			
April	4,413			
May	4,413			
June	4,413			

COALITI						
	Quantity	Base Number	Contract	AT	Region	England
% of FP17s for the same patient ID Re-attending within 3 months - Children	58	1,173	4.9%	11.7%	11.5%	12.0%
% of FP17s for the same patient ID Re-attending within 3 months - Adults	39	1,161	3.4%	16.5%	15.8%	15.9%
% of FP17s for the same patient ID Re-attending between 3 & 9 months - Children	584	1,173	49.8%	55.4%	60.5%	58.0%
% of FP17s for the same patient ID Re-attending between 3 & 9 months - Adults	475	1,161	40.9%	48.6%	51.8%	50.5%
% of FP17s for Band 1 Urgent Courses	4	2,212	0.2%	10.6%	9.5%	9.0%
% of FP17s Relating to Free Repair or Replacements	0	2,212	0.0%	0.6%	0.7%	0.8%
% of FP17s Relating to Continuations	13	2,212	0.6%	0.8%	1.0%	1.1%
% of Patients satisfied with the dentistry they have received	8	8	N/A	90.9%	92.1%	91.5%
% of Patients satisfied with the time they had to wait for an appointment	7	8	N/A	87.9%	88.3%	87.9%

^{*} This is based on patients treated on this contract for their most recent course of treatment.
Figures in italics indicate the base number of FP17s or Patient Questionnaire responses are less than 100. N/A is shown where the base number of responses is less than 10 during the period. % is calculated as Quantity/Base number*100



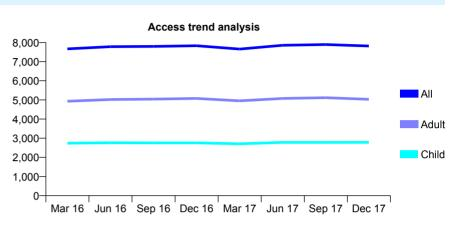
Q67 - Vital Signs At a Glance Contract Report for 829285/0003 - December 2017

Name or company name	MRS CO ADELOYE
Contract type name	GDS Contract
Purpose of contract	General
Contract start date	08/12/2006
Contract end date	_

17/18 Contracted general activity (UDA)	21,200
Carry forward general activity (UDA)	-280
17/18 Contracted orthodontic activity (UOA)	0
Carry forward orthodontic activity (UOA)	0
Baseline contract value	£520.839.15

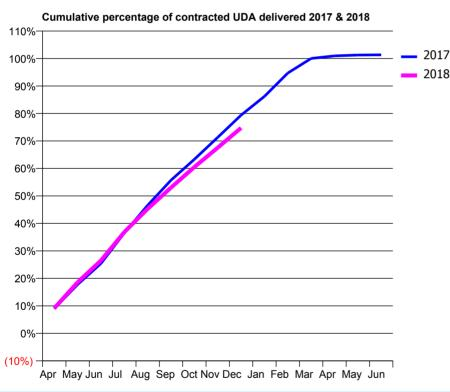
ACCESS*





2017

ACTIVITY



	Adjusted Scheduled Ad	tivity (UDA)
Month	2017	2018
April	1,899	1,935
May	3,768	3,940
June	5,387	5,621
July	7,739	7,813
August	9,880	9,605
September	11,816	11,244
October	13,426	12,828
November	15,120	14,320
December	16,832	15,848
January	18,277	
February	20,077	_
March	21,204	
April	21,398	
May	21,465	
June	21,480	

Q0/12/11						
	Quantity	Base Number	Contract	AT	Region	England
% of FP17s for the same patient ID Re-attending within 3 months - Children	147	2,354	6.2%	11.7%	11.5%	12.0%
% of FP17s for the same patient ID Re-attending within 3 months - Adults	606	4,283	14.1%	16.5%	15.8%	15.9%
% of FP17s for the same patient ID Re-attending between 3 & 9 months - Children	916	2,354	38.9%	55.4%	60.5%	58.0%
% of FP17s for the same patient ID Re-attending between 3 & 9 months - Adults	1,554	4,283	36.3%	48.6%	51.8%	50.5%
% of FP17s for Band 1 Urgent Courses	581	6,439	9.0%	10.6%	9.5%	9.0%
% of FP17s Relating to Free Repair or Replacements	92	6,439	1.4%	0.6%	0.7%	0.8%
% of FP17s Relating to Continuations	23	6,439	0.4%	0.8%	1.0%	1.1%
% of Patients satisfied with the dentistry they have received	9	9	N/A	90.9%	92.1%	91.5%
% of Patients satisfied with the time they had to wait for an appointment	8	9	N/A	87.9%	88.3%	87.9%



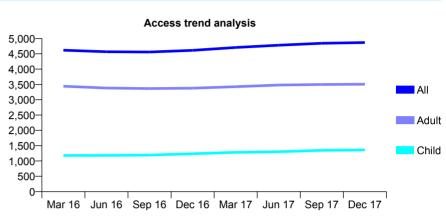
Q67 - Vital Signs At a Glance Contract Report for 829285/0004 - December 2017

Name or company name	MRS CO ADELOYE
Contract type name	GDS Contract
Purpose of contract	General
Contract start date	02/07/2007
Contract end date	

17/18 Contracted general activity (UDA)	16,500
Carry forward general activity (UDA)	546
17/18 Contracted orthodontic activity (UOA)	0
Carry forward orthodontic activity (UOA)	0
Baseline contract value	£358,155.65

ACCESS*

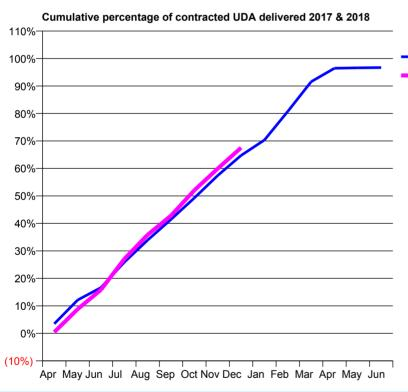




2017

2018

ACTIVITY



Adjusted Scheduled Activity (U			
Month	2017	2018	
April	575	73	
May	2,002	1,452	
June	2,749	2,616	
July	4,269	4,465	
August	5,599	5,920	
September	6,842	7,068	
October	8,129	8,590	
November	9,477	9,891	
December	10,679	11,147	
January	11,604		
February	13,323		
March	15,105		
April	15,915		
May	15,939		
June	15,954		

4071211						
	Quantity	Base Number	Contract	AT	Region	England
% of FP17s for the same patient ID Re-attending within 3 months - Children	94	1,206	7.8%	11.7%	11.5%	12.0%
% of FP17s for the same patient ID Re-attending within 3 months - Adults	590	3,434	17.2%	16.5%	15.8%	15.9%
% of FP17s for the same patient ID Re-attending between 3 & 9 months - Children	562	1,206	46.6%	55.4%	60.5%	58.0%
% of FP17s for the same patient ID Re-attending between 3 & 9 months - Adults	1,333	3,434	38.8%	48.6%	51.8%	50.5%
% of FP17s for Band 1 Urgent Courses	555	4,313	12.9%	10.6%	9.5%	9.0%
% of FP17s Relating to Free Repair or Replacements	37	4,313	0.9%	0.6%	0.7%	0.8%
% of FP17s Relating to Continuations	38	4,313	0.9%	0.8%	1.0%	1.1%
% of Patients satisfied with the dentistry they have received	4	5	N/A	90.9%	92.1%	91.5%
% of Patients satisfied with the time they had to wait for an appointment	4	5	N/A	87.9%	88.3%	87.9%

^{*} This is based on patients treated on this contract for their most recent course of treatment.
Figures in italics indicate the base number of FP17s or Patient Questionnaire responses are less than 100. N/A is shown where the base number of responses is less than 10 during the period. % is calculated as Quantity/Base number*100



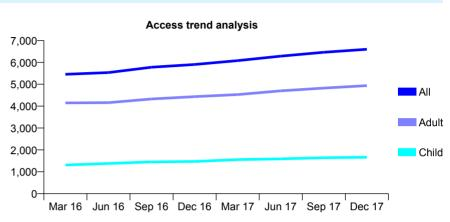
Q67 - Vital Signs At a Glance Contract Report for 829285/0005 - December 2017

Name or company name	MRS CO ADELOYE
Contract type name	GDS Contract
Purpose of contract	General
Contract start date	01/06/2008
Contract end date	

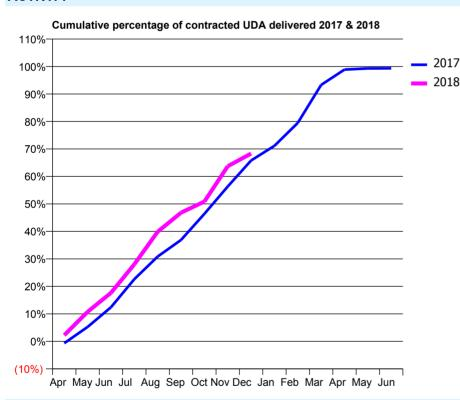
17/18 Contracted general activity (UDA)	18,000
Carry forward general activity (UDA)	118
17/18 Contracted orthodontic activity (UOA)	0
Carry forward orthodontic activity (UOA)	0
Baseline contract value	£432,406.49

ACCESS*





ACTIVITY



	Adjusted Scheduled Ac	tivity (UDA)
Month	2017	2018
April	-124	406
May	944	1,938
June	2,233	3,178
July	4,074	5,048
August	5,555	7,180
September	6,643	8,428
October	8,348	9,155
November	10,142	11,468
December	11,845	12,298
January	12,807	
February	14,306	
March	16,792	
April	17,797	
May	17,874	
June	17,882	

40712111						
	Quantity	Base Number	Contract	AT	Region	England
% of FP17s for the same patient ID Re-attending within 3 months - Children	109	1,456	7.5%	11.7%	11.5%	12.0%
% of FP17s for the same patient ID Re-attending within 3 months - Adults	711	4,381	16.2%	16.5%	15.8%	15.9%
% of FP17s for the same patient ID Re-attending between 3 & 9 months - Children	662	1,456	45.5%	55.4%	60.5%	58.0%
% of FP17s for the same patient ID Re-attending between 3 & 9 months - Adults	1,573	4,381	35.9%	48.6%	51.8%	50.5%
% of FP17s for Band 1 Urgent Courses	556	5,434	10.2%	10.6%	9.5%	9.0%
% of FP17s Relating to Free Repair or Replacements	140	5,434	2.6%	0.6%	0.7%	0.8%
% of FP17s Relating to Continuations	85	5,434	1.6%	0.8%	1.0%	1.1%
% of Patients satisfied with the dentistry they have received	18	18	100.0%	90.9%	92.1%	91.5%
% of Patients satisfied with the time they had to wait for an appointment	14	18	77.8%	87.9%	88.3%	87.9%

^{*} This is based on patients treated on this contract for their most recent course of treatment.
Figures in italics indicate the base number of FP17s or Patient Questionnaire responses are less than 100. N/A is shown where the base number of responses is less than 10 during the period. % is calculated as Quantity/Base number*100

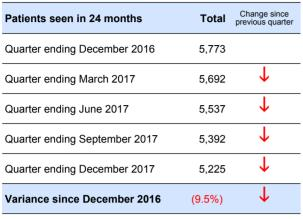


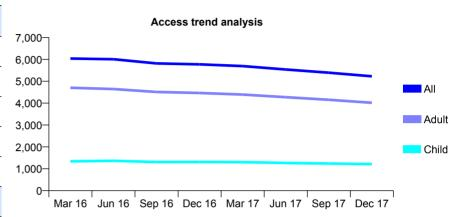
Q67 - Vital Signs At a Glance Contract Report for 844292/0001 - December 2017

Name or company name	Mr Vikas Patel
Contract type name	GDS Contract
Purpose of contract	General
Contract start date	01/04/2006
Contract end date	_

17/18 Contracted general activity (UDA)	15,454
Carry forward general activity (UDA)	308
17/18 Contracted orthodontic activity (UOA)	0
Carry forward orthodontic activity (UOA)	0
Baseline contract value	£386,357.13

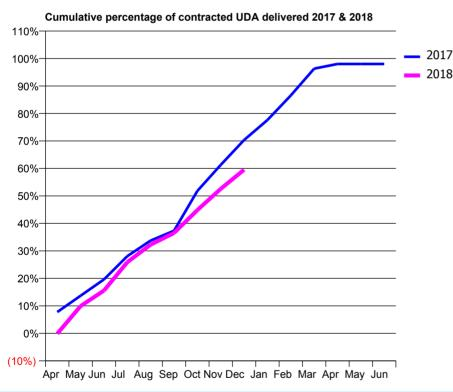
ACCESS*





2017

ACTIVITY



	Adjusted Scheduled Acti	vity (UDA)
Month	2017	2018
April	1,197	-19
May	2,117	1,534
June	3,034	2,406
July	4,340	4,004
August	5,217	4,989
September	5,770	5,641
October	8,008	6,933
November	9,470	8,125
December	10,870	9,202
January	11,994	
February	13,374	_
March	14,884	
April	15,145	
May	15,146	
June	15,146	

40712111						
	Quantity	Base Number	Contract	AT	Region	England
% of FP17s for the same patient ID Re-attending within 3 months - Children	106	1,261	8.4%	11.7%	11.5%	12.0%
% of FP17s for the same patient ID Re-attending within 3 months - Adults	515	3,801	13.5%	16.5%	15.8%	15.9%
% of FP17s for the same patient ID Re-attending between 3 & 9 months - Children	688	1,261	54.6%	55.4%	60.5%	58.0%
% of FP17s for the same patient ID Re-attending between 3 & 9 months - Adults	1,957	3,801	51.5%	48.6%	51.8%	50.5%
% of FP17s for Band 1 Urgent Courses	469	4,938	9.5%	10.6%	9.5%	9.0%
% of FP17s Relating to Free Repair or Replacements	46	4,938	0.9%	0.6%	0.7%	0.8%
% of FP17s Relating to Continuations	16	4,938	0.3%	0.8%	1.0%	1.1%
% of Patients satisfied with the dentistry they have received	7	9	N/A	90.9%	92.1%	91.5%
% of Patients satisfied with the time they had to wait for an appointment	7	9	N/A	87.9%	88.3%	87.9%



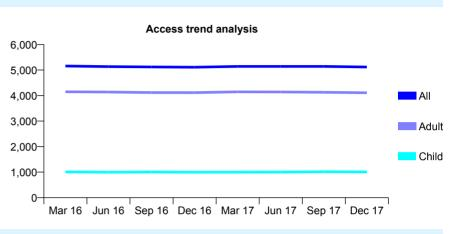
Q67 - Vital Signs At a Glance Contract Report for 847259/0001 - December 2017

Name or company name	MR GT HAMILL
Contract type name	GDS Contract
Purpose of contract	General
Contract start date	01/04/2006
Contract end date	

17/18 Contracted general activity (UDA)	18,773
Carry forward general activity (UDA)	427
17/18 Contracted orthodontic activity (UOA)	0
Carry forward orthodontic activity (UOA)	0
Baseline contract value	£422,000.77

ACCESS*

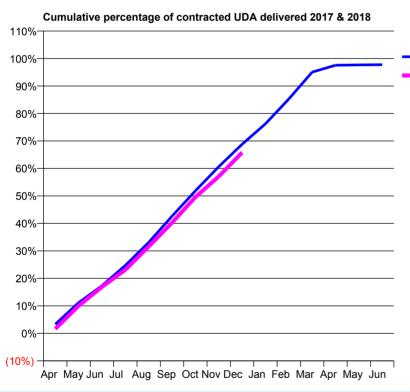




2017

2018

ACTIVITY



	Adjusted Scheduled Act	ivity (UDA)
Month	2017	2018
April	621	306
May	2,093	1,884
June	3,257	3,173
July	4,639	4,343
August	6,211	5,931
September	8,003	7,558
October	9,731	9,304
November	11,382	10,717
December	12,913	12,352
January	14,311	
February	16,004	
March	17,844	
April	18,310	
May	18,335	
June	18,346	

COALITI						
	Quantity	Base Number	Contract	AT	Region	England
% of FP17s for the same patient ID Re-attending within 3 months - Children	79	1,296	6.1%	11.7%	11.5%	12.0%
% of FP17s for the same patient ID Re-attending within 3 months - Adults	698	4,972	14.0%	16.5%	15.8%	15.9%
% of FP17s for the same patient ID Re-attending between 3 & 9 months - Children	942	1,296	72.7%	55.4%	60.5%	58.0%
% of FP17s for the same patient ID Re-attending between 3 & 9 months - Adults	3,100	4,972	62.3%	48.6%	51.8%	50.5%
% of FP17s for Band 1 Urgent Courses	237	6,056	3.9%	10.6%	9.5%	9.0%
% of FP17s Relating to Free Repair or Replacements	117	6,056	1.9%	0.6%	0.7%	0.8%
% of FP17s Relating to Continuations	133	6,056	2.2%	0.8%	1.0%	1.1%
% of Patients satisfied with the dentistry they have received	14	14	100.0%	90.9%	92.1%	91.5%
% of Patients satisfied with the time they had to wait for an appointment	14	14	100.0%	87.9%	88.3%	87.9%

^{*} This is based on patients treated on this contract for their most recent course of treatment.
Figures in italics indicate the base number of FP17s or Patient Questionnaire responses are less than 100. N/A is shown where the base number of responses is less than 10 during the period. % is calculated as Quantity/Base number*100



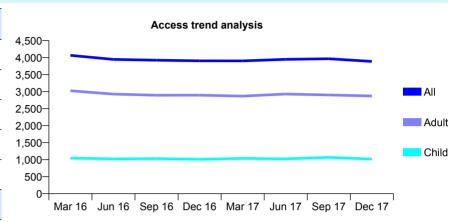
Q67 - Vital Signs At a Glance Contract Report for 848220/0001 - December 2017

Name or company name	MS M RAMZANI
Contract type name	GDS Contract
Purpose of contract	General
Contract start date	01/04/2006
Contract end date	

17/18 Contracted general activity (UDA)	17,760
Carry forward general activity (UDA)	287
17/18 Contracted orthodontic activity (UOA)	0
Carry forward orthodontic activity (UOA)	0
Baseline contract value	£444,003.62

ACCESS*

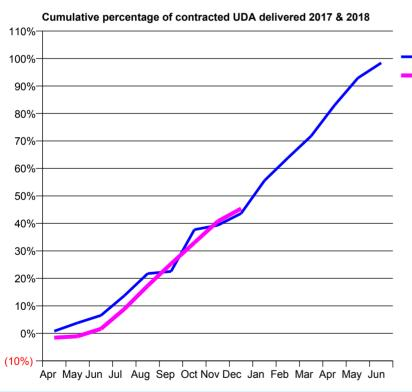




2017

2018

ACTIVITY



	Adjusted Scheduled Act	ivity (UDA)
Month	2017	2018
April	145	-284
May	679	-193
June	1,163	295
July	2,435	1,571
August	3,865	3,076
September	4,003	4,497
October	6,701	5,859
November	6,984	7,234
December	7,747	8,062
January	9,869	
February	11,333	_
March	12,750	
April	14,731	
May	16,495	
June	17,472	

	Quantity	Base Number	Contract	AT	Region	England
% of FP17s for the same patient ID Re-attending within 3 months - Children	150	1,177	12.7%	11.7%	11.5%	12.0%
% of FP17s for the same patient ID Re-attending within 3 months - Adults	461	2,876	16.0%	16.5%	15.8%	15.9%
% of FP17s for the same patient ID Re-attending between 3 & 9 months - Children	549	1,177	46.6%	55.4%	60.5%	58.0%
% of FP17s for the same patient ID Re-attending between 3 & 9 months - Adults	1,194	2,876	41.5%	48.6%	51.8%	50.5%
% of FP17s for Band 1 Urgent Courses	281	2,899	9.7%	10.6%	9.5%	9.0%
% of FP17s Relating to Free Repair or Replacements	58	2,899	2.0%	0.6%	0.7%	0.8%
% of FP17s Relating to Continuations	22	2,899	0.8%	0.8%	1.0%	1.1%
% of Patients satisfied with the dentistry they have received	14	17	82.4%	90.9%	92.1%	91.5%
% of Patients satisfied with the time they had to wait for an appointment	14	17	82.4%	87.9%	88.3%	87.9%



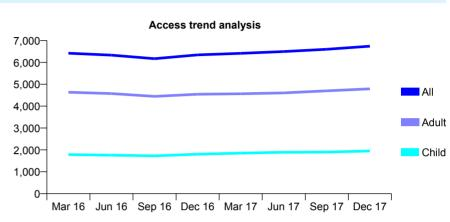
Q67 - Vital Signs At a Glance Contract Report for 855405/0001 - December 2017

Name or company name	MR M VAHID
Contract type name	GDS Contract
Purpose of contract	General
Contract start date	01/02/2007
Contract end date	

17/18 Contracted general activity (UDA)	17,664
Carry forward general activity (UDA)	0
17/18 Contracted orthodontic activity (UOA)	0
Carry forward orthodontic activity (UOA)	0
Baseline contract value	£436,857.73

ACCESS*

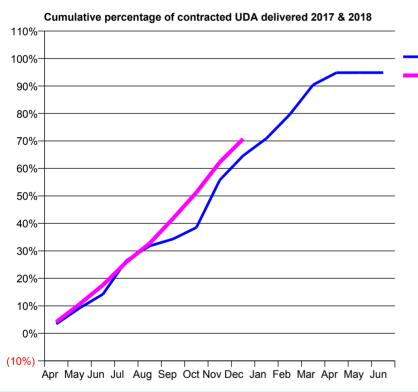




2017

2018

ACTIVITY



Adjusted Scheduled Ad	tivity (UDA)
2017	2018
602	727
1,625	1,878
2,520	3,107
4,679	4,582
5,620	5,784
6,062	7,381
6,799	9,054
9,847	10,996
11,416	12,488
12,529	
14,068	
15,975	
16,751	
16,754	
16,755	
	2017 602 1,625 2,520 4,679 5,620 6,062 6,799 9,847 11,416 12,529 14,068 15,975 16,751 16,754

	Quantity	Base Number	Contract	AT	Region	England
% of FP17s for the same patient ID Re-attending within 3 months - Children	125	2,055	6.1%	11.7%	11.5%	12.0%
% of FP17s for the same patient ID Re-attending within 3 months - Adults	754	5,239	14.4%	16.5%	15.8%	15.9%
% of FP17s for the same patient ID Re-attending between 3 & 9 months - Children	1,231	2,055	59.9%	55.4%	60.5%	58.0%
% of FP17s for the same patient ID Re-attending between 3 & 9 months - Adults	2,878	5,239	54.9%	48.6%	51.8%	50.5%
% of FP17s for Band 1 Urgent Courses	889	6,924	12.8%	10.6%	9.5%	9.0%
% of FP17s Relating to Free Repair or Replacements	0	6,924	0.0%	0.6%	0.7%	0.8%
% of FP17s Relating to Continuations	5	6,924	0.1%	0.8%	1.0%	1.1%
% of Patients satisfied with the dentistry they have received	15	15	100.0%	90.9%	92.1%	91.5%
% of Patients satisfied with the time they had to wait for an appointment	15	15	100.0%	87.9%	88.3%	87.9%



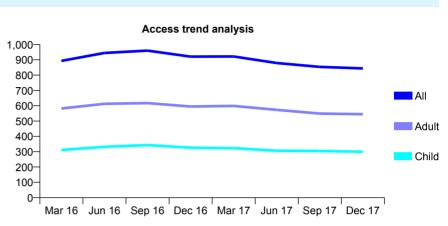
Q67 - Vital Signs At a Glance Contract Report for 859745/0001 - December 2017

Name or company name	MRS TO ILORI
Contract type name	GDS Contract
Purpose of contract	General
Contract start date	13/10/2014
Contract end date	

17/18 Contracted general activity (UDA)	2,003
Carry forward general activity (UDA)	-27
17/18 Contracted orthodontic activity (UOA)	0
Carry forward orthodontic activity (UOA)	0
Baseline contract value	£50,822.90

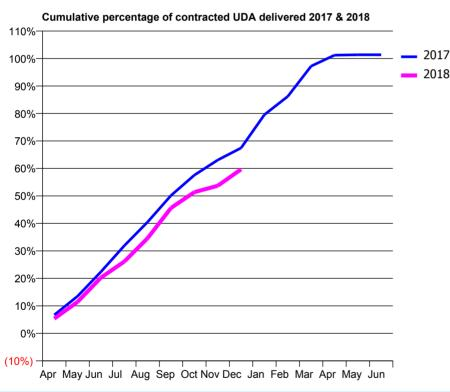
ACCESS*





2017

ACTIVITY



	Adjusted Scheduled Activ	ity (UDA)
Month	2017	2018
April	134	107
May	271	230
June	449	407
July	639	523
August	812	694
September	1,005	914
October	1,153	1,029
November	1,263	1,075
December	1,351	1,196
January	1,594	
February	1,727	
March	1,947	
April	2,027	
May	2,030	
June	2,030	

Q0/12/11						
	Quantity	Base Number	Contract	AT	Region	England
% of FP17s for the same patient ID Re-attending within 3 months - Children	13	255	5.1%	11.7%	11.5%	12.0%
% of FP17s for the same patient ID Re-attending within 3 months - Adults	54	448	12.1%	16.5%	15.8%	15.9%
% of FP17s for the same patient ID Re-attending between 3 & 9 months - Children	49	255	19.2%	55.4%	60.5%	58.0%
% of FP17s for the same patient ID Re-attending between 3 & 9 months - Adults	150	448	33.5%	48.6%	51.8%	50.5%
% of FP17s for Band 1 Urgent Courses	65	678	9.6%	10.6%	9.5%	9.0%
% of FP17s Relating to Free Repair or Replacements	3	678	0.4%	0.6%	0.7%	0.8%
% of FP17s Relating to Continuations	5	678	0.7%	0.8%	1.0%	1.1%
% of Patients satisfied with the dentistry they have received	1	1	N/A	90.9%	92.1%	91.5%
% of Patients satisfied with the time they had to wait for an appointment	1	1	N/A	87.9%	88.3%	87.9%



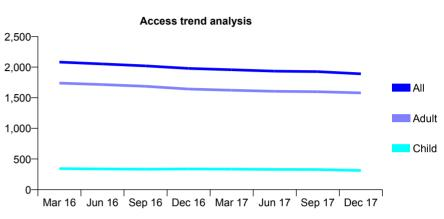
Q67 - Vital Signs At a Glance Contract Report for 912360/0001 - December 2017

Name or company name	MR MP JONES
Contract type name	GDS Contract
Purpose of contract	General
Contract start date	01/04/2006
Contract end date	_

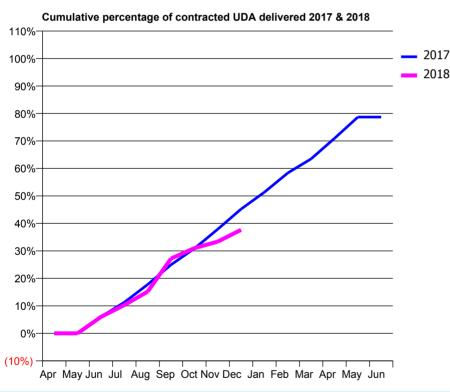
17/18 Contracted general activity (UDA)	6,421
Carry forward general activity (UDA)	0
17/18 Contracted orthodontic activity (UOA)	0
Carry forward orthodontic activity (UOA)	0
Baseline contract value	£144,337.98

ACCESS*





ACTIVITY



Adjusted Scheduled Activity (UDA)		
Month	2017	2018
April	0	0
May	0	0
June	388	386
July	726	661
August	1,141	974
September	1,603	1,748
October	1,981	1,990
November	2,433	2,143
December	2,904	2,420
January	3,297	
February	3,746	
March	4,076	
April	4,555	
May	5,052	
June	5,053	

40712111						
	Quantity	Base Number	Contract	AT	Region	England
% of FP17s for the same patient ID Re-attending within 3 months - Children	8	312	2.6%	11.7%	11.5%	12.0%
% of FP17s for the same patient ID Re-attending within 3 months - Adults	178	1,608	11.1%	16.5%	15.8%	15.9%
% of FP17s for the same patient ID Re-attending between 3 & 9 months - Children	177	312	56.7%	55.4%	60.5%	58.0%
% of FP17s for the same patient ID Re-attending between 3 & 9 months - Adults	1,035	1,608	64.4%	48.6%	51.8%	50.5%
% of FP17s for Band 1 Urgent Courses	12	1,345	0.9%	10.6%	9.5%	9.0%
% of FP17s Relating to Free Repair or Replacements	9	1,345	0.7%	0.6%	0.7%	0.8%
% of FP17s Relating to Continuations	8	1,345	0.6%	0.8%	1.0%	1.1%
% of Patients satisfied with the dentistry they have received	13	13	100.0%	90.9%	92.1%	91.5%
% of Patients satisfied with the time they had to wait for an appointment	12	13	92.3%	87.9%	88.3%	87.9%

^{*} This is based on patients treated on this contract for their most recent course of treatment.
Figures in italics indicate the base number of FP17s or Patient Questionnaire responses are less than 100. N/A is shown where the base number of responses is less than 10 during the period. % is calculated as Quantity/Base number*100



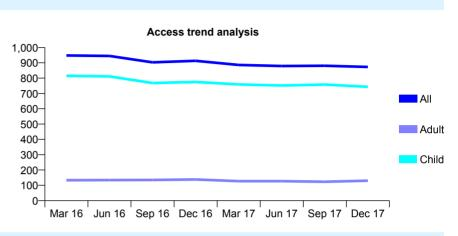
Q67 - Vital Signs At a Glance Contract Report for 913278/0001 - December 2017

Name or company name	MRS LD LUNNESS-BARNES
Contract type name	GDS Contract
Purpose of contract	General
Contract start date	01/04/2006
Contract end date	

17/18 Contracted general activity (UDA)	1,700
Carry forward general activity (UDA)	-34
17/18 Contracted orthodontic activity (UOA)	0
Carry forward orthodontic activity (UOA)	0
Baseline contract value	£42,510.13

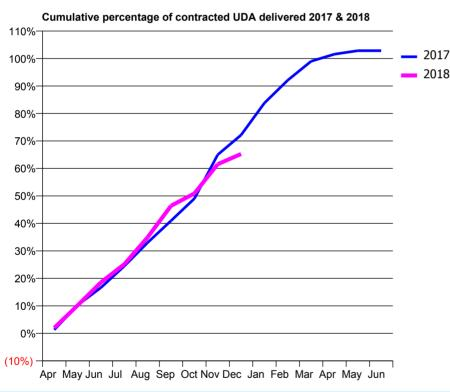
ACCESS*

Patients seen in 24 months	Total	Change since previous quarter
Quarter ending December 2016	913	
Quarter ending March 2017	886	1
Quarter ending June 2017	879	\rightarrow
Quarter ending September 2017	881	\rightarrow
Quarter ending December 2017	873	\rightarrow
Variance since December 2016	(4.4%)	Ţ



2017

ACTIVITY



Adjusted Scheduled Activity (UDA)			
Month	2017	2018	
April	22	34	
May	174	173	
June	283	316	
July	416	427	
August	562	595	
September	697	789	
October	834	865	
November	1,105	1,046	
December	1,227	1,110	
January	1,425		
February	1,566	_	
March	1,683		
April	1,727		
May	1,748		
June	1,748		

Q0/12/1						
	Quantity	Base Number	Contract	AT	Region	England
% of FP17s for the same patient ID Re-attending within 3 months - Children	43	790	5.4%	11.7%	11.5%	12.0%
% of FP17s for the same patient ID Re-attending within 3 months - Adults	7	62	11.3%	16.5%	15.8%	15.9%
% of FP17s for the same patient ID Re-attending between 3 & 9 months - Children	509	790	64.4%	55.4%	60.5%	58.0%
% of FP17s for the same patient ID Re-attending between 3 & 9 months - Adults	35	62	56.5%	48.6%	51.8%	50.5%
% of FP17s for Band 1 Urgent Courses	18	803	2.2%	10.6%	9.5%	9.0%
% of FP17s Relating to Free Repair or Replacements	0	803	0.0%	0.6%	0.7%	0.8%
% of FP17s Relating to Continuations	0	803	0.0%	0.8%	1.0%	1.1%
% of Patients satisfied with the dentistry they have received	0	0	N/A	90.9%	92.1%	91.5%
% of Patients satisfied with the time they had to wait for an appointment	0	0	N/A	87.9%	88.3%	87.9%

^{*} This is based on patients treated on this contract for their most recent course of treatment.
Figures in italics indicate the base number of FP17s or Patient Questionnaire responses are less than 100. N/A is shown where the base number of responses is less than 10 during the period. % is calculated as Quantity/Base number*100



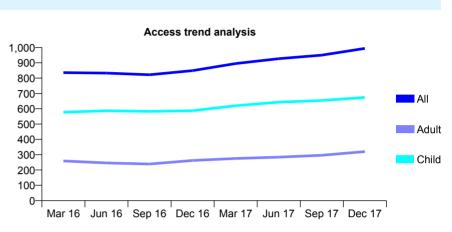
Q67 - Vital Signs At a Glance Contract Report for 913383/0001 - December 2017

Name or company name	MR TJ VAN DIEPEN
Contract type name	GDS Contract
Purpose of contract	General
Contract start date	01/04/2006
Contract end date	

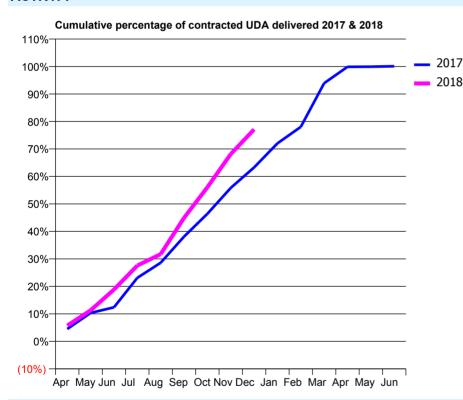
17/18 Contracted general activity (UDA)	2,000
Carry forward general activity (UDA)	-2
17/18 Contracted orthodontic activity (UOA)	0
Carry forward orthodontic activity (UOA)	0
Baseline contract value	£49.458.27

ACCESS*

Patients seen in 24 months	Total	Change since previous quarter
Quarter ending December 2016	849	
Quarter ending March 2017	895	1
Quarter ending June 2017	927	1
Quarter ending September 2017	950	1
Quarter ending December 2017	994	1
Variance since December 2016	17.1%	1



ACTIVITY



	Adjusted Scheduled Activ	ity (UDA)
Month	2017	2018
April	90	115
May	207	226
June	248	377
July	462	551
August	572	634
September	762	899
October	928	1,122
November	1,116	1,363
December	1,265	1,542
January	1,441	
February	1,561	
March	1,879	
April	1,998	
May	1,999	
June	2,002	

Q0/12/1						
	Quantity	Base Number	Contract	AT	Region	England
% of FP17s for the same patient ID Re-attending within 3 months - Children	23	811	2.8%	11.7%	11.5%	12.0%
% of FP17s for the same patient ID Re-attending within 3 months - Adults	33	264	12.5%	16.5%	15.8%	15.9%
% of FP17s for the same patient ID Re-attending between 3 & 9 months - Children	512	811	63.1%	55.4%	60.5%	58.0%
% of FP17s for the same patient ID Re-attending between 3 & 9 months - Adults	150	264	56.8%	48.6%	51.8%	50.5%
% of FP17s for Band 1 Urgent Courses	5	1,010	0.5%	10.6%	9.5%	9.0%
% of FP17s Relating to Free Repair or Replacements	0	1,010	0.0%	0.6%	0.7%	0.8%
% of FP17s Relating to Continuations	2	1,010	0.2%	0.8%	1.0%	1.1%
% of Patients satisfied with the dentistry they have received	0	0	N/A	90.9%	92.1%	91.5%
% of Patients satisfied with the time they had to wait for an appointment	0	0	N/A	87.9%	88.3%	87.9%

^{*} This is based on patients treated on this contract for their most recent course of treatment.
Figures in italics indicate the base number of FP17s or Patient Questionnaire responses are less than 100. N/A is shown where the base number of responses is less than 10 during the period. % is calculated as Quantity/Base number*100



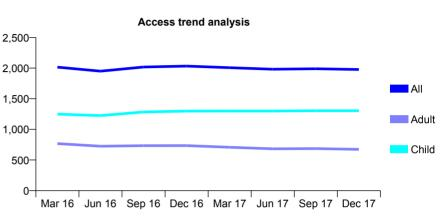
Q67 - Vital Signs At a Glance Contract Report for 913863/0001 - December 2017

Name or company name	MISS SP MEADS
Contract type name	GDS Contract
Purpose of contract	General
Contract start date	01/04/2006
Contract end date	

17/18 Contracted general activity (UDA)	5,213
Carry forward general activity (UDA)	-25
17/18 Contracted orthodontic activity (UOA)	0
Carry forward orthodontic activity (UOA)	0
Baseline contract value	£130,329.57

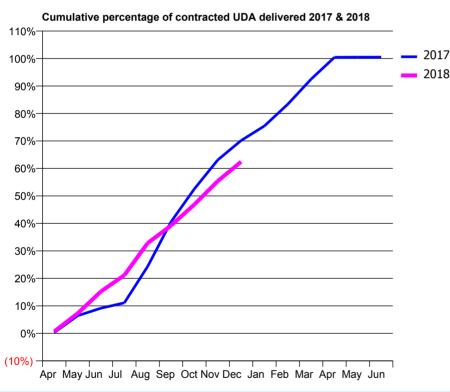
ACCESS*





2017

ACTIVITY



	Adjusted Scheduled Act	ivity (UDA)
Month	2017	2018
April	16	37
May	335	377
June	478	795
July	579	1,103
August	1,270	1,713
September	2,116	2,045
October	2,739	2,444
November	3,289	2,887
December	3,657	3,254
January	3,933	
February	4,345	_
March	4,822	
April	5,235	
May	5,238	
June	5,238	

40712111						
	Quantity	Base Number	Contract	AT	Region	England
% of FP17s for the same patient ID Re-attending within 3 months - Children	156	1,445	10.8%	11.7%	11.5%	12.0%
% of FP17s for the same patient ID Re-attending within 3 months - Adults	151	583	25.9%	16.5%	15.8%	15.9%
% of FP17s for the same patient ID Re-attending between 3 & 9 months - Children	853	1,445	59.0%	55.4%	60.5%	58.0%
% of FP17s for the same patient ID Re-attending between 3 & 9 months - Adults	244	583	41.9%	48.6%	51.8%	50.5%
% of FP17s for Band 1 Urgent Courses	125	1,821	6.9%	10.6%	9.5%	9.0%
% of FP17s Relating to Free Repair or Replacements	0	1,821	0.0%	0.6%	0.7%	0.8%
% of FP17s Relating to Continuations	3	1,821	0.2%	0.8%	1.0%	1.1%
% of Patients satisfied with the dentistry they have received	2	2	N/A	90.9%	92.1%	91.5%
% of Patients satisfied with the time they had to wait for an appointment	2	2	N/A	87.9%	88.3%	87.9%

^{*} This is based on patients treated on this contract for their most recent course of treatment.
Figures in italics indicate the base number of FP17s or Patient Questionnaire responses are less than 100. N/A is shown where the base number of responses is less than 10 during the period. % is calculated as Quantity/Base number*100



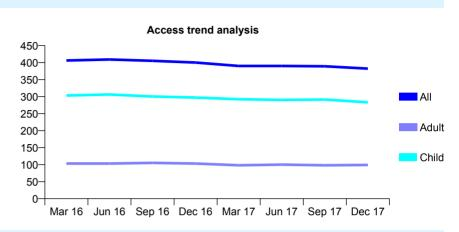
Q67 - Vital Signs At a Glance Contract Report for 914940/0001 - December 2017

Name or company name	MR JL RUPARELIA
Contract type name	GDS Contract
Purpose of contract	General
Contract start date	01/04/2006
Contract end date	_

17/18 Contracted general activity (UDA)	674
Carry forward general activity (UDA)	-4
17/18 Contracted orthodontic activity (UOA)	0
Carry forward orthodontic activity (UOA)	0
Baseline contract value	£16.667.44

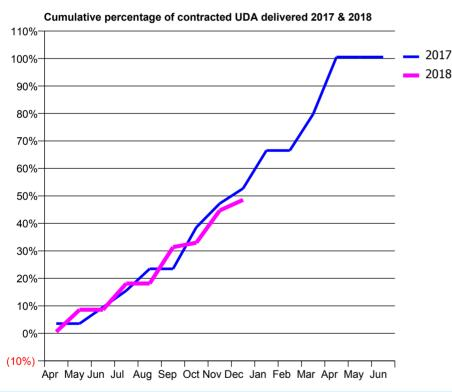
ACCESS*

Patients seen in 24 months	Total	Change since previous quarter
Quarter ending December 2016	400	
Quarter ending March 2017	390	1
Quarter ending June 2017	390	\rightarrow
Quarter ending September 2017	389	\rightarrow
Quarter ending December 2017	382	1
Variance since December 2016	(4.5%)	1



2017

ACTIVITY



	Adjusted Scheduled Acti	vity (UDA)
Month	2017	2018
April	24	4
May	24	58
June	64	58
July	105	122
August	158	122
September	158	211
October	260	222
November	318	301
December	355	327
January	448	
February	448	_
March	538	
April	678	
May	678	
June	678	

QUALITY

Q0/12/1						
	Quantity	Base Number	Contract	AT	Region	England
% of FP17s for the same patient ID Re-attending within 3 months - Children	1	258	0.4%	11.7%	11.5%	12.0%
% of FP17s for the same patient ID Re-attending within 3 months - Adults	0	51	0.0%	16.5%	15.8%	15.9%
% of FP17s for the same patient ID Re-attending between 3 & 9 months - Children	147	258	57.0%	55.4%	60.5%	58.0%
% of FP17s for the same patient ID Re-attending between 3 & 9 months - Adults	20	51	39.2%	48.6%	51.8%	50.5%
% of FP17s for Band 1 Urgent Courses	2	243	0.8%	10.6%	9.5%	9.0%
% of FP17s Relating to Free Repair or Replacements	0	243	0.0%	0.6%	0.7%	0.8%
% of FP17s Relating to Continuations	0	243	0.0%	0.8%	1.0%	1.1%
% of Patients satisfied with the dentistry they have received	0	0	N/A	90.9%	92.1%	91.5%
% of Patients satisfied with the time they had to wait for an appointment	0	0	N/A	87.9%	88.3%	87.9%

* This is based on patients treated on this contract for their most recent course of treatment.
Figures in italics indicate the base number of FP17s or Patient Questionnaire responses are less than 100. N/A is shown where the base number of responses is less than 10 during the period. % is calculated as Quantity/Base number*100

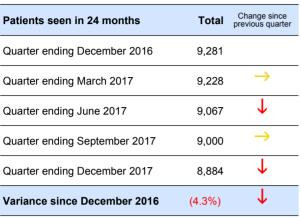


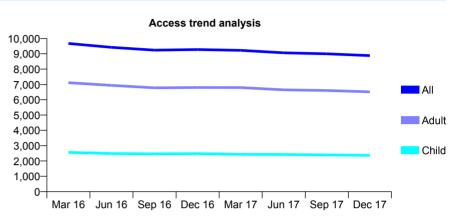
Q67 - Vital Signs At a Glance Contract Report for 915351/0002 - December 2017

Name or company name	MR MD HUGHES
Contract type name	GDS Contract
Purpose of contract	General
Contract start date	01/04/2012
Contract end date	

17/18 Contracted general activity (UDA)	31,257
Carry forward general activity (UDA)	11
17/18 Contracted orthodontic activity (UOA)	0
Carry forward orthodontic activity (UOA)	0
Baseline contract value	£781,452.42

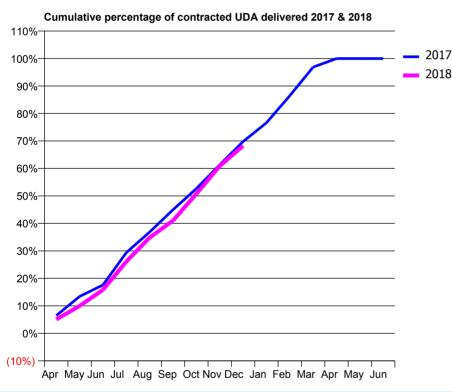
ACCESS*





2017

ACTIVITY



Adjusted Scheduled Ac	tivity (UDA)
2017	2018
2,021	1,580
4,199	3,124
5,501	4,951
9,183	8,168
11,529	10,893
14,060	12,820
16,465	15,868
19,161	19,029
21,813	21,316
23,940	
27,022	
30,274	
31,246	
31,245	
31,245	
	2017 2,021 4,199 5,501 9,183 11,529 14,060 16,465 19,161 21,813 23,940 27,022 30,274 31,246 31,245

40712111						
	Quantity	Base Number	Contract	AT	Region	England
% of FP17s for the same patient ID Re-attending within 3 months - Children	119	2,423	4.9%	11.7%	11.5%	12.0%
% of FP17s for the same patient ID Re-attending within 3 months - Adults	646	6,133	10.5%	16.5%	15.8%	15.9%
% of FP17s for the same patient ID Re-attending between 3 & 9 months - Children	1,330	2,423	54.9%	55.4%	60.5%	58.0%
% of FP17s for the same patient ID Re-attending between 3 & 9 months - Adults	3,013	6,133	49.1%	48.6%	51.8%	50.5%
% of FP17s for Band 1 Urgent Courses	734	8,287	8.9%	10.6%	9.5%	9.0%
% of FP17s Relating to Free Repair or Replacements	50	8,287	0.6%	0.6%	0.7%	0.8%
% of FP17s Relating to Continuations	55	8,287	0.7%	0.8%	1.0%	1.1%
% of Patients satisfied with the dentistry they have received	6	6	N/A	90.9%	92.1%	91.5%
% of Patients satisfied with the time they had to wait for an appointment	6	6	N/A	87.9%	88.3%	87.9%



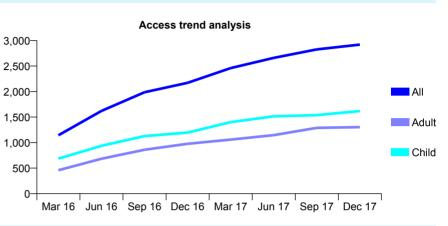
Q67 - Vital Signs At a Glance Contract Report for 915351/0003 - December 2017

Name or company name	MR MD HUGHES
Contract type name	GDS Contract
Purpose of contract	General
Contract start date	01/04/2012
Contract end date	

17/18 Contracted general activity (UDA)	8,700
Carry forward general activity (UDA)	50
17/18 Contracted orthodontic activity (UOA)	0
Carry forward orthodontic activity (UOA)	0
Baseline contract value	£500,629.58

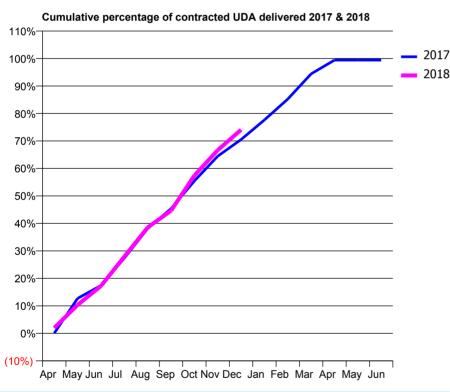
ACCESS*





2017

ACTIVITY



	Adjusted Scheduled Acti	vity (UDA)
Month	2017	2018
April	5	171
May	1,107	901
June	1,517	1,499
July	2,379	2,428
August	3,317	3,353
September	3,946	3,882
October	4,823	4,997
November	5,608	5,799
December	6,133	6,444
January	6,755	
February	7,415	_
March	8,214	
April	8,649	
May	8,649	
June	8,649	

	Quantity	Base Number	Contract	AT	Region	England
% of FP17s for the same patient ID Re-attending within 3 months - Children	6	1,388	0.4%	11.7%	11.5%	12.0%
% of FP17s for the same patient ID Re-attending within 3 months - Adults	7	930	0.8%	16.5%	15.8%	15.9%
% of FP17s for the same patient ID Re-attending between 3 & 9 months - Children	5	1,388	0.4%	55.4%	60.5%	58.0%
% of FP17s for the same patient ID Re-attending between 3 & 9 months - Adults	8	930	0.9%	48.6%	51.8%	50.5%
% of FP17s for Band 1 Urgent Courses	1	2,173	0.0%	10.6%	9.5%	9.0%
% of FP17s Relating to Free Repair or Replacements	4	2,173	0.2%	0.6%	0.7%	0.8%
% of FP17s Relating to Continuations	0	2,173	0.0%	0.8%	1.0%	1.1%
% of Patients satisfied with the dentistry they have received	0	0	N/A	90.9%	92.1%	91.5%
% of Patients satisfied with the time they had to wait for an appointment	0	0	N/A	87.9%	88.3%	87.9%



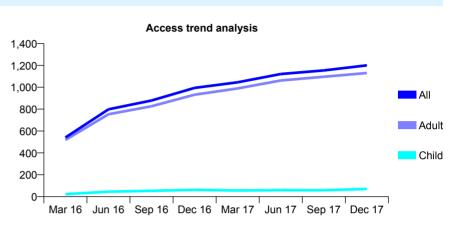
Q67 - Vital Signs At a Glance Contract Report for 915351/0004 - December 2017

Name or company name	MR MD HUGHES
Contract type name	GDS Contract
Purpose of contract	General
Contract start date	01/04/2012
Contract end date	

17/18 Contracted general activity (UDA)	3,354
Carry forward general activity (UDA)	6
17/18 Contracted orthodontic activity (UOA)	0
Carry forward orthodontic activity (UOA)	0
Baseline contract value	£251,215.53

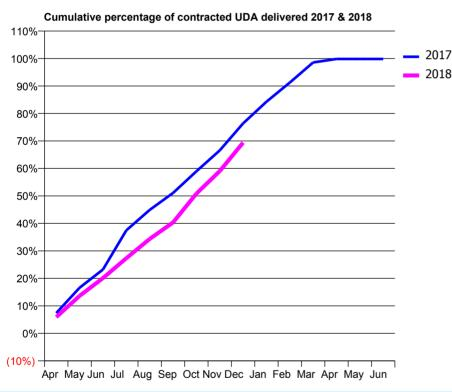
ACCESS*

Patients seen in 24 months	Total	Change since previous quarter
Quarter ending December 2016	994	
Quarter ending March 2017	1,045	1
Quarter ending June 2017	1,121	1
Quarter ending September 2017	1,154	1
Quarter ending December 2017	1,200	1
Variance since December 2016	20.7%	1



2017

ACTIVITY



	Adjusted Scheduled Acti	ivity (UDA)
Month	2017	2018
April	248	198
May	557	458
June	779	674
July	1,257	917
August	1,506	1,152
September	1,713	1,353
October	1,977	1,705
November	2,232	1,980
December	2,562	2,327
January	2,826	
February	3,060	_
March	3,306	
April	3,348	
May	3,348	
June	3,348	

Q0/12/1						
	Quantity	Base Number	Contract	AT	Region	England
% of FP17s for the same patient ID Re-attending within 3 months - Children	0	59	0.0%	11.7%	11.5%	12.0%
% of FP17s for the same patient ID Re-attending within 3 months - Adults	2	738	0.3%	16.5%	15.8%	15.9%
% of FP17s for the same patient ID Re-attending between 3 & 9 months - Children	0	59	0.0%	55.4%	60.5%	58.0%
% of FP17s for the same patient ID Re-attending between 3 & 9 months - Adults	1	738	0.1%	48.6%	51.8%	50.5%
% of FP17s for Band 1 Urgent Courses	0	783	0.0%	10.6%	9.5%	9.0%
% of FP17s Relating to Free Repair or Replacements	0	783	0.0%	0.6%	0.7%	0.8%
% of FP17s Relating to Continuations	0	783	0.0%	0.8%	1.0%	1.1%
% of Patients satisfied with the dentistry they have received	0	0	N/A	90.9%	92.1%	91.5%
% of Patients satisfied with the time they had to wait for an appointment	0	0	N/A	87.9%	88.3%	87.9%

^{*} This is based on patients treated on this contract for their most recent course of treatment.
Figures in italics indicate the base number of FP17s or Patient Questionnaire responses are less than 100. N/A is shown where the base number of responses is less than 10 during the period. % is calculated as Quantity/Base number*100



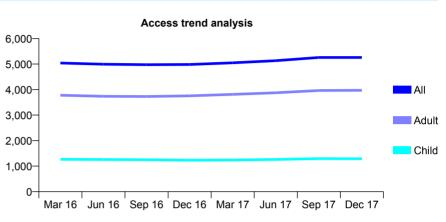
Q67 - Vital Signs At a Glance Contract Report for 915351/0005 - December 2017

Name or company name	Wigmore Dental Practice
Contract type name	GDS Contract
Purpose of contract	General
Contract start date	01/04/2012
Contract end date	

17/18 Contracted general activity (UDA)	15,298
Carry forward general activity (UDA)	199
17/18 Contracted orthodontic activity (UOA)	0
Carry forward orthodontic activity (UOA)	0
Baseline contract value	£382.463.42

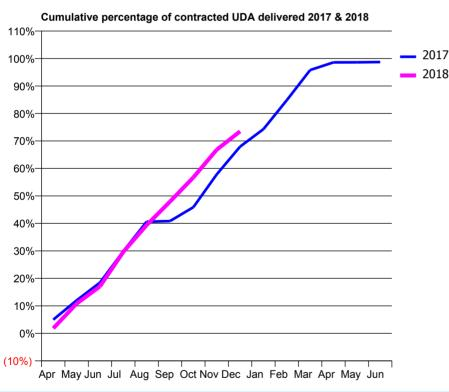
ACCESS*





2017

ACTIVITY



	Adjusted Scheduled Act	ivity (UDA)
Month	2017	2018
April	763	282
May	1,835	1,653
June	2,826	2,617
July	4,572	4,533
August	6,218	6,028
September	6,249	7,335
October	7,022	8,682
November	8,847	10,222
December	10,392	11,244
January	11,365	
February	12,978	
March	14,656	
April	15,082	
May	15,087	
June	15,099	

QUALIT I						
	Quantity	Base Number	Contract	AT	Region	England
% of FP17s for the same patient ID Re-attending within 3 months - Children	96	1,549	6.2%	11.7%	11.5%	12.0%
% of FP17s for the same patient ID Re-attending within 3 months - Adults	495	4,418	11.2%	16.5%	15.8%	15.9%
% of FP17s for the same patient ID Re-attending between 3 & 9 months - Children	924	1,549	59.7%	55.4%	60.5%	58.0%
% of FP17s for the same patient ID Re-attending between 3 & 9 months - Adults	2,589	4,418	58.6%	48.6%	51.8%	50.5%
% of FP17s for Band 1 Urgent Courses	453	5,740	7.9%	10.6%	9.5%	9.0%
% of FP17s Relating to Free Repair or Replacements	6	5,740	0.1%	0.6%	0.7%	0.8%
% of FP17s Relating to Continuations	20	5,740	0.3%	0.8%	1.0%	1.1%
% of Patients satisfied with the dentistry they have received	8	10	80.0%	90.9%	92.1%	91.5%
% of Patients satisfied with the time they had to wait for an appointment	9	10	90.0%	87.9%	88.3%	87.9%

^{*} This is based on patients treated on this contract for their most recent course of treatment.
Figures in italics indicate the base number of FP17s or Patient Questionnaire responses are less than 100. N/A is shown where the base number of responses is less than 10 during the period. % is calculated as Quantity/Base number*100



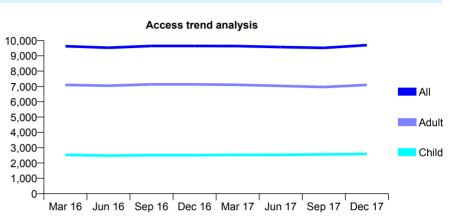
Q67 - Vital Signs At a Glance Contract Report for 915351/0006 - December 2017

Name or company name	Dental Healthcare Practice
Contract type name	GDS Contract
Purpose of contract	General
Contract start date	01/04/2012
Contract end date	

17/18 Contracted general activity (UDA)	31,442
Carry forward general activity (UDA)	0
17/18 Contracted orthodontic activity (UOA)	0
Carry forward orthodontic activity (UOA)	0
Baseline contract value	£911,931.46

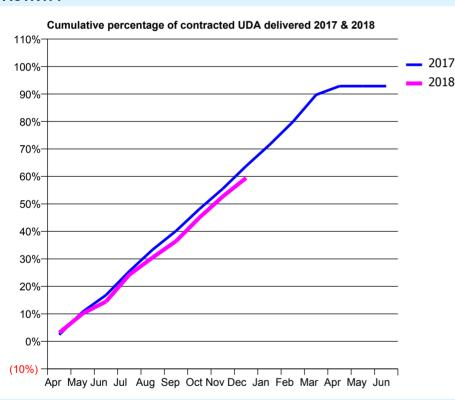
ACCESS*





2017

ACTIVITY



	Adjusted Scheduled Act	tivity (UDA)
Month	2017	2018
April	756	991
May	3,375	3,174
June	5,292	4,551
July	8,022	7,618
August	10,494	9,592
September	12,634	11,466
October	15,134	14,152
November	17,457	16,571
December	20,049	18,688
January	22,475	
February	25,099	_
March	28,203	
April	29,194	
May	29,197	
June	29,197	

Q0/12.1.						
	Quantity	Base Number	Contract	AT	Region	England
% of FP17s for the same patient ID Re-attending within 3 months - Children	166	2,009	8.3%	11.7%	11.5%	12.0%
% of FP17s for the same patient ID Re-attending within 3 months - Adults	667	5,382	12.4%	16.5%	15.8%	15.9%
% of FP17s for the same patient ID Re-attending between 3 & 9 months - Children	751	2,009	37.4%	55.4%	60.5%	58.0%
% of FP17s for the same patient ID Re-attending between 3 & 9 months - Adults	2,176	5,382	40.4%	48.6%	51.8%	50.5%
% of FP17s for Band 1 Urgent Courses	729	7,027	10.4%	10.6%	9.5%	9.0%
% of FP17s Relating to Free Repair or Replacements	32	7,027	0.5%	0.6%	0.7%	0.8%
% of FP17s Relating to Continuations	124	7,027	1.8%	0.8%	1.0%	1.1%
% of Patients satisfied with the dentistry they have received	10	10	100.0%	90.9%	92.1%	91.5%
% of Patients satisfied with the time they had to wait for an appointment	8	10	80.0%	87.9%	88.3%	87.9%



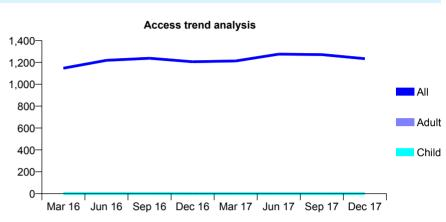
Q67 - Vital Signs At a Glance Contract Report for 921351/0001 - December 2017

Name or company name	MR PK CHOPRA
Contract type name	GDS Contract
Purpose of contract	General
Contract start date	01/04/2006
Contract end date	

17/18 Contracted general activity (UDA)	3,981
Carry forward general activity (UDA)	-50
17/18 Contracted orthodontic activity (UOA)	0
Carry forward orthodontic activity (UOA)	0
Baseline contract value	£113,255.81

ACCESS*

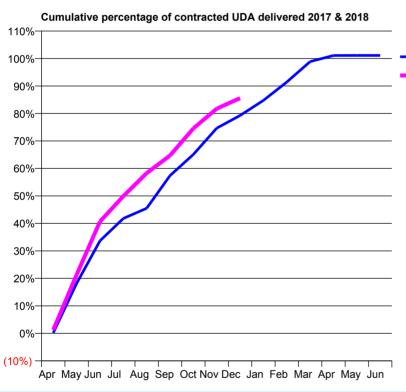




2017

2018

ACTIVITY



Adjusted Scheduled Act	ivity (UDA)
2017	2018
8	50
823	849
1,525	1,620
1,894	1,987
2,062	2,321
2,601	2,576
2,949	2,968
3,383	3,254
3,592	3,407
3,840	
4,142	_
4,480	
4,580	
4,581	
4,581	
	8 823 1,525 1,894 2,062 2,601 2,949 3,383 3,592 3,840 4,142 4,480 4,580 4,581

40712111						
	Quantity	Base Number	Contract	AT	Region	England
% of FP17s for the same patient ID Re-attending within 3 months - Children	0	0	N/A	11.7%	11.5%	12.0%
% of FP17s for the same patient ID Re-attending within 3 months - Adults	74	831	8.9%	16.5%	15.8%	15.9%
% of FP17s for the same patient ID Re-attending between 3 & 9 months - Children	0	0	N/A	55.4%	60.5%	58.0%
% of FP17s for the same patient ID Re-attending between 3 & 9 months - Adults	69	831	8.3%	48.6%	51.8%	50.5%
% of FP17s for Band 1 Urgent Courses	293	762	38.5%	10.6%	9.5%	9.0%
% of FP17s Relating to Free Repair or Replacements	1	762	0.1%	0.6%	0.7%	0.8%
% of FP17s Relating to Continuations	0	762	0.0%	0.8%	1.0%	1.1%
% of Patients satisfied with the dentistry they have received	5	8	N/A	90.9%	92.1%	91.5%
% of Patients satisfied with the time they had to wait for an appointment	4	8	N/A	87.9%	88.3%	87.9%

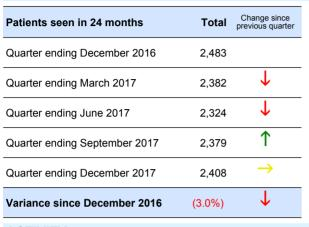


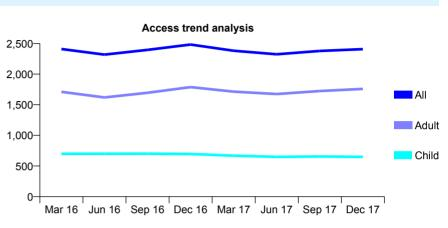
Q67 - Vital Signs At a Glance Contract Report for 921351/0002 - December 2017

Name or company name	MR PK CHOPRA
Contract type name	GDS Contract
Purpose of contract	General
Contract start date	01/04/2006
Contract end date	

17/18 Contracted general activity (UDA)	5,422
Carry forward general activity (UDA)	-79
17/18 Contracted orthodontic activity (UOA)	0
Carry forward orthodontic activity (UOA)	0
Baseline contract value	£134,081.35

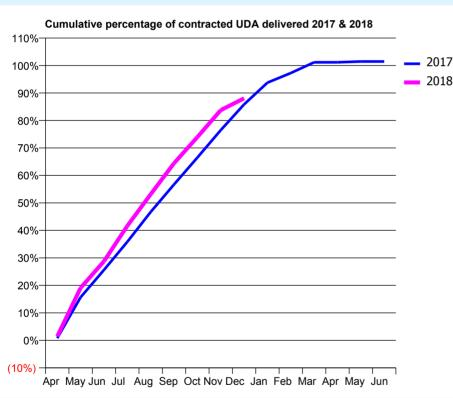
ACCESS*





2017

ACTIVITY



	Adjusted Scheduled Act	tivity (UDA)
Month	2017	2018
April	44	79
May	851	1,036
June	1,389	1,560
July	1,943	2,259
August	2,533	2,882
September	3,076	3,494
October	3,606	4,009
November	4,146	4,542
December	4,654	4,774
January	5,084	
February	5,273	
March	5,485	
April	5,485	
May	5,501	
June	5,501	

COALITI						
	Quantity	Base Number	Contract	AT	Region	England
% of FP17s for the same patient ID Re-attending within 3 months - Children	52	741	7.0%	11.7%	11.5%	12.0%
% of FP17s for the same patient ID Re-attending within 3 months - Adults	203	2,003	10.1%	16.5%	15.8%	15.9%
% of FP17s for the same patient ID Re-attending between 3 & 9 months - Children	383	741	51.7%	55.4%	60.5%	58.0%
% of FP17s for the same patient ID Re-attending between 3 & 9 months - Adults	868	2,003	43.3%	48.6%	51.8%	50.5%
% of FP17s for Band 1 Urgent Courses	265	2,741	9.7%	10.6%	9.5%	9.0%
% of FP17s Relating to Free Repair or Replacements	8	2,741	0.3%	0.6%	0.7%	0.8%
% of FP17s Relating to Continuations	11	2,741	0.4%	0.8%	1.0%	1.1%
% of Patients satisfied with the dentistry they have received	4	4	N/A	90.9%	92.1%	91.5%
% of Patients satisfied with the time they had to wait for an appointment	4	4	N/A	87.9%	88.3%	87.9%

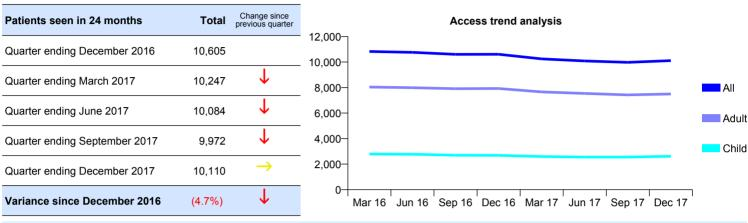


Q67 - Vital Signs At a Glance Contract Report for 921351/0003 - December 2017

Name or company name	MR PK CHOPRA
Contract type name	GDS Contract
Purpose of contract	General
Contract start date	01/04/2006
Contract end date	_

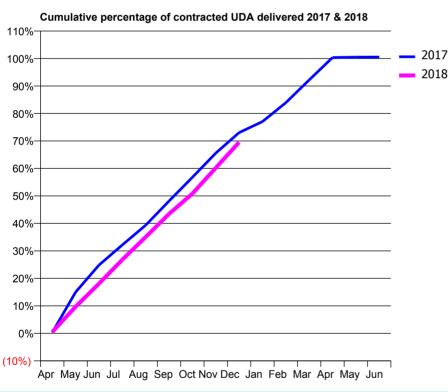
17/18 Contracted general activity (UDA)	25,324
Carry forward general activity (UDA)	-135
17/18 Contracted orthodontic activity (UOA)	0
Carry forward orthodontic activity (UOA)	0
Baseline contract value	£698.694.82

ACCESS*



2017

ACTIVITY



	Adjusted Scheduled Ad	tivity (UDA)
Month	2017	2018
April	82	135
May	3,803	2,453
June	6,287	4,581
July	8,144	6,787
August	9,965	8,878
September	12,190	11,004
October	14,377	12,872
November	16,600	15,242
December	18,494	17,605
January	19,511	
February	21,245	
March	23,340	
April	25,406	
May	25,445	
June	25,458	

Q0/12.1.						
	Quantity	Base Number	Contract	AT	Region	England
% of FP17s for the same patient ID Re-attending within 3 months - Children	148	2,525	5.9%	11.7%	11.5%	12.0%
% of FP17s for the same patient ID Re-attending within 3 months - Adults	939	7,723	12.2%	16.5%	15.8%	15.9%
% of FP17s for the same patient ID Re-attending between 3 & 9 months - Children	1,141	2,525	45.2%	55.4%	60.5%	58.0%
% of FP17s for the same patient ID Re-attending between 3 & 9 months - Adults	3,410	7,723	44.2%	48.6%	51.8%	50.5%
% of FP17s for Band 1 Urgent Courses	955	8,668	11.0%	10.6%	9.5%	9.0%
% of FP17s Relating to Free Repair or Replacements	20	8,668	0.2%	0.6%	0.7%	0.8%
% of FP17s Relating to Continuations	16	8,668	0.2%	0.8%	1.0%	1.1%
% of Patients satisfied with the dentistry they have received	15	16	93.8%	90.9%	92.1%	91.5%
% of Patients satisfied with the time they had to wait for an appointment	12	16	75.0%	87.9%	88.3%	87.9%



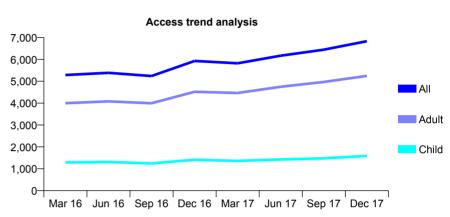
Q67 - Vital Signs At a Glance Contract Report for 921351/0013 - December 2017

Name or company name	MR PK CHOPRA
Contract type name	GDS Contract
Purpose of contract	General
Contract start date	01/04/2009
Contract end date	_

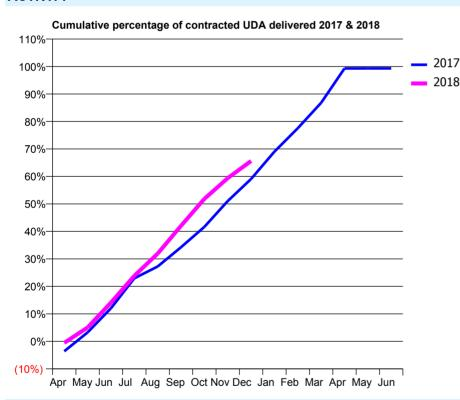
17/18 Contracted general activity (UDA)	18,000
Carry forward general activity (UDA)	125
17/18 Contracted orthodontic activity (UOA)	0
Carry forward orthodontic activity (UOA)	0
Baseline contract value	£349.994.89

ACCESS*





ACTIVITY



	Adjusted Scheduled Acti	ivity (UDA)
Month	2017	2018
April	-655	-105
May	586	909
June	2,170	2,539
July	4,129	4,291
August	4,901	5,747
September	6,167	7,568
October	7,496	9,333
November	9,187	10,691
December	10,634	11,814
January	12,424	
February	13,959	
March	15,623	
April	17,870	
May	17,877	
June	17,874	

COALITI						
	Quantity	Base Number	Contract	AT	Region	England
% of FP17s for the same patient ID Re-attending within 3 months - Children	87	1,376	6.3%	11.7%	11.5%	12.0%
% of FP17s for the same patient ID Re-attending within 3 months - Adults	688	4,853	14.2%	16.5%	15.8%	15.9%
% of FP17s for the same patient ID Re-attending between 3 & 9 months - Children	553	1,376	40.2%	55.4%	60.5%	58.0%
% of FP17s for the same patient ID Re-attending between 3 & 9 months - Adults	1,816	4,853	37.4%	48.6%	51.8%	50.5%
% of FP17s for Band 1 Urgent Courses	959	5,327	18.0%	10.6%	9.5%	9.0%
% of FP17s Relating to Free Repair or Replacements	35	5,327	0.7%	0.6%	0.7%	0.8%
% of FP17s Relating to Continuations	9	5,327	0.2%	0.8%	1.0%	1.1%
% of Patients satisfied with the dentistry they have received	4	5	N/A	90.9%	92.1%	91.5%
% of Patients satisfied with the time they had to wait for an appointment	5	5	N/A	87.9%	88.3%	87.9%



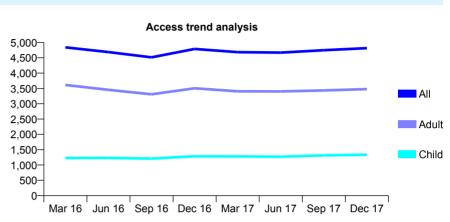
Q67 - Vital Signs At a Glance Contract Report for 921351/0014 - December 2017

Name or company name	MR PK CHOPRA
Contract type name	GDS Contract
Purpose of contract	General
Contract start date	01/04/2009
Contract end date	_

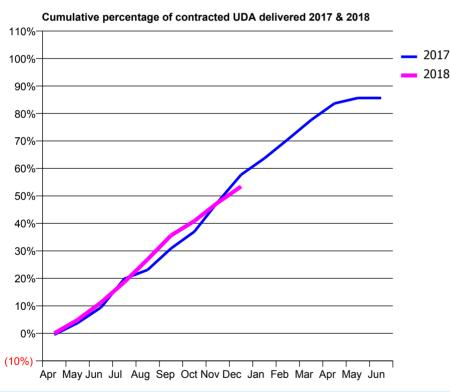
17/18 Contracted general activity (UDA)	15,000
Carry forward general activity (UDA)	0
17/18 Contracted orthodontic activity (UOA)	0
Carry forward orthodontic activity (UOA)	0
Baseline contract value	£292,079.81

ACCESS*





ACTIVITY



Adjusted Scheduled Activity (UDA)			
Month	2017	2018	
April	-74	0	
May	567	738	
June	1,413	1,682	
July	2,981	2,796	
August	3,465	4,044	
September	4,634	5,346	
October	5,553	6,132	
November	7,165	7,133	
December	8,658	8,012	
January	9,553		
February	10,583		
March	11,641		
April	12,550		
May	12,845		
June	12,845		

Q0712111						
	Quantity	Base Number	Contract	AT	Region	England
% of FP17s for the same patient ID Re-attending within 3 months - Children	51	1,094	4.7%	11.7%	11.5%	12.0%
% of FP17s for the same patient ID Re-attending within 3 months - Adults	365	3,135	11.6%	16.5%	15.8%	15.9%
% of FP17s for the same patient ID Re-attending between 3 & 9 months - Children	475	1,094	43.4%	55.4%	60.5%	58.0%
% of FP17s for the same patient ID Re-attending between 3 & 9 months - Adults	1,276	3,135	40.7%	48.6%	51.8%	50.5%
% of FP17s for Band 1 Urgent Courses	662	3,671	18.0%	10.6%	9.5%	9.0%
% of FP17s Relating to Free Repair or Replacements	10	3,671	0.3%	0.6%	0.7%	0.8%
% of FP17s Relating to Continuations	4	3,671	0.1%	0.8%	1.0%	1.1%
% of Patients satisfied with the dentistry they have received	8	8	N/A	90.9%	92.1%	91.5%
% of Patients satisfied with the time they had to wait for an appointment	8	8	N/A	87.9%	88.3%	87.9%



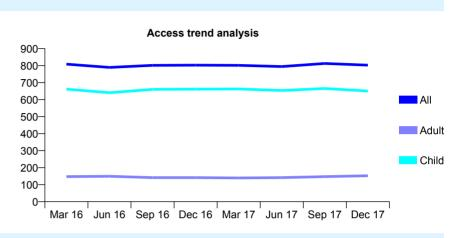
Q67 - Vital Signs At a Glance Contract Report for 921882/0001 - December 2017

Name or company name	MR PM NEWMAN
Contract type name	GDS Contract
Purpose of contract	General
Contract start date	01/04/2006
Contract end date	_

17/18 Contracted general activity (UDA)	1,786
Carry forward general activity (UDA)	0
17/18 Contracted orthodontic activity (UOA)	0
Carry forward orthodontic activity (UOA)	0
Baseline contract value	£44.166.23

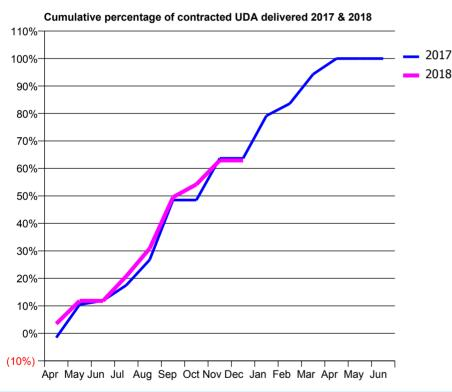
ACCESS*

Patients seen in 24 months	Total	Change since previous quarter
Quarter ending December 2016	802	
Quarter ending March 2017	801	\rightarrow
Quarter ending June 2017	794	\rightarrow
Quarter ending September 2017	812	1
Quarter ending December 2017	802	↓
Variance since December 2016	0.0%	\rightarrow



2017

ACTIVITY



Adjusted Scheduled Activity (UDA)				
Month	2017	2018		
April	-28	62		
May	187	211		
June	213	211		
July	313	372		
August	478	551		
September	866	885		
October	866	968		
November	1,137	1,124		
December	1,137	1,124		
January	1,414			
February	1,493			
March	1,684			
April	1,785			
May	1,785			
June	1,785			

40712111						
	Quantity	Base Number	Contract	AT	Region	England
% of FP17s for the same patient ID Re-attending within 3 months - Children	104	886	11.7%	11.7%	11.5%	12.0%
% of FP17s for the same patient ID Re-attending within 3 months - Adults	8	92	8.7%	16.5%	15.8%	15.9%
% of FP17s for the same patient ID Re-attending between 3 & 9 months - Children	600	886	67.7%	55.4%	60.5%	58.0%
% of FP17s for the same patient ID Re-attending between 3 & 9 months - Adults	58	92	63.0%	48.6%	51.8%	50.5%
% of FP17s for Band 1 Urgent Courses	20	904	2.2%	10.6%	9.5%	9.0%
% of FP17s Relating to Free Repair or Replacements	0	904	0.0%	0.6%	0.7%	0.8%
% of FP17s Relating to Continuations	0	904	0.0%	0.8%	1.0%	1.1%
% of Patients satisfied with the dentistry they have received	1	1	N/A	90.9%	92.1%	91.5%
% of Patients satisfied with the time they had to wait for an appointment	1	1	N/A	87.9%	88.3%	87.9%

^{*} This is based on patients treated on this contract for their most recent course of treatment.
Figures in italics indicate the base number of FP17s or Patient Questionnaire responses are less than 100. N/A is shown where the base number of responses is less than 10 during the period. % is calculated as Quantity/Base number*100



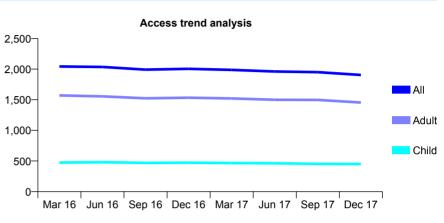
Q67 - Vital Signs At a Glance Contract Report for 923109/0001 - December 2017

Name or company name	MR MS TAWANA
Contract type name	GDS Contract
Purpose of contract	General
Contract start date	01/04/2006
Contract end date	_

17/18 Contracted general activity (UDA)	5,900
Carry forward general activity (UDA)	9
17/18 Contracted orthodontic activity (UOA)	0
Carry forward orthodontic activity (UOA)	0
Baseline contract value	£156,101.73

ACCESS*

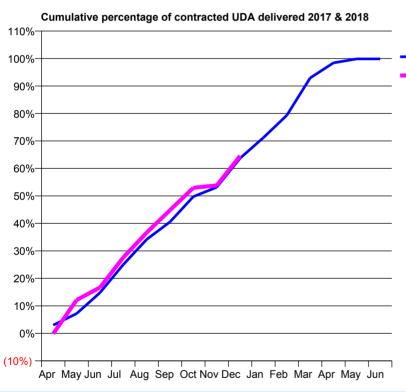




2017

2018

ACTIVITY



Adjusted Scheduled Activity (UDA)				
Month	2017	2018		
April	176	-9		
May	424	715		
June	873	985		
July	1,477	1,630		
August	2,017	2,163		
September	2,394	2,645		
October	2,936	3,125		
November	3,136	3,176		
December	3,759	3,811		
January	4,201			
February	4,679			
March	5,481			
April	5,806			
May	5,891			
June	5,891			

	Quantity	Base Number	Contract	AT	Region	England
% of FP17s for the same patient ID Re-attending within 3 months - Children	3	383	0.8%	11.7%	11.5%	12.0%
% of FP17s for the same patient ID Re-attending within 3 months - Adults	64	1,174	5.5%	16.5%	15.8%	15.9%
% of FP17s for the same patient ID Re-attending between 3 & 9 months - Children	141	383	36.8%	55.4%	60.5%	58.0%
% of FP17s for the same patient ID Re-attending between 3 & 9 months - Adults	536	1,174	45.7%	48.6%	51.8%	50.5%
% of FP17s for Band 1 Urgent Courses	85	1,396	6.1%	10.6%	9.5%	9.0%
% of FP17s Relating to Free Repair or Replacements	1	1,396	0.1%	0.6%	0.7%	0.8%
% of FP17s Relating to Continuations	8	1,396	0.6%	0.8%	1.0%	1.1%
% of Patients satisfied with the dentistry they have received	10	10	100.0%	90.9%	92.1%	91.5%
% of Patients satisfied with the time they had to wait for an appointment	10	10	100.0%	87.9%	88.3%	87.9%

^{*} This is based on patients treated on this contract for their most recent course of treatment.
Figures in italics indicate the base number of FP17s or Patient Questionnaire responses are less than 100. N/A is shown where the base number of responses is less than 10 during the period. % is calculated as Quantity/Base number*100



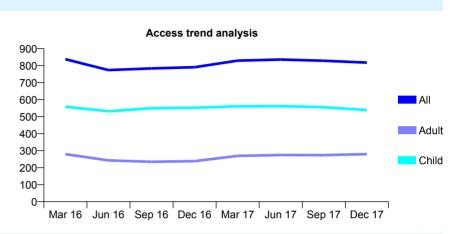
Q67 - Vital Signs At a Glance Contract Report for 925780/0001 - December 2017

Name or company name	MRS R PATEL
Contract type name	GDS Contract
Purpose of contract	General
Contract start date	01/04/2006
Contract end date	

17/18 Contracted general activity (UDA)	1,920
Carry forward general activity (UDA)	-13
17/18 Contracted orthodontic activity (UOA)	0
Carry forward orthodontic activity (UOA)	0
Baseline contract value	£52,278.73

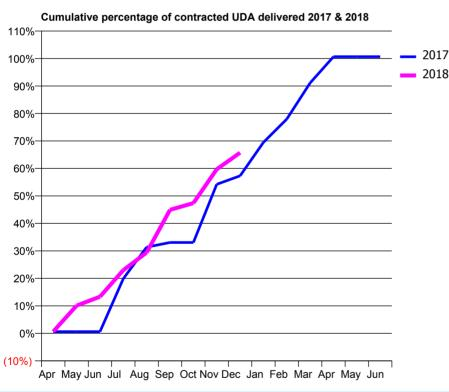
ACCESS*

Patients seen in 24 months	Total	Change since previous quarter
Quarter ending December 2016	790	
Quarter ending March 2017	829	1
Quarter ending June 2017	835	\rightarrow
Quarter ending September 2017	828	\rightarrow
Quarter ending December 2017	817	1
Variance since December 2016	3.4%	1



2017

ACTIVITY



Adjusted Scheduled Activity (UDA)			
Month	2017	2018	
April	12	13	
May	12	194	
June	12	256	
July	382	442	
August	602	565	
September	635	863	
October	635	910	
November	1,041	1,146	
December	1,100	1,262	
January	1,334		
February	1,497		
March	1,749		
April	1,932		
May	1,932		
June	1,932		

COALITI						
	Quantity	Base Number	Contract	AT	Region	England
% of FP17s for the same patient ID Re-attending within 3 months - Children	30	542	5.5%	11.7%	11.5%	12.0%
% of FP17s for the same patient ID Re-attending within 3 months - Adults	11	174	6.3%	16.5%	15.8%	15.9%
% of FP17s for the same patient ID Re-attending between 3 & 9 months - Children	288	542	53.1%	55.4%	60.5%	58.0%
% of FP17s for the same patient ID Re-attending between 3 & 9 months - Adults	48	174	27.6%	48.6%	51.8%	50.5%
% of FP17s for Band 1 Urgent Courses	113	648	17.4%	10.6%	9.5%	9.0%
% of FP17s Relating to Free Repair or Replacements	1	648	0.2%	0.6%	0.7%	0.8%
% of FP17s Relating to Continuations	6	648	0.9%	0.8%	1.0%	1.1%
% of Patients satisfied with the dentistry they have received	2	2	N/A	90.9%	92.1%	91.5%
% of Patients satisfied with the time they had to wait for an appointment	2	2	N/A	87.9%	88.3%	87.9%



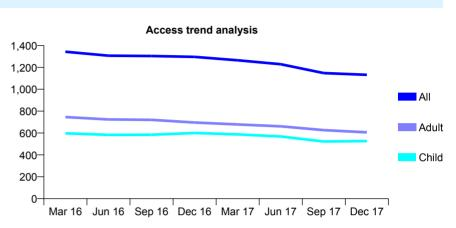
Q67 - Vital Signs At a Glance Contract Report for 933961/0001 - December 2017

Name or company name	MRS M CHADHA
Contract type name	GDS Contract
Purpose of contract	General
Contract start date	01/04/2006
Contract end date	

17/18 Contracted general activity (UDA)	4,072
Carry forward general activity (UDA)	119
17/18 Contracted orthodontic activity (UOA)	0
Carry forward orthodontic activity (UOA)	0
Baseline contract value	£104,714.69

ACCESS*

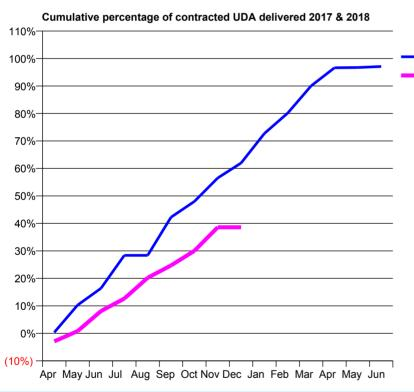




2017

2018

ACTIVITY



Adjusted Scheduled Activity (UDA				
Month	2017	2018		
April	14	-119		
May	419	33		
June	667	331		
July	1,156	516		
August	1,156	823		
September	1,721	1,006		
October	1,954	1,223		
November	2,302	1,572		
December	2,523	1,572		
January	2,962			
February	3,264	_		
March	3,667			
April	3,934			
May	3,938			
June	3,953			

40712111						
	Quantity	Base Number	Contract	AT	Region	England
% of FP17s for the same patient ID Re-attending within 3 months - Children	31	469	6.6%	11.7%	11.5%	12.0%
% of FP17s for the same patient ID Re-attending within 3 months - Adults	87	551	15.8%	16.5%	15.8%	15.9%
% of FP17s for the same patient ID Re-attending between 3 & 9 months - Children	302	469	64.4%	55.4%	60.5%	58.0%
% of FP17s for the same patient ID Re-attending between 3 & 9 months - Adults	374	551	67.9%	48.6%	51.8%	50.5%
% of FP17s for Band 1 Urgent Courses	84	934	9.0%	10.6%	9.5%	9.0%
% of FP17s Relating to Free Repair or Replacements	0	934	0.0%	0.6%	0.7%	0.8%
% of FP17s Relating to Continuations	1	934	0.1%	0.8%	1.0%	1.1%
% of Patients satisfied with the dentistry they have received	2	2	N/A	90.9%	92.1%	91.5%
% of Patients satisfied with the time they had to wait for an appointment	2	2	N/A	87.9%	88.3%	87.9%

^{*} This is based on patients treated on this contract for their most recent course of treatment.
Figures in italics indicate the base number of FP17s or Patient Questionnaire responses are less than 100. N/A is shown where the base number of responses is less than 10 during the period. % is calculated as Quantity/Base number*100



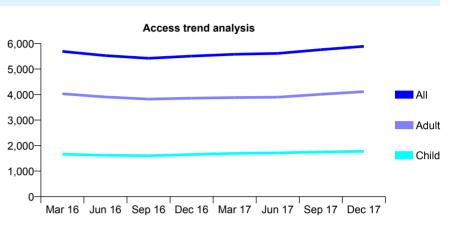
Q67 - Vital Signs At a Glance Contract Report for 934887/0002 - December 2017

Name or company name	MR R NATH
Contract type name	GDS Contract
Purpose of contract	General
Contract start date	01/12/2008
Contract end date	

17/18 Contracted general activity (UDA)	15,757
Carry forward general activity (UDA)	1,172
17/18 Contracted orthodontic activity (UOA)	0
Carry forward orthodontic activity (UOA)	0
Baseline contract value	£505,267.56

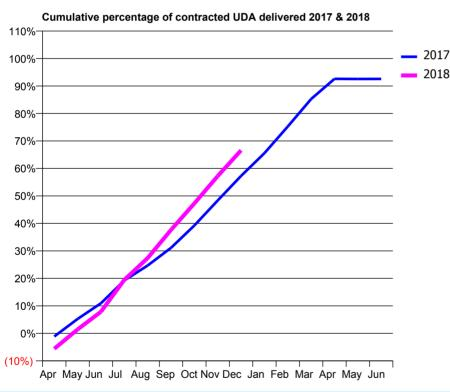
ACCESS*





2017

ACTIVITY



	Adjusted Scheduled A	ctivity (UDA)
Month	2017	2018
April	-182	-885
May	828	229
June	1,728	1,241
July	3,034	3,068
August	3,889	4,317
September	4,905	5,933
October	6,186	7,450
November	7,620	9,019
December	9,025	10,493
January	10,329	
February	11,858	_
March	13,436	
April	14,589	
May	14,580	
June	14,585	

	Quantity	Base Number	Contract	AT	Region	England
% of FP17s for the same patient ID Re-attending within 3 months - Children	158	1,695	9.3%	11.7%	11.5%	12.0%
% of FP17s for the same patient ID Re-attending within 3 months - Adults	564	3,449	16.4%	16.5%	15.8%	15.9%
% of FP17s for the same patient ID Re-attending between 3 & 9 months - Children	675	1,695	39.8%	55.4%	60.5%	58.0%
% of FP17s for the same patient ID Re-attending between 3 & 9 months - Adults	969	3,449	28.1%	48.6%	51.8%	50.5%
% of FP17s for Band 1 Urgent Courses	806	4,319	18.7%	10.6%	9.5%	9.0%
% of FP17s Relating to Free Repair or Replacements	23	4,319	0.5%	0.6%	0.7%	0.8%
% of FP17s Relating to Continuations	13	4,319	0.3%	0.8%	1.0%	1.1%
% of Patients satisfied with the dentistry they have received	4	4	N/A	90.9%	92.1%	91.5%
% of Patients satisfied with the time they had to wait for an appointment	4	4	N/A	87.9%	88.3%	87.9%

^{*} This is based on patients treated on this contract for their most recent course of treatment.
Figures in italics indicate the base number of FP17s or Patient Questionnaire responses are less than 100. N/A is shown where the base number of responses is less than 10 during the period. % is calculated as Quantity/Base number*100



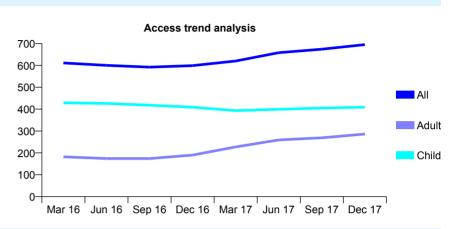
Q67 - Vital Signs At a Glance Contract Report for 937363/0003 - December 2017

Name or company name	MR G HAMILL
Contract type name	GDS Contract
Purpose of contract	General and Orthodontic
Contract start date	01/04/2006
Contract end date	

17/18 Contracted general activity (UDA)	2,224
Carry forward general activity (UDA)	0
17/18 Contracted orthodontic activity (UOA)	0
Carry forward orthodontic activity (UOA)	0
Baseline contract value	£51,101.48

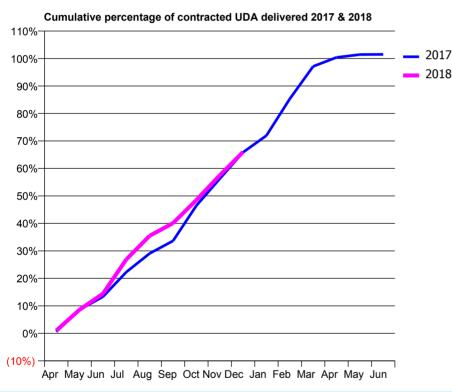
ACCESS*

Patients seen in 24 months Total		Change since previous quarter
Quarter ending December 2016	599	
Quarter ending March 2017	620	1
Quarter ending June 2017	658	1
Quarter ending September 2017	674	1
Quarter ending December 2017	695	1
Variance since December 2016	16.0%	1



2017

ACTIVITY



	Adjusted Scheduled Activ	vity (UDA)
Month	2017	2018
April	10	22
May	140	192
June	217	321
July	364	599
August	474	790
September	549	892
October	758	1,079
November	917	1,279
December	1,074	1,468
January	1,173	
February	1,391	_
March	1,583	
April	1,636	
May	1,653	
June	1,654	

40712111						
	Quantity	Base Number	Contract	AT	Region	England
% of FP17s for the same patient ID Re-attending within 3 months - Children	33	507	6.5%	11.7%	11.5%	12.0%
% of FP17s for the same patient ID Re-attending within 3 months - Adults	80	325	24.6%	16.5%	15.8%	15.9%
% of FP17s for the same patient ID Re-attending between 3 & 9 months - Children	298	507	58.8%	55.4%	60.5%	58.0%
% of FP17s for the same patient ID Re-attending between 3 & 9 months - Adults	130	325	40.0%	48.6%	51.8%	50.5%
% of FP17s for Band 1 Urgent Courses	81	784	10.3%	10.6%	9.5%	9.0%
% of FP17s Relating to Free Repair or Replacements	0	784	0.0%	0.6%	0.7%	0.8%
% of FP17s Relating to Continuations	5	784	0.6%	0.8%	1.0%	1.1%
% of Patients satisfied with the dentistry they have received	1	1	N/A	90.9%	92.1%	91.5%
% of Patients satisfied with the time they had to wait for an appointment	1	1	N/A	87.9%	88.3%	87.9%

^{*} This is based on patients treated on this contract for their most recent course of treatment.
Figures in italics indicate the base number of FP17s or Patient Questionnaire responses are less than 100. N/A is shown where the base number of responses is less than 10 during the period. % is calculated as Quantity/Base number*100



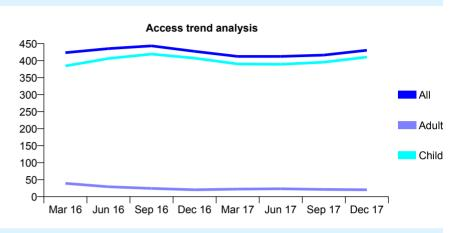
Q67 - Vital Signs At a Glance Contract Report for 946575/0001 - December 2017

Name or company name	MR KO ONANUGA
Contract type name	GDS Contract
Purpose of contract	General
Contract start date	03/12/2007
Contract end date	

17/18 Contracted general activity (UDA)	707
Carry forward general activity (UDA)	-15
17/18 Contracted orthodontic activity (UOA)	0
Carry forward orthodontic activity (UOA)	0
Baseline contract value	£20,227.08

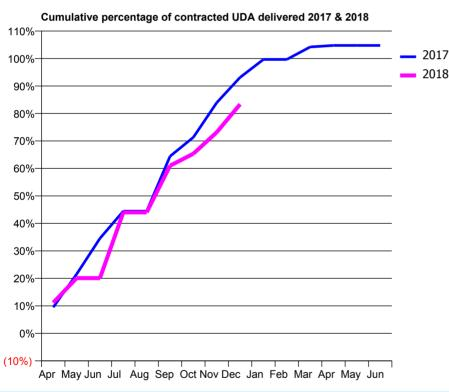
ACCESS*

Patients seen in 24 months	Total	Change since previous quarter
Quarter ending December 2016	427	
Quarter ending March 2017	412	1
Quarter ending June 2017	412	\rightarrow
Quarter ending September 2017	416	\rightarrow
Quarter ending December 2017	430	1
Variance since December 2016	0.7%	\rightarrow



2017

ACTIVITY



	Adjusted Scheduled Activity	y (UDA)
Month	2017	2018
April	67	79
May	152	142
June	244	142
July	314	311
August	314	311
September	455	431
October	504	462
November	593	517
December	658	589
January	705	
February	705	
March	737	
April	741	
May	741	
June	741	

40712111						
	Quantity	Base Number	Contract	AT	Region	England
% of FP17s for the same patient ID Re-attending within 3 months - Children	14	400	3.5%	11.7%	11.5%	12.0%
% of FP17s for the same patient ID Re-attending within 3 months - Adults	0	5	0.0%	16.5%	15.8%	15.9%
% of FP17s for the same patient ID Re-attending between 3 & 9 months - Children	208	400	52.0%	55.4%	60.5%	58.0%
% of FP17s for the same patient ID Re-attending between 3 & 9 months - Adults	3	5	60.0%	48.6%	51.8%	50.5%
% of FP17s for Band 1 Urgent Courses	1	403	0.2%	10.6%	9.5%	9.0%
% of FP17s Relating to Free Repair or Replacements	0	403	0.0%	0.6%	0.7%	0.8%
% of FP17s Relating to Continuations	0	403	0.0%	0.8%	1.0%	1.1%
% of Patients satisfied with the dentistry they have received	0	0	N/A	90.9%	92.1%	91.5%
% of Patients satisfied with the time they had to wait for an appointment	0	0	N/A	87.9%	88.3%	87.9%

^{*} This is based on patients treated on this contract for their most recent course of treatment.
Figures in italics indicate the base number of FP17s or Patient Questionnaire responses are less than 100. N/A is shown where the base number of responses is less than 10 during the period. % is calculated as Quantity/Base number*100



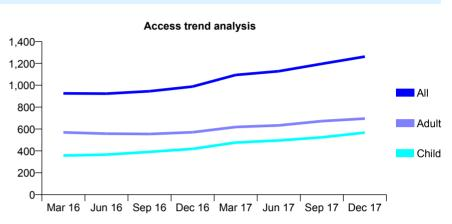
Q67 - Vital Signs At a Glance Contract Report for 952869/0001 - December 2017

Name or company name	Smiledartford Dental Practice
Contract type name	GDS Contract
Purpose of contract	General
Contract start date	01/04/2006
Contract end date	

17/18 Contracted general activity (UDA)	3,624
Carry forward general activity (UDA)	-27
17/18 Contracted orthodontic activity (UOA)	0
Carry forward orthodontic activity (UOA)	0
Baseline contract value	£89,618.37

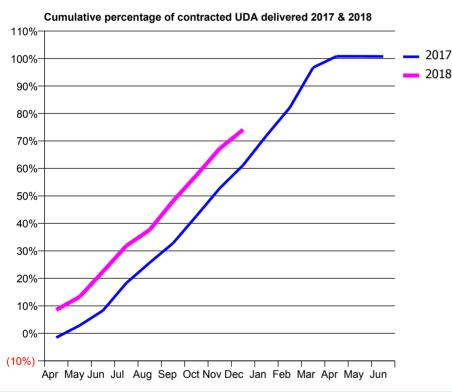
ACCESS*

Patients seen in 24 months	Total	Change since previous quarter
Quarter ending December 2016	988	
Quarter ending March 2017	1,094	1
Quarter ending June 2017	1,128	1
Quarter ending September 2017	1,196	1
Quarter ending December 2017	1,262	1
Variance since December 2016	27.7%	1



2017

ACTIVITY



	Adjusted Scheduled Act	ivity (UDA)
Month	2017	2018
April	-56	310
May	104	482
June	302	815
July	663	1,154
August	932	1,365
September	1,188	1,744
October	1,547	2,083
November	1,913	2,437
December	2,217	2,686
January	2,608	
February	2,976	_
March	3,505	
April	3,653	
May	3,653	
June	3,651	

40/12/1						
	Quantity	Base Number	Contract	AT	Region	England
% of FP17s for the same patient ID Re-attending within 3 months - Children	103	709	14.5%	11.7%	11.5%	12.0%
% of FP17s for the same patient ID Re-attending within 3 months - Adults	137	702	19.5%	16.5%	15.8%	15.9%
% of FP17s for the same patient ID Re-attending between 3 & 9 months - Children	330	709	46.5%	55.4%	60.5%	58.0%
% of FP17s for the same patient ID Re-attending between 3 & 9 months - Adults	316	702	45.0%	48.6%	51.8%	50.5%
% of FP17s for Band 1 Urgent Courses	208	1,353	15.4%	10.6%	9.5%	9.0%
% of FP17s Relating to Free Repair or Replacements	4	1,353	0.3%	0.6%	0.7%	0.8%
% of FP17s Relating to Continuations	7	1,353	0.5%	0.8%	1.0%	1.1%
% of Patients satisfied with the dentistry they have received	0	1	N/A	90.9%	92.1%	91.5%
% of Patients satisfied with the time they had to wait for an appointment	1	1	N/A	87.9%	88.3%	87.9%

^{*} This is based on patients treated on this contract for their most recent course of treatment.
Figures in italics indicate the base number of FP17s or Patient Questionnaire responses are less than 100. N/A is shown where the base number of responses is less than 10 during the period. % is calculated as Quantity/Base number*100



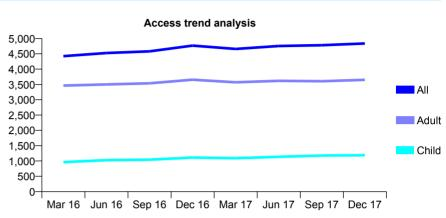
Q67 - Vital Signs At a Glance Contract Report for 953245/0001 - December 2017

Name or company name	MISS SR PHOTAY
Contract type name	GDS Contract
Purpose of contract	General
Contract start date	01/04/2012
Contract end date	_

17/18 Contracted general activity (UDA)	11,840
Carry forward general activity (UDA)	-237
17/18 Contracted orthodontic activity (UOA)	0
Carry forward orthodontic activity (UOA)	0
Baseline contract value	£377,522.61

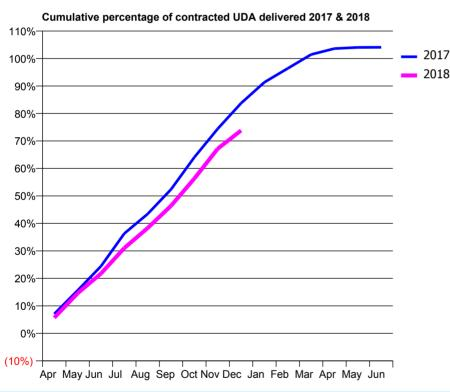
ACCESS*





2017

ACTIVITY



2017	2018
	2010
838	675
1,850	1,724
2,892	2,575
4,304	3,677
5,144	4,537
6,203	5,496
7,586	6,670
8,813	7,955
9,913	8,738
10,816	
11,413	
12,012	
12,267	
12,316	
12,322	
	1,850 2,892 4,304 5,144 6,203 7,586 8,813 9,913 10,816 11,413 12,012 12,267 12,316

40 /12/1						
	Quantity	Base Number	Contract	AT	Region	England
% of FP17s for the same patient ID Re-attending within 3 months - Children	92	1,206	7.6%	11.7%	11.5%	12.0%
% of FP17s for the same patient ID Re-attending within 3 months - Adults	513	3,402	15.1%	16.5%	15.8%	15.9%
% of FP17s for the same patient ID Re-attending between 3 & 9 months - Children	494	1,206	41.0%	55.4%	60.5%	58.0%
% of FP17s for the same patient ID Re-attending between 3 & 9 months - Adults	1,440	3,402	42.3%	48.6%	51.8%	50.5%
% of FP17s for Band 1 Urgent Courses	604	3,849	15.7%	10.6%	9.5%	9.0%
% of FP17s Relating to Free Repair or Replacements	0	3,849	0.0%	0.6%	0.7%	0.8%
% of FP17s Relating to Continuations	17	3,849	0.4%	0.8%	1.0%	1.1%
% of Patients satisfied with the dentistry they have received	6	6	N/A	90.9%	92.1%	91.5%
% of Patients satisfied with the time they had to wait for an appointment	3	6	N/A	87.9%	88.3%	87.9%

^{*} This is based on patients treated on this contract for their most recent course of treatment.
Figures in italics indicate the base number of FP17s or Patient Questionnaire responses are less than 100. N/A is shown where the base number of responses is less than 10 during the period. % is calculated as Quantity/Base number*100



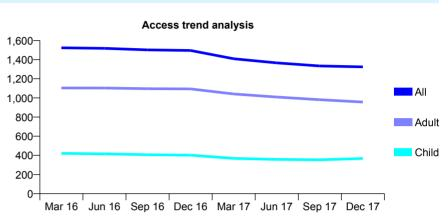
Q67 - Vital Signs At a Glance Contract Report for 961094/0001 - December 2017

Name or company name	MISS M FRAGGEDAKI
Contract type name	GDS Contract
Purpose of contract	General
Contract start date	01/04/2006
Contract end date	

17/18 Contracted general activity (UDA)	4,938
Carry forward general activity (UDA)	51
17/18 Contracted orthodontic activity (UOA)	0
Carry forward orthodontic activity (UOA)	0
Baseline contract value	£122,112.43

ACCESS*

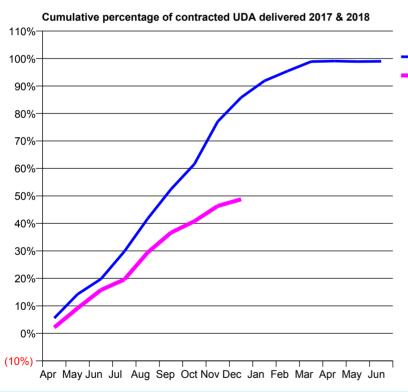




2017

2018

ACTIVITY



	Adjusted Scheduled Activi	ty (UDA)
Month	2017	2018
April	273	107
May	705	452
June	978	780
July	1,470	968
August	2,061	1,453
September	2,590	1,810
October	3,041	2,013
November	3,805	2,288
December	4,237	2,410
January	4,536	
February	4,714	
March	4,883	
April	4,892	
May	4,883	
June	4,887	

Q0/12.1.						
	Quantity	Base Number	Contract	AT	Region	England
% of FP17s for the same patient ID Re-attending within 3 months - Children	28	376	7.4%	11.7%	11.5%	12.0%
% of FP17s for the same patient ID Re-attending within 3 months - Adults	87	886	9.8%	16.5%	15.8%	15.9%
% of FP17s for the same patient ID Re-attending between 3 & 9 months - Children	229	376	60.9%	55.4%	60.5%	58.0%
% of FP17s for the same patient ID Re-attending between 3 & 9 months - Adults	419	886	47.3%	48.6%	51.8%	50.5%
% of FP17s for Band 1 Urgent Courses	65	1,250	5.2%	10.6%	9.5%	9.0%
% of FP17s Relating to Free Repair or Replacements	15	1,250	1.2%	0.6%	0.7%	0.8%
% of FP17s Relating to Continuations	5	1,250	0.4%	0.8%	1.0%	1.1%
% of Patients satisfied with the dentistry they have received	10	11	90.9%	90.9%	92.1%	91.5%
% of Patients satisfied with the time they had to wait for an appointment	11	11	100.0%	87.9%	88.3%	87.9%



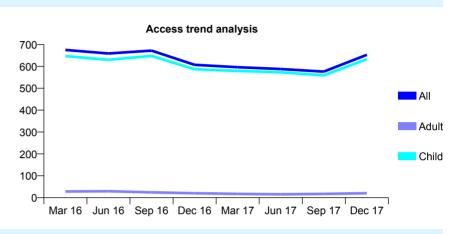
Q67 - Vital Signs At a Glance Contract Report for 961094/0002 - December 2017

Name or company name	Riverhead Dental Practice
Contract type name	GDS Contract
Purpose of contract	General
Contract start date	17/12/2006
Contract end date	

17/18 Contracted general activity (UDA)	770
Carry forward general activity (UDA)	0
17/18 Contracted orthodontic activity (UOA)	0
Carry forward orthodontic activity (UOA)	0
Baseline contract value	£19,041.43

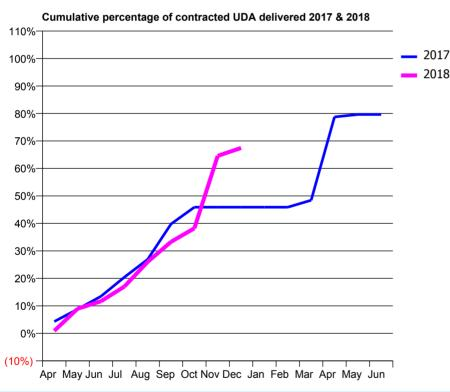
ACCESS*

Patients seen in 24 months	Total	Change since previous quarter
Quarter ending December 2016	607	
Quarter ending March 2017	596	1
Quarter ending June 2017	588	→
Quarter ending September 2017	576	→
Quarter ending December 2017	653	1
Variance since December 2016	7.6%	1



2017

ACTIVITY



2017 33 68 104	2018 7 69 90
68 104	69
104	
	90
157	
107	131
207	200
306	256
353	294
353	497
353	519
353	
353	_
373	
606	
613	
613	
	306 353 353 353 353 353 373 606 613

4071211						
	Quantity	Base Number	Contract	AT	Region	England
% of FP17s for the same patient ID Re-attending within 3 months - Children	27	619	4.4%	11.7%	11.5%	12.0%
% of FP17s for the same patient ID Re-attending within 3 months - Adults	0	0	N/A	16.5%	15.8%	15.9%
% of FP17s for the same patient ID Re-attending between 3 & 9 months - Children	121	619	19.5%	55.4%	60.5%	58.0%
% of FP17s for the same patient ID Re-attending between 3 & 9 months - Adults	0	0	N/A	48.6%	51.8%	50.5%
% of FP17s for Band 1 Urgent Courses	2	419	0.5%	10.6%	9.5%	9.0%
% of FP17s Relating to Free Repair or Replacements	0	419	0.0%	0.6%	0.7%	0.8%
% of FP17s Relating to Continuations	0	419	0.0%	0.8%	1.0%	1.1%
% of Patients satisfied with the dentistry they have received	1	1	N/A	90.9%	92.1%	91.5%
% of Patients satisfied with the time they had to wait for an appointment	0	1	N/A	87.9%	88.3%	87.9%

^{*} This is based on patients treated on this contract for their most recent course of treatment.
Figures in italics indicate the base number of FP17s or Patient Questionnaire responses are less than 100. N/A is shown where the base number of responses is less than 10 during the period. % is calculated as Quantity/Base number*100



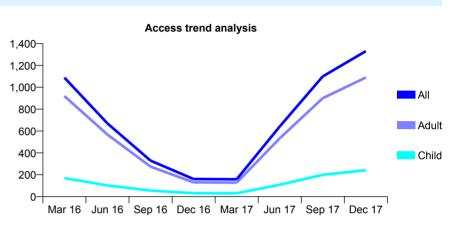
Q67 - Vital Signs At a Glance Contract Report for 963704/0001 - December 2017

Name or company name	MRS MS OPIE
Contract type name	GDS Contract
Purpose of contract	General
Contract start date	01/04/2006
Contract end date	

17/18 Contracted general activity (UDA)	6,729
Carry forward general activity (UDA)	0
17/18 Contracted orthodontic activity (UOA)	0
Carry forward orthodontic activity (UOA)	0
Baseline contract value	£151,254.39

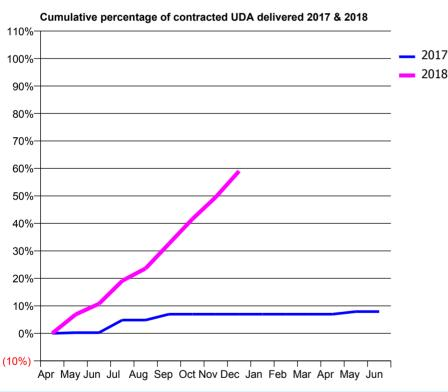
ACCESS*

Patients seen in 24 months	Total	Change since previous quarter
Quarter ending December 2016	161	
Quarter ending March 2017	158	1
Quarter ending June 2017	641	1
Quarter ending September 2017	1,099	1
Quarter ending December 2017	1,330	1
Variance since December 2016	726.1%	1



2017

ACTIVITY



	Adjusted Scheduled Activ	ity (UDA)
Month	2017	2018
April	0	0
May	17	463
June	17	725
July	325	1,287
August	325	1,591
September	470	2,196
October	470	2,799
November	470	3,336
December	470	3,972
January	470	
February	470	
March	470	
April	470	
May	533	
June	533	

401-1-11						
	Quantity	Base Number	Contract	AT	Region	England
% of FP17s for the same patient ID Re-attending within 3 months - Children	26	325	8.0%	11.7%	11.5%	12.0%
% of FP17s for the same patient ID Re-attending within 3 months - Adults	147	1,502	9.8%	16.5%	15.8%	15.9%
% of FP17s for the same patient ID Re-attending between 3 & 9 months - Children	43	325	13.2%	55.4%	60.5%	58.0%
% of FP17s for the same patient ID Re-attending between 3 & 9 months - Adults	252	1,502	16.8%	48.6%	51.8%	50.5%
% of FP17s for Band 1 Urgent Courses	104	1,783	5.8%	10.6%	9.5%	9.0%
% of FP17s Relating to Free Repair or Replacements	2	1,783	0.1%	0.6%	0.7%	0.8%
% of FP17s Relating to Continuations	16	1,783	0.9%	0.8%	1.0%	1.1%
% of Patients satisfied with the dentistry they have received	3	3	N/A	90.9%	92.1%	91.5%
% of Patients satisfied with the time they had to wait for an appointment	3	3	N/A	87.9%	88.3%	87.9%



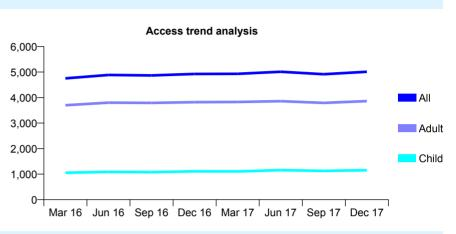
Q67 - Vital Signs At a Glance Contract Report for 963984/0001 - December 2017

Name or company name	MR OB ADESANYA
Contract type name	GDS Contract
Purpose of contract	General
Contract start date	01/01/2007
Contract end date	

17/18 Contracted general activity (UDA)	11,562
Carry forward general activity (UDA)	178
17/18 Contracted orthodontic activity (UOA)	0
Carry forward orthodontic activity (UOA)	0
Baseline contract value	£376,126.55

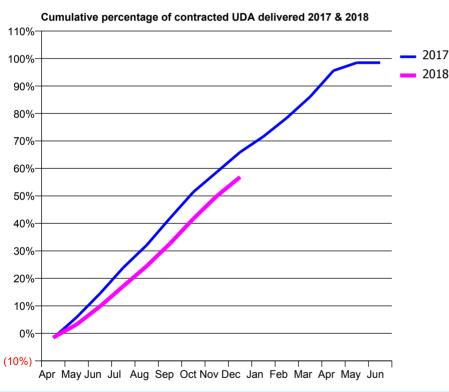
ACCESS*





2017

ACTIVITY



	Adjusted Scheduled Act	ivity (UDA)
Month	2017	2018
April	-199	-178
May	678	374
June	1,673	1,131
July	2,767	1,986
August	3,710	2,829
September	4,848	3,777
October	5,946	4,823
November	6,783	5,773
December	7,621	6,574
January	8,281	
February	9,063	_
March	9,954	
April	11,051	
May	11,384	
June	11,384	

40712111						
	Quantity	Base Number	Contract	AT	Region	England
% of FP17s for the same patient ID Re-attending within 3 months - Children	62	1,233	5.0%	11.7%	11.5%	12.0%
% of FP17s for the same patient ID Re-attending within 3 months - Adults	572	3,530	16.2%	16.5%	15.8%	15.9%
% of FP17s for the same patient ID Re-attending between 3 & 9 months - Children	612	1,233	49.6%	55.4%	60.5%	58.0%
% of FP17s for the same patient ID Re-attending between 3 & 9 months - Adults	1,271	3,530	36.0%	48.6%	51.8%	50.5%
% of FP17s for Band 1 Urgent Courses	706	3,567	19.8%	10.6%	9.5%	9.0%
% of FP17s Relating to Free Repair or Replacements	1	3,567	0.0%	0.6%	0.7%	0.8%
% of FP17s Relating to Continuations	10	3,567	0.3%	0.8%	1.0%	1.1%
% of Patients satisfied with the dentistry they have received	4	5	N/A	90.9%	92.1%	91.5%
% of Patients satisfied with the time they had to wait for an appointment	4	5	N/A	87.9%	88.3%	87.9%

^{*} This is based on patients treated on this contract for their most recent course of treatment.
Figures in italics indicate the base number of FP17s or Patient Questionnaire responses are less than 100. N/A is shown where the base number of responses is less than 10 during the period. % is calculated as Quantity/Base number*100



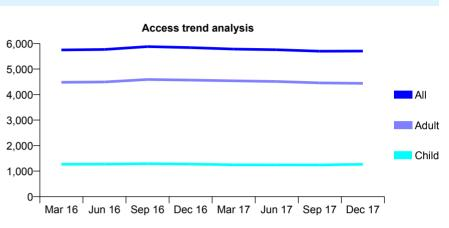
Q67 - Vital Signs At a Glance Contract Report for 966878/0001 - December 2017

Name or company name	MR GS AL-QURAISHI
Contract type name	GDS Contract
Purpose of contract	General
Contract start date	01/10/2013
Contract end date	

17/18 Contracted general activity (UDA)	16,360
Carry forward general activity (UDA)	-51
17/18 Contracted orthodontic activity (UOA)	0
Carry forward orthodontic activity (UOA)	0
Baseline contract value	£367,757.26

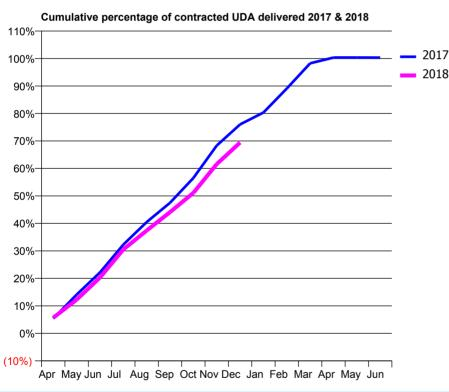
ACCESS*





2017

ACTIVITY



	Adjusted Scheduled Acti	vity (UDA)
Month	2017	2018
April	885	930
May	2,304	2,002
June	3,626	3,321
July	5,282	4,992
August	6,623	6,118
September	7,771	7,214
October	9,250	8,361
November	11,179	10,075
December	12,437	11,358
January	13,144	
February	14,572	
March	16,072	
April	16,415	
May	16,414	
June	16,411	

Q0712111						
	Quantity	Base Number	Contract	AT	Region	England
% of FP17s for the same patient ID Re-attending within 3 months - Children	66	1,289	5.1%	11.7%	11.5%	12.0%
% of FP17s for the same patient ID Re-attending within 3 months - Adults	510	3,784	13.5%	16.5%	15.8%	15.9%
% of FP17s for the same patient ID Re-attending between 3 & 9 months - Children	692	1,289	53.7%	55.4%	60.5%	58.0%
% of FP17s for the same patient ID Re-attending between 3 & 9 months - Adults	1,301	3,784	34.4%	48.6%	51.8%	50.5%
% of FP17s for Band 1 Urgent Courses	359	4,836	7.4%	10.6%	9.5%	9.0%
% of FP17s Relating to Free Repair or Replacements	20	4,836	0.4%	0.6%	0.7%	0.8%
% of FP17s Relating to Continuations	87	4,836	1.8%	0.8%	1.0%	1.1%
% of Patients satisfied with the dentistry they have received	10	13	76.9%	90.9%	92.1%	91.5%
% of Patients satisfied with the time they had to wait for an appointment	11	13	84.6%	87.9%	88.3%	87.9%

^{*} This is based on patients treated on this contract for their most recent course of treatment.
Figures in italics indicate the base number of FP17s or Patient Questionnaire responses are less than 100. N/A is shown where the base number of responses is less than 10 during the period. % is calculated as Quantity/Base number*100



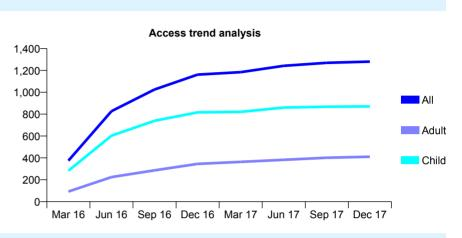
Q67 - Vital Signs At a Glance Contract Report for 999873/0001 - December 2017

Name or company name	MS B Goldin
Contract type name	GDS Contract
Purpose of contract	General and Orthodontic
Contract start date	31/12/2015
Contract end date	

17/18 Contracted general activity (UDA)	2,792
Carry forward general activity (UDA)	0
17/18 Contracted orthodontic activity (UOA)	0
Carry forward orthodontic activity (UOA)	0
Baseline contract value	£63,285.94

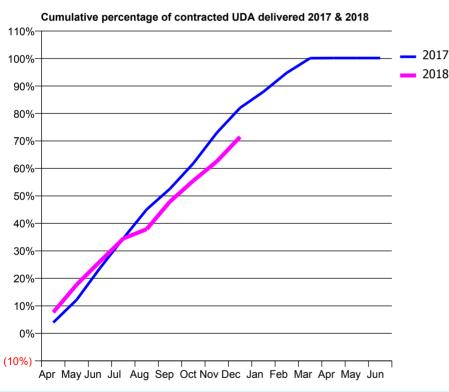
ACCESS*

Patients seen in 24 months	Total	Change since previous quarter
Quarter ending December 2016	1,161	
Quarter ending March 2017	1,184	\rightarrow
Quarter ending June 2017	1,242	1
Quarter ending September 2017	1,269	1
Quarter ending December 2017	1,280	\rightarrow
Variance since December 2016	10.2%	1



2017

ACTIVITY



	Adjusted Scheduled Activ	ity (UDA)
Month	2017	2018
April	105	214
May	325	494
June	634	730
July	922	963
August	1,202	1,059
September	1,403	1,339
October	1,650	1,551
November	1,945	1,746
December	2,188	1,995
January	2,344	
February	2,528	
March	2,670	
April	2,671	
May	2,671	
June	2,671	

40 7 (201)						
	Quantity	Base Number	Contract	AT	Region	England
% of FP17s for the same patient ID Re-attending within 3 months - Children	59	1,032	5.7%	11.7%	11.5%	12.0%
% of FP17s for the same patient ID Re-attending within 3 months - Adults	63	385	16.4%	16.5%	15.8%	15.9%
% of FP17s for the same patient ID Re-attending between 3 & 9 months - Children	628	1,032	60.9%	55.4%	60.5%	58.0%
% of FP17s for the same patient ID Re-attending between 3 & 9 months - Adults	242	385	62.9%	48.6%	51.8%	50.5%
% of FP17s for Band 1 Urgent Courses	43	1,416	3.0%	10.6%	9.5%	9.0%
% of FP17s Relating to Free Repair or Replacements	0	1,416	0.0%	0.6%	0.7%	0.8%
% of FP17s Relating to Continuations	25	1,416	1.8%	0.8%	1.0%	1.1%
% of Patients satisfied with the dentistry they have received	2	2	N/A	90.9%	92.1%	91.5%
% of Patients satisfied with the time they had to wait for an appointment	2	2	N/A	87.9%	88.3%	87.9%

^{*} This is based on patients treated on this contract for their most recent course of treatment.
Figures in italics indicate the base number of FP17s or Patient Questionnaire responses are less than 100. N/A is shown where the base number of responses is less than 10 during the period. % is calculated as Quantity/Base number*100