

Using eDEN for Welsh Dental Providers



Interactive Contents

Use this interactive content list to jump straight to the content you want to see.

Just click the titles below to go directly to that section:

Accessing and Navigating eDEN

Accessing eDEN

Navigating the Landing Page

Access your reports

Select your contract

Interactive views

Exporting data

Detailed Dashboard Guidance

Getting more help

Accessing and Navigating eDEN

Accessing eDEN

To log into eDEN you need to:

- 1. Go to the eDEN webpage <u>www.nhsbsa.nhs.uk/eden</u>.
- 2. Click 'Log in to eDEN'



3. Enter the email address that you used to register for eDEN in the 'User Name' box.

NHS Business Services Authority				
NHS Business Services Authority				
Business Intelligence Account Sign-in				
User Name				
MyEmailAddress@NHS.NET				
Password				
•••••				
Sign In				
Need help signing in? Click here				

Note: Don't use your COMPASS login details as they will not work in eDEN. You will need to use the username and password provided to you on sign up. You can contact the <u>nhsbsa.dentalinsight@nhs.net</u> team if you have any queries.

4. Enter your password

	Business Services Authority
	NHS Business Services Authority
	Business Intelligence Account Sign-in
User Name	
MyEmailAddres	s@NHS.NET
Password	
	Sign In
	Need help signing in? Click here

5. Click Sign In

	Business Services Authority
	NHS Business Services Authority
	Business Intelligence Account Sign-in
User Name	
MyEmailAddress	@NHS.NET
Password	
•••••	
	Sign In
	Need help signing in? Click here

Once logged in you will be taken to the eDEN landing page

Navigating the Landing Page


When you sign into eDEN you will come to the landing page, it is split into four sections

Welcome to eDEN! Current R	a porting Period: October 2020 Select a dashbo	rd from the buttons below to get started!	
Useful Links	News	Dashboards	Feedback
eDen Website NHS BSA	Welcome to the new NHSBSA eDEN reporting system! Dear Colleague, We hope you find this new way of presenting information to you will enable faster and easier access to the data you need. This initial aunch contains the new Denistry Dashboard which combines the best elements of the Year End and Vital Signs reports. To access the dashboard, please click the links opposite this news story. The eDEN tool is designed to evolve over time with feedback from its users. Please do make use of the link at the right-hand side of this age to leave us your feedback on how the system is performing, any technical or suspected data issues or any extra data you would like to see in the future. Our roadmap contains more than the right-hand side of the work to be delivered this year. The the termainder of the work to be delivered this year. User the termainder of the work to be delivered the year. For more information, the termainder of the work our website here.	Provider NHS Wales Dentistry Dashboard Provider NHS England Dentistry Dashboard	Rease use the above button to report and ceedback on any: . suggestions for improvement . technical issues . EDEN is a monitorial will evolve over time, yo in the port of the two integration of the two integration of the two integrations of two i

- 1. Useful Links From here users can select a hyperlink to useful content external from the eDEN system.
- 2. News Important information regarding the system such as any planned downtime or updates will be displayed here.
- Dashboards here you will see the available provider dashboards, as an Welsh Provider you will select the 'Provider NHS Wales Dentistry Dashboard to view your report
- 4. Feedback here you can click on the feedback button to give your feedback on the system and its reports.

Access your reports

1. From the dashboard section of the landing page click on 'Provider NHS Wales Dentistry Dashboard'



2. The dashboard will open and display the 'Contract Overview' page, other reports can be selected by clicking the blue title page links.

ontract Overview	Complete ACORN	Incomplete ACORN	Fluoride Varnish	Re-attendance	Monthly Dentistry Report
Please select a	contract number be	ow and click apply.			No data to show
Select Value-	•			Pleas	se select a contract number
		Apply Reset v			
Useful Links					
ACORN FP17W G	uidance				
Delivering Better O	ral Health				
NICE Recall Guida	nce				

Select your contract

When you open your dashboard, you will need to select the Contact Number you would like to see data for.

1. To select the contract you want to view, click on the dropdown arrow of the Contract Number prompt

Contract Num	ber
Select Value	
0000000000	
000000001	
Search	Apply Reset V

2. Select the data you want to see the reports for



3. Click on 'Apply'

000000001 🔹	
Reporting Year	
2020/2021 🔹	

eDEN will then display the dashboard reports for your contract.

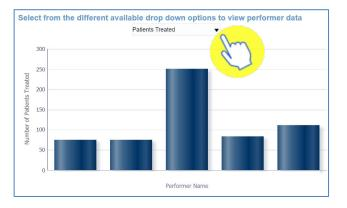
Interactive views

Some of the charts on your reports will be interactive, meaning you can change the way the data is displayed.

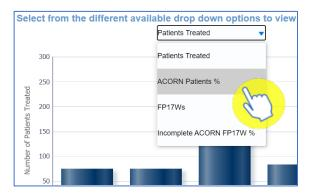
This could mean changing a graph to a table view or even filtering the view to just show specific information.

To change the view

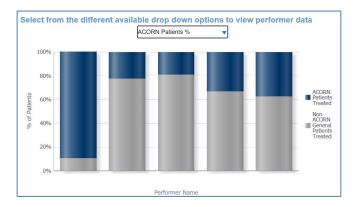
1. Click the drop-down arrow



2. Click on the view you want to see



3. The view will update



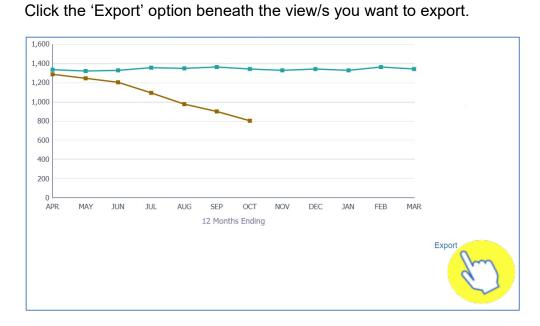
To return to the original view simply repeat the process and select the view from the drop-down list.

Exporting data


You can either export charts and tables from eDEN or you can export a full page.

Exporting views

1.

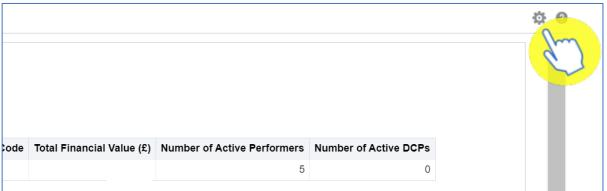


2. From the drop-down list displayed select the format you want to export the data in.



Exporting a full page

1. To export a full page, select the 'cog' icon in the upper right-hand corner.



2. Hover over 'Export to Excel and then select 'Export Current Page'

		-
	Print Print	•
Export Current Page	Export to Excel	
Export Entire Dashboard	S Refresh	(C)
	Clear My Customization	

Detailed Dashboard Guidance

Go to the following webpage: https://www.nhsbsa.nhs.uk/eden/eden-training-hub

From here you can view the Welsh Provider dashboard guidance document which will give you a detailed description of each page of the report.

Getting more help



Additional training material and user guides

The Information Systems training team have developed several how to guides to help you with eDEN. These can be found on our <u>eDEN Training Hub</u> webpage

Further information on the eDEN dashboards can be found on the <u>eDEN dashboard</u> <u>information</u> webpage.

Contact

You can direct your queries to our email address: nhsbsa.dentalinsight@nhs.net