

Interactive Contents

Use this interactive contents list to jump straight to the content you want to see. Just click the titles below to go directly to that section:

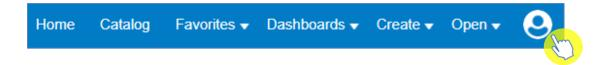
Contents

Account Settings

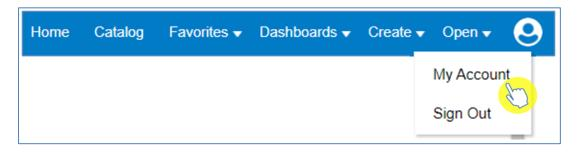
Getting more help

Account Settings

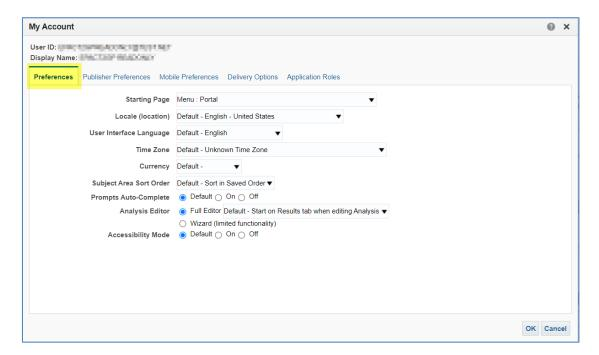
The account settings can be accessed by selecting the 'My Profile' icon.



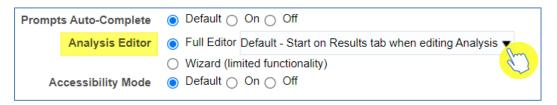
You then need to select 'My Account'.



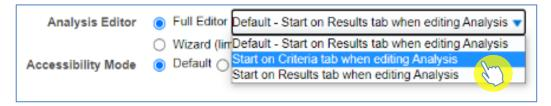
Within the preferences tab it is possible to change the default, so that when editing an analysis, it opens on the criteria pane as an alternative to it opening on the results.



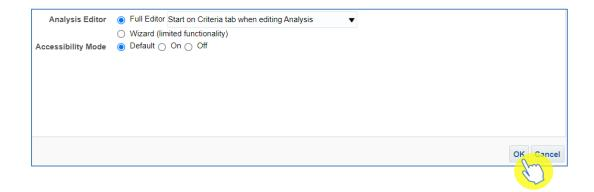
1. Select the drop down for 'Analysis Editor'.



2. Select 'Start on Criteria tab when editing Analysis'.



3. Select 'OK' to action the change.



Getting more help



Additional training material and user guides

The ePACT2 training team has developed several how to guides to help you get the best out of ePACT2. These can be found on our <u>ePACT2 user guides page</u>

Webinar sessions

We offer a free webinar training service to all our users and you can book as many sessions as you need.

Our webinar sessions are booked as 1hour slots and we offer a number of different sessions covering a range of topics.

We also offer bespoke sessions which are delivered just to you or your invited colleagues. You can let us know if you have any specific topics or reports you'd like to cover or if you would prefer an introductory tour of the system.

Our experienced trainers deliver these sessions using MS Teams and you can take part wherever you are as long as you can get online.

You can find our more and book your webinar by going to our <u>ePACT2 training page</u>