

How to search for a job using a mobile device in NHS Jobs user guide

This guide gives you instructions for how to search for a job using a mobile device in the NHS Jobs service.

In this guide, you can:

- search for a job.
- save a job.
- save a job search.
- choose to get email alerts for job searches.

Contents

How to search for a job using a mobile device in NHS Jobs user guide	. 1
Search for jobs	<u>. 3</u>
Search for a job	. 4
Menu	. 5
Search for a job with more options	. <u>6</u>
Refine your job search	. 7
Search results	
Your saved jobs	. 9
Are you sure you want to remove your saved job?	<u>10</u>
You've removed your saved job	<u>11</u>
Do you want to get email alerts for new jobs?	<u>12</u>
How often do you want to get email alerts?	<u>13</u>
Check your answers	<u>14</u>
Your saved searches	<u>15</u>
Are you sure you want to remove your saved search?	
You've removed your saved search	17

Search for jobs

This page gives you instructions for how to search for jobs.

Important: You'll need to go the NHS Jobs applicant website at <u>www.jobs.nhs.uk/candidate</u>.

To search for jobs, complete the following step:

1. Select the '<u>Go to search</u>' link.

NHS Jobs Menu
BETA Your <u>feedback</u> will help us to improve this service.
Apply on NHS Jobs
Search for jobs
You can search for jobs on the old NHS Jobs website.
Go to search
Your applications
You can view and manage your applications that you've submitted on the new NHS Jobs website.
Go to your applications

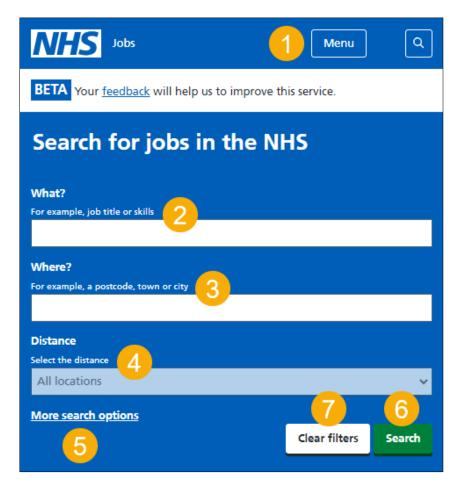
Search for a job

This page gives you instructions for how to search for a job.

Important: You'll only see the 'Menu' button if you're using a mobile device. You can search for a job by job title/skills or location. You can only choose a distance if you've entered a postcode, town, or city. You can enter a job title/skills, location, and distance to return more specific job search results. If you want all job search results, leave the search criteria blank and select the 'Search' button.

To search for a job, complete following steps:

- 1. Select the '<u>Menu</u>' button (optional).
- 2. In the What? box, enter a job title or skills. For example, Administrator.
- **3.** In the **Where?** box, enter a postcode, town, or city. For example, Newcastle Upon Tyne.
- 4. In the **Distance** box, select an option from the list. For example, +10 Miles.
- 5. Select the 'More search options' link (optional).
- 6. Select the '<u>Search</u>' button.
- **7.** Select the 'Clear filters' button (optional). Please note that this will remove all your search criteria.



Tip: Once you enter at least 3 characters, you can select a possible location match. If you search for a job title or skills, the results returned include all references from the job description and person specification. For steps 2 - 4, you can select one or more options.

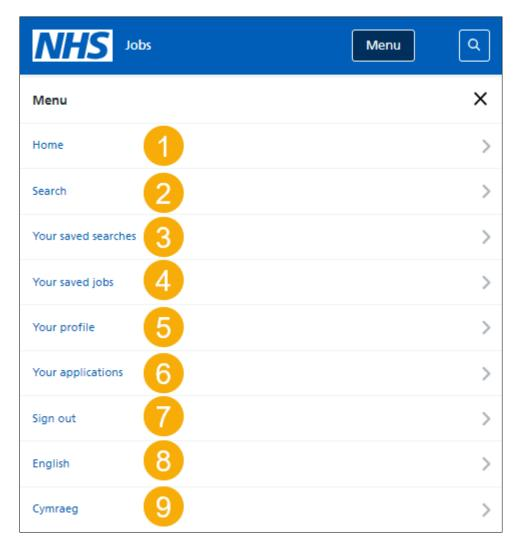
Menu

This page gives you instructions for how to use the menu.

Important: You'll only see this page if you're using a mobile device. For example, a smartphone.

To use the menu, complete the following steps:

- 1. Select the '<u>Home</u>' link, to access the NHS Jobs applicant home page.
- 2. Select the '<u>Search</u>' link, to access the search page.
- 3. Select the <u>'Your saved searches</u>' link, to access your saved searches. Please note that you must be signed into your account.
- 4. Select the '<u>Your saved jobs</u>' link, to access your saved jobs. Please note that you must be signed into your account.
- 5. Select the 'Your profile' link, to access your profile.
- 6. Select the 'Applications' link, to access your applications.
- 7. Select the 'Sign out' link, to sign out. Please note that you must be signed into your account.
- 8. Select the 'English' link, to change the language to English.
- 9. Select the 'Cymraeg' link, to change the language to Welsh.



Search for a job with more options

This page gives you instructions for how to search for a job with more options.

Important: You'll only see this page if you've chosen to search with more options. You can search for a job reference, but you'll need to know it.

To search for a job with more options, complete the following steps:

- 1. In the **Job reference** box, enter a job reference (optional).
- 2. In the Employer box, enter the employer (optional).
- 3. In the **Pay range** box, select an option from the list (optional).
- 4. Select the 'Fewer search options' link (optional).
- **5.** Select the '<u>Search</u>' button.
- **6.** Select the 'Clear filters' button (optional). Please note that this will remove all your search criteria.

Job reference			
e.g. C0987-23-1234 / 914-JOBREF-a	1		
Employer			
e.g. NHS Business Services Authority	2		
Pay range			
Please select	3		~
Fewer search options		6	5
4		Clear filters	Search

Tip: For steps 1 - 3, you can select one or more options.

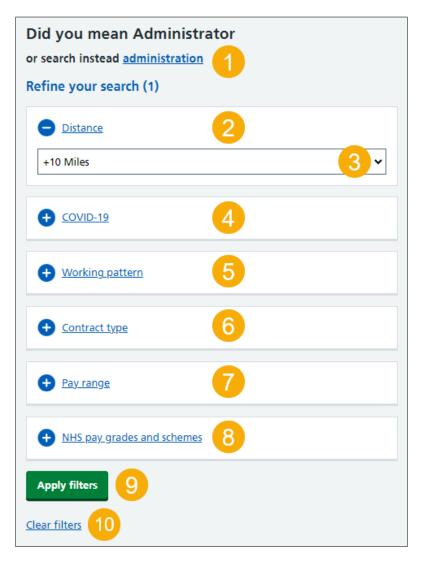
Refine your job search

This page gives you instructions for how to filter your job search.

Important: You'll only see this page if you're refining your job search. You can only choose a distance if you've entered a postcode, town, or city.

To filter your job search, complete the following steps:

- 1. Select the search suggestion 'administration' link (optional).
- 2. Select the 'Distance' link (optional).
- 3. Select an option to choose a filter. For example, + 10 Miles (optional).
- 4. Select the 'COVID-19' link (optional).
- 5. Select the 'Working pattern' link (optional).
- 6. Select the 'Contract type' link (optional).
- 7. Select the 'Pay range' link (optional).
- 8. Select the 'NHS pay grades and schemes' link (optional).
- 9. Select the '<u>Apply filters</u>' button.
- **10.** Select the 'Clear filters' button (optional).



Tip: For steps 2 – 8, you can select one or more options.

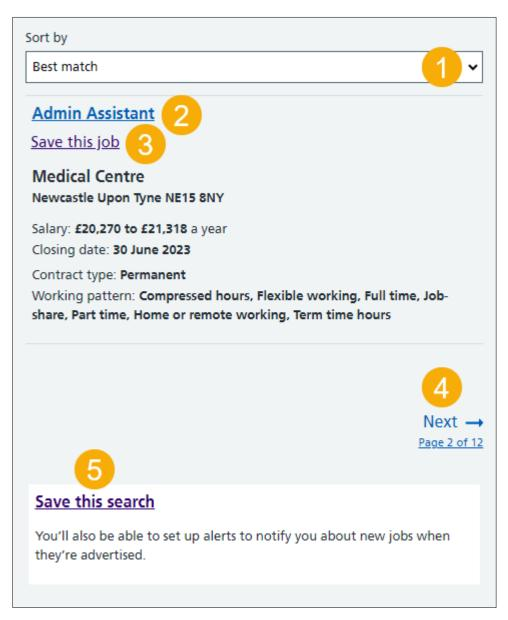
Search results

This page gives you instructions for how to view your search results.

Important: You can save a job so it's easier to find and apply for the role. You must sign into your account to do this. If you don't have an account, you'll need to create one. You sort a job search by 'Best match', 'Closing Date', 'Date Posted (newest)', 'Salary lowest to highest', 'Salary highest to lowest' and 'Distance'.

To view and refine your search results, complete the following steps:

- 1. In the **Sort by** box, select an option (optional).
- 2. Select the 'Job title' link to view the job details such as the contract type, pay, and to apply.
- **3.** Select the '<u>Save this job</u>' link (optional).
- 4. Select the 'Next' link to view all results (optional).
- 5. Select the 'Save this search' link (optional).



Your saved jobs

This page gives you instructions for how manage your saved jobs.

Important: You'll only see this page if you've saved a job. If the closing date passes, you won't be able to continue your application, but you can still view the job advert information.

To manage your saved jobs, complete the following steps:

- 1. Select the '<u>Menu</u>' icon, to access the menu options (optional).
- **2.** Select the 'Job title' link to view the job details such as the contract type, pay, and to apply (optional).
- 3. Select the '<u>Remove</u>' link, to remove the saved job (optional).

NHS Jobs	1 Menu			
BETA Your feedback will help us to improve this service.				
Your saved jobs				
Medical Centre				
30 June 2023				
Active				
Remove 3				

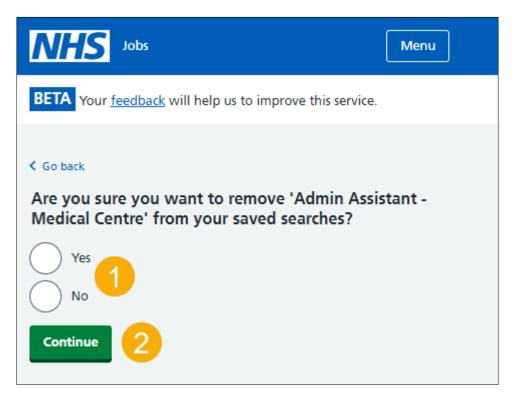
Are you sure you want to remove your saved job?

This page gives you instructions to confirm if you're sure you want to remove your saved job.

Important: You'll only see this page if you're removing your saved job.

To confirm if you're sure you want to remove your saved job, complete the following steps:

- 1. Select an answer:
 - <u>'Yes</u>'
 - '<u>No</u>'
- 2. Select the 'Continue' button.

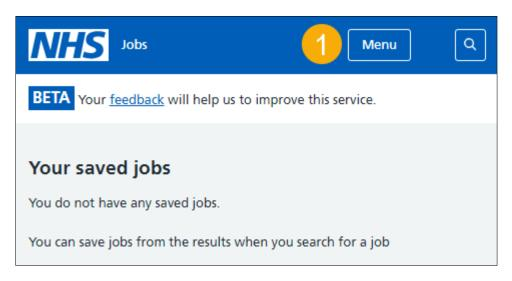


You've removed your saved job

This page shows confirmation you've removed your saved job.

To continue your job search, complete the following step:

1. Select the '<u>Menu</u>' button.



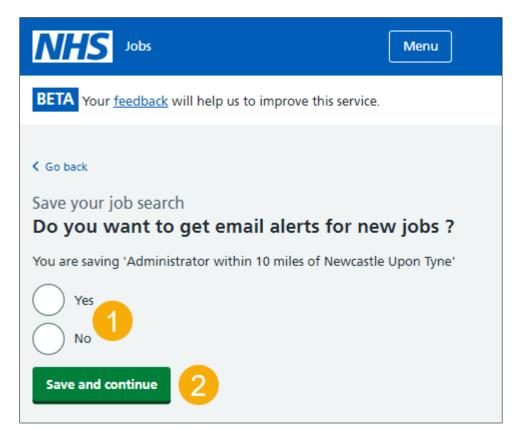
Do you want to get email alerts for new jobs?

This page gives you instructions for how to confirm if you want to get email alerts for new jobs.

Important: You'll only see this page if you've saved a search.

To confirm if you want to get email alerts for new jobs, complete the following steps:

- 1. Select an answer:
 - <u>Yes</u>'
 - '<u>No</u>'
- 2. Select the 'Save and continue' button.



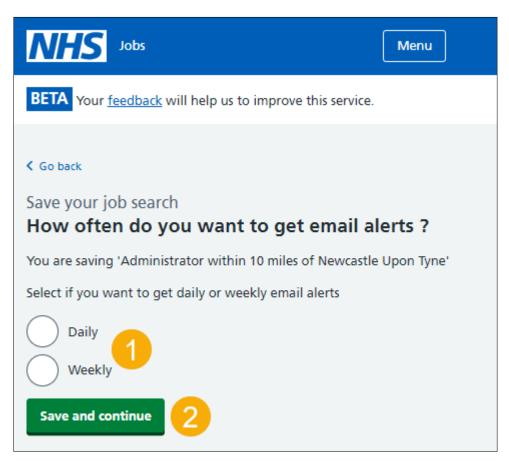
How often do you want to get email alerts?

This page gives you instructions to confirm how often you want to get email alerts.

Important: You'll only see this page if you've chosen to get email alerts for new jobs.

To confirm how often you want to get email alerts, complete the following steps:

- 1. Select an answer:
 - 'Daily'
 - 'Weekly'
- 2. Select the 'Save and continue' button.



Check your answers

This page gives you instructions for how to check your answers.

Important: You'll only see this page if you're saving a search.

To check your answers, complete the following steps:

- **1.** Select a '<u>Change</u>' link (optional).
- 2. Select the '<u>Save job search</u>' button.

NHS Jobs Menu
BETA Your feedback will help us to improve this service.
 Go back Save your job search Check your answers
You are saving 'Administrator within 10 miles of Newcastle Upon Tyne' Do you want to get email alerts? Yes Change
How often do you want to get email alerts? Daily Change 2 Save job search

Your saved searches

This page gives you instructions for how to manage your saved job searches.

Important: You'll only see this page if you've saved a search.

To manage your saved searches, complete the following steps:

- 1. Select the 'Menu' icon and 'Your saved searches' link to access your saved jobs.
- 2. Select the '<u>Name of search</u>' link to view a search.
- **3.** Select the '<u>Change</u>' link to change a search (optional).
- **4.** Select the '<u>Remove</u>' link to remove a search, (optional).

NHS Jobs	Menu			
BETA Your <u>feedback</u> will help us to improve this service.				
Your saved searches				
You have added 'Administrator within 10 miles of Newcastle Upon Tyne' as a saved job search.				
Name of search	3 4			
Administrator within 10 miles of Newcastle Upon Tyne	Change Remove			

Tip: You can save up to 5 job searches.

If you don't want to view, change, or remove your saved search, you've reached the end of this user guide.

Are you sure you want to remove your saved search?

This page gives you instructions to confirm if you're sure you want to remove your saved search.

Important: You'll only see this page if you're removing your saved job searches.

To confirm if you're sure you want to remove your saved search, complete the following steps:

- 1. Select an answer:
 - 'Yes'
 - '<u>No</u>'
- **2.** Select the 'Continue' button.

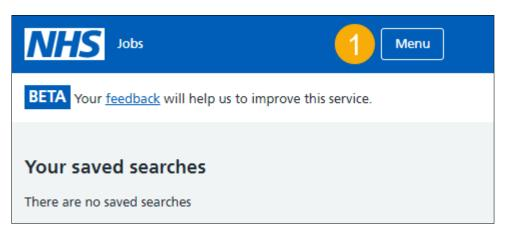
NHS Jobs	Menu
BETA Your <u>feedback</u> will help us to improve this service.	
K Go back	
Are you sure you want to remove 'All vacancies at all locations' from your saved searches?	
Yes No	
Continue 2	

You've removed your saved search

This page gives you confirmation you've removed your saved search.

To continue your job search, complete the following step:

1. Select the '<u>Menu</u>' button.



You've search for a job using a mobile device in NHS Jobs and reached the end of this user guide.